SDOING BUSINESS 2019 Training for Reform





© 2019 International Bank for Reconstruction and Development / The World Bank 1818 H Street NW, Washington DC 20433 Telephone: 202-473-1000; Internet: www.worldbank.org

This work is a product of the staff of The World Bank with external contributions. The findings, interpretations, and conclusions expressed in this work do not necessarily reflect the views of The World Bank, its Board of Executive Directors, or the governments they represent.

The World Bank does not guarantee the accuracy of the data included in this work. The boundaries, colors, denominations, and other information shown on any map in this work do not imply any judgment on the part of The World Bank concerning the legal status of any territory or the endorsement or acceptance of such boundaries.

Rights and Permissions

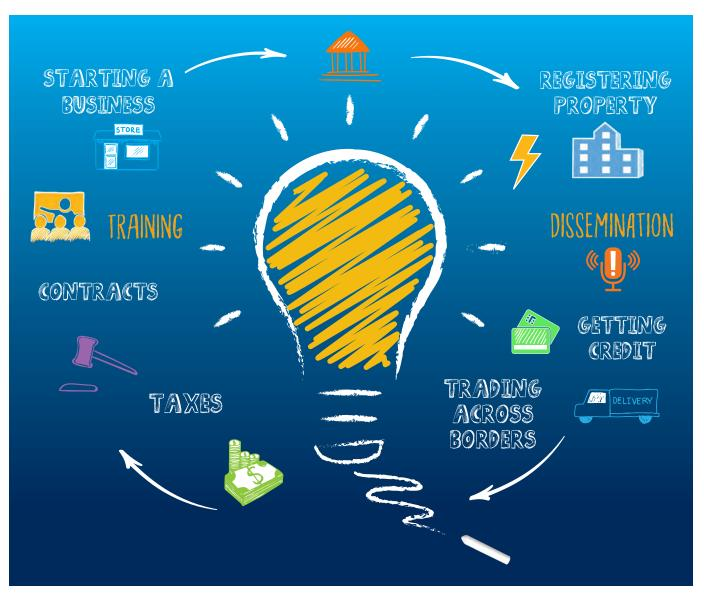
The material in this work is subject to copyright. Because The World Bank encourages dissemination of its knowledge, this work may be reproduced, in whole or in part, for noncommercial purposes as long as full attribution to this work is given.

Any queries on rights and licenses, including subsidiary rights, should be addressed to World Bank Publications, The World Bank Group, 1818 H Street NW, Washington, DC 20433, USA; fax: 202-522-2625; e-mail: pubrights@worldbank.org.

Cover design: Corporate Visions, Inc.



Training for Reform





Resources on the Doing Business website

Current features

News on the *Doing Business* project http://www.doingbusiness.org

Rankings

How economies rank—from 1 to 190 http://www.doingbusiness.org/rankings

Data

All the data for 190 economies—topic rankings, indicator values, lists of regulatory procedures and details underlying indicators

http://www.doingbusiness.org/data

Reports

Access to *Doing Business* reports as well as subnational and regional reports, case studies and customized economy and regional profiles

http://www.doingbusiness.org/reports

Methodology

The methodologies and research papers underlying *Doing Business*

http://www.doingbusiness.org/methodology

Research

Abstracts of papers on *Doing Business* topics and related policy issues http://www.doingbusiness.org/research

Doing Business reforms

Short summaries of DB2019 business regulation reforms and lists of reforms since DB2006

http://www.doingbusiness.org/reforms

Historical data

Customized data sets since DB2004 http://www.doingbusiness.org/custom-query

Law library

Online collection of business laws and regulations relating to business http://www.doingbusiness.org/law-library

Contributors

More than 13,800 specialists in 190 economies who participate in *Doing Business*

http://www.doingbusiness.org/contributors/doing-business

Entrepreneurship data

Data on new business density (number of newly registered companies per 1,000 working-age people) for 143 economies http://www.doingbusiness.org/data/exploretopics/entrepreneurship

Ease of doing business score

Data benchmarking 190 economies to the best regulatory practice and an ease of doing business score calculator http://www.doingbusiness.org/data/ease-of-doingbusiness-score

Information on good practices

Showing where the many good practices identified by *Doing Business* have been adopted

http://www.doingbusiness.org/data/good-practice





- Doing Business 2019 is the 16th in a series of annual reports investigating the regulations that enhance business activity and those that constrain it.

 Doing Business presents quantitative indicators on business regulation and the protection of property rights that can be compared across 190 economies—from Afghanistan to Zimbabwe—and over time.
- Regulations affecting 11 areas of the life of a business are covered: starting a business, dealing with construction permits, getting electricity, registering property, getting credit, protecting minority investors, paying taxes, trading across borders, enforcing contracts, resolving insolvency and labor market regulation. The labor market regulation data are not included in this year's ranking on the ease of doing business.
- Data in *Doing Business 2019* are current as of May 1, 2018. The indicators are used to analyze economic outcomes and identify what reforms of business regulation have worked, where and why.

Contents

- iv Foreword
- 1 Overview
- 22 About Doing Business

Case studies

- 33 Starting a Business and Registering Property:

 The role of training in facilitating entrepreneurship and property rights
- 39 Getting Electricity:

 Understanding the benefits of wiring regulation
- 46 Trading Across Borders: Training for trade facilitation
- 53 Enforcing Contracts and Resolving Insolvency: Training and efficiency in the judicial system
- 61 Annex: Labor Market Regulation: Trends from Doing Business data
- 67 References
- 73 Data Notes
- 126 Ease of Doing Business Score and Ease of Doing Business Ranking
- 133 Summaries of *Doing Business* Reforms in 2017/18
- 152 Country Tables
- 216 Acknowledgments





Foreword

What gets measured gets done.

Over the past 15 years, no report has illustrated this aphorism better than *Doing Business*. Anchored in rigorous research and methodology, *Doing Business* gathers detailed and objective data on 11 areas of business regulation, helping governments diagnose issues in administrative procedures and correct them. The report measures complex regulatory processes by zeroing in on their quantifiable components, which can be contested, compared—over time and across economies—and, ultimately, reformed.

Doing Business has inspired thousands of articles published in peer-reviewed journals and created a platform for informed debate about regulatory and institutional frameworks for economic development. Many Doing Business indicators have been incorporated into the indexes of other institutions, which has spurred more debate about the ideal business climate to drive inclusive, sustainable economic growth.

Since its launch in 2003, *Doing Business* has inspired more than 3,500 reforms in the 10 areas of business regulation measured by the report. This year, we observed a peak in reform activity worldwide—128 economies undertook a record 314 reforms in 2017/18. Around the world, registering a business now takes an average of 20 days and costs

23% of income per capita, compared to 47 days and 76% of income per capita in 2006. Even more telling, today the average paid-in minimum capital that entrepreneurs must deposit is 6% of income per capita, compared with 145% of income per capita in 2006. The global average time to prepare, file and pay taxes has fallen from 324 hours in 2005 to 237 hours in 2017.

Sub-Saharan Africa has been the region with the highest number of reforms each year since 2012. This year, *Doing Business* captured a record 107 reforms across 40 economies in Sub-Saharan Africa, and the region's private sector is feeling the impact of these improvements. The average time and cost to register a business, for example, has declined from 59 days and 192% of income per capita in 2006 to 23 days and 40% of income per capita today. Furthermore, the average paid-in minimum capital has fallen from 212% of income per capita to 11% of income per capita in the same period.

This year's 10 top improvers include a range of economies—large and small; rich and poor—from five regions. The diversity shows that, regardless of background, any economy can improve business regulation when the will of policy makers is strong. With 13 reforms between them, China and India—two of the world's largest economies—are among the 10 top improvers. At the same



time Djibouti, a small economy, is also on the list with six reforms. And with a total of 12 business regulatory reforms between them, Afghanistan and Turkey are on the list of 10 top improvers for the first time in the report's history.

Perhaps most notably, four of the 10 top improvers—Afghanistan, Djibouti, Côte d'Ivoire and Togo—are countries suffering from fragility, conflict and violence. The World Bank Group and other organizations have worked closely with these economies to address pressing humanitarian and developmental needs, while also strengthening their legal and economic institutions.

Doing Business taught us that even with comprehensive evidence, reforms do

not necessarily follow. A ranking helps put the information in front of leaders and makes it hard to ignore. The report helped inspire the Human Capital Index (HCI), which we launched at the 2018 Annual Meetings in Indonesia. Like *Doing Business*, the HCI is based on the idea that, regardless of how complex an area may be, with solid research and methodology it can be measured. These types of data promote reform, not only because they are easy to analyze, trace and act on, but also because they increase transparency and accountability.

Governments have the enormous task of fostering an enabling environment for entrepreneurs and small and medium-size enterprises. Sound and efficient business regulation is critical for

entrepreneurship and a thriving private sector. Without them, we have no chance to end extreme poverty and boost shared prosperity around the world.

International institutions and research centers can play a central role by building a solid base of knowledge and data to inform governments, researchers and the general public. With *Doing Business*, the World Bank Group is fully committed to this mission. The reforms that the report inspires will help people reach their aspirations; drive inclusive, sustainable economic growth; and bring us one step closer to ending poverty on the face of the earth.

Jim Yong Kim President World Bank Group



- Doing Business captured a record 314
 regulatory reforms between June 2,
 2017, and May 1, 2018. Worldwide,
 128 economies introduced substantial
 regulatory improvements making it easier
 to do business in all areas measured by
 Doing Business.
- The economies with the most notable improvement in *Doing Business 2019* are Afghanistan, Djibouti, China, Azerbaijan, India, Togo, Kenya, Côte d'Ivoire, Turkey and Rwanda.
- One-third of all business regulatory reforms recorded by *Doing Business 2019* were in the economies of Sub-Saharan Africa. With a total of 107 reforms, Sub-Saharan Africa once again has a record number this year.
- The BRIC economies—Brazil, the Russian Federation, India and China—introduced a total of 21 reforms, with getting electricity and trading across borders the most common areas of improvement.
- The 10 top economies in the ease of doing business ranking share common features of regulatory efficiency and quality, including mandatory inspections during construction, automated tools used by distribution utilities to restore service during power outages, strong safeguards available to creditors in insolvency proceedings and automated specialized commercial courts.
- Training opportunities for service providers and users are positively associated with the ease of doing business score. Similarly, increased public-private communication on legislative changes and processes affecting SMEs are associated with more reforms and better performance on the *Doing* Business indicators.

Overview

An economy cannot thrive without a healthy private sector. When local businesses flourish, they create jobs and generate income that can be spent and invested domestically. Any rational government that cares about the economic well-being and advancement of its constituency pays special attention to laws and regulations affecting local small and medium-size enterprises (SMEs). Effective business regulation affords micro and small firms the opportunity to grow, innovate and, when applicable, move from the informal to the formal sector of an economy. Like its 15 predecessors, *Doing Business 2019* continues to enable regulators to assess and benchmark their domestic business regulatory environments.

Doing Business advocates for both regulatory quality and efficiency. It is important to have effective rules in place that are easy to follow and understand. To realize economic gains, reduce corruption and encourage SMEs to flourish, unnecessary red tape should be eliminated. However, specific safeguards must be put in place to ensure high-quality business regulatory processes; efficiency alone is not enough for regulation to function well. What use is it when one can transfer property in just a few days and at a low cost, but the property registry contains unreliable information with incomplete geographic coverage? Doing Business exposes cases with evident discrepancies between regulatory quality and efficiency, signaling to regulators what needs to be reformed.

Doing Business 2019 measures the processes for business incorporation, getting a building permit, obtaining an electricity connection, transferring property, getting access to credit, protecting

minority investors, paying taxes, engaging in international trade, enforcing contracts and resolving insolvency. *Doing Business* collects and publishes data on labor market regulation with a focus on the flexibility of employment regulation as well as several aspects of job quality. However, this regulatory area does not constitute part of the ease of doing business ranking (figure 1.1). For more details on the *Doing Business* indicators, see the data notes at http://www.doingbusiness.org.

Each of the measured business regulatory areas is important to nascent and existing entrepreneurs. However, as Doing Business data show, SME owners face drastically different realities across economies as they set up and operate their businesses. An entrepreneur in Uganda, for example, will spend nearly a month and undertake 13 procedures to set up a new company. The entrepreneur will then be required to manage another 18 interactions with different



FIGURE 1.1 What is measured in *Doing Business*?



Note: Labor market regulation is not included in the ease of doing business ranking.

agencies and wait an additional four months to obtain a building permit. Once the construction of the warehouse is completed, the entrepreneur will need to wait another two months and cash out 7,513.6% of income per capita to obtain a connection to the electrical grid. In contrast, a Danish entrepreneur can expect to be able to register a new business in just 3.5 days, complete all required legal procedures to build a warehouse through seven steps in slightly over two months and secure a reliable electricity connection for about 100% of local income per capita. Differences in regulatory and institutional quality can affect how many new businesses are created and the dynamism of the private sector, which generates jobs and economic opportunities. In Denmark the average number of newly registered companies is eight per 1,000 workers per year, whereas in Uganda this figure is less than one new company per 1,000 workers per year. Many factors explain this difference, including the level of business regulation.2

Doing Business does not claim to cover all the areas pertinent to private sector development and growth. The report has a set of clear limitations; Doing Business data alone are not sufficient to assess the overall competitiveness or foreign investment prospects of an economy. Doing Business does not assess market size, the soundness and depth of financial markets, macroeconomic conditions, foreign investment, security or political stability. However, the Doing Business indicators do offer insights for policy makers to identify areas for reform and improve the local business environment. For more information on what is measured and what is not, see the chapter About Doing Business.

WHAT ARE THE BENEFITS OF IMPROVED BUSINESS REGULATION?

Doing Business includes 11 indicator sets that measure aspects of business regulation which are important to domestic small and medium-size companies and national competitiveness. Evidence from economic literature corroborates the economic relevance and importance of the areas measured by Doing Business. In the case of the starting a business indicator set alone, more than 300 research articles have been published in the top 100 academic journals since 2003 assessing how the regulatory environment for entry affects a wide range of economic outcomes such as productivity, growth, employment and informality. Recent research shows the positive effects of improved business regulation. Fewer procedures and lower levels of minimum capital, for example, are positively and significantly associated with the process of starting a business. Where procedures are more complex or unclear, the likelihood of corruption is higher.3 Another study discusses the benefits to companies of formal registration, such as greater access to new equipment and a larger scale of operations, which can lead to increased competitiveness and productivity.4

In the context of construction permitting, simplicity and transparency are key in allowing businesses to expand and build new and safe infrastructure. Research shows that regulatory burdens often pose substantial obstacles for investors. Discrepancies among existing laws, for example, can lead to unnecessary and even contradictory compliance requirements.5 Furthermore, lengthy processing times for required approvals—as is the case in Ghana—can drive up costs and spur the development of an informal construction sector, where falsified construction permits result in unsafe infrastructure.6

Electricity is a necessity for any business to function properly and expand. It is also an important element in the competitiveness and strengthening of human capital in an economy. Research data indicate that higher electricity costs tend to have an adverse impact on businesses. As prices rise, firms shift their focus to less electricity-intensive production processes, resulting in reduced output and productivity.7 Equally important is the reliability of a power connection. Recent research finds that power outages and deficient power infrastructure in Sub-Saharan Africa had a measurable negative impact on economic growth over the period 1995-2007.8

Similarly, clearly defined regulation and equal access to property rights are essential for enabling businesses to expand their operations. If governments do not put in place adequate land ownership protections and leave investors open to land disputes or property seizures, stakeholders would be disinclined to put money into land and property development projects. A recent study exploring whether political institutions have an impact on the effectiveness of economic reforms in promoting growth finds that financial and trade reforms are more effective in developing economies with sound property rights. This evidence suggests that sufficiently developed property rights may be a precondition for

reaping the growth benefits of reform.⁹ Ample literature on the importance of property rights finds a strong association between investment, access to finance, productivity and economic growth.¹⁰

Another area measured by Doing Business is the protection of minority investors. Greater protection helps foster trust and confidence and, in turn, spurs greater access to finance for entrepreneurs.¹¹ The indicator set focuses on how policy makers mitigate the risk that corporate executives, directors and majority shareholders will use their position to advance their own interests at the expense of the company and other shareholders. Clear rules, robust rights and increased transparency are some of the regulatory instruments at their disposal. Corporate governance is a key determinant of investment efficiency, 12 while shareholders' ability to sue and hold directors accountable are essential checks and balances.¹³

Finally, the regulation of labor markets is critical as policy makers work to create more and better jobs for their citizens. Labor regulation is also an area of interest to researchers as they strive to assess the optimal balance between adequate worker protections and labor market efficiency. In India, for example, research shows that when faced with restrictive labor laws, firms choose to circumvent such legislation by hiring workers indirectly through contractors, especially in times of economic uncertainty.14 Another study on foreign investment and the organization of global firms suggests that firms consider the strength of worker bargaining power when making sourcing decisions.¹⁵

Doing Business 2014 presented a synthesis of the fast-growing literature published in top-ranking economic journals using Doing Business data for analysis or motivation. The chapter reviews the different estimation methods used in economic analysis and summarizes the recent research by area of study and

methodology, including firm entry and labor market regulation, trade regulations and cost and tax regulations. *Doing Business 2016* also presented an extended review of the literature published in 70 top academic law journals focusing on four sets of indicators: enforcing contracts, getting credit (legal rights), protecting minority investors and resolving insolvency.¹⁷ For further research insights, updated annually, see the chapter About *Doing Business* and the *Doing Business* website at http://www.doingbusiness.org/research.

WHERE IS BUSINESS REGULATION BETTER?

Doing Business benchmarks aspects of business regulation and practice using specific case studies with standardized assumptions. Based on an economy's performance in each of the 11 measured areas, the report scores the efficiency and quality of the business environment. This approach facilitates the comparison of regulation and practice across economies and allows for changes to be tracked over time. The ease of doing business score (box 1.1) serves as the basis for ranking economies on their business environment: to obtain the ranking, economies are sorted by their scores. The ease of doing business score shows an economy's absolute position to the best regulatory practice, while the ease of doing business ranking is an indication of an economy's position relative to that of other economies.

The economies that rank highest in the ease of doing business (table 1.1) are those that have consistently well-designed business regulation or whose regulatory environments have thrived thanks to comprehensive reform over the years. The top three economies this year—New Zealand, Singapore and Denmark—exemplify a business-friendly environment. Meanwhile, Mauritius, which joins the group of

BOX 1.1 What is the ease of doing business score?

This year the name of the *Doing Business* distance to frontier score has been changed to "ease of doing business score" to better reflect the main idea of the measure—a score indicating an economy's position to the best regulatory practice. Nevertheless, the process for calculating the score remains the same. The score combines measures with different units such as time to start a company or procedures to transfer a property. The score captures the gap between an economy's current performance and a measure of best regulatory practice set in *Doing Business 2015* across the entire sample of the same 41 indicators for 10 *Doing Business* indicator sets used in previous years. For example, according to the *Doing Business* database, across all economies and over time, the least time needed to start a business is 0.5 days, while in the worst 5% of cases it takes more than 100 days. Half a day is, therefore, considered the best performance, while 100 days is the worst. Higher scores show absolute better ease of doing business (the best score is set at 100), while lower scores show absolute poorer ease of doing business (the worst performance is set at 0). The percentage point scores of an economy on different indicators can be averaged together to obtain an aggregate score. For more details, see the chapter on the ease of doing business score and ease of doing business ranking available at http://www.doingbusiness.org.

top 20 economies this year (the only Sub-Saharan African economy to do so), has reformed its business environment methodically over time. Indeed, over the past decade Mauritius has reformed more than once in almost all areas measured by *Doing Business.* ¹⁸ Following seven reforms in the area of property registration captured by *Doing Business* since 2005, for example, the time needed to register property has decreased more than 12 times; the time needed for business incorporation has decreased almost 10 times as a result of four reforms in starting a business. ¹⁹

A continuous and focused reform agenda keeps an economy competitive and vigilant, as others also keep improving. Two economies that enter the top 20 this year—the United Arab Emirates and Malaysia—have maintained such a reform momentum. The United Arab Emirates is the highest-ranking economy in the Middle East and North Africa region, with reforms captured in four areas. Six reforms in Malaysia were measured by *Doing Business*, resulting in the second highest regional improvement in the ease of doing business score.

Twelve of the top 20 economies are from the OECD high-income group; four are from East Asia and the Pacific, two are from Europe and Central Asia and one each is from Sub-Saharan Africa

and the Middle East and North Africa. Except for low-income economies, all income groups are represented. The regional diversity and varying income levels among the top 20 economies underscore the point that any economy can make it to the top, as long as it has few bureaucratic hurdles and strong laws and regulation. The efficiency and quality of regulation are what matter most for a good performance in the ease of doing business ranking.

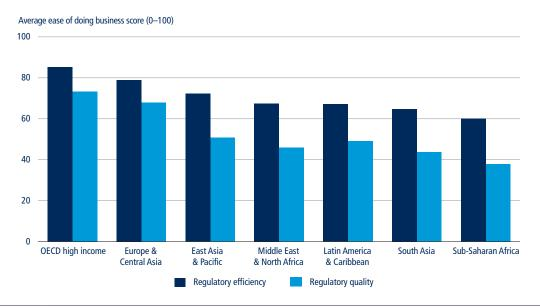
The top 20 economies share a number of international good practices. In the area of starting a business, 13 of these economies have at least one procedure that can be completed online in 0.5 days. The electricity distribution utilities in all but one of the top 20 economies use automated tools, allowing for faster, more efficient and more secure restoration of service during power outages. In the areas of construction and land administration, in all top 20 economies mandatory inspections are always done in practice during the construction of a warehouse, and the majority have comprehensive geographic coverage. The quality of legal infrastructure and the strength of legal institutions is also robust. In all top 20 economies, for example, the insolvency framework stipulates that a creditor has the right to object to decisions accepting or rejecting creditors' claims, providing strong safeguards to creditors in insolvency proceedings. Court automation is prevalent, and judgments are enforced twice as fast on average (95.6 days) than in the remaining economies (200 days). These economies also have strong disclosure requirements in place to prevent the misuse of corporate assets by directors for personal gain. Most mandate that a shareholder must immediately disclose transactions—as well as any conflicts of interestto other shareholders. To date, no economy has reached the best regulatory performance on all indicators; every economy can progress further by learning from the experience of others.

More trends emerge from the list of the top 50 economies. Regionally, almost 60% of the top 50 economies are from the OECD high-income group, followed by Europe and Central Asia (24%) and East Asia and the Pacific (12%). South Asia and Latin America and the Caribbean are the two regions absent from the top 50 ranking. Uppermiddle-income economies represent almost 26% of the top 50 economies. Georgia, Kosovo and Moldova are the three lower-middle-income economies on the list and Rwanda is the only lowincome economy. There is, however, a large variation between regions' regulatory efficiency and regulatory quality (figure 1.2). While four of the 10 top improvers in Doing Business 2019 are Sub-Saharan African economies, the

Rank	Economy	EODB score	EODB score change	Rank	Economy	EODB score	EODB score change	Rank	Economy	EODB score	EODB score change
1	New Zealand	86.59	0.00	65	Colombia	69.24	+0.20	129	Barbados	56.78	0.00
2	Singapore	85.24	+0.27	66	Luxembourg	69.01	0.00	130	St. Vincent and the Grenadines		+0.01
3	Denmark	84.64	+0.59	67	Costa Rica	68.89	-0.47	131	Cabo Verde	55.95	+0.02
4	Hong Kong SAR, China	84.22	+0.04	68	Peru	68.83	+0.56	132	Nicaragua	55.64	+0.37
5 6	Korea, Rep. Georgia	84.14 83.28	-0.01 +0.48	69 70	Vietnam Kyrgyz Republic	<i>68.36 68.33</i>	+1.59 +2.57	133 134	Palau Guyana	55.59 55.57	+0.01
7	Norway	82.95	+0.46	71	Ukraine	68.25	+2.57	135	Mozambique	55.53	+1.78
8	United States	82.75	-0.01	72	Greece	68.08	-0.12	136	Pakistan	55.31	+2.53
9	United Kingdom	82.65	+0.33	73	Indonesia	67.96	+1.42	137	Togo	55.20	+6.32
10	Macedonia, FYR	81.55	+0.32	74	Mongolia	67.74	+0.27	138	Cambodia	54.80	+0.41
11	United Arab Emirates	81.28	+2.37	75	Jamaica	67.47	+0.55	139	Maldives	54.43	+0.10
12	Sweden	81.27	0.00	76	Uzbekistan	67.40	+1.08	140	St. Kitts and Nevis	54.36	+0.01
13	Taiwan, China	80.90	+0.24	77	India	67.23	+6.63	141	Senegal	54.15	+0.37
14	Lithuania	80.83	+0.29	78	Oman	67.19	-0.02	142	Lebanon	54.04	+0.07
15	Malaysia	80.60	+2.57	79	Panama	66.12	+0.41	143	Niger	53.72	+1.24
16 17	Estonia Finland	80.50 80.35	+0.01	80 81	Tunisia Bhutan	66.11 66.08	+1.51 +0.20	144 145	Tanzania Mali	53.63 53.50	+0.34
18	Australia	80.13	-0.01	82	South Africa	66.03	+1.37	146	Nigeria	52.89	+1.37
19	Latvia	79.59	+0.33	83	Qatar	65.89	+0.64	147	Grenada	52.71	+0.07
20	Mauritius	79.58	+1.29	84	Malta	65.43	+0.28	148	Mauritania	51.99	+0.92
21	Iceland	79.35	+0.05	85	El Salvador	65.41	+0.21	149	Gambia, The	51.72	+0.23
22	Canada	79.26	+0.38	86	Botswana	65.40	+0.46	150	Marshall Islands	51.62	+0.01
23	Ireland	78.91	-0.51	87	Zambia	65.08	+1.48	151	Burkina Faso	51.57	+0.12
24	Germany	78.90	0.00	88	San Marino	64.74	+2.27	152	Guinea	51.51	+2.02
25	Azerbaijan	78.64	+7.10	89	Bosnia and Herzegovina	63.82	+0.27	153	Benin	51.42	+0.13
26	Austria	78.57	+0.03	90	Samoa	63.77	+0.01	154 155	Lao PDR	51.26 50.44	+0.11 +1.92
27 28	Thailand Kazakhstan	78.45 77.89	+1.06 +0.73	91 92	Tonga Saudi Arabia	<i>63.59 63.50</i>	+0.03 +1.62	156	Zimbabwe Bolivia	50.44	+0.15
29	Rwanda	77.88	+4.15	93	St. Lucia	63.02	+0.06	157	Algeria	49.65	+2.06
30	Spain	77.68	+0.07	94	Vanuatu	62.87	-0.21	158	Kiribati	49.07	+0.33
31	Russian Federation	77.37	+0.61	95	Uruguay	62.60	+0.34	159	Ethiopia	49.06	+0.91
32	France	77.29	+0.99	96	Seychelles	62.41	-0.01	160	Micronesia, Fed. Sts.	48.99	0.00
33	Poland	76.95	-0.36	97	Kuwait	62.20	+0.75	161	Madagascar	48.89	+0.71
34	Portugal	76.55	-0.07	98	Guatemala	62.17	+1.01	162	Sudan	48.84	+3.75
35	Czech Republic	76.10	+0.05	99	Djibouti	62.02	+8.87	163	Sierra Leone	48.74	+0.15
36	Netherlands	76.04	+0.01	100	Sri Lanka	61.22	+1.80	164	Comoros	48.66	+0.14
37 38	Belarus Switzerland	75.77 75.69	+0.72 +0.01	101 102	Fiji Dominican Republic	61.15 61.12	+0.04 +0.55	165 166	Suriname Cameroon	48.05 47.78	-0.05 +0.83
39	Japan	75.65	+0.01	102	Dominica	61.12	+0.04	167	Afghanistan	47.77	+10.64
40	Slovenia	75.61	+0.02	103	Jordan	60.98	+1.42	168	Burundi	47.41	+0.73
41	Armenia	75.37	+2.06	105	Trinidad and Tobago	60.81	-0.12	169	Gabon	45.58	-0.23
42	Slovak Republic	75.17	+0.29	106	Lesotho	60.60	+0.19	170	São Tomé and Príncipe	45.14	+0.30
43	Turkey	74.33	+4.34	107	Namibia	60.53	+0.24	171	Iraq	44.72	+0.04
44	Kosovo	74.15	+0.44	108	Papua New Guinea			171	Myanmar	44.72	+0.51
45	Belgium	73.95	+2.24	109	Brazil	60.01	+2.96	173	Angola	43.86	+2.16
46	China	73.64	+8.64	110	Nepal	59.63	-0.32	174	Liberia Dissessi	43.51	-0.04
47	Moldova	73.54	+0.38	111	Malawi Antique and Parhuda	59.59	+0.84	175	Guinea-Bissau Bangladesh	42.85	+0.27
48 49	Serbia Israel	73.49 73.23	+0.17 +0.64	112 113	Antigua and Barbuda Paraguay	59.48 59.40	+0.06 +0.41	176 177	Equatorial Guinea	41.97 41.94	+0.91 +0.28
50	Montenegro	72.73	+0.04	114	Ghana	59.40	+2.06	178	Timor-Leste	41.60	+0.20
51	Italy	72.75	-0.15	115	Solomon Islands	59.17	+0.33	179	Syrian Arab Republic	41.57	+0.02
52	Romania	72.30	-0.53	116	West Bank and Gaza	59.11	+0.39	180	Congo, Rep.	39.83	+0.36
53	Hungary	72.28	+0.34	117	Eswatini	58.95	+0.13	181	Chad	39.36	+1.15
54	Mexico	72.09	-0.18	118	Bahamas, The	58.90	+0.77	182	Haiti	38.52	+0.11
55	Brunei Darussalam	72.03	+1.85	119	Argentina	58.80	+0.87	183	Central African Republic	36.90	+2.67
56	Chile	71.81	+0.37	120	Egypt, Arab Rep.	58.56	+2.74	184	Congo, Dem. Rep.	36.85	+0.67
57	Cyprus	71.71	+0.44	121	Honduras	58.22	+0.09	185	South Sudan	35.34	+2.04
58	Croatia Bulgaria	71.40 71.24	+0.34	122	Côte d'Ivoire Ecuador	<i>58.00 57.94</i>	+4.94	186	Libya Yemen, Rep.	<i>33.44 32.41</i>	+0.23
59 60	Morocco	71.24	+2.46	123 124	Philippines	57.68	+0.12 +1.36	187 188	Venezuela, RB	30.61	-0.59
61	Kenya	70.31	+5.25	125	Belize	57.13	+0.02	189	Eritrea	23.07	+0.13
62	Bahrain	69.85	+1.82	126	Tajikistan	57.11	+0.02	190	Somalia	20.04	+0.06
63	Albania	69.51	+0.50	127	Uganda	57.06	+0.65				
64	Puerto Rico (U.S.)	69.46	+0.20	128	Iran, Islamic Rep.	56.98	+2.34	1			

Note: The ease of doing business rankings are benchmarked to May 1, 2018, and based on the average of each economy's ease of doing business scores for the 10 topics included in the aggregate ranking. For the economies for which the data cover two cities, scores are a population-weighted average for the two cities. A positive change indicates an improvement in the score between 2016/17 and 2017/18 (and therefore an improvement in the overall business environment as measured by *Doing Business*), while a negative change indicates a deterioration and a 0.00 indicates no change in the score.

FIGURE 1.2 Gaps between regulatory efficiency and regulatory quality are observed across all regions



Note: The ease of doing business score for regulatory efficiency is the aggregate score for the procedures (where applicable), time and cost indicators from the following indicator sets: starting a business (also including the minimum capital requirement indicator), dealing with construction permits, getting electricity, registering property, paying taxes (including the postfiling index), trading across borders, enforcing contracts and resolving insolvency. The ease of doing business score for regulatory quality is the aggregate score for getting credit and protecting minority investors as well as the regulatory quality indices from the indicator sets for dealing with construction permits, getting electricity, registering property, enforcing contracts and resolving insolvency.

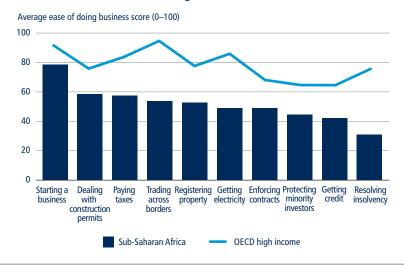
region has room for further progress: its average ease of doing business score for regulatory quality is less than 40, compared to 73 in OECD high-income economies. Similarly, the average ease of doing business score for regulatory efficiency is 60, compared to 85 among OECD high-income economies.

Not surprisingly, large gaps exist between the performance of Sub-Saharan Africa and OECD high-income economies (figure 1.3). Sub-Saharan African economies score significantly lower than the most efficient economies in all areas. The gap in the score is significantly wider in the areas of trading across borders (41 points) and getting electricity (36 points). The area with the largest score difference is resolving insolvency, where the gap between Sub-Saharan African economies and the best performers is 44 points.

Substantial variations in performance among Sub-Saharan African economies present an opportunity for policy makers to learn from the experience of their neighbors. In the area of getting credit, for example, officials in Angola (ranked 184) and Eritrea (186) could learn from the experience of Rwanda and Zambia (both ranked 3). The two

latter economies share many of the good practices found in OECD high-income economies, including reliable secured transaction laws and robust credit information sharing available through credit bureaus or registries.

FIGURE 1.3 Resolving insolvency is the area with the biggest gap between Sub-Saharan African economies and OECD high-income economies



Source: Doing Business database

The area of resolving insolvency is the most challenging of all worldwide (figure 1.4), yet this should not discourage economies from taking steps in this direction. For example, in 2017/18, as a result of introducing several changes to its insolvency framework, including facilitating the continuation of the debtor's business during insolvency proceedings, providing for equal treatment of creditors in reorganization proceedings and granting creditors greater participation in the insolvency proceedings, Kenya progressed toward the best regulatory practice by 14 points in the score for resolving insolvency.

Variation across areas of regulation, as measured by the ease of doing business ranking, is also frequently observed across all economies, regardless of income level. Among high-income economies, for example, New Zealand ranks 1 for starting a business, but 21 for enforcing contracts. Rwanda, a low-income economy, ranks 2 for registering property and 3 for getting credit, but 88 for trading across borders and 51 for starting a business. China is ranked 6 for enforcing contracts but 28 for starting a business, while Morocco—classified as a lower-middle-income

Substantial variations in performance among Sub-Saharan African economies present an opportunity for policy makers to learn from the experience of their neighbors.

economy—ranks 25 for paying taxes but 112 for getting credit.

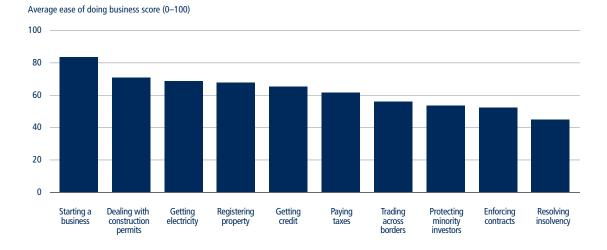
If the process of starting a business is already relatively easy, but the lack of a credit information system or a collateral register can make it difficult for firms to obtain credit, entrepreneurs will face hurdles that could negatively impact the wider economy as they struggle to meet their potential or compete. The opposite can also be true—an economy can have a high-quality land administration system and reliable credit reporting mechanisms, but cumbersome business incorporation processes. As a result, firms may be discouraged from formal entry, with negative consequences for the economy including lower rates of formal employment and tax collection.

Since *Doing Business 2005* more than 3,500 business regulatory reforms have been implemented across the 190 economies measured by *Doing Business*.

The majority of these reforms have been made in low- and lower-middle-income economies. In this year's report, 73% of low-income economies and 85% of lower-middle-income economies reformed in at least one area. Such reform dynamism explains the significant improvements in business regulation that low- and lower-middle-income economies have achieved compared to upper-middle-income and high-income economies (figure 1.5).

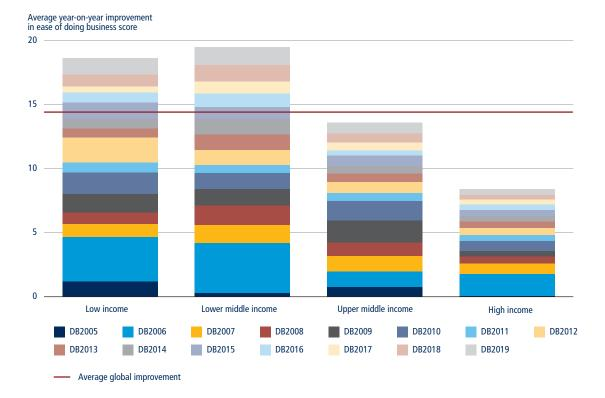
The three regions which have improved the most since 2004 are Europe and Central Asia, Sub-Saharan Africa and the Middle East and North Africa. Together, these regions have introduced more reforms than the other four regions combined. With 905 reforms, Sub-Saharan Africa holds the record for the highest total number of reforms captured by *Doing Business* over the past 15 years. Moreover, the region also recorded the highest number of reforms in 11 of those 15 years. For the same

FIGURE 1.4 Which area is easier for entrepreneurs and which is more difficult?



Source: Doing Business database.

FIGURE 1.5 Low- and lower-middle-income economies have made bigger improvements over time



Note: The red line shows the average global improvement in the ease of doing business score since 2004. The measure is normalized to range from 0 to 100, with 100 representing the best regulatory performance. Because of changes over the years in methodology and in the economies and indicators included, the improvements are measured year on year using pairs of consecutive years with comparable data.

period, Europe and Central Asia has, however, maintained the highest average number of reforms per economy per year making it easier to do business (2.03), followed by Sub-Saharan Africa (1.26) and South Asia (1.23).

Slowly, but consistently, the economies most in need of business regulatory reform are adopting global good practices and converging toward the best regulatory performance. In 2006 the average time to start a business in Sub-Saharan African economies was 59 days; today the average is 23 days, significantly closer to the high-income economy average of 9 days (figure 1.6). Similarly, the gap between low- and high-income economies on the extent of disclosure index has narrowed over the past decade.²⁰ In 2009 low-income economies averaged a score of 4.6 on the extent of disclosure

index; today their score is almost 6—within 0.4 points of the high-income economy average. Although this shows a substantial gradual convergence, not all areas have experienced the same pace of improvement. Since 2006 low-income economies have reduced the time to pay taxes, for example, by only 29 hours on average, compared to a reduction of 57 hours on average—nearly twice as much—by high-income economies (which had 100-hours faster head start on average to begin with).

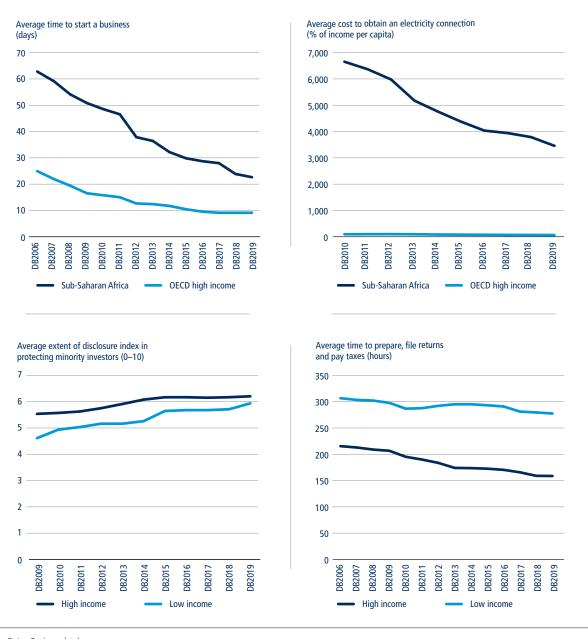
Change takes time, especially when the starting point is characterized by weak institutions and costly, cumbersome processes. However, the reform trends captured by *Doing Business* suggest a strong impetus for change in low- and lower-middle-income economies. Recent research shows that poverty is reduced

when economies adopt business-friendly regulation.²¹

WHICH ECONOMIES IMPROVED THE MOST IN DOING BUSINESS IN 2017/18?

Governments worldwide invest substantial effort in changing business regulatory frameworks to make doing business easier for entrepreneurs. Such efforts can range from straightforward changes (for example, reducing the fees for obtaining a building permit in Cambodia or publishing fee schedules and service standards for property transfer in Tunisia) to substantial revisions of legislation (the Kyrgyz Republic's new civil procedure code) or the establishment of new institutions (such as specialized commercial benches in Ethiopia or intermediate

FIGURE 1.6 Areas where economies are converging and areas where they are not



Note: The upper left-hand side graph includes 174 economies where data is available back to Doing Business 2006. The upper right-hand side graph includes 183 economies where data is available back to Doing Business 2010. The lower left-hand side graph includes 182 economies where data is available back to Doing Business 2009. The lower right-hand side graph includes 174 economies where data is available back to Doing Business 2006.

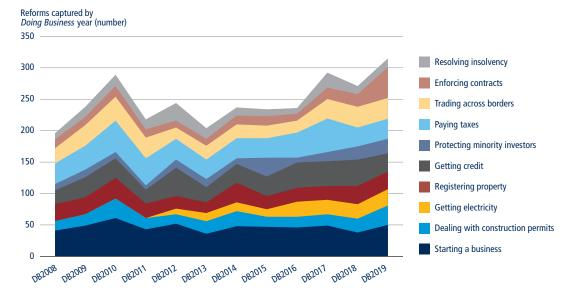
customs posts in El Salvador). While the variety of activities that can be undertaken to improve the ease of doing business is extensive, they are all aimed at streamlining processes, increasing procedural and legislative efficiency and improving the accessibility and transparency of information. For more details on

how *Doing Business* identifies changes as a reform, see the data notes at http://www.doingbusiness.org.

In the past year, *Doing Business* observed a peaking of reform activity worldwide. From June 2, 2017, to May 1, 2018, 128 economies implemented a record 314

regulatory reforms improving the business climate (see table 1A.1 at the end of this chapter). The previous record was set by *Doing Business 2017*, which captured 290 reforms implemented by 137 economies (figure 1.7). Almost one-third of all reforms recorded in 2017/18 were implemented in two

FIGURE 1.7 Doing Business 2019 captured a record 314 reforms in 128 economies



Note: The getting electricity indicator set was added in *Doing Business 2012*. The report's geographical coverage has gradually expanded from 178 economies in *Doing Business 2008* to 181 in *Doing Business 2009*, 183 in *Doing Business 2010*, 185 in *Doing Business 2013*, 189 in *Doing Business 2014* and 190 economies since *Doing Business 2017*.

areas—starting a business and enforcing contracts (table 1.2). *Doing Business* 2019 also recorded the lowest number of changes to making it more burdensome for businesses to operate since *Doing Business* 2007.²²

In 2017/18, one-quarter of economies measured by *Doing Business* made

starting a business easier by reducing the procedures, time or cost associated with company incorporation. Twenty-three of the 50 economies that reformed in this area did so by simplifying preregistration or registration formalities. Such changes can vary from integrating multiple application forms into a single registration template to abolishing requirements for

site inspections or bank certificates prior to company incorporation. By allowing voluntary value added tax registration at the time of business incorporation, Georgia reduced its relative gap to the best regulatory performance on starting a business the most in 2017/18. Previously, entrepreneurs had to make a separate visit to the Revenue Service for value added tax registration after company registration. Georgia also enhanced its existing one-stop shop for business incorporation, allowing entrepreneurs to start a company through a single procedure.

The second highest number of business regulatory reforms (49) captured by *Doing Business 2019* is in the area of enforcing contracts. This uptick in reform can be attributed mainly to the achievements of the 17 member states of the Organization for the Harmonization of Business Law in Africa, known by its French acronym OHADA. The organization adopted a Uniform Act on Mediation in 2017 (filling a legislative void that existed in most OHADA member states) which introduced mediation as

TABLE 1.2 Starting a business continues to be the most popular area of reform in 2017/18

Area of reform	Number of reforms in 2017/18	Region(s) with the highest share of reformers in 2017/18
Starting a business	50	East Asia & Pacific
Dealing with construction permits	31	Europe & Central Asia
Getting electricity	26	East Asia & Pacific
Registering property	28	Sub-Saharan Africa
Getting credit	29	Middle East & North Africa and South Asia
Protecting minority investors	23	Middle East & North Africa
Paying taxes	31	South Asia
Trading across borders	33	Europe & Central Asia
Enforcing contracts	49	Sub-Saharan Africa
Resolving insolvency	14	South Asia

Source: Doing Business database.

Note: The labor market regulation indicators also recorded 19 regulatory changes in Doing Business 2019. These changes are not included in the total reform count.

an amicable mode of dispute settlement. The OHADA Uniform Act adopts a broad scope of application by covering conventional and judicial mediation and sets out the guiding principles for the conduct of mediation.

Doing Business also recorded a historic number of reforms (26) in the area of getting electricity. East Asia and the Pacific has the highest share of reformers, with 28% of economies from this region improving on the getting electricity indicators. Sub-Saharan African economies recorded eight reforms in this area, the highest number of any region worldwide.

The economies of Europe and Central Asia and Sub-Saharan Africa were the most active in reforming their regulatory frameworks in 2017/18, with four of every five economies substantially improving business regulations in both regions. Nineteen economies in Europe and Central Asia implemented a total of 54 regulatory reforms improving the business environment. A total of 107 business regulatory reforms were recorded by *Doing Business* across 40

economies in Sub-Saharan Africa. Both regions captured reforms in every topic measured by *Doing Business*. Indeed, reforms undertaken by economies in these two regions represent half of all reforms recorded globally. In 2017/18 Sub-Saharan Africa implemented the most reforms ever recorded by *Doing Business* and the highest total number of reforming economies.

On average, Sub-Saharan African economies increased their ease of doing business scores by 0.99 points this year, slightly below the average improvement of 1.00 point for economies in Europe and Central Asia. With an increase of 2.73 points on average, South Asian economies recorded the largest score improvement. This achievement is not surprising as the region has the highest average number of reforms per reforming economy—a total of 19 reforms were implemented by five of the eight economies that comprise the region. The lowest share of reformers was observed in the OECD high-income group where 16 of 34 economies implemented a total of 23 reforms (or 7% of the global count). Latin America and the

Caribbean (which is the fourth highest scoring region) had the second lowest share of reformers with 56% of economies implementing reforms in 2017/18. Naturally, economies in these two regions had the lowest average increase in their ease of doing business score in 2017/18: +0.16 points on average in OECD high-income economies (which is the highest performing region and therefore has little room for improvement) and +0.22 points on average in Latin America and the Caribbean.

Worldwide, the 10 economies showing the most notable improvement in performance on the Doing Business indicators in 2017/18 are Afghanistan, Djibouti, China, Azerbaijan, India, Togo, Kenya, Côte d'Ivoire, Turkey and Rwanda (table 1.3). Together, these economies implemented a total of 62 business regulatory reforms across all areas measured by Doing Business. Overall, the 10 top improvers implemented the most regulatory reforms in the areas of starting a business, getting credit and paying taxes (with eight reforms in each area). This very diverse set of economies includes

		-	Reforms making it easier to do business									
Economy	Ease of doing business rank	Change in ease of doing business score	Starting a business	Dealing with construction permits	Getting electricity	Registering property	Getting credit	Protecting minority investors	Paying taxes	Trading across borders	Enforcing contracts	Resolving insolvency
Afghanistan	167	+10.64	~				~	~	~			~
Djibouti	99	+8.87	~			~	~	~			~	~
China	46	+8.64	~	~	~	~		~	~	~		
Azerbaijan	25	+7.10		~	~	~	V	~	~	~		~
India	77	+6.63	~	~	~		~		~	~		
Togo	137	+6.32	~	~	~	~			V		~	
Kenya	61	+5.25				~	~	~	~			~
Côte d'Ivoire	122	+4.94	~	~			V		V		~	
Turkey	43	+4.34	~	~			~		~	~	~	~
Rwanda	29	+4.15	~		V	~	~			~	V	V

Source: Doing Business database.

Note: Economies are selected on the basis of the number of reforms and ranked on how much their ease of doing business score improved. First, Doing Business selects the economies that implemented reforms making it easier to do business in three or more of the 10 areas included in this year's aggregate ease of doing business score. Regulatory changes making it more difficult to do business are subtracted from the number of those making it easier. Second, Doing Business ranks these economies on the increase in their ease of doing business score from the previous year. The improvement in their score is calculated not by using the data published in 2017 but by using comparable data that capture data revisions. The choice of the most improved economies is determined by the largest improvements in the ease of doing business score among those with at least three reforms.

some of the largest and the smallest in the world, showing that economies of all sizes can be successful reformers in *Doing Business*.

Afghanistan—the top improver in Doing Business 2019—focused on enhancing the legal framework for businesses. Minority investor protections were strengthened substantially, making Afghanistan one of the economies advancing most in this area. A new law on limited liability companies made noteworthy progress toward mitigating the risks of prejudicial conflicts of interest in companies and strengthening corporate governance structures. In addition, the Commercial Procedure Code was amended to grant greater powers to shareholders to challenge related-party transactions. Afghanistan also adopted a new insolvency legal framework in 2018.

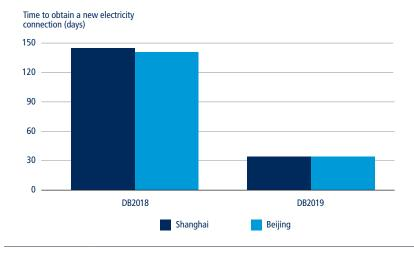
The two economies with the largest populations, China and India, demonstrated impressive reform agendas. Both governments took a carefully designed approach to reform, aiming to improve the business regulatory environment over the course of several years. China is the only economy from East Asia and the Pacific to join the Doing Business 2019 list of 10 top improvers. China focused its reform efforts in 2017/18 on increasing the efficiency of business processes. The utility distribution companies in both Beijing and Shanghai undertook several initiatives that significantly reduced the time to obtain a new electricity connection (figure 1.8). China digitalized new grid connection applications offering online payment while eliminating the external site visit from the utility in Beijing. During the first half of 2018, China introduced reform measures to streamline its construction permitting process by implementing unified platforms for all building review processes carried out before the approval of a building permit in both Beijing and Shanghai. The reforms also simplified documentation requirements, improved processing times, expanded public access to information

and introduced a unified application for inspections carried out after the completion of construction. Similarly, the District Real Estate Registries of both Beijing and Shanghai implemented a new connected platform streamlining the registration process for new buildings. To facilitate cross-border trade, China implemented a national trade single window linking the customs and tax administration, port authorities, the Ministry of Commerce and other agencies involved in the export and import processes.

India also focused on streamlining business processes. Under its National Trade Facilitation Action Plan 2017-2020, India implemented several initiatives that improved the efficiency of cross-border trade, reducing border and documentary compliance time for both exports and imports (figure 1.9). Enhanced risk-based management now allows exporters to seal their containers electronically at their own facilities; as little as 5% of shipments must undergo physical inspections. India also invested in port equipment, strengthened management and improved electronic document flow. By implementing the Single Window Clearance System in Delhi and the Online Building Permit Approval System in Mumbai during the second half of 2017, India also continued to streamline and centralize its construction permitting process. Regarding getting electricity, newly-adopted regulations from the Delhi Electricity Regulatory Commission require that electrical connections be completed within 15 days of the application's acceptance. To comply with this regulation, Tata Power Delhi Distribution deployed more personnel as well as tracking tools and key performance indicators to monitor each commercial connection.

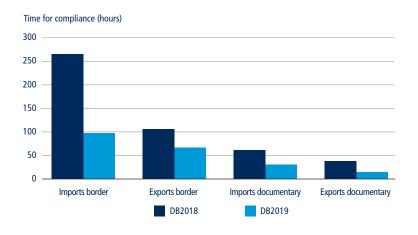
Djibouti and India are the only economies to make the list of 10 top improvers for the second consecutive year. Djibouti introduced a total of 11 business regulatory reforms in the past two editions of Doing Business, while India made 14 sizeable improvements during the same period. Djibouti, the only economy from the Middle East and North Africa region in the list of 10 top improvers this year, has targeted its reform agenda toward strengthening its legal framework. For example, Diibouti implemented strict deadlines for registering the property sale agreement with the Tax Authority and digitizing its land registry. The country also made substantial enhancements to the process of resolving commercial disputes by adopting a new civil

FIGURE 1.8 China significantly reduced the time to get a new electricity connection in 2017/18



Source: Doing Business database.

FIGURE 1.9 India decreased border and documentary compliance time for both exports and imports



procedure code that regulates voluntary conciliation, mediation proceedings and case management techniques, including time standards for key court events. Enforcing contracts is easier following the creation of a dedicated division within the court of first instance to resolve commercial cases. With regards to resolving insolvency, Djibouti established equal treatment of creditors in reorganization proceedings and increased creditors' participation by granting them the right to approve the appointment of the insolvency representative and the sale of substantial assets of the debtor in the course of insolvency proceedings.

In Europe and Central Asia, Azerbaijan implemented eight reforms making it easier to do business in 2017/18, a record number among the 10 top improvers and globally, and Turkey implemented seven reforms. Several of these reforms involve institutional changes. Azerbaijan opened a single window at the Baku City Executive Office for dealing with construction permits, for example, reducing the time to obtain a building permit by 80 days and the cost by 12,563 manat (about \$7,500). Another one-stop shop—the Asan Communal facility streamlined the process of connecting to the electricity grid. To improve access

to credit, Azerbaijan established a new credit bureau and a new unified collateral registry. In Turkey, the government's reform effort focused on improving the electronic processing of documents and providing more information on specific regulations. Istanbul and other municipalities across the country published on their websites all relevant regulations, fee schedules and pre-application requirements related to construction permits. The Ministry of Justice now publishes all judgments rendered by the Istanbul commercial courts, the civil courts of intellectual and industrial rights and the Istanbul Regional Court of Justice on legal disputes concerning commercial, intellectual and industrial rights since 2014. Furthermore, the Banks Association of Turkey Risk Center began sharing credit information from seven telecommunications companies.

With four economies—Côte d'Ivoire, Kenya, Rwanda and Togo—Sub-Saharan Africa is the most represented region in the *Doing Business 2019* list of 10 top improvers. Digitization was a common theme among the business regulatory reforms recorded by these four economies. Côte d'Ivoire and Togo introduced online systems for filing corporate income tax and value added tax returns,

while Kenya simplified the process of providing value added tax information by enhancing its existing online system, iTax. Rwanda streamlined the process of starting a business by replacing its electronic billing machine system with new software that allows taxpayers to issue value added tax invoices. The free software, which is provided by the office of the Revenue Authority, allows taxpayers to issue value added tax invoices from any printer, eliminating the previous requirement to purchase and set up a special billing machine. Togo made it faster to check company name availability by fully operationalizing its online one-stop shop. Digital solutions were also implemented in the area of property registration. Togo developed an ambitious digitization project for modernizing its land administration system and, by February 2018, 97.2% of all land titles in Lomé had been scanned. In Kenya, the Ministry of Lands and Physical Planning implemented an online land rent financial management system on the eCitizen portal, enabling property owners to determine the amount owed in land rent, make an online payment and obtain the land rates clearance certificate digitally. Rwanda's Land Management and Use Authority launched a new website, which now includes statistics regarding the number of land disputes registered in 2017 for all judiciary districts. The National Agricultural Export Development Board of Rwanda also introduced an online system, allowing certificates of origin to be issued electronically.

Brazil, which recorded the largest score improvement in Latin America and the Caribbean in 2017/18, reformed in four areas measured by *Doing Business* as part of the country's ongoing effort to strengthen its business environment. Brazil introduced electronic certificates of origin in 2017, for example, following a pilot project that began in October 2016. After signing the Digital Certificates of Origin Act with Argentina under the framework of the Latin American

Integration Association, certificates of origin for auto parts imports from Argentina are now obtained electronically, reducing document preparation and compliance time for Brazilian importers. Brazil made starting a business easier by launching online systems for company registration, moving its score for starting a business (80.23) closer to the global average. Overall, the BRIC economies—Brazil, Russia, India and China—improved their average ease of doing business score by a combined total of almost 19 points across various areas of business regulation. All four economies improved in the area of getting electricity and passed reforms simplifying the process of trading across borders.

Among OECD high-income economies, Belgium recorded the largest improvement in *Doing Business 2019* by strengthening access to credit. It also introduced changes to its insolvency legal framework. Two laws relating to reorganization and liquidation were streamlined into one and integrated into the Code

of Economic Law. The scope of application of the law, traditionally limited to merchants, was extended to include the liberal professions, "second chance" rules were strengthened and the Code was amended to provide for the digitalization of all insolvency proceedings into a solvency register.

DOES TRAINING CIVIL SERVANTS AND COMMUNICATING REGULATORY CHANGES AFFECT THE BUSINESS CLIMATE?

Reform efforts will not always result in immediate improvements; indeed, some may have no impact at all. Efficient design and poor implementation are just two factors that explain why some reforms succeed while others fail. Once new regulation is enacted, it must be brought to practice—the role of dissemination should not be underestimated. The process of improving a business environment often spans several years. Naturally,

every case is unique and a variety of factors influence each economic environment; business regulation is only one of those factors. Political stability, the level of economic development, natural resource endowment, cultural specifics, environmental risk and many other elements can each play a consequential role in the ability of an economy to implement regulatory change successfully. While some factors cannot be influenced, others lie within governments' direct control, for example the level of training provided to civil servants and the way in which regulatory change is communicated.

Doing Business data show that across economies there is a significant positive association between the availability of training programs for public officials and streamlined business regulation (figure 1.10). From the perspective of service providers—such as officers at land registries, judges, prosecutors or engineers—training serves as a platform to acquire new skills and keep existing knowledge up to date.²³ Such training improves experts' productivity and

FIGURE 1.10 More training opportunities for public officials are associated with a higher ease of doing business score





Source: Doing Business database.

Note: The count of Doing Business topics for which training is offered to public sector officials ranges from 0 to 5, where each topic with government-provided training counts as 1 (left-hand figure). The topics are as follows: starting a business (+1), registering property (+1), getting electricity (+1), paying taxes (+1) and trading across borders (+1). The relationship is significant at the 1% level after controlling for income per capita. The sample comprises 166 economies. The legal degree requirement count (right-hand figure) ranges from 0 to 4 where each type of legal practitioner required to hold an advanced degree counts as 1. The types of legal practitioner are as follows: practicing lawyers (+1), judges (+1), insolvency representatives (+1) and law clerks (+1). The relationship is significant at the 1% level after controlling for income per capita. The sample comprises 86 economies.

capacity to serve customers, who in turn become better informed about new regulatory requirements or processes. Those with a better understanding of business regulatory processes are likely to comply more often with the required rules and procedures. Improved understanding, clarity and trust in regulatory requirements are associated with more efficiency in the regulatory framework.²⁴

In the area of judicial performance, those economies that make the training of judges mandatory are more likely to enjoy higher resolution rates and better judicial decisions. Indeed, the training of judges is imperative for increased judicial efficiency and productivity.^{25, 26} Evidence from Pakistan indicates that reforms which provided judges with training are accompanied by positive effects on judicial efficiency and, consequently, entrepreneurship.²⁷

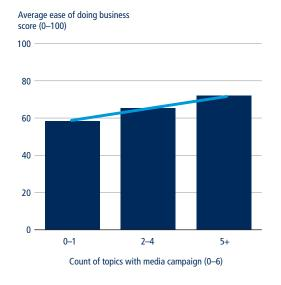
Beyond training, governments have other options to enhance the implementation of business regulatory reform. Economies in which governments effectively communicate changes to legislative processes tend to be associated with better business regulation and more reforms. While these results cannot be interpreted as causal, they do signal to policy makers that public-private dialogue is a powerful tool for increasing the number of reforms and improving business regulatory efficiency (figure 1.11).

Effective public communication of business regulatory reform not only constitutes good practice—it improves compliance from the private sector and holds the public sector accountable for regulatory violations.²⁸ Specifically, regulators who conduct workshops with the public or interested stakeholders are more likely to have better efficiency and quality of business legislation in their constituencies. Not surprisingly, economies where governments communicate regulatory changes through media—such as broadcast advertisements and announcements, social media, and mobile applications are likely to have a higher ease of doing business score. Governments that make changes to laws or procedures publicly available through regulatory websites are also likely to perform better on the *Doing Business* indicators.

WHAT IS NEW IN THIS YEAR'S REPORT?

To further explore the links between training and the successful implementation of business regulation, Doing Business 2019 presents four case studies with a specific focus on training opportunities for public officials and communication of regulatory changes. The case study on starting a business and registering property analyzes new data on training opportunities available to public officials at the business and land registries. It finds that the provision of mandatory training for business registry officers is associated with higher registry efficiency. Similarly, holding annual training for land registry officers is associated with more effective registration procedures. Communicating changes at the business

FIGURE 1.11 Communication of regulatory changes through media campaigns is associated with better business regulation and more reforms





Source: Doing Business database.

Note: The count of topics with media campaign ranges from 0 to 6 where each topic with a media campaign launched to announce changes to regulation counts as 1. The topics are as follows: starting a business (+1), dealing with construction permits (+1), registering property (+1), getting credit (+1), protecting minority investors (+1) or paying taxes (+1). Both the left-hand and right-hand relationships are significant at the 1% level after controlling for income per capita; both samples comprise 76 economies.

and land registries—through, for example, providing workshops for registry officers or information campaigns for system users—is associated with a lower time to complete transactions.

The case study on getting electricity highlights the benefits of comprehensive wiring regulation. To adequately mitigate safety risks, accreditation systems for electricians are essential, as are inspections of wiring installations and liability regimes. Doing Business data show that where electrical connection processes are efficient, there also tend to be robust quality control standards. Similarly, the case study on trading across borders draws on newly collected data to illustrate that the use of regular training to educate customs clearance officials and customs brokers is positively associated with lower border and documentary compliance times.

The case study on enforcing contracts and resolving insolvency explores the education and training that judges receive worldwide. It features examples of two judicial systems—Indonesia and the United Arab Emirates—each with adequate education and training frameworks in commercial and insolvency matters. The annex presents data analysis for the labor market regulation topic, including general trends and the relationship with firm performance.

NOTES

- Entrepreneurship Database (http://www .doingbusiness.org/data/exploretopics /entrepreneurship), World Bank Group.
- Aghion, Fally and Scarpetta 2007; Herrendorf and Teixeira 2011.
- 3. Paunov 2016.
- 4. Demenet, Razafindrakoto and Roubaud 2016.
- Sutherland 2011.
- 6. Agyeman, Abeka and Assiamah 2016.
- 7. Abeberese 2016.
- 8. Andersen and Dalgaard 2013.
- Aragón 2015; Christiansen, Schindler and Tressel 2013.
- 10. Berkowitz, Lin and Ma 2015; Mitton 2016.
- 11. Djankov, La Porta and others 2008.
- 12. Durnev, Errunza and Molchanov 2009.
- 13. Gutiérrez 2003.
- 14. Chaurey 2015.
- 15. Carluccio 2015.
- For more information on the research on the effects of business regulation published in Doing Business 2014, see http://www .doingbusiness.org/en/reports/global-reports/doing-business-2014.
- For more information on the legal research findings on business regulations and the law published in *Doing Business 2016*, see http:// www.doingbusiness.org/en/reports/global-reports/doing-business-2016.
- These areas include: starting a business (DB2019, DB2018, DB2015, DB2009, DB2008), dealing with construction permits (DB2018, DB2016, DB2008), registering property (DB2019, DB2018, DB2017, DB2013, DB2010, DB2009, DB2008), getting credit (DB2014, DB2013, DB2010, DB2009, DB2007, DB2006), protecting minority investors (DB2019), paying taxes (DB2019, DB2008), trading across borders (DB2019, DB2018, DB2010, DB2008, DB2006). enforcing contracts (DB2015, DB2014, DB2011, DB2010), resolving insolvency (DB2014, DB2010, D2008). Substantial changes were observed in labor market regulation in DB2010.

- Since 2005 a total of five reforms have been captured in Mauritius in the area of starting a business, but four reforms contributed to the reduction in time for business incorporation.
- The extent of disclosure index ranges from 0 to 10, with higher values indicating greater disclosure.
- 21. Djankov, Georgieva and Ramalho 2018.
- Twenty-three changes making it more burdensome for businesses to operate were recorded in *Doing Business 2019*.
- 23. DeVaro, Maxwell and Morita 2017.
- 24. Dabla-Norris, Gradstein and Inchauste 2008.
- 25. Hadfield 2008.
- 26. Ichino, Polo and Rettore 2003.
- 27. Chemin 2009.
- 28. Macchiavello 2008.

Feature	Economies	Some highlights
Making it easier to start a l	ousiness	
Simplified preregistration and registration formalities (publication, notarization, inspection, and other requirements)	Afghanistan; Argentina; Bolivia; Brazil; Brunei Darussalam; Burundi; Côte d'Ivoire; Ethiopia; Guatemala; India; Mauritania; Morocco; Myanmar; New Zealand; Nigeria; Pakistan; Qatar; South Africa; Sudan; Thailand; Togo; Turkey; Vietnam	Argentina made starting a business easier by introducing an expedited process for limited liability companies that includes company incorporation, book legalization and tax and social security registration. India made starting a business easier by fully integrating multiple application forms into a general incorporation form.
Abolished or reduced minimum capital requirement	Central African Republic; Guatemala; Kuwait; Timor-Leste; Togo	Kuwait made starting a business easier by eliminating the paid-in minimum capital requirement.
Cut or simplified postregistration procedures (tax registration, social security registration, licensing)	Armenia; Belarus; Brunei Darussalam; Chile; Georgia; India; Indonesia; Kazakhstan; Mauritius; Peru; Philippines; Rwanda; Singapore; Zimbabwe	Indonesia made starting a business easier by combining different social security registrations. Mauritius made starting a business easier by linking the database of the business registry with the database of the social security office. Singapore made starting a business easier by abolishing corporate seals.
Introduced or improved online procedures	Bolivia; China; Guatemala; Malaysia; Nigeria; Tanzania; Togo; United Arab Emirates; Vietnam	Nigeria made starting a business easier by introducing an online platform to pay stamp duties. Tanzania made starting a business easier by launching online company registrations. Vietnam made starting a business easier by publishing the notice of incorporation online.
Introduced or improved one-stop shop	Cameroon; Chad; Djibouti; Egypt, Arab. Rep; Gabon; Guinea; Moldova; Togo; Tunisia	Moldova made starting a business easier by removing the requirement to separately file for registration with the National Bureau of Statistics. Tunisia made starting a business easier by combining different registrations at the one-stop shop.
Making it easier to deal wi	th construction permits	
Reduced time for processing permit applications	Azerbaijan; Botswana; China; El Salvador; Ethiopia; Greece; Guinea; India; Kosovo; Malaysia; Malta; Russian Federation; Serbia; Sri Lanka; Taiwan, China; Zimbabwe	Sri Lanka made dealing with construction permits easier by reducing the processing times to issue several building certificates.
Streamlined procedures	Azerbaijan; Botswana; China; El Salvador; Greece; India; Kosovo; Malaysia; Malta; Serbia; Sri Lanka	Kosovo made dealing with construction permits easier by streamlining the inspection system through the use of an in-house engineer.
Adopted new building regulations	China; Côte d'Ivoire; Gabon; Ghana; Madagascar; Peru; Philippines; Togo	Ghana and Peru strengthened construction quality control by imposing stricter qualification requirements for professionals in charge of technical inspections. The Philippines made the construction sector safer by improving its risk management practices; latent defect liability insurance is now commonly obtained by industry players.
Improved transparency	Burundi; China (Beijing); India; Mauritania; Sri Lanka; Turkey; Uruguay	Burundi increased the transparency of dealing with construction permits by publishing regulations related to construction online free of charge. Uruguay improved the quality of its building regulations by creating an online portal that provides information on the requirements and fees to obtain a building permit.
Reduced fees	Azerbaijan; Cambodia; China; Gabon; Greece; Guinea; India; Macedonia, FYR; Madagascar; Niger; Togo	Macedonia, FYR made the construction permitting process less costly by reducing the land development fees.
Introduced or improved one-stop shop	Azerbaijan; Belarus; China; India; Sri Lanka; Taiwan, China; Zimbabwe	Taiwan, China, made dealing with construction permits less time-consuming by improving the efficiency of its single window counter in the Taipei City Construction Management Office. Zimbabwe made dealing with construction permits faster by adopting a one-stop shop for building plan approvals.
Introduced or improved electronic platforms or online services	China; India; Russian Federation; Serbia; Sri Lanka; Taiwan, China; Uruguay	Serbia reduced the time needed to obtain a construction permit by introducing an electronic application system.
Making it easier to get elec	ctricity	
Facilitated more reliable power supply and transparency of tariff information	Angola; Azerbaijan; Brazil (São Paulo); Gabon; Mozambique; Myanmar; Paraguay; Papua New Guinea; Rwanda; Saudi Arabia; South Africa; Togo; Thailand	Gabon improved the regulatory framework of the electricity sector; the national regulator now monitors the utility's performance on reliability of supply. Papua New Guinea improved the reliability of supply by expanding electricity generation capacities. Paraguay rolled out a Supervisory Control and Data Acquisition (SCADA system to monitor power outages.
Improved process efficiency	Algeria; Armenia; Azerbaijan; Hong Kong SAR, China; India (Delhi); Mozambique; Niger; Russian Federation; Rwanda; United Kingdom	Niger made the process for getting an electricity connection faster by increasing the stock of material the utility carries and by allowing the internal wiring certificate of conformity to be obtained at the same time as the external connection works.
Streamlined approval process	Brunei Darussalam; China; France; Malaysia; Nigeria; Russian Federation; Thailand	Thailand streamlined procedures by setting up a dedicated task force at the utility that coordinates the external works, meter installation and electricity turn-on without the need for customer interaction.
Reduced connection costs	Azerbaijan; China; India (Delhi); Russian Federation; Togo; United Arab Emirates	India (Delhi) issued a regulation prescribing new electricity charges. The United Arab Emirates made getting electricity easier by eliminating all costs for commercia and industrial connections of up to 150 kVA.

Feature	Economies	Some highlights	
Making it easier to register	r property		
Increased reliability of infrastructure	Croatia; Djibouti; Pakistan; Sri Lanka; Togo	Croatia became fully digitized, increasing the efficiency and transparency of services provided by the Land Registry and Cadaster. Sri Lanka worked toward implementing a fully digital Land Registry and Survey Department by rolling out a geographic information system and creating a Single Window Counter for the issuance of certificates.	
increased transparency of information	Azerbaijan; Croatia; Eswatini; Gabon; Indonesia; Israel; Mauritius; Pakistan; Papua New Guinea; Rwanda; Togo; Tunisia; United Arab Emirates; West Bank and Gaza	Gabon and Israel upgraded their official websites to include relevant information to the public at large regarding land registry services. Pakistan ar West Bank and Gaza began publishing online official statistics tracking the number of transactions at the immovable property registration agency.	
Reduced taxes or fees	Chad; Congo, Dem. Rep.; Congo, Rep.; Djibouti; Guinea; Togo	Congo, Dem. Rep. reduced the cost of securing land and property titles. Guinea reduced the fees to transfer property from 2% to 1.2% of the property value.	
Reduced time for registering property	China; Djibouti; France; Kenya; Malawi; Malaysia; Morocco; Sri Lanka; Togo; West Bank and Gaza	Malawi made property transfer faster by decentralizing the consent to transfer property to local government authorities.	
Increased administrative efficiency China; Djibouti; Indonesia; Israel; Kenya; Niger; Pakistan; Senegal; Sri Lanka; Togo			
Strengthening legal rights	of borrowers and lenders		
Created a unified and/or modern collateral registry for movable property	Azerbaijan; Belgium; Kenya; Nicaragua; United Arab Emirates	United Arab Emirates established a modern and unified collateral registry.	
Introduced a functional and secured transactions system	Azerbaijan; Kenya	Kenya strengthened access to credit by implementing a functional secured transactions system. The new law regulates functional equivalents to loans secured with movable property, such as financial leases and fiduciary transfer of title.	
Allowed for general description of assets that can be used as collateral	Djibouti	Djibouti allowed the general description of debts and obligations.	
Expanded range of movable assets that can be used as collateral	Azerbaijan; Belgium, Djibouti; Egypt, Arab. Rep.; Turkey; United Arab Emirates	Egypt, Arab Rep. introduced a new law that broadens the scope of assets which can be used as collateral to secure a loan.	
Granted absolute priority to secured creditors or allowed out-of-court enforcement	Afghanistan; Belgium; Djibouti; Egypt, Arab. Rep.; India; Sudan; Turkey; United Arab Emirates	Afghanistan introduced a new law that grants secured creditors absolute priority over other claims within insolvency proceedings.	
Granted exemptions to secured creditors from automatic stay in insolvency proceedings	Azerbaijan; Rwanda; Sudan	Rwanda adopted a new law on insolvency that contemplates protections for secured creditors during an automatic stay in reorganization proceedings.	
Improving the sharing of co	redit information		
Established a new credit oureau or registry	Azerbaijan; Benin; Haiti; Ireland; San Marino	San Marino improved access to credit information by launching a new credit registry.	
mproved regulatory ramework for credit eporting	Antigua and Barbuda; Bahamas, The; Grenada; Madagascar	Madagascar improved access to credit information by adopting a law that creates a new credit information system.	
expanded scope of information collected and eported by credit bureau or registry	Brazil; Côte d'Ivoire; Indonesia; Jamaica; Jordan; Turkey	In Indonesia, one public utility began submitting positive and negative informatic on consumer accounts to the credit bureau.	
ntroduced bureau or registry credit scores as a value- added service	Brunei Darussalam; Zimbabwe	In Brunei Darussalam, the credit registry began offering credit scores to banks an other financial institutions to better inform their lending decisions.	
Guaranteed by law borrowers' right to inspect data	Mauritania; Qatar	Qatar adopted the Consumer Credit Act 2016 guaranteeing borrowers' right to inspect their own data.	
Expanded borrower coverage by credit bureau or registry	Côte d'Ivoire; Zimbabwe	Zimbabwe expanded the number of borrowers listed by its credit registry with information on their borrowing history from the past five years to more than 5% the adult population.	

Feature	Economies	Some highlights
Strengthening minority inv	estor protections	
Expanded shareholders' role in company management	Afghanistan; Armenia; Azerbaijan; Bahrain; China; Cyprus; Djibouti; Dominican Republic; Egypt, Arab Rep.; Jordan; Kenya; Kuwait; Kyrgyz Republic; Lithuania; Mauritius; Papua New Guinea; Philippines; Saudi Arabia; Sudan; Taiwan, China; Tunisia; Uzbekistan	The Philippines issued new rules for companies listed on its stock exchange. Shareholders can now approve the appointment and dismissal of the auditor and companies must establish an audit committee composed exclusively of board members.
Increased disclosure requirements for related-party transactions	Afghanistan; Armenia; Bahrain; Cyprus; Djibouti; Kenya; Kuwait; Tunisia; Ukraine	In Tunisia, an amendment to capital market rules requires that companies promptly make public information on interested party transactions and conflicts of interest.
Enhanced access to information in shareholder actions	Afghanistan; Bahrain; China; Djibouti; Jordan; Sudan	Djibouti introduced major changes to its Code of Commerce. Among the changes, any information relevant to the subject matter of the claim must now be made available to shareholders when they bring a lawsuit.
Increased director liability	Djibouti; Kenya; Saudi Arabia	Kenya enacted the Companies Amendment Act 2017, which holds directors liable for transactions with interested parties valued at 10% or more of a company's assets and that cause damages to the company. Directors involved in prejudicial transaction are now required to pay damages, disgorge profits and may be disqualified from holding similar office for up to five years.
Making it easier to pay tax	es	
Introduced or enhanced electronic systems	Azerbaijan; Bahamas, The; Bhutan; China; Côte d'Ivoire; Cyprus; Finland; Iran, Islamic Rep.; Jordan; Kenya; Mauritius; Panama; Sri Lanka; Thailand; Togo; Turkey	The Bahamas implemented an online system for filing and payment of value added tax
Reduced profit tax rate, allowed for more tax- deductible expenses and made changes to tax depreciation rules	Ecuador; France; Georgia; Hungary; India; Russian Federation; Togo	Ecuador introduced a Tax Incentive Law in 2017 allowing businesses to deduct an additional 100% on amounts paid to cover private medical insurance or prepaid health care for its employees.
Reduced labor taxes and mandatory contributions, or taxes other than profit and labor	China (Beijing); Cyprus; Finland; France; Hungary; India; Uzbekistan; Vietnam	Vietnam reduced the employer's contribution to the labor fund from 1% to 0.5%.
Introduced new or significantly revised tax law or tax code	Georgia; India	India introduced the Maharashtra Goods and Services Tax Act 2017 and the Delhi Goods and Services Tax Act 2017, which unified all sales taxes into one new tax called the Goods and Services Tax (GST).
Simplified tax compliance processes or decreased number of tax filings or payments	Afghanistan; Armenia; Azerbaijan; China; Georgia; India; Kenya; Kosovo; Lithuania; Vietnam	Armenia improved the quality of the local accounting software (Arm accounting) for corporate income tax and labor taxes in 2017 by incorporating a wider range of tax calculations. This allowed for the integration of the local accounting software with the tax authority's secure data transmission and storage system.
Merged or eliminated taxes	China; Cyprus; Ecuador; India; Kenya; Lithuania; Tunisia; Vietnam	Cyprus abolished the immovable property tax and did not extend the levy of the Special Contribution for Employees, Pensioners and Self-Employed individuals in 2017.
Improved VAT refund process	Egypt, Arab Rep.; Iran, Islamic Rep.; Kosovo; Mauritius; Mozambique	Mauritius introduced an expedited processing system for the repayment of value added tax refunds and upgraded its online platform to allow for the online submission of invoices and amended corporate tax returns.
Improved tax audit processes and correction of corporate income tax processes	Afghanistan; Iran, Islamic Rep.; Kosovo; Mauritius	In 2017 Afghanistan introduced a new tax administration and law manual with clear rules and guidelines on tax audit and automated the submission of tax returns.

TABLE 1A.1 Who reduce	d regulatory complexity and cost or strengther	ned legal institutions in 2017/18—and what did they do?
Feature	Economies	Some highlights
Making it easier to trade a	cross borders	
Introduced or improved electronic submission and processing of documents for exports	Angola; Azerbaijan; China; Congo, Dem. Rep.; India; Iran, Islamic Rep.; Kazakhstan; Kosovo; Lesotho; Lithuania; Malaysia; Morocco; Mozambique; Nigeria; Russian Federation; Rwanda; Saudi Arabia; Thailand; Turkey; Uganda; Uzbekistan	Kazakhstan made trading across borders easier by introducing an electronic customs declaration system, ASTANA-1 IS, and reducing customs administrative fees. Uganda fully implemented the Centralized Document Processing Centre, an electronic processing platform that centralizes all documentary checks. Traders in Uganda also began using the Uganda Electronic Single Window, which allows for electronic submission of documents as well as for the exchange of information between trade agencies.
Introduced or improved electronic submission and processing of documents for imports	Angola; Azerbaijan; Bahrain; Brazil; China; Congo, Dem. Rep.; Ghana; India; Iran, Islamic Rep.; Lesotho; Malaysia; Morocco; Mozambique; Nigeria; Paraguay; Russian Federation; Saudi Arabia; Turkey; Uganda	Lesotho made importing faster by implementing the Automated System for Customs Data (ASYCUDA), reducing documentary compliance time for imports by two hours. In January 2017, Paraguay introduced the legal validity of the electronic signature for trade operations.
Strengthened border infrastructure for exports	China; El Salvador; India; Malaysia; Morocco; Rwanda; Uganda	El Salvador made exporting easier by introducing an intermediate customs post in Santa Ana, reducing congestion at the Anguiatú border crossing. Rwanda reduced border compliance time by having staff from the Rwanda Revenue Authority and the Tanzania Revenue Authority at the Rusomo one-stop border post, the result of the implementation of the Single Customs Territory.
Strengthened border infrastructure for imports	Bahrain; China; India; Malaysia; Morocco; Mozambique; Nigeria; Rwanda; Saudi Arabia; Uganda	Malaysia strengthened infrastructure at Port Klang by opening a second gate with additional scanners, upgrading the management system, expanding two terminals and decreasing the cut-off time.
Enhanced customs administration and inspections for exports and imports	Algeria; Azerbaijan; China; Ghana; Guinea; India; Iran, Islamic Rep.; Kazakhstan; Kosovo; Kyrgyz Republic; Lao PDR; Malaysia; Mauritius; Nigeria; Russian Federation; Rwanda; Tajikistan; Turkey; Ukraine	Mauritius made exporting easier by introducing a risk-based management system which reduced border compliance time by 14 hours. Ukraine made trading across borders easier by eliminating the verification requirement on auto-parts. Kosovo also introduced simplified controls at the border with Albania, reducing the number of physical examinations during customs clearance.
Making it easier to enforce	contracts	
Introduced significant changes to the applicable civil procedure or enforcement rules	Albania; Armenia; Djibouti; Kyrgyz Republic; Malawi; Mongolia; Niger; Nigeria (Lagos); Rwanda; São Tomé and Príncipe; Saudi Arabia; Slovenia; Sri Lanka; Ukraine	Kyrgyz Republic, Slovenia, Sri Lanka and Ukraine amended the civil procedure rules to introduce a pre-trial conference as part of the case management techniques used in court. Albania, Armenia, Niger, Nigeria (Lagos) and Ukraine issued new rules of procedure for small claims.
Expanded court automation by introducing electronic payment, electronic service of process, automatic assignment of cases to judges or by publishing judgments	Canada; Georgia; Jordan; Kazakhstan; Madagascar; Poland; Puerto Rico (U.S.); Slovak Republic; Turkey; Vietnam; Zambia; Zimbabwe	Canada, Jordan and Puerto Rico (U.S.) implemented a platform to pay fees electronically. Georgia, Madagascar and Poland introduced random and automatic assignment of cases to judges throughout the courts. Slovak Republic implemented electronic service of process. Kazakhstan, Turkey, Vietnam and Zimbabwe made decisions rendered in commercial cases publicly available.
Introduced or expanded the electronic case management system	Denmark; Kazakhstan; Madagascar; Namibia; Puerto Rico (U.S.)	Denmark, Madagascar and Puerto Rico (U.S.) introduced an electronic case management system. Kazakhstan and Namibia introduced the possibility of generating performance measurement reports.
Introduced electronic filing	Canada; Chile; Denmark; Puerto Rico (U.S.); Saudi Arabia	Canada, Chile, Denmark, Puerto Rico (U.S.) and Saudi Arabia introduced an electronic filing system for commercial cases, allowing attorneys to submit the initial summons online.
Introduced or expanded specialized commercial court	Djibouti; Ethiopia	Djibouti and Ethiopia introduced dedicated benches to resolve commercial disputes.
Expanded the alternative dispute resolution framework	Benin; Burkina Faso; Cameroon; Central African Republic; Chad; Comoros; Congo, Dem. Rep.; Congo, Rep.; Côte d'Ivoire; Djibouti; Equatorial Guinea; Gabon; Guinea; Guinea-Bissau; Ireland; Kyrgyz Republic; Mali; Niger; Senegal; Singapore; Sudan; Togo; Turkey	Djibouti, Ireland and Kyrgyz Republic adopted laws that regulate all aspects of mediation as an alternative dispute resolution mechanism. Sudan recognized voluntary conciliation and mediation as ways of resolving commercial disputes. Turkey introduced financial incentives for mediation.

TABLE 1A.1 Who reduce	TABLE 1A.1 Who reduced regulatory complexity and cost or strengthened legal institutions in 2017/18—and what did they do?				
Feature	Economies	Some highlights			
Making it easier to resolve insolvency					
Improved the likelihood of successful reorganization	Afghanistan; Djibouti; Egypt, Arab. Rep.; Kenya; Morocco; Pakistan; Rwanda; Turkey	Morocco established the possibility for the debtor to receive new financing after the commencement of insolvency proceedings and introduced corresponding priority rules.			
Introduced a new restructuring procedure	Afghanistan; Egypt, Arab. Rep.; Malaysia; Pakistan	Pakistan introduced the option of reorganization for commercial entities as an alternative to previously available option of liquidation.			
Strengthened creditors' rights	Afghanistan; Djibouti; Kenya; Kyrgyz Republic; Morocco; Rwanda; Sudan; Turkey	Kyrgyz Republic granted an individual creditor the right to access information about the debtor's business and financial affairs.			
Improved provisions on treatment of contracts during insolvency	Afghanistan; Azerbaijan; Kenya; Kyrgyz Republic; Pakistan; Sudan	Kenya allowed for the continuation of contracts supplying essential goods and services to the debtor, giving the administrator the power to continue or disclaim contracts of the debtor.			
Streamlined insolvency procedures	Belgium; Burundi	Belgium unified its insolvency legal framework and streamlined provisions related to liquidation and reorganization procedures.			
Changing labor legislation					
Altered hiring rules and probationary period	Benin; Nepal	Benin increased the maximum length of fixed-term contracts. Nepal allowed fixed-term contracts for permanent tasks and reduced probationary periods.			
Amended regulation of working hours	Brazil; Canada; Haiti; India (Mumbai); Israel; Lithuania; Nepal; Norway; South Sudan	India (Mumbai) eliminated restrictions on weekly holiday work and introduced a 100% wage premium for work on the weekly rest day.			
Changed redundancy rules and cost	Azerbaijan; Brazil; Costa Rica; France; Lithuania; Nepal; South Sudan	France increased severance payments. Lithuania decreased the notice period and severance payments in case of redundancy. Nepal eliminated the third-party approval requirement in case of redundancy.			
Reformed legislation regulating worker protection and social benefits	Bulgaria; Canada; Costa Rica; Israel; Luxembourg; Malaysia; Mali; Mozambique; Nepal; South Sudan; United States (New York)	Canada introduced two days of paid sick leave. Israel, Luxembourg, Nepal and South Sudan increased the duration of paid maternity leave.			

Source: Doing Business database.

Note: Reforms affecting the labor market regulation indicators are included here but do not affect the ranking on the ease of doing business.



- Doing Business measures aspects of business regulation affecting small and medium-size domestic firms defined based on standardized case scenarios and located in the largest business city of 190 economies. In addition, for 11 economies a second city is covered.
- Doing Business covers 11 areas of business regulation. Ten of these areas—starting a business, dealing with construction permits, getting electricity, registering property, getting credit, protecting minority investors, paying taxes, trading across borders, enforcing contracts and resolving insolvency—are included in the ease of doing business score and ease of doing business ranking. Doing Business also measures features of labor market regulation, which is not included in these two measures.
- Doing Business relies on four main sources of information: the relevant laws and regulations, Doing Business respondents, the governments of the economies covered and World Bank Group regional staff.
- Over the past 16 years more than 43,800 professionals in 190 economies have assisted in providing the data that inform the *Doing Business* indicators.
- Doing Business data are widely used by governments, researchers, international organizations and think tanks to guide policies, conduct research and develop new indexes.
- There are no methodological changes in *Doing Business 2019* data.

55

About Doing Business

Doing Business is founded on the principle that economic activity benefits from clear and coherent rules: rules that set out strong property rights, facilitate the resolution of disputes and provide contractual partners with protections against arbitrariness and abuse. Such rules are much more effective in promoting growth and development when they are efficient, transparent and accessible to those for whom they are intended. The strength and inclusivity of the rules also have a crucial bearing on how societies distribute the benefits and finance the costs of development strategies and policies.

Good rules create an environment where new entrants with drive and innovative ideas can get started in business and where productive firms can invest, expand and create new jobs. The role of government policy in the daily operations of small and medium-size domestic firms is a central focus of the Doing Business data. The objective is to encourage regulation that is efficient, transparent and easy to implement so that businesses can thrive and promote economic and social progress. Doing Business data focus on the 11 areas of regulation affecting small and medium-size domestic firms in the largest business city of an economy. The project uses standardized case studies to provide objective, quantitative measures that can be compared across 190 economies.

FACTORS DOING BUSINESS MEASURES

Doing Business captures several important dimensions of the regulatory

environment affecting domestic firms. It provides quantitative indicators on regulation for starting a business, dealing with construction permits, getting electricity, registering property, getting credit, protecting minority investors, paying taxes, trading across borders, enforcing contracts and resolving insolvency (table 2.1). *Doing Business* also measures features of labor market regulation which are reported as a separate section and not included in the ranking.

How the indicators are selected

The design of the *Doing Business* indicators has been informed by theoretical insights gleaned from extensive research and the literature on the role of institutions in enabling economic development.¹ In addition, the background papers developing the methodology for each of the *Doing Business* indicator sets have established the importance of the rules and regulations that *Doing Business* focuses on for such economic outcomes as trade volumes, foreign direct investment (FDI), market capitalization in

TABLE 2.1 What <i>Doing Business</i> measures—11 areas of business regulation				
Indicator set	What is measured			
Starting a business	Procedures, time, cost and paid-in minimum capital to start a limited liability company for men and women $$			
Dealing with construction permits	Procedures, time and cost to complete all formalities to build a warehouse and the quality control and safety mechanisms in the construction permitting system			
Getting electricity	Procedures, time and cost to get connected to the electrical grid, the reliability of the electricity supply and the transparency of tariffs			
Registering property	Procedures, time and cost to transfer a property and the quality of the land administration system for men and women			
Getting credit	Movable collateral laws and credit information systems			
Protecting minority investors	Minority shareholders' rights in related-party transactions and in corporate governance			
Paying taxes	Payments, time and total tax and contribution rate for a firm to comply with all tax regulations as well as postfiling processes			
Trading across borders	Time and cost to export the product of comparative advantage and import auto parts			
Enforcing contracts	Time and cost to resolve a commercial dispute and the quality of judicial processes for men and women			
Resolving insolvency	Time, cost, outcome and recovery rate for a commercial insolvency and the strength of the legal framework for insolvency			
Labor market regulation	Flexibility in employment regulation and aspects of job quality			

stock exchanges and private credit as a percentage of GDP.²

The choice of the 11 sets of *Doing Business* indicators has also been guided by economic research and firmlevel data, specifically data from the World Bank Enterprise Surveys.³ These surveys provide data highlighting the main obstacles to business activity as reported by entrepreneurs from more than 136,880 companies in 139 economies. Access to finance and access to electricity, for example, are among the factors identified by the surveys as important to businesses—inspiring the design of the *Doing Business* indicators on getting credit and getting electricity.

Some *Doing Business* indicators give a higher score for more regulation and better-functioning institutions (such as courts or credit bureaus). Higher scores are given for stricter disclosure requirements for related-party transactions, for example, in the area of protecting minority investors. Higher scores are also given for a simplified way of applying regulation that keeps

compliance costs for firms low—such as by easing the burden of business startup formalities with a one-stop shop or through a single online portal. Finally, the scores reward economies that apply a risk-based approach to regulation as a way to address social and environmental concerns—such as by imposing a greater regulatory burden on activities that pose a high risk to the population and a lesser one on lower-risk activities. Thus, the economies that rank highest on the ease of doing business are not those where there is no regulation, but those where governments have managed to create rules that facilitate interactions in the marketplace without needlessly hindering the development of the private sector.

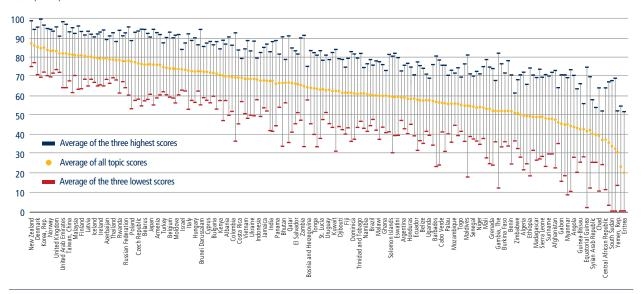
The ease of doing business score and ease of doing business ranking

To provide different perspectives on the data, *Doing Business* presents data both for individual indicators and for two aggregate measures: the ease of doing business score and the ease of doing business ranking. The ease of doing business score aids in assessing the absolute level of regulatory performance and how it improves over time. The individual indicator scores show the distance of each economy to the best regulatory performance observed in each of the indicators across all economies in the Doing Business sample since 2005 or the third year in which data were collected for the indicator. The best regulatory performance is set at the highest possible value for indicators calculated as scores, such as the strength of legal rights index or the quality of land administration index. This underscores the gap between a particular economy's performance and the best regulatory performance at any point in time and is used to assess the absolute change in the economy's regulatory environment over time as measured by *Doing Business* (see the chapter on the ease of doing business score and ease of doing business ranking). The ranking on the ease of doing business complements the ease of doing business score by providing information about an economy's performance in business regulation relative to the performance of other economies as measured by Doing Business.

Doing Business uses a simple averaging approach for weighting component indicators, calculating rankings and determining the ease of doing business score.4 Each topic covered by Doing Business relates to a different aspect of the business regulatory environment. The scores and rankings of each economy vary considerably across topics, indicating that a strong performance by an economy in one area of regulation can coexist with weak performance in another (figure 2.1). One way to assess the variability of an economy's regulatory performance is to look at its scores across topics (see the country tables). Qatar, for example, has an overall ease of doing business score of 65.89, meaning that it is about two-thirds of the way from the worst to the best performance. It scores highly at 99.44 on paying taxes, 87.67 on starting a

FIGURE 2.1 An economy's regulatory environment may be more business-friendly in some areas than in others

Score (0-100)



Source: Doing Business database.

Note: The scores reflected are those for the 10 Doing Business topics included in this year's aggregate ease of doing business score. The figure is illustrative only; it does not include all 190 economies covered by this year's report. See the country tables for the scores for each Doing Business topic for all economies.

business and 83.27 on registering property. At the same time, it has a score of 28.33 for protecting minority investors, 38.12 for resolving insolvency and 40 for getting credit.

FACTORS DOING BUSINESS DOES NOT MEASURE

Many important policy areas are not covered by *Doing Business*; even within the areas it covers its scope is narrow (table 2.2). *Doing Business* does not measure the full range of factors, policies and institutions that affect the quality of an economy's business environment or its national competitiveness. It does

TABLE 2.2 Examples of areas not covered by *Doing Business*

Macroeconomic stability

Development of the financial system

Quality of the labor force

Incidence of bribery and corruption

Market size

Lack of security

not, for example, capture aspects of macroeconomic stability, development of the financial system, market size, the incidence of bribery and corruption or the quality of the labor force.

The focus is deliberately narrow even within the relatively small set of indicators included in Doing Business. The time and cost required for the logistical process of exporting and importing goods is captured in the trading across borders indicators, for example, but they do not measure the cost of tariffs or of international transport. Doing Business provides a narrow perspective on the infrastructure challenges that firms face, particularly in the developing world, through these indicators. It does not address the extent to which inadequate roads, rail, ports and communications may add to firms' costs and undermine competitiveness (except to the extent that the trading across borders indicators indirectly measure the quality of ports and border connections). Similar to the indicators on trading across borders, all aspects of commercial legislation are not covered by those on starting a

business or protecting minority investors. Given that *Doing Business* measures only a few features of each area that it covers, business regulatory reforms should not focus only on these narrow areas and should be evaluated within a broader perspective.

Doing Business does not attempt to quantify all costs and benefits of a particular law or regulation to society as a whole. The paying taxes indicators measure the total tax and contribution rate, which, in isolation, is a cost to businesses. However, the indicators do not measure—nor are they intended to measure—the benefits of the social and economic programs funded with tax revenues. Measuring the quality and efficiency of business regulation provides only one input into the debate on the regulatory burden associated with achieving regulatory objectives, which can differ across economies. Doing Business provides a starting point for this discussion and should be used in conjunction with additional data sources. Other World Bank Group databases that provide comprehensive data related to some areas of Doing Business include: Women,

Business and the Law, which measures legal restrictions on women's economic opportunities in 189 economies; the Logistic Performance Index, which benchmarks the performance of trade logistics in 160 economies; the World Governance Indicators, which provides data on different dimensions of governance in 214 economies; and Country Policy and Institutional Assessments, which measure the quality of policies and institutions in International Development Association (IDA) economies.⁵

ADVANTAGES AND LIMITATIONS OF THE METHODOLOGY

The *Doing Business* methodology is designed to be an easily replicable way to benchmark specific characteristics of business regulation—how they are implemented by governments and experienced by private firms on the ground. Its advantages and limitations should be understood when using the data (table 2.3).

Ensuring comparability of the data across a global set of economies is a central consideration for the *Doing Business* indicators, which are developed using standardized case scenarios with specific assumptions. One such assumption is the location of a standardized business—the subject of the *Doing Business* case study—in the largest business city of the

economy. The reality is that business regulations and their enforcement may differ within a country, particularly in federal states and large economies. But gathering data for every relevant jurisdiction in each of the 190 economies covered by Doing Business is infeasible. Nevertheless, where policy makers are interested in generating data at the local level, beyond the largest business city, and learning from local good practices, Doing Business has complemented its global indicators with subnational studies (box 2.1). Also, coverage was extended to the second largest business city in economies with a population of more than 100 million (as of 2013) in Doing Business 2015.

Doing Business recognizes the limitations of the standardized case scenarios and assumptions. But while such assumptions come at the expense of generality, they also help to ensure the comparability of data. Some Doing Business topics are complex, and so it is important that the standardized cases are defined carefully. For example, the standardized case scenario usually involves a limited liability company or its legal equivalent. There are two reasons for this assumption. First, private limited liability companies are the most prevalent business form (for firms with more than one owner) in many economies around the world. Second, this choice reflects the focus of Doing Business on expanding opportunities for entrepreneurship: investors are encouraged to venture into business when potential losses are limited to their capital participation.

Another assumption underlying the Doing Business indicators is that entrepreneurs have knowledge of and comply with applicable regulations. In practice, entrepreneurs may not be aware of what needs to be done or how to comply with regulations and may lose considerable time trying to find out. Alternatively, they may intentionally avoid compliance—by not registering for social security, for example. Firms may opt for bribery and other informal arrangements intended to bypass the rules where regulation is particularly onerous—an aspect that helps explain differences between the de jure data provided by Doing Business and the de facto insights offered by the World Bank Enterprise Surveys.6 Levels of informality tend to be higher in economies with particularly burdensome regulation. Compared with their formal sector counterparts, firms in the informal sector typically grow more slowly, have poorer access to credit and employ fewer workers—and these workers remain outside the protections of labor law and, more generally, other legal protections embedded in the law.7 Firms in the informal sector are also less likely to pay taxes. Doing Business measures one set of factors that help explain the occurrence of informality and provides policy makers with insights into potential areas of regulatory reform.

TABLE 2.3 Advantages and limitations of the <i>Doing Business</i> methodology					
Feature	Advantages	Limitations			
Use of standardized case scenarios	Makes data comparable across economies and methodology transparent	Reduces scope of data; only regulatory reforms in areas measured can be systematically tracked			
Focus on largest business city ^a	Makes data collection manageable (cost-effective) and data comparable	Reduces representativeness of data for an economy if there are significant differences across locations			
Focus on domestic and formal private sector	Keeps attention on formal sector—where regulations are relevant and firms are most productive	Unable to reflect reality for informal sector—important where that is large—or for foreign firms facing a different set of constraints			
Reliance on expert respondents	Ensures that data reflect knowledge of those with most experience in conducting types of transactions measured	Indicators less able to capture variation in experiences among entrepreneurs			
Focus on the law	Makes indicators "actionable"—because the law is what policy makers can change	Where systematic compliance with the law is lacking, regulatory changes will not achieve full results desired			

a. In economies with a population of more than 100 million as of 2013, Doing Business covers business regulation in both the largest and second largest business city.

BOX 2.1 Subnational *Doing Business* indicators: the European Union series

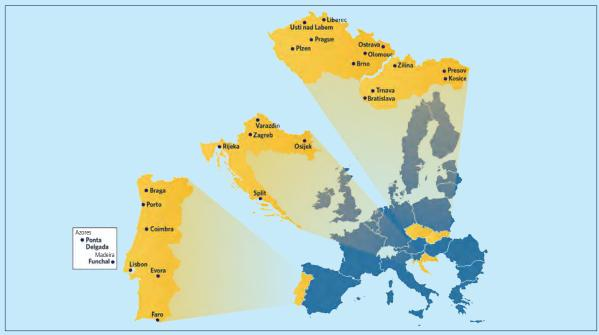
Doing Business in the European Union is a series of subnational reports being produced by the World Bank Group at the request of and funded by the European Commission's Directorate-General for Regional and Urban Policy (DG REGIO). A first edition, covering 22 cities in Bulgaria, Hungary and Romania, was released in 2017. This year, 25 more cities in Croatia, the Czech Republic, Portugal and the Slovak Republic were benchmarked (see map). The next study in the subnational series will cover 24 cities in Greece, Ireland and Italy. The ambition is to continue this series until all member states with at least 4 million inhabitants have been covered. The focus of the series is on indicator sets that measure the complexity and cost of regulatory processes as well as the strength of legal institutions, affecting five stages in the life of a small to medium-size domestic firm: starting a business, dealing with construction permits, getting electricity, registering property and enforcing contracts through a local court.

Because many regulations and administrative measures are implemented or determined by local authorities, subnational *Doing Business* studies give a nuanced and comprehensive representation of the business regulatory system and the efficacy of the bureaucracy at the local administrative unit level. By providing a factual baseline, along with local examples of good practices, the studies promote peer learning—both within national boundaries and beyond—and convergence among locations toward regulatory good practices.

The results are revealing. The studies show that there remain substantial differences in the business environment both between and within EU member states. And these differences matter. A study that looked at cities in Italy, Poland, Romania and Spain found that firms located in places with a better business environment have a stronger performance in sales, employment and productivity growth as well as in investments.^a Reducing the cost for local firms to do business would enhance their efficiency and competitiveness abroad and encourage investments, which are critical for regional growth. A European Commission report on competitiveness in low-income and low-growth regions also emphasizes the need to improve public administration and make procedures more transparent.^b

The findings of the studies indicate how reform-minded officials can make tangible improvements by replicating good practices already existing in other cities in their country. For example, by adopting all the good practices found at the subnational level, all four member states benchmarked in 2018 would move substantially closer to the regulatory best performance.

The insights from the subnational *Doing Business in the European Union* series will be relevant for the individual country reports produced for the European Semester (the European Union's economic and fiscal policy coordination framework) and for the Cohesion Policy (the EU's main investment policy) and will be closely linked with the European Commission's "lagging regions" initiative, which studies constraints to growth and investment in the low-income and low-growth regions of the European Union.



- a. Farole and others 2017.
- b. European Commission 2017.

DATA COLLECTION IN PRACTICE

The Doing Business data are based on a detailed reading of domestic laws, regulations and administrative requirements as well as their implementation in practice as experienced by private firms. The report covers 190 economies—including some of the smallest and poorest economies, for which little or no data are available from other sources. The data are collected through several rounds of communication with expert respondents (both private sector practitioners and government officials), through responses to questionnaires, conference calls, written correspondence and visits by the team. Doing Business relies on four main sources of information: the relevant laws and regulations, Doing Business respondents, the governments of the economies covered and the World Bank Group regional staff (figure 2.2). For a detailed explanation of the Doing Business methodology, see the data notes at http:// www.doingbusiness.org.

Relevant laws and regulations

The *Doing Business* indicators are based mostly on laws and regulations:

approximately two-thirds of the data embedded in the Doing Business indicators are based on a reading of the law. In addition to filling out questionnaires, Doing Business respondents submit references to the relevant laws, regulations and fee schedules. The Doing Business team collects the texts of the relevant laws and regulations and checks the questionnaire responses for accuracy. The team will examine the civil procedure code, for example, to check the maximum number of adjournments in a commercial court dispute, and read the insolvency code to identify if the debtor can initiate liquidation or reorganization proceedings. These and other types of laws are available on the Doing Business law library website.8 Since the data collection process involves an annual update of an established database, having a very large sample of respondents is not strictly necessary. In principle, the role of the contributors is largely advisory—helping the Doing Business team to locate and understand the laws and regulations. There are quickly diminishing returns to an expanded pool of contributors. This notwithstanding, the number of contributors rose by 70% between 2010 and 2018.

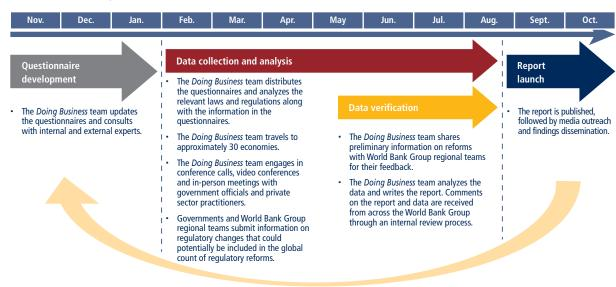
Extensive consultations with multiple contributors are conducted by the team to minimize measurement errors for the rest of the data. For some indicators-for example, those on dealing with construction permits, enforcing contracts and resolving insolvency—the time component and part of the cost component (where fee schedules are lacking) are based on actual practice rather than the law on the books. This introduces a degree of judgment by respondents on what actual practice looks like. When respondents disagree, the time indicators reported by Doing Business represent the median values of several responses given under the assumptions of the standardized case.

Doing Business respondents

More than 43,800 professionals in 190 economies have assisted in providing the data that inform the *Doing Business* indicators over the past 16 years. This year's report draws on the inputs of more than 13,800 professionals. The *Doing Business* website shows the number of respondents for each economy and each indicator set.

Selected on the basis of their expertise in these areas, respondents are

FIGURE 2.2 How *Doing Business* collects and verifies the data



Doing Business offers policy makers a benchmarking tool useful in stimulating policy debate.

professionals who routinely administer or advise on the legal and regulatory requirements in the specific areas covered by Doing Business. Because of the focus on legal and regulatory arrangements, most of the respondents are legal professionals such as lawyers, judges or notaries. In addition, officials of the credit bureau or registry complete the credit information questionnaire. Accountants, architects, engineers, freight forwarders and other professionals answer the questionnaires related to paying taxes, dealing with construction permits, trading across borders and getting electricity. Information that is incorporated into the indicators is also provided by certain public officials (such as registrars from the company or property registry).

The *Doing Business* approach is to work with legal practitioners or other professionals who regularly undertake the transactions involved. Following the standard methodological approach for time-and-motion studies, *Doing Business* breaks down each process or transaction, such as starting a business or registering a building, into separate steps to ensure a better estimate of time. The time estimate for each step is given by practitioners with significant and routine experience in the transaction.

There are two main reasons that *Doing Business* does not survey firms. The first relates to the frequency with which firms engage in the transactions captured by the indicators, which is generally low. For example, a firm goes through the start-up process once in its existence, while an incorporation lawyer may carry out 10 such transactions each month. The incorporation lawyers and other experts providing information to *Doing Business* are therefore better able

to assess the process of starting a business than are individual firms. They also have access to current regulations and practices, while a firm may have faced a different set of rules when incorporating years before. The second reason is that the *Doing Business* questionnaires mostly gather legal information, which firms are unlikely to be fully familiar with. For example, few firms will know about all the main legal procedures involved in resolving a commercial dispute through the courts, even if they have gone through the process themselves. But a litigation lawyer should have little difficulty in providing the requested information on all the procedures.

Governments and World Bank Group regional staff

After receiving the completed questionnaires from the Doing Business respondents, verifying the information against the law and conducting followup inquiries to ensure that all relevant information is captured, the Doing Business team shares the preliminary descriptions of regulatory reforms with the Country Management Units (CMUs) of the World Bank Group in different regions. At a later stage, the team sends the final versions of the reform descriptions to the World Bank Group's Board of Executive Directors, which then informs the governments of the reforms in their economies. Through this process, government authorities and World Bank Group staff working on the economies covered by Doing Business can alert the team about, for example, regulatory reforms not reported by the respondents or additional achievements of regulatory reforms. In addition, the team responds formally to the comments of governments or regional staff and provides explanations of the scoring decisions.

Data adjustments

Information on data corrections is provided in the data notes available at the *Doing Business* website. A transparent complaint procedure allows anyone to challenge the data. From November 2017 to October 2018 the team received and responded to over 150 queries on the data.

USES OF THE DOING BUSINESS DATA

Doing Business was designed with two main types of users in mind: policy makers and researchers. It is a tool that governments can use to design sound business regulatory policies. Nevertheless, the Doing Business data are limited in scope and should be complemented with other sources of information. Doing Business focuses on a few specific rules relevant to the specific case studies analyzed. These rules and case studies are chosen to be illustrative of the business regulatory environment, but they are not a comprehensive description of that environment. By providing a unique data set that enables analysis aimed at better understanding the role of business regulation in economic development, Doing Business is also an important source of information for researchers.

Governments and policy makers

Doing Business offers policy makers a benchmarking tool useful in stimulating policy debate, both by exposing potential challenges and by identifying good practices and lessons learned. Despite the narrow focus of the indicators, the initial debate in an economy on the results they highlight typically turns into a deeper discussion on areas where business regulatory reform is needed, including areas well beyond those measured by Doing Business. In economies where subnational studies are conducted, the Doing Business indicators go one step further in offering policy makers a tool to identify good practices that can be adopted within their economies (see box 2.1).

Many Doing Business indicators can be considered "actionable." For example, governments can set the minimum capital requirement for new firms, invest in company and property registries to increase their efficiency, or improve the efficiency of tax administration by adopting the latest technology to facilitate the preparation, filing and payment of taxes by the business community. And they can undertake court reforms to shorten delays in the enforcement of contracts. But some Doing Business indicators capture procedures, time and costs that involve private sector participants, such as lawyers, notaries, architects, electricians or freight forwarders. Governments may have little influence in the short run over the fees these professions charge, though much can be achieved by strengthening professional licensing regimes and preventing anticompetitive behavior. And governments have no control over the geographic location of their economy, a factor that can adversely affect businesses.

While many Doing Business indicators are actionable, this does not necessarily mean that they are all "action-worthy" in a particular context. Business regulatory reforms are only one element of a strategy aimed at improving competitiveness and establishing a solid foundation for sustainable economic growth. There are many other important goals to pursue such as effective management of public finances, adequate attention to education and training, adoption of the latest technologies to boost economic productivity and the quality of public services, and appropriate regard for air and water quality to safeguard public health. Governments must decide what set of priorities best suits their needs. To say that governments should work toward a sensible set of rules for private sector activity (as embodied, for example, in the Doing Business indicators) does not suggest that doing so should come at the expense of other worthy policy goals.

Over the past decade governments have increasingly turned to Doing Business as a repository of actionable, objective data providing unique insights into good practices worldwide as they have come to understand the importance of business regulation as a driving force of competitiveness. To ensure the coordination of efforts across agencies, economies such as Colombia, Malaysia and the Russian Federation have formed regulatory reform committees. These committees use the Doing Business indicators as one input to inform their programs for improving the business environment. More than 70 other economies have also formed such committees. In East Asia and the Pacific, they include Brunei Darussalam; Indonesia; the Republic of Korea; Myanmar; the Philippines; Sri Lanka; Taiwan, China; and Thailand. In the Middle East and North Africa: Algeria, the Arab Republic of Egypt, Israel, Kuwait, Morocco, Qatar, Saudi Arabia and the United Arab Emirates. In South Asia: Afghanistan, Bangladesh, India and Pakistan. In Europe and Central Asia: Albania, Azerbaijan, Croatia, Georgia, Kazakhstan, Kosovo, the Kyrgyz Republic, the former Yugoslav Republic of Macedonia, Moldova, Montenegro, Poland, Tajikistan, Turkey, Ukraine and Uzbekistan. In Sub-Saharan Africa: Benin, Burundi, the Comoros, the Democratic Republic of Congo, the Republic of Congo, Côte d'Ivoire, Guinea, Guinea-Bissau, Kenya, Liberia, Madagascar, Malawi, Mali, Mauritius, Niger, Nigeria, Rwanda, Senegal, Sierra Leone, Sudan, Tanzania, Togo, Zambia and Zimbabwe. And in Latin America and the Caribbean: Argentina, Brazil, Chile, Costa Rica, the Dominican Republic, Guatemala, Jamaica, Mexico, Nicaragua, Panama, Peru and St. Lucia. Governments have reported more than 3,500 regulatory reforms, 1,116 of which

have been informed by *Doing Business* since 2003.¹¹

Many economies share knowledge on the regulatory reform process related to the areas measured by *Doing Business*. Among the most common venues for this knowledge sharing are peer-to-peer learning events—workshops where officials from different governments across a region or even across the globe meet to discuss the challenges of regulatory reform and to share their experiences.

Researchers

Doing Business data are widely used by researchers in academia, think tanks, international organizations and other institutions. Since 2003, thousands of researchers have utilized Doing Business data or its conceptual framework to analyze the impact of business regulation on various economic outcomes. This section provides a brief overview of studies published in the top 100 journals during the last 10 years or recently distributed as a working paper of a wellestablished institution.¹² The papers cited here are just a few examples of research done in the areas measured by Doing Business.¹³ A comprehensive review of the literature is provided in the research chapters of *Doing Business* 2014 and Doing Business 2015.

Regulation of firm entry is one of the most investigated areas of business regulation. The results of this body of research suggest that excessive regulation of entry increases the number of informal businesses and employment. A natural experimental study in Mexico found that reforms that simplified business registration increased registration by 5% and wage employment by 2.2%. These reforms also resulted in 14.9% of informal business owners shifting to the

Thousands of researchers have utilized Doing Business data or its conceptual framework to analyze the impact of business regulation on various economic outcomes.

formal economy.¹⁵ In Portugal, reforms reducing the time and cost for company formalization increased the number of business start-ups by 17% and created seven new jobs per 100,000 inhabitants per month. These new start-ups were more likely to be female-owned, were smaller and headed by less experienced and less-educated entrepreneurs compared to others, suggesting that the reform created a more inclusive environment for aspiring entrepreneurs.¹⁶

Efficient and non-distortionary business regulations are crucial for productivity. A study on India, for example, shows that inefficient licensing and size restrictions cause a misallocation of resources, reducing total factor productivity (TFP) by preventing efficient firms from achieving their optimal scale and allowing inefficient firms to remain in the market.¹⁷ The study concludes that removing these restrictions would boost TFP by 40-60%. In the European Union and Japan, implicit taxes on capital use were shown to reduce the average size of firms by 20%, output by 8.1% and output per firm by 25.6%.¹⁸ A recent study on Côte d'Ivoire, Ethiopia, Ghana and Kenya demonstrates large productivity gains following the removal of firm-level distortions caused by uneven regulations and a poor business environment.¹⁹ Research also shows that raising the efficiency level of bankruptcy laws in select OECD high-income economies to that of the United States would increase the TFP of the former by about 30% through a rise in bank loans to large firms.²⁰

In many economies, companies engaged in international trade struggle with high trade costs arising from transport, logistics and regulations that impede their competitiveness and growth potential. With the *Doing Business* indicators on trading across borders, several empirical studies have assessed how trade costs affect the export and import performance of economies. A rich body of empirical research shows that efficient infrastructure and a healthy business

environment are positively linked to export performance.21 According to a study, a 1-day increase in transit time reduces exports by an average of 7% in Sub-Saharan Africa.²² Another study found that a 1-day delay in transport time for landlocked economies and for timesensitive agricultural and manufacturing products reduce trade by more than 1% for each day of delay.²³ Delays in customs clearance also negatively impact a firm's ability to export, particularly when goods are destined for new clients.24 In economies with flexible entry regulations, a 1% increase in trade is associated with an increase of more than 0.5% in income per capita but has no positive income effects in economies with more rigid regulation.²⁵ Research has also shown that potential gains for consumers from import competition are reduced in economies with cumbersome regulation.²⁶

Even though Doing Business measures aspects of business regulation affecting domestic firms, several studies indicate that better business regulation is associated with higher levels of FDI.²⁷ Also, the impact of FDI on domestic investment depends on how businessfriendly entry regulations are in the host economy. A study shows that FDI can crowd out domestic investment in economies with costly processes for starting a business.²⁸ Another study points out that economies with simpler processes for starting a business have higher international market integration on average.29

A well-designed insolvency framework is a vital determinant of debt recovery. A reform making bankruptcy laws more efficient in Colombia, for example, improved the recovery rate of viable firms significantly.³⁰ In India the establishment of debt recovery tribunals reduced nonperforming loans by 28% and lowered interest rates on larger loans, suggesting that faster processing of debt recovery cases cut the cost of credit.³¹ A recent study using *Doing Business* data showed that insolvency resolution is one of the

main drivers behind "missing" corporate bond markets in many economies.³²

More borrowers gain access to credit in economies with a robust legal system that supports the use of movable assets as collateral and a well-developed credit information sharing system. In a multieconomy study, the introduction of collateral registries for movable assets was shown to increase firms' access to finance by approximately 8%.33 Creditors' ability to use movable assets, vis-à-vis real estate, is shown to increase the debt capacity of firms.³⁴ An in-depth review of global bank flows revealed that firms in economies with better credit information sharing systems and higher branch penetration evade taxes to a lesser degree.³⁵

There is also a large body of work investigating the distortionary effects of high tax rates and cumbersome tax codes and procedures. After a tax reform in Brazil, business licensing among retail firms rose by 13%.³⁶ Research shows that a 10% reduction in tax complexity is comparable to a 1% reduction in effective corporate tax rates³⁷ and higher tax rates discourage entry.³⁸ A recent study finds that a lower tax compliance burden has a positive impact on the productivity of small and young firms.³⁹

Labor market regulation—as measured by Doing Business—has been shown to have important implications for economies. According to one study, graduating from school during a time of adverse economic conditions has a persistent, harmful effect on workers' subsequent employment opportunities. The persistence of this negative effect is stronger in economies with stricter employment protection legislation.⁴⁰ Rigid employment protection legislation can also have negative distributional consequences. A study analyzing the labor market regulation literature points out that the impact of labor market regulation on productivity could be in either direction, and the magnitude of the

impact is modest. The study provides clear evidence that labor market regulation equalizes the income of the covered workers, but youth, women and less-skilled workers generally are left outside this coverage and the benefits.⁴¹

Indexes

Doing Business identified 20 different data projects or indexes that use Doing Business as one of its sources of data.⁴² Most of these projects or institutions use indicator level data and not the aggregate ease of doing business ranking. The indicator set most widely used is starting a business, followed by labor market regulation and paying taxes. These indexes typically combine Doing Business data with data from other sources to assess an economy along a particular aggregate dimension such as competitiveness or innovation. The Heritage Foundation's Index of Economic Freedom, for example, has used 22 Doing Business indicators to measure the degree of economic freedom in the world in four areas, including rule of law, government size, regulatory efficiency and market openness.43 Economies that score better in these four areas also tend to have a high degree of economic freedom.

Similarly, the World Economic Forum uses Doing Business data in its Global Competitiveness Index to demonstrate how competitiveness is a global driver of economic growth. The organization also uses 13 Doing Business indicators in five indexes that measure institutions, product market efficiency, labor market efficiency, financial market development and business dynamism. These publicly accessible sources expand the general business environment data generated by Doing Business by incorporating it into the study of other important social and economic issues across economies and regions. They prove that, taken individually, Doing Business indicators remain a useful starting point for a rich body of analysis across different areas and dimensions in the research world.

WHAT IS NEXT?

The Doing Business team is developing a new indicator set—contracting with the government—that benchmarks the efficiency, quality, transparency, accountability and integrity of public procurement systems around the world. Public procurement refers to the process by which public authorities purchase goods or services from firms. Globally, public procurement accounts for between 10 and 25% of GDP on average, with governments cumulatively spending about \$9.5 trillion in public contracts every year. The government is the biggest buyer on many national markets and the policy issues endorsed through public procurement can be a catalyst for economic development, innovation, employment and growth. Inefficient public procurement, on the other hand, is extremely costly. It compromises competition, thus raising the prices paid by governments for goods and services. Also, given the magnitude of the resources involved, the unique purchasing power of governments, the multitude of stakeholders and the complexity of processes, public procurement is particularly vulnerable to fraud and corruption. In the European Union alone, annual losses due to corruption in public procurement could equal approximately €5 billion (\$5.7 billion), higher than the GDP of more than 30% of Sub-Saharan African economies.44

Data are collected using a questionnaire that follows the life cycle of a procurement contract in the road infrastructure sector. The questionnaire was built to reflect internationally-recognized good practices in public procurement, peer-reviewed and piloted in 18 economies in late 2017. The team is in the process of collecting data for approximately 85 economies with the aim of publishing the results in the *Doing Business* website by early 2019 alongside the indicator set's preliminary methodology. Data collection will then be scaled-up to the full *Doing Business*

sample of 190 economies during the *Doing Business 2020* report cycle, when the indicators will be considered for inclusion in the *Doing Business* rankings.

Doing Business recognizes that the comparability of data over time is vital for both researchers and policy makers. The team has not, therefore, made any methodological changes in this year's data. This decision is also supported by the *Doing Business* External Audit Report 2018, which can be accessed at http://www.doingbusiness.org/.

NOTES

- Djankov 2016.
- These papers are available on the Doing Business website at http://www .doingbusiness.org/methodology.
- 3. For more on the World Bank Enterprise Surveys, see the website at http://www.enterprisesurveys.org.
- 4. For getting credit, indicators are weighted proportionally, according to their contribution to the total score, with a weight of 60% assigned to the strength of legal rights index and 40% to the depth of credit information index. In this way, each point included in these indexes has the same value independent of the component it belongs to. Indicators for all other topics are assigned equal weights. For more details, see the chapter on the ease of doing business score and ease of doing business ranking available at http://www.doingbusiness.org.
- For more information on these databases, see their websites: Women, Business and the Law (https://wbl.worldbank.org/); Logistic Performance Index (https://lpi.worldbank. org/); World Governance Indicators (http:// info.worldbank.org/governance/wgi/#home); Country Policy and Institutional Assessments (https://datacatalog.worldbank.org/dataset /country-policy-and-institutional -assessment).
- 6. Hallward-Driemeier and Pritchett 2015.
- 7. Schneider 2005; La Porta and Shleifer 2008.
- For the law library, see the website at http:// www.doingbusiness.org/law-library.
- 9. The annual data collection exercise is an update of the database. The *Doing Business* team and the contributors examine the extent to which the regulatory framework has changed in ways relevant for the features captured by the indicators. The data collection process should therefore be seen as adding each year to an existing stock of knowledge reflected in the previous year's report, not as creating an entirely new data set.
- While about 13,800 contributors provided data for this year's report, many of them completed a questionnaire for more than one *Doing Business* indicator set. Indeed, the

- total number of contributions received for this year's report is more than 17,200, which represents a true measure of the inputs received. The average number of contributions per indicator set and economy is more than seven. For more details, see http://www.doingbusiness.org/contributors/doing-business.
- These are reforms for which Doing Business is aware that information provided by Doing Business was used in shaping the reform agenda.
- 12. The journal and institution rankings are from Research Papers in Economics (RePEc) and cover the last 10 years. They can be accessed at https://ideas.repec.org/top/top.journals.simple10.html and https://ideas.repec.org/top/top.inst.allbest10.html.
- 13. Since 2003, when the *Doing Business* report was first published, more than 3,400 research articles discussing how regulation in the areas measured by *Doing Business* influence economic outcomes have been published in peer-reviewed academic journals and 1,360 of these are published in the top 100 journals. Another 9,450 are published as working papers, books, reports, dissertations or research notes.
- 14. Bruhn 2011.
- 15. Bruhn 2013.
- 16. Branstetter and others 2014.
- 17. Hsieh and Klenow 2009.
- 18. Guner, Ventura and Xu 2008.
- 19. Cirera, Fattal Jaef and Maemir 2017.
- 20. Neira 2017.
- 21. Portugal-Perez and Wilson 2011.
- 22. Freund and Rocha 2011.
- 23. Djankov, Freund and Pham 2010.
- 24. Martincus, Carballo and Graziano 2015.
- 25. Freund and Bolaky 2008.
- 26. Amiti and Khandelwal 2011.
- 27. Corcoran and Gillanders 2015.
- 28. Munemo 2014.
- 29. Norbäck, Persson and Douhan 2014.
- 30. Giné and Love 2010.
- 31. Visaria 2009.
- 32. Becker and Josephson 2016.
- 33. Love, Martínez Pería and Singh 2016.
- 34. Calomiris and others 2017.
- 35. Beck, Lin and Ma 2014.
- 36. Monteiro and Assunção 2012.
- 37. Lawless 2013.
- 38. Belitski, Chowdhury and Desai 2016.
- 39. Dabla-Norris and others 2017.
- 40. Kawaguchi and Murao 2014.
- 41. Betcherman 2015.
- 42. The projects or indexes using *Doing Business* as a source of data are the following: Citi and Imperial College London's Digital Money Index; Cornell University and the World Intellectual Property Organization's Global Innovation Index (GII); DHL's Global Connectedness Index (GCI); Fraser Institute's Economic Freedom of the World (EFW) index; Heritage Foundation's Index of Economic Freedom (IEF); INSEAD's Global Talent Competitiveness Index (GTCI); International Institute for Management Development's World Competitiveness Yearbook; KPMG's Change Readiness Index (CRI); Legatum Institute's Legatum Prosperity Index;

- Millennium Challenge Corporation's Open Data Catalog; Oxford University's International Civil Service Effectiveness (InCiSE) Index; PricewaterhouseCoopers' Paying Taxes 2018: In-depth Analysis on Tax Systems in 190 Economies Report; TRACE's Bribery Risk Matrix; U.S. Chamber of Commerce's Global Rule of Law and Business Dashboard; University of Gothenburg's Quality of Government (QoG) Standard Dataset; and World Economic Forum's Enabling Trade Index (ETI), Global Competitiveness Index (GCI); Human Capital Index (HCI), Networked Readiness Index (NRI) and Travel and Tourism Competitiveness Index (TTCI).
- 43. For more on the Heritage Foundation's Index of Economic Freedom, see the website at http://heritage.org/index.
- 44. European Parliament 2016.

Starting a Business and Registering Property

The role of training in facilitating entrepreneurship and property rights

By keeping records of a company's formal existence and of land ownership rights, business and land registries play a critical role in any economy's business environment. Registering a new company or a property right is best done when registry officers are well trained and knowledgeable. A combination of targeted training and effective communication to both civil servants and the public can improve the overall quality of the public goods and services provided by business and land registries.

For the first time this year Doing Business collected data on the training and communication of changes provided to both the officers and the users of business and land registries. Regarding registry officers, Doing Business research covered qualification requirements for civil servants, the mandatory training of officers, the frequency and duration of training and how changes in the registries are communicated to them. Data were also collected on training for registry users, including the workshops offered to new business owners and the targeted communication of registry changes to the general public. This case study examines how training contributes to business activity by improving the quality of services provided by business registries (to entrepreneurs) and land registries (to property owners).

TRAINING REGISTRY OFFICERS

Business and land registry officers play a key role in facilitating the delivery of highquality services to new entrepreneurs. The systematic training of registry officers is, therefore, vital for a well-functioning registry system and the effective implementation of government policies to promote entrepreneurship.

Relevance of training in business and land registries

Well-trained staff are more efficient and less prone to making errors when assessing transactions or assisting entrepreneurs. Business registrars typically undertake a series of training programs and examinations to gain the qualifications required to perform their duties. The Canadian province of Alberta, for example, requires aspiring business registrars to complete three levels of exams to receive the highest accreditation for the Corporate Registry Electronic System. To pass these exams, students complete three online courses (costing 365 Canadian dollars—about \$282—each) through which they learn how to perform procedures such as registering limited liability partnerships and amending corporate structures, among others.1



- This year Doing Business collected data on training provided to business and land registry officers and users in 183 economies.
- Training opportunities at business and land registries are only provided in a limited number of economies.
- Only 24% of the economies measured for this case study legally require professional training for business registry officers.
- Mandatory training for business registry officers is associated with higher business registry efficiency while annual training for land registry officers is also associated with higher land registry efficiency.
- Communication of changes at the business and land registries—through workshops for registry officers and dissemination campaigns for registry users—is associated with a lower transaction completion time.





Training registry officers about upcoming changes is associated with a positive impact on the business operating environment.

Land registrars also play a fundamental role in guaranteeing legal certainty to property rights transactions. To perform their duties local land officers need a range of technical and communication skills that can be attained through staff training programs.² Most economies regulate the position of land registrar, typically through minimum skill or education requirements. Of the 183 economies included in this case study, 74% require that land registrars attain a minimum level of education (usually a university degree in law), 47% require a professional qualification and 44% mandate a minimum number of years of experience. Only 15% of economies require a combination of four criteria—typically a minimum level of education, minimum years of experience, professional qualification and being a civil servant. Prospective land registrars in Bulgaria, for example, must have a university degree in law, a license to practice law, evidence of moral integrity and professional standing, no record of intentional criminal offenses, and the candidate must not be an elected member of the Supreme Judicial Council.

Continuous training in business and land registries

Most economies do not have legally binding regulation that mandates training for business registry officers (figure 3.1). Indeed, just 24% of the economies measured for this case study legally require professional training for business registry officers. Such requirements vary significantly among regions—nearly twothirds (59%) of economies in Europe and Central Asia have a legal requirement for training, but only 11% of economies in the Middle East and North Africa do.3 Although group classes are the most common form of training, online learning tools are used in about 5% of economies with a legal requirement to provide training to business registry officers. The content of the training is diverse, varying from technical skills (legislative changes, types of entities and incorporation requirements, IT skills) to soft skills (professional ethics, communication skills). In Spain, the Professional Association of Registrars offers online and in-person courses free of charge for registry officers. Topics include the legal forms and corporate structure of a company and the processes of registering or dissolving each type of company, among others.⁴

Slightly more than half of the economies that legally mandate training also define a minimum frequency or duration of that training. In China and Romania, for example, mandatory training programs must be held annually. Registry staff typically make decisions on the duration and frequency of training programs.

The Land Administration Guidelines from the United Nations Economic Commission for Europe suggest that

FIGURE 3.1

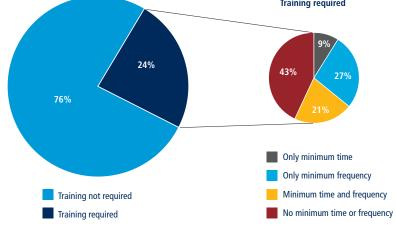
continuous training for land registry officers be practical, available to all who require it and range from university-level courses for comprehensive professional training to short-term courses for the introduction of new techniques.⁵ Land registries should provide both formal and in-house training for employees and ensure that staff have adequate time to take advantage of training opportunities.6 Training is essential to convey registry service standards (procedural times, for example) so that staff understand their duties and are equipped to handle problems when they arise.7

Training should not be limited to managers and supervisors. Land registry staff that interact with the public on a daily basis should also be well trained. Capacity-building training programs—such as that provided for the staff of Turkey's land and cadaster agency in 2018 or the workshop on land records management in Thailand held in 2017—can be important for maintaining the quality of land registry services.⁸

Although most economies do not legally require continuous training, one-third of economies measured by this case study hold regular training programs on

Training required

Most economies do not legally require training for business registry officers



Source: Doing Business database.

a variety of topics for land registry officials. Routine training is offered in 45% of OECD high-income economies but just 24% of economies in Sub-Saharan Africa. While the topics of these training programs vary, they commonly include administrative processes (offered in 35% of economies with training), property rights (30%), new systems or innovations (27%) and customer service and coordination with other agencies such as the cadaster or tax authority (22%).

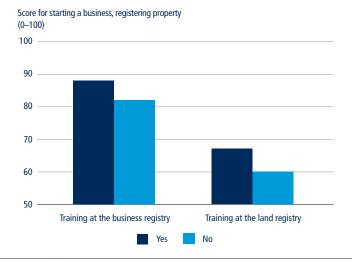
Business and land registry efficiency tends to be higher in economies where training is offered to registry staff. Economies with mandatory training for business registry officers have a score for starting a business that is 6 points higher on average than those without it (figure 3.2). Furthermore, economies with annual training programs at the land registry have a higher score (by 7 points on average) for registering property than economies without it.

Communicating changes to registry officers

Changes to regulations or processes at business and land registries can be communicated to staff in various ways. At business registries, officers learn about changes to the business start-up process through workshops in 66% of economies; in 39% of economies they are informed via pilot tests. Workshops and pilot tests are also the most common means of informing staff of changes to regulations or processes at land registries; 56% of economies mainly use workshops for this purpose while 24% use pilot tests (figure 3.3).

By using pilot testing, business and land registries can identify and address potential challenges before the full implementation of new processes. Pilot tests are most commonly implemented in registries in Europe and Central Asia, where 55% of business registries and 41% of land registries use pilot testing. A significant share of registries in the OECD high-income economies

FIGURE 3.2 Economies with training programs tend to score better than those without



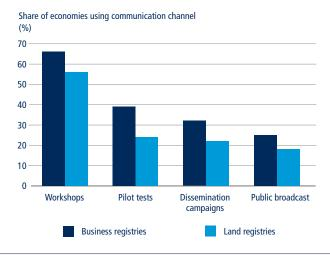
Source: Doing Business database.

Note: For training at the business registry, this relationship is significant at the 1% level after controlling for income per capita. For training at the land registry, this relationship is significant at the 5% level after controlling for income per capita.

and East Asia and the Pacific also run pilot tests before implementing new processes. Pilot testing is used in less than 20% of economies in Latin America and the Caribbean, the Middle East and North Africa, South Asia and Sub-Saharan Africa.

Training registry officers about upcoming changes is associated with a positive impact on the business operating environment. *Doing Business* data indicate that it takes 12 days less on average to incorporate a business and 29 days less on average to transfer a property in

FIGURE 3.3 Workshops are the most common channel for communicating changes to registry



Source: Doing Business database.

Note: An economy can use multiple channels of communication as listed above. Economies where changes are not communicated (two economies) are excluded from the sample. Workshops refer to the use of presentations for a group of people. Pilot tests refer to the use of small-scale experiments or tests to introduce changes. Dissemination campaigns refer to the use of social media or billboards. Public broadcast refers to using television or radio transmission to convey changes.

economies where registry officers have received training compared to economies where no training is offered (figure 3.4).

TRAINING REGISTRY USERS

Registry users also benefit from training. As the popularity of entrepreneurial training programs has risen in recent years governments worldwide have taken steps to develop and expand such programs.

Relevance of training for entrepreneurs

In 2014 some 230 Entrepreneurship Education and Training (ETT) programs were identified around the world; these include global initiatives like the International Labor Organization's Know About Business and Start and Improve Your Business and regional programs like Injaz Al-Arab.¹⁰

When EET programs target budding entrepreneurs, results show significant increases in self-employment, household consumption, and income two years after the intervention. Over time, evaluations find positive and significant effects

of EET on business growth such as, for example, enhancing entrepreneurs' access to credit. 12 Training programs also succeeded in teaching new entrepreneurs managerial skills useful to the operation of their businesses.13 In addition, business-support interventions for small and medium-size enterprises like training programs help improve firm performance and create jobs.14 However, depending on the national context and on the audience receiving the program, the impact of training programs can vary widely. An experiment in Bosnia and Herzegovina, for example, showed that individuals with an existing business tend to benefit more from training opportunities and make more investments than individuals without a business.15

For more than three decades, the New Enterprise Incentive Scheme—a program run by Australia's Department of Jobs and Small Business—has provided accredited training and mentoring to help individuals start a business. Delivered by a network of 21 providers nationally, each year the scheme provides 8,600 people with small business training, income support and rental assistance during their first year in business.¹⁶

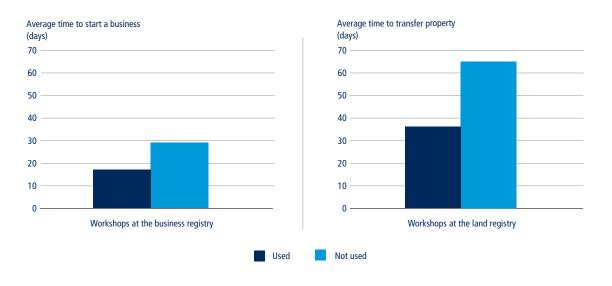
Guatemala's business registry maintains a budget explicitly dedicated to training system users—the registry has an annual budget of 70,000 quetzales (about \$10,000) specifically for training notaries and lawyers. In recent years the land registry spent 208,000 quetzales (about \$28,000) to provide training to more than 3,000 system users, mainly notaries and lawyers.

Skills training programs are more successful when the private sector is involved in curriculum development as well as providing on-the-job training via internships or apprenticeships.¹⁷ Colombia's *Jóvenes en Acción* program, for example, combines classroom instruction with on-the-job training at private companies. This model's short-term outcomes—namely a higher probability of formal employment and greater earnings—were sustained over the long term.

Training and information opportunities for registry users

Registries offer training to start-up firms in just over one-half of OECD high-income economies, the highest share among the regions measured by *Doing Business*; registries in South Asia offer

FIGURE 3.4 Starting a business and transferring property tend to take less time in economies where workshops are provided to registry staff



Source: Doing Business database.

Note: Both relationships are significant at the 1% level after controlling for income per capita.

the least training to entrepreneurs (figure 3.5). Where training opportunities are offered to entrepreneurs, these usually take the form of group classes, workshops and seminars. Online courses are available in one-third of the economies that offer training.

Training can be offered to anyone starting a business but, in some cases, special learning opportunities are directed to targeted groups, such as youth, elderly and woman entrepreneurs. However, just 17% of economies that provide training implement targeted training programs. In Niger the Chamber of Commerce and Industry and the National Employment Promotion Agency run an entrepreneurship training program tailored specifically to young people, including high school students and other youths who did not complete formal education.¹⁸

Help desks play a critical role in addressing citizens concerns and inquiries regarding various processes developed by public agencies. By providing access to information help desks act as a strategic educational tool for the public; they allow citizens to have

answers to specific inquiries related to procedures. Of the economies included in this case study, 57% have a help desk specifically for property registration available to the public. In general, economies with a publicly-available help desk tend to have a higher score on the quality of land administration index.¹⁹ The help desk, which is entirely focused on user and customer satisfaction, improves land registry quality by providing feedback on the types of issues raised by customers, which the registry can then address. Since Peru's Superintendencia Nacional de los Reaistros Públicos (SUNARP, the national public registry superintendency) established the Citizen Attention Center in 2014, the help desk has addressed more than half a million inquiries. The center's lawyers, registration law specialists, provide guidance free of charge on registration and general procedures at the land registry. All citizens have access to this service via e-mail, chat and a free hotline, Aló SUNARP. Economies that have a help desk at the land registry tend to perform better on the ease of registering property indicator set and have a better score in the quality of land administration index.20

Communication of changes to registry users

Business and land registries inform the public of changes—for example, to requirements for registering a company or selling a property—using various channels of communication. In a majority of economies, business registries communicate changes to the business start-up process via a dissemination campaign using social media or physical bill-boards (63%) and public broadcasts on television or radio (65%). Training and workshops are a less-common method of conveying such changes (36%).

Income level plays a role in determining which communication method is used. Business registries in around two-thirds (70%) of low- and middle-income economies use public broadcasting; those in high-income economies rely more heavily on web-based methods of dissemination, such as publication on the business registry's website.

Similarly, when a new initiative is adopted by the land registry, or when significant changes are made to the legislation or a new system is implemented, registries in 46% of economies communicate those

FIGURE 3.5 Most OECD high-income economies provide registry training to entrepreneurs

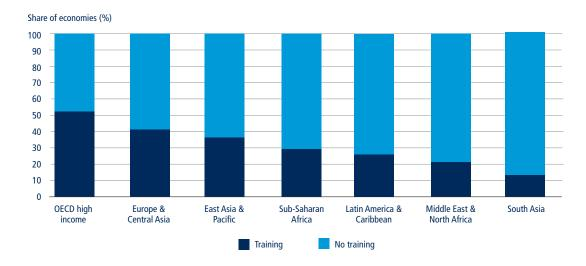
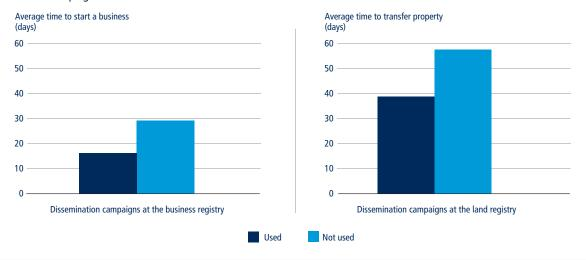


FIGURE 3.6 Starting a business and transferring property tend to be faster when registry changes are introduced through dissemination campaigns



Source: Doing Business database.

Note: For the business registry, this relationship is significant at the 1% level after controlling for income per capita. For the land registry, this relationship is significant at the 5% level after controlling for income per capita.

changes to the public through a dissemination campaign; 61% rely most heavily on television and radio.

When citizens are made aware of the changes implemented at the business and land registries, they may be more likely to assert their rights with confidence. *Doing Business* data show that it takes 13 days less on average to start a business and 19 days less on average to transfer a property when a dissemination campaign is used to communicate changes to the public (figure 3.6).

CONCLUSION

Training can be important for ensuring the quality of business and land registries. Data collected for *Doing Business 2019* suggest that training initiatives are beneficial to both registry officers and entrepreneurs. Access to training for registry officials and the public can be provided through a variety of channels. Workshops, learning programs, help desks, media broadcasts and awareness campaigns can improve the efficiency of business and land registries and create a well-informed public.

NOTES

This case study was written by Cyriane Coste, Marie Lily Delion, Fatima Hewaidi, Frédéric Meunier, Albert Nogues i Comas, Nadia Novik, Nathalie Reyes, Erick Tjong and Yuriy Valentinovich Avramov.

- For more information, see the registries training section of the website of the Association of Alberta Registry Agents (AARA) at http://www.aaratraining.com/index.aspx?tabid=1.
- 2. Fourie 1998.
- The share of economies (as measured by this case study) with a legal requirement for training is as follows: Europe and Central Asia (59%); East Asia and the Pacific (28%); OECD high income (27%); Latin America and the Caribbean (16%); Sub-Saharan Africa (16%); South Asia (13%); and Middle East and North Africa (11%).
- For more information, see the website of the Asociación Profesional de Registradores at http://www.apregistradores.com/.
- 5. UNECE 1996.
- 6. Williamson 2000.
- . FAO 2017.
- For more information on the World Bank's Land Registration and Cadastre Modernization Project in Turkey, see http://documentsworldbank.org /curated/en/774231526581694132/pdf /Disclosable-Version-of-the-ISR-Turkey-Land -Registration-and-Cadastre-Modernization -Project-P106284-Sequence-No-21.pdf. Additional information on the Workshop on Land Records Management and Information Systems:Community of Learning Exchange can be found at http://www.worldbank.org/en /events/2017/06/12/workshop-on-land

- -records-management-and-information -systems-community-of-learning-exchange#1.
- The share of economies (as measured by this case study) that hold regular training programs for land registry officials is as follows: OECD high income (45%); East Asia and the Pacific (40%); South Asia (38%); Europe and Central Asia (32%); Middle East and North Africa (32%); Latin America and the Caribbean (29%); and Sub-Saharan Africa (24%).
- 10. Valerio, Parton and Robb 2014.
- 11. Valerio, Parton and Robb 2014.
- 12. Valerio, Parton and Robb 2014.
- 13. Dana 2001.
- 14. Cravo and Piza 2016.
- 15. Bruhn 2011.
- 16. For more information on Australia's New Enterprise Incentive Scheme, see the website of the Department of Jobs and Small Business at https://www.jobs.gov.au/self-employment -new-enterprise-incentive-scheme-neis.
- 17. Valerio, Parton and Robb 2014.
- 18. Le Sahel. 2014. "Signature de conventions de financement entre le PRODEC, la CCIAN et l'ANPE: près de 404 millions de FCFA pour soutenir la formation professionnelle et l'insertion économique des jeunes." January 30. http://news.aniamey.com/h/11947.html.
- This relationship is significant at the 1% level after controlling for income per capita.
- 20. This relationship is significant at the 1% level after controlling for income per capita.

DOING BUSINESS 2019

Getting Electricity

Understanding the benefits of wiring regulation

An extensive fire broke out in one of Bamako's largest markets, the Marché Rose, in December 2017. Business owners watched as their investments were destroyed. After the fire was extinguished, the extent of the damage was clear—hundreds of stalls had been burnt down at a cost of more than 1 billion CFA francs (approximately \$1.7 million), most of which was shouldered by small firms. An investigation by the utility later found that faulty installation of electrical wiring caused the fire.

Such incidents act as a reminder that electricity is inherently hazardous. However, electrification is crucial for economic development—its impact on education, labor and income is well documented. Household electrification is estimated to result in an average rise of around 7% in school enrollment, 25% in employment and 30% in income.² Where electricity services are deficient, firm performance is negatively impacted. World Bank Enterprise Survey data for 2017 indicate that business owners in developing economies perceive a lack of reliable electricity supply as the biggest obstacle to the operation of their businesses, behind only access to finance, the informal sector and political instability.3

There are myriad supply-side impediments to gaining access to electricity. A complicated connection process, for example, can make obtaining a new electricity connection difficult for a newly-incorporated startup. Furthermore, once connected to the grid, firms may face blackouts that force them to halt production or hikes in electricity tariffs that undermine their productivity.

Safety is often absent from the discussion on access to electricity. Faulty wiring can cause direct harm or indirect injury due to fires or explosions. To adequately mitigate safety risks, electricians must be well qualified. However, without a proper accreditation system, asymmetry of information arises—the seller of a good (or service, in this case), has greater knowledge than the buyer. The public is unable to differentiate a good electrician from a bad one. Regulation is also necessary to offset negative market externalities that arise when a firm is not liable for the full cost of an economic decision.8 Ultimately, the hiring decision will vary depending on the perspective of the consumer—one individual may be willing to hire an unqualified professional while the neighboring community may not (as it would bear the full cost associated with faulty wiring in the case of a fire).

THE HUMAN AND ECONOMIC COST OF FAULTY WIRING

Between 2011 and 2015, fire departments in the United States responded to



- A robust regulatory framework governing the electricity sector and accrediting the electrician profession protects public safety by helping the market overcome asymmetry of information and moral hazards.
- Doing Business data show that approximately three-quarters of economies have an electrical code or regulation setting forth standards for electrical installations.
- Requirements for qualifications and skill development in the electrical profession can prevent electrical system failure incidents. Barely two-thirds of the economies covered by *Doing Business* require electricians to have accreditations guaranteeing their qualifications to carry out a building's internal wiring.
- Mandatory inspections and liability regimes introduce accountability vis-àvis the party undertaking the internal wiring works of a building. Inspections can be carried out by utilities, certified electrical engineers or third-party inspection bodies. Such inspections are required in about 70% of economies.
- Doing Business data indicate that effective regulatory regimes that protect the public from electrical system failure incidents also tend to have an efficient grid connection process.



nearly 200,000 fires at manufacturing or industrial properties. These fires caused the largest share of civilian deaths and direct property damage, averaging \$1.2 billion annually. Most industrial property fires are the result of incidents associated with "electrical distribution and lighting equipment" (figure 4.1). The types of equipment most typically involved in a fire's ignition are the wiring installation or transformer and power supply. Moreover, the leading cause of ignition is electrical failure (for example, a short circuit or an arc from a broken conductor).

Deadly fires involving electrical failure are common, particularly in developing economies. In South Africa, for example, electrical fires accounted for 80% of the economic loss caused by the 46,000 fires that were attended to in 2015. In Improper equipment often causes such fires. In 2012, a fire destroyed a shoe factory in Lahore; investigators later confirmed that a faulty electrical generator was to blame. Incorrect wiring installation is another major cause of electrical fires. Peru's National Institute of Quality (INACAL) has reported that the main causes of fires in that country

are (i) electricians not conforming with wiring codes and standards, and (ii) non-certified electrical engineers performing wiring installation and connection works. Unsurprisingly, data indicate that seven of every 10 fires in urban areas in Peru are the result of defective electricity installations, such as faulty wiring or equipment that does not comply with the norms of the National Electric Code and Norm NTP 370.304 Electrical Installations of Buildings.¹¹

ENSURING SAFE ACCESS TO ELECTRICITY MAKES ECONOMIC SENSE

The risks associated with electrical failures undermine firms. At the same time, access to the electrical grid is a key driver of firm production. A casual relationship has been established between electricity consumption and economic growth in India, Indonesia, the Philippines and Thailand. Across Sub-Saharan Africa, it is estimated that the economic growth drag of a weak power infrastructure is about 2 percentage points annually. In Nigeria, increases in

energy consumption have been found to spur economic expansion.¹⁴

Small and medium-size enterprises (SMEs) are especially dependent on grid access as they often lack the resources to rely on captive power solutions. Doe and Asamoah (2014) find that without reliable energy supply, SMEs in Ghana struggle to boost output, resulting in low profitability. Similarly, research on electricity provision in India shows that the expansion of the electricity network boosts industrial development and increases the performance of smaller firms.

Given the importance of electricity, managing the risks associated with its use is imperative. The lack of professional certification requirements and quality controls that characterize an inadequately regulated electricity sector reinforce the asymmetry of information individuals face when assessing the qualifications of electricians and engineers. Analogous to Akerlof's "lemons problem," unqualified electricians may drive their qualified counterparts out of the market since the latter group will

FIGURE 4.1 Electrical failure is the leading cause of industrial property fires in the United States



Sources: Campbell 2018; National Fire Protection Association. Note: Data are annual averages for the period 2011–15.

be reluctant to lower their prices if they cannot make a return on their educational investment. In turn, the quality of electrician services will suffer.

Furthermore, in the event that a wiring defect causes a fire, the societal costs can extend beyond the private parties onto neighboring communities. Because private companies do not assume all damages, their decisions may stand in contrast to societal interests. In short, if the electricity market is unregulated, the hiring party may find it economically justifiable to use an unqualified electrician rather than a well-qualified (but more expensive) technician.

A robust regulatory framework governing the electricity sector is necessary to maintain public safety. Regulation must be transparent and cover a broad range of areas. Examples of good practice in electricity sector regulation are highlighted below, as are key findings from a *Doing Business* cross-economy comparison of electrical wiring safety provisions.

CLEAR REGULATION: THE FIRST STEP TOWARD ENSURING PUBLIC SAFETY

A regulatory foundation establishes qualification requirements and electrical installation norms. In nearly all economies private contractors carry out the internal wiring within buildings. And in about one-half of the economies covered by *Doing Business*, private firms undertake the connection works *outside* the building, from the switchboard to the network. It is, therefore, important that commercial interests not be placed ahead of public safety.

Regulation should provide clear rules on (i) norming electrotechnical equipment, (ii) stipulating professional requirements in relation to electricians and installers, and (iii) establishing an inspection regime to ensure wiring works are up to code. *Doing Business* data show that,



When electricians are certified and licensed, the public has proof of their professional qualification and an informed hiring decision can be made.

across 190 economies, approximately three-quarters of economies have an electricity code or comprehensive legislative text that covers some or all of these areas. Having clear regulation in place establishes a foundation for regulating the electrical profession. The National Electric Code of Barbados, for example, sets forth requirements for professional qualifications to carry out electrical wiring, conditions for inspections of electrical wiring and prerequisites for the professional qualifications necessary to inspect electrical wiring.

Independent regulatory agencies contribute to the design of regulation governing electrical installation safety in good practice economies. An independent regulator can ensure clarity and transparency and form the basis of a system that encourages accountability. In South Africa, for example, the statutory Bureau of Standards (SABS) has an explicit mandate to promote quality in products and services in several sectors, including engineering certifications and electrical appliances.

Common standards and rules encourage shared manufacturing facilities across economies.¹⁹ It is indeed easier for private firms to operate beyond their borders in economies where regulation is similar. The European Committee for Electrotechnical Standardization (CENELEC) has strengthened regulatory coherence by aligning the electrical installation standards of the members of the European Union through standard HD 384 on Electrical Installations of Buildings. These standards provide clear guidelines on electrical installations for new buildings. Similarly, the African Electrotechnical Standardization Commission (AFSEC), established in 2008, promotes the harmonization of standards across Africa and aims to incorporate international good practices. It currently has 11 statutory members.

Communication is just as important as regulation—market players must be informed of the rules. A first step, therefore, is to make the laws that stipulate the required professional qualifications for electricians—as well as norms on electrical equipment and installation—available to the public. In most economies, electricity codes and regulations are not publicly available online and only half of economies measured by *Doing Business* provide a list of steps online which customers must complete to obtain a new connection.

In the event of a legislative change to electricity sector regulation, market participants—including employees of the distribution utility and private contractors—must be informed swiftly. While modes of communicating such changes vary from one economy to another, two-thirds of distribution utilities report organizing training workshops for engineers, technicians and inspectors involved in the connection process when a change in regulation occurs. The majority of economies, however, do not provide public funds for such programs.

ENSURING ELECTRICIANS HAVE THE RIGHT SKILLS

When electricians are certified and licensed, the public has proof of their professional qualification and an informed hiring decision can be made. Certification and licensing mechanisms can incentivize qualified professionals to offer their services, as their credential will allow them to stand out from their uncertified counterparts.

Proof of professional experience and education is commonly required for professionals to carry out electrical installation works. Different approaches exist across economies, however, with regards to licensing. Licenses can be issued by a dedicated public authority —for example, the Electrical and Mechanical Services Department in Jamaica—or the national regulatory body, as in the case of Uganda's Electricity Regulatory Authority. Other economies rely on professional organizations or academic institutions to issue licenses. In Pakistan, electricians performing internal installations are required to be a member of the board of engineers, a professional body that regulates the engineering profession. In the Dominican Republic, licenses are issued by the Colegio Dominicano de Ingenieros Arquitectos y Agrimensores (CODIA, a national engineering association). In other economies, including Brunei Darussalam and Singapore, the utility is responsible for issuing certifications. Such cases are usually confined to smaller economies where the utility is vertically integrated and has broad national coverage.

The requirements to be certified as an electrician also vary widely across economies. In Malaysia, to carry out internal wiring works, one must be registered as a professional engineer and have at least three years of professional experience, have successfully completed the required courses as determined by the Board of Engineers Malaysia and have either undergone a professional assessment examination or be a member of the Institution of Engineers Malaysia.²⁰ In Germany, electrical contractors require a certification which they can only obtain through an Ausbildung, a program that combines an apprenticeship and education. While most economies measured by Doing Business mandate a minimum level of education to undertake internal wiring installations, about 30% of economies have no requirements at all—and many

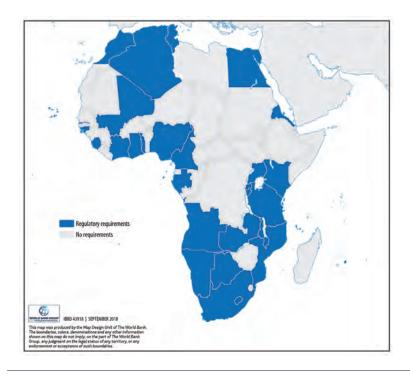
of these economies are in Sub-Saharan Africa (figure 4.2).

While entry into the electrical trade requires regulation, emphasis should also be placed on continuing participation. Many electricians are self-employed and are not associated with a professional body at the time they receive their trade license. As such, keeping them up to date on new regulation or technological changes can be challenging. Most companies lack the financial resources to offer formal training to their employees. In some economies, therefore, the onus is put on electricians to remain active to retain their license

Hong Kong SAR, China, offers an extensive professional training program—the Continuing Professional Development (CPD) Scheme—in which all Registered

Electrical Workers (REWs) must participate to renew their registration. The training consists of two modules: (i) statutory requirements in electricity ordinance, wiring regulations and safety protocols; and (ii) dissemination of information on the design, maintenance and testing of electrical installations. The CPD Scheme requires REWs to complete the training, which is provided by various organizations and agencies, within the three years prior to the expiration of their registration.²¹ Similarly, in the United States, all licensed professional engineers in the state of California are required to obtain 32 hours of continuing education at an approved trainee school—or any federate or state apprenticeship program—every three years prior to the renewal of their license. Elsewhere, the private sector has taken an active role in organizing training programs to improve the qualifications of all construction professionals. The Korea

FIGURE 4.2 Many African economies lack professional norms to undertake internal wire works



Source: Doing Business database.

Note: Economies in blue have an electricity code (or set of regulations) that sets forth the professional qualifications (education and professional experience, for example) required to legally carry out a building's internal wiring installation. Economies in grey have no such requirements.

Electric Association, for example, which is comprised of corporations that are engaged in electricity-related businesses, provides regular training programs taught by leading experts in the industry.

ENSURING THAT INTERNAL INSTALLATIONS ARE SAFE THROUGH MANDATED INSPECTIONS OR LIABILITY REGIMES

Regulatory compliance is as essential as the rules themselves. In 2009, a fire caused by ineffective grounding and aging cables destroyed the building of the Ministry of Foreign Affairs in Accra. Ghana. As is often the case in economies where there is a shortage of qualified engineers and a large informal sector, although regulation existed-Ghana's National Wiring Code—it had not been observed. In Kenya, the informal sector, also known as jua kali, is extensively involved in the manufacturing sector. A study of electrical safety management in Kenya's informal sector shows that most jua kali operators do not follow electrical safety regulations

and lack the appropriate equipment for electrical services.²²

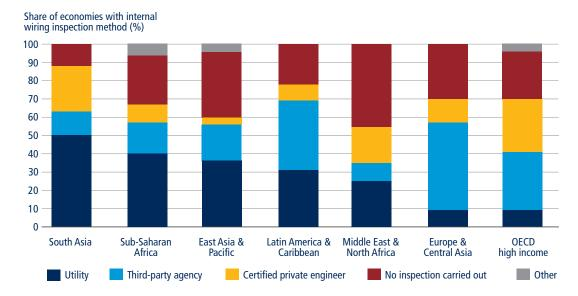
Despite the information prescribed in electrical codes and other regulation, technical audits often reveal faults in design, installation and maintenance. Inspections provide an incentive to comply with regulation. Initial inspections —carried out before the facility becomes operational—can help identify and fix any nonconformity of the installation.²³ In economies where private sector electricians make the external connection to the network, nearly all require that the utility inspect the connection works ahead of the electricity turn-on. Similarly, in about 70% of economies covered by Doing Business inspections of a new building's electrical wiring are compulsory.

Inspections are typically carried out by the utility, a third-party agency or a certified electrical engineer (figure 4.3). Utilities perform this function in nearly 40% of economies where internal wiring inspections are required. In the United Arab Emirates, the Dubai Electricity and Water Authority (DEWA) checks the internal wiring of the building to ensure compliance with the approved plans. Inspections approval is communicated internally within the utility, allowing DEWA to carry out the external electrical works immediately without the need for the customer to be present.

Third-party bodies carry out inspections in about one-third of economies with internal wiring inspection requirements. In Côte d'Ivoire, a public works institution, the Laboratoire du Bâtiment et des Travaux Publics (LBTP), is tasked with ensuring that all internal electrical installations comply with safety standards. To this end, an inspector examines various points on the installation—the grounding, the electrical panel, and so on. Clients can only apply for a new connection once the installation has been approved and a certificate of conformity has been issued.

In some economies, private certified electrical engineers provide internal wiring inspections. In Croatia, an internal wiring certificate must be submitted before the utility, Hrvatska Elektroprivreda (HEP), installs the meter. This certificate, which

FIGURE 4.3 Who conducts the inspection of the internal wiring installation prior to the electrification of a commercial building?



Source: Doing Business database.

proves that the electrical installation has been tested, can be prepared by the client's electrician, provided they have the required accreditation, or—in most cases—by a third-party firm if the electrician lacks the required accreditation. The utility issues a final connection approval once this documentation is deemed satisfactory.

Because the circumstances surrounding electrical failures vary significantly, blanket recommendations on internal wiring inspection schemes are unhelpful. Mandatory inspections may be advisable in economies with a history of faulty wiring incidents; however, a risk-based approach may be more applicable in economies where the electricity profession is well-regulated and qualification standards are enforced. Despite varied practices, one recommendation holds true across all economies: inspectors should receive adequate training and have relevant qualifications.

Beyond inspections, another way to ensure the safety of internal installations is to implement clear liability regimes, placing an added responsibility on electricians by holding them legally responsible when incidents occur. In the Philippines, for example, the Board of Electrical Engineers can suspend electrical engineers for unprofessional or dishonorable conduct. The law specifies the circumstances under which an electrical engineer can be suspended from professional practice (for example in the case of fraudulent documents). Also, in cases of wiring regulation violations, the law gives any person, firm or association the right to file charges resulting in the revocation of the electrical engineer's license.

The choice of whether to employ internal wiring inspections or liability regimes (or both) varies from economy to economy as it depends on myriad factors (such as existing regulation, the size of the informal sector or history of wiring incidents). In economies where the

electrician profession is well regulated, norms are respected and the informal sector is small, liability regimes may be sufficient to ensure public safety, provided there is an efficient court system to foster accountability. Internal wiring inspections for lower risk constructions may not be necessary, as is current practice in OECD high-income economies such as Germany and Sweden. These economies do not require internal wiring checks as all electricians (i) must undergo a rigorous professional certification process and (ii) are held legally responsible that the installations they carry out are up to code.

The reality in other economies, however, stands in stark contrast to that of the OECD high-income economies. Many economies lack the qualified professionals needed to impose strict qualification requirements, making the implementation of liability regimes more challenging. Even where the electrician profession is well regulated, unqualified professionals may still offer their services if the informal sector is large and law enforcement is weak. Many economies with these characteristics (rightfully) require that all internal wiring installations be inspected to avoid incidents.

REGULATION AND EFFICIENCY ARE NOT MUTUALLY EXCLUSIVE

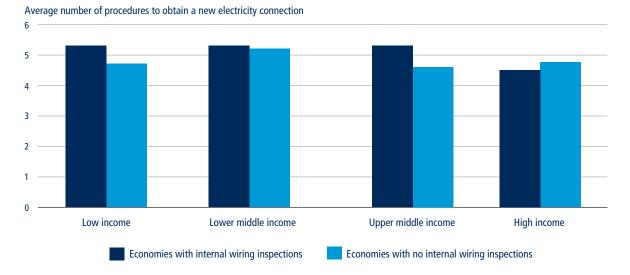
Electricity sector regulation is crucial. However, regulation should be designed to transfer the regulatory burden away from end-users. In Mauritania, the utility requires that all electrical materials bought on the private market—including the transformer—be checked by the utility before the private electrical contractor can build a sub-station; this adds time and interactions to the connection process. Alternatively, in Nigeria, materials must be purchased from accredited distributors, which sell transformers that already include a test certificate from the manufacturer.

Doing Business data reveal that economies that provide efficient grid connection services (as measured in terms of time or cost) also tend to have (i) clear legal standards stating the qualifications necessary to carry out the internal works and (ii) a requirement for an inspection of the internal installation. At the global level, those low-income economies that meet at least one of these two criteria connect businesses to the grid in about 25% less time on average. And across income groups, economies with an internal wiring inspection have, on average, lower connection times. "Smart" regulation does not need to come at the expense of an efficient connection process.

Dubai provides a good example of balancing efficiency and wiring compliance. To be certified by the Dubai Electricity and Water Authority (DEWA), practicing electrical engineers must pass the Municipality Exam for Electrical Installation. This requirement allows the utility to minimize the number of procedures needed to complete the process when the application is submitted without jeopardizing wiring safety standards. The internal wiring inspection is scheduled when the application to the utility is submitted through the utility's online portal by the customer's electrical contractor. Moreover, due to the standardization of internal wiring guidelines, the external connection works are commenced at the same time the inspection is carried out, with the results communicated internally within DFWA

Doing Business data suggest that electricity services are in no way made worse where there is regulation that governs internal wiring inspections and qualifications. For example, there are fewer power outages, on average, in economies where an internal wiring inspection is necessary, which in turn may reduce the likelihood of faulty wiring defects. Moreover, across regions and income groups, there is no significant difference in the number of procedures—or even the connection time—in economies with internal wiring

FIGURE 4.4 The number of procedures to connect to the grid are similar across income groups whether an internal wiring inspection is required or not



Source: Doing Business database.

inspection requirements compared to those with none (figure 4.4).

CONCLUSION

Established standards for electrical materials, wiring installations and electricians are not only essential for public safety—they also make economic sense. Qualification requirements for professional electricians help individuals overcome the asymmetry of information they would otherwise face. Accreditation systems that focus on both experience and education are essential.

Aligning national norms with international standards can ensure regulatory coherence and facilitate the safe use of electricity. Regulation alone is not sufficient—compliance with the law is just as important. To this end, many economies have instituted inspection regimes for internal wiring installations. Other economies have put in place liability regimes so that the electricians carrying out the wiring installation are held accountable in the case of future incidents.

Doing Business data demonstrate that economies with efficient electrical connection processes tend to have clear legal standards and quality controls for new electrical connections. In other words, regulatory regimes that protect the public from electrical failure incidents also tend to deliver good services to businesses through an efficient grid connection process or a reliable network.

NOTES

This case study was written by Ahmad F. AlKhuzam, Jean Arlet, Viktoriya Ereshchenko and Silvia Carolina Lopez Rocha.

- Le Republicain. 2017. "Violent incendie au grand marché de Bamako hier: Un mort et des centaines de magasins partis en fumée." December 13. https://www.maliweb.net /societe/violent-incendie-grand-marche-de -bamako-hier-mort-centaines-de-magasins -partis-fumee-2721832.html.
- 2. Jimenez 2017.
- According to World Bank Enterprise Survey data, over 11% of business owners in developing economies perceive a lack of reliable electricity supply as their biggest obstacle, behind access to finance (15%), the informal sector (12%) and political instability (12%). For more information, see http://www .enterprisesurveys.org.
- 4. Geginat and Ramalho 2015.
- 5. Scott and others 2014.

- 6. Abeberese 2016.
- 7. Akerlof 1970.
- 8. Kapp 1950.
- Campbell 2018.
- 10. Fire Protection Association of South Africa 2015
- International Copper Association Latin America. 2012. "El 70% de los incendios urbanos se debe a las malas instalaciones electricas." September 4. http:// programacasasegura.org/pe/2012/09/04 /el-70-de-los-incendios-urbanos-se-debe-a -las-malas-instalaciones-electricas/.
- 12. Asafu-Adjaye 2000.
- Andersen and Dalgaard 2013.
- 14. Okafor 2012
- 15. Doe and Asamoah 2014.
- 16. Rud 2012.
- 17. Akerlof 1970.
- 18. Wren-Lewis 2014.
- 19. Josias 2014.
- For more information, see Board of Engineers Malaysia Application for Registration as a Professional Engineer. Available at http://www .bem.org.my/documents/20181/43352 /PEnotes.pdf.
- 21. For more information, see the Continuing
 Professional Development Scheme for Registered
 Electrical Workers of the Hong Kong SAR,
 China, Electrical and Mechanical Services
 Department. Available at https://www
 .emsd.gov.hk/en/electricity_safety/cpd
 _scheme_for_rew/index.html.
- 22. Mutai and others 2007.
- 23. Rangel, Queiroz and Oliveira 2015.

DOING BUSINESS 2019



- In today's globalized and highly digitalized trading environment, the ability of trade professionals to benefit from electronic systems largely depends on training and communication. In recent years, *Doing Business* has captured reforms that highlight the fundamental role played by education, training and communication in trade facilitation.
- Of the economies that implemented trade reforms as captured in *Doing* Business 2019, 85% regularly provide training to customs clearance officials.
- Training of customs clearance officials and customs brokers is positively associated with lower border and documentary compliance times.
- Doing Business data indicate that the average time required to clear customs (for both exports and imports) is 34% lower in economies where clearance officers receive regular training compared to those where no regular training is provided.
- Worldwide, organizing workshops is the most commonly-used channel of communication to convey changes in practice or regulations to customs officials and customs brokers.
- A majority of economies do not require a formal university degree to operate as a customs broker. However, brokers are required to obtain a license in 75% of economies measured by *Doing Business*.

Trading Across Borders

Training for trade facilitation

Nearly a decade ago, the World Customs Organization (WCO) highlighted the importance of education for trade facilitation by advocating for knowledge-based services, training and capacity building. The World Trade Organization's (WTO) Trade Facilitation Agreement (TFA) that entered into force in February 2017 further emphasized the importance of these instruments in trade facilitation. The WCO foresaw that the effective use of information and tools—such as electronic platforms and risk-based inspections—by customs professionals would help economies reduce the time and costs associated with trading across borders. In today's globalized and highly-digitalized trading environment, however, the ability of trade professionals to reap the benefits of these tools depends heavily on training and communication. Indeed, the WTO cites training as one of the most important elements in the successful implementation of trade facilitation measures.

Cross-border trade is a complex endeavor. According to the United Nations Conference on Trade and Development (UNCTAD), the average international trade operation involves between 20 and 30 parties. Trading includes not only government actors such as customs and port authorities but also brokers, commercial banks, vendors, insurance companies and freight forwarders.3 Customs clearance officials and customs brokers are two of the most important parties involved in a typical international trade transaction. They have different but interconnected roles with regards to education, training and communication since they are the providers and users of customs services, respectively. While the customs clearance official is an employee of the customs administration who acts as a law enforcement officer, the customs broker is a third-party, private entity who deals directly with customs officials

on behalf of the exporter or importer. Customs officials perform several tasks on behalf of customs administrations including valuation, documentary checks, physical inspections of cargo and post-clearance audits. Customs brokers' duties include preparing trade documentation, ensuring the proper transfer of cargo as well as advising on exporting and importing requirements. Given these tasks, communication and training on new trade processes, as well as on IT developments, are critical.

Doing Business data show that education and training, together with communication with customs clearance officials and customs brokers, play an important role in the successful implementation of trade-related reforms. Education and training facilitate the implementation of new policies as well as the development of the specific skills or knowledge



required to make those policies operational.4 Training can target various staff levels—from senior to operational staff-and encompass different types of programs, including technical training on daily operations, training linked to the implementation of new processes or the training of new staff.⁵ Training can support the successful implementation of trade-related reforms by communicating relevant information about new programs and their requirements—simply knowing more about reforms could make government employees more likely to adopt them. Indeed, education and training are positively associated with reform implementation. Education and training can also improve communication, which is crucial for conveying pertinent information on new standards.6

A well-trained and educated workforce is equipped with the knowledge to perform their day-to-day duties as well as to increase the efficiency of the overall trade process. By developing workers' competencies and skills, training can act as a catalyst for improved organizational productivity.⁷ Morocco customs has been implementing a series of reforms in the area of human resources and communication since the 1990s. Together with the introduction of an online declaration system and strong anticorruption measures, an improved training system for customs personnel and new communications channels (including a customs intranet and public website) for both staff and the public have substantially improved the efficiency of the customs service. Indeed, improved customs efficiency was associated with a 7.7% increase in customs revenue between 1998 and 2002.8

THE ROLE OF GOVERNMENT IN EDUCATING AND COMMUNICATING CHANGE

Training policies typically require the support of the government to be successful, and training in customs is



Education, training and communication can support the successful implementation of trade-related regulatory reforms.



no exception. Since trade facilitation catalyzes economic growth, educating stakeholders to adopt trade reforms effectively should be a central government priority. Bangladesh has identified its top priorities for trade facilitation as capacity building activities at ports and customs offices as well as communicating with relevant actors to ensure the proper adoption of regulations. 10

Education, training and communication can support the successful implementation of trade-related regulatory reforms (box 5.1). India has supported its ambitious reform agenda by providing regular training to both customs officials and private sector agents, as well as by establishing Customs Clearance Facilitation Committees which bring together actors involved in international trade at regular meetings. Similarly, the Islamic Republic of Iran has invested in training customs officials, setting up "expert pools" of customs officials with existing technical training who are responsible for electronic goods clearance, as assigned by the national single window.

Governments are tasked with designing and implementing their national trade facilitation programs. Because of this, they are often best placed to lead stakeholder education and communication strategies through their customs administrations and National Trade Facilitation Committees. They are also well positioned to provide standardized, harmonized training programs.11 Furthermore, governments have a stake in educating service providers and users, since the effective implementation of trade reforms will ultimately boost trade volumes. Providing adequate training especially to firms with limited trading experience—can, for example, result in fewer errors when firms are completing customs documents, contributing to time savings and increased trade volumes.¹² Governments provide traderelated training to customs clearance officials in 98% of economies measured by *Doing Business* and to customs brokers in 87%.

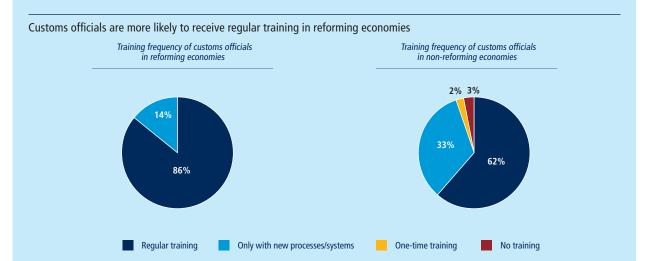
Significant improvements to Bolivia's foreign trade regime in 1985 were systematically offset by administrative shortcomings including high levels of bureaucracy and opacity in the public service. To address these issues, starting in 1997 the government introduced a series of initiatives to strengthen public administration, including redesigning the customs administrative structure and implementing educational programs for customs officers. Of these initiatives, education-related policies had the greatest impact. The introduction of a new competitive selection model for customs officers, higher qualification requirements and technical evaluations through exams—as well as mandatory on-the-job training and a required minimum number of training hours—helped to further reduce customs clearance times. Furthermore, even while imports into Bolivia were declining, the effective tax rate increased,13 reflecting enhanced customs efficiency through corruption reduction and the implementation of new regulations.

Governments use a variety of mechanisms to communicate changes in trade processes to customs officials and customs brokers. *Doing Business* data show that a workshop is the most commonly-used channel followed by disseminating information on a website (figure 5.1). Interestingly, 65% of

BOX 5.1 Promoting reform implementation through education, training and communication

In recent years *Doing Business* has captured reforms that underscore the fundamental role played by education, training and communication in international trade processes. These reforms target not only the qualifications of the customs workforce but also the training provided to government officials and private sector agents when implementing new reforms, conducting pilot tests or communicating changes.

Well-trained customs professionals are more likely to navigate new trade procedures effectively. *Doing Business* data show that the share of governments providing regular training (at least once a year) to customs clearance officials is significantly higher in economies where reforms were implemented than in economies where they were not. A decrease in the time to clear goods at the border in El Salvador, for example, was associated with the 2017 recruitment and training of customs clearance officers. A lack of trained customs officers had previously hampered clearance efficiency, despite the introduction of numerous trade reforms.



Source: Doing Business database.

Note: Reforming economies include 56 economies that implemented trade reforms in Doing Business 2018 and Doing Business 2019. Non-reforming economies include 132 economies for which no reform was captured in Doing Business 2018 or Doing Business 2019. "No practice" economies (Fritrea and the Republic of Yemen) are excluded from the sample. One-time training refers to providing training only once over the duration of service. Results hold when comparing economies within the same income group, with one exception in high-income economies; however, the difference is relatively small.

Training has been pivotal when introducing new electronic systems, such as customs management systems or national electronic single windows. *Doing Business* data show that many economies—including Afghanistan, Grenada and Jamaica in 2016, Cabo Verde and the Comoros in 2017 and Angola and Lesotho in 2018—have experienced reductions in the time to prepare documentation following training programs or pilot tests when implementing the Automated System for Customs Data (ASYCUDA) World, a customs data management system developed by UNCTAD. Brazil, Brunei Darussalam and Kenya also experienced positive results following the implementation of national electronic single window systems in 2017; by increasing awareness of the new platforms through training and seminars, they reduced documentary compliance time as measured by *Doing Business*.

A pilot test period, together with effective communication between government agencies, government officials and private sector agents, can also benefit reform implementation. The pilot period allows both for the testing and correction of a new system's functionality ahead of full implementation and deepens user knowledge of the new procedures. Pilot testing can also serve to mitigate resistance to change among public and private actors. The phased implementation of ASYCUDA in Angola (2017-18) and Lesotho (2015-18) provide good examples of successful pilot test periods. In both economies, ASYCUDA was initially launched as a pilot, allowing customs administrators the opportunity to test implementation issues and traders to get accustomed to the new system before its full launch. Subsequently, ASYCUDA has been used effectively in Angola and Lesotho, decreasing documentary compliance time for exports and imports in both economies.

Share of economies where government used specified communication channel (%)

80

60

40

Workshop

Website

Broadcast

Dissemination campaign

Pilot

Low income

FIGURE 5.1 Most economies use workshops to convey changes in trade practices or regulations to customs officials

Source: Doing Business database

Note: An economy can use several channels of communication as listed above. Economies where no communication of change is available (the Syrian Arab Republic and Timor-Leste) are excluded from the sample. Dissemination campaign refers to the use of social media or billboards. Pilot refers to the use of small-scale experiments/tests to introduce changes. Broadcast refers to using television or radio transmission to relay changes.

low-income economies use websites—only slightly below the 76% rate of high-income economies—even though the Internet penetration rate in low-income economies is just 12% (compared to a rate of 82% in high-income economies). This figure can be attributed to the fact that customs officials and brokers typically have greater access to the Internet than the average citizen.

Although governments remain the most important source of capacity-building training for customs officials and brokers. opportunities also exist for private sector involvement. In 2011 Mozambique implemented the Janela Única Electrónica (JUE), an electronic single window system, to streamline and harmonize its customs procedures. The JUE is managed by a private company which provided technical training on its use to all agents involved in international trade to ease the migration from a physical to an online system. Training sessions included specific modules for customs officials, brokers, freight forwarders, shipping line representatives, port operators, port authorities and banks. Additional training is available when new processes are launched or upon request.

THE ROLE OF CUSTOMS CLEARANCE OFFICIALS IN INTERNATIONAL TRADE

While customs agencies traditionally have been responsible for revenue collection, border management and fraud prevention, they are now also expected to streamline clearance processes while ensuring border security. The new "dynamic" role of customs agencies demands that customs clearance officials maintain a high level of efficiency, knowledgeability and accountability, underscoring the need for well-educated customs personnel.

Education and training support the professional development of customs clearance officials. Such training provides an opportunity for customs agencies to emphasize the importance of integrity at work, deliver anti-corruption messages and promote the agency's code of conduct.¹⁴ Customs employees should meet the educational requirements defined by customs authorities to qualify for and effectively perform the role of clearance official. For their part, governments should take advantage of training

programs offered by international organizations—both for newly recruited employees as well as for experienced customs officers and executives.¹⁵

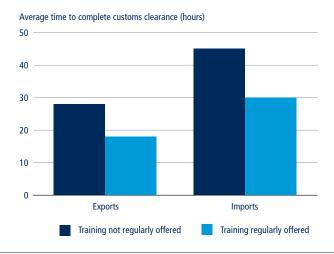
The future orientation of customs will require a transition toward a knowledge-based model.¹⁶ Greater investment in the education and skills development of clearance officials is important. The World Bank Group's Customs Modernization Handbook 2005 which emphasized human resources management—identified the education and training of staff as the most important factor affecting customs performance, a view that has been reiterated by several recent studies.17 Education also improves the transferability of skills¹⁸ and is key to building technology absorption capacity.19

Providing regular training to customs clearance officials is positively related to customs efficiency. *Doing Business* data indicate that the average time required to clear customs (for both exports and imports) is about 34% lower in economies where clearance officers receive regular training compared to those where no regular training is provided

(figure 5.2). This trend holds in three of the income groups (upper middle income, lower middle income, and low income), but does not hold in highincome economies. Sub-Saharan Africa and the Middle East and North Africa are the two regions where the difference in clearance time is the most dramatic between economies where regular training is offered and where it is not. In Cabo Verde regular training of customs officials helped the country to successfully upgrade its automated customs data management system from ASYCUDA++ to ASYCUDA World in January 2016. Throughout 2016, Cabo Verde delivered training courses to customs officials, brokers and traders, enabling these actors to take full advantage of the new system, which reduced documentary compliance time by 24 hours for both exports and imports.

The Europe and Central Asia region has the highest share of economies that require a university degree to operate as a customs official (70%), followed by Sub-Saharan Africa (68%). At 29%, the OECD high-income group has the lowest share (figure 5.3). However, a comparison among regions of the average time for export clearance shows that requiring a college degree is not necessarily associated with better customs efficiency; many other variables impact the efficiency of customs procedures (such as technology, legal support, infrastructure, strong anti-corruption measures or membership in a trade agreement). Even though fewer OECD high-income economies require that customs officials have a university degree, candidates are required to complete customs clearance vocational training before their appointment. Furthermore, in economies in Sub-Saharan Africa where a university degree is not required, but regular training is provided to customs officials, the average customs clearance time for both exports and imports is approximately 44% lower than in those where a university degree is required, but no regular training is provided.

FIGURE 5.2 Economies that offer regular training for customs clearance officials have shorter customs clearance times than those that do not

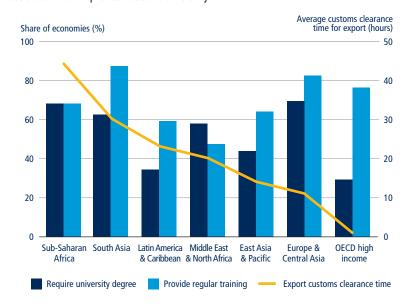


Source: Doing Business database.

Note: Doing Business identified 128 economies where regular training (defined as occurring more than once a year) is provided to customs clearance officials. Doing Business identified 58 economies where such training is not provided.

The experience of the Democratic Republic of Congo highlights the importance of training as well as communicating changes as catalysts to trade reform implementation in Sub-Saharan Africa. In 2016, the country introduced a single window for trade, which began as a pilot. The following year the government continued the implementation of the single window,

FIGURE 5.3 Requiring customs officials to have a university degree is not necessarily associated with improved customs efficiency



Source: Doing Business database.

Note: The average customs clearance time for exports measures the number of hours needed to complete procedures required by customs authorities only and excludes the time for product-specific inspections such as phytosanitary or technical standard inspections. Regular training is defined as training provided at least once a year.

publishing information on new requirements on its website and providing training workshops to the private sector. The government also opened trade facilitation centers equipped with Internet-connected computers to assist and train users. By implementing the single window together with the accompanying training and communication, the Democratic Republic of Congo reduced document preparation time by 122 hours for exports and 42 hours for imports; border compliance time was also cut, by 219 hours for exports and 252 hours for imports.

THE CUSTOMS BROKER: THE LIAISON BETWEEN TRADERS AND OTHER ACTORS INVOLVED IN INTERNATIONAL TRADE

In 156 of the 190 economies measured by Doing Business, customs brokers act as intermediaries between traders and other parties involved in moving goods internationally. Of these, only 56 economies mandate the use of brokers by law. Customs brokers play a pivotal role thanks to their in-depth knowledge of the industry, customs laws, tariffs and regulations; often, brokers are the only channel through which producers can sell their goods internationally. By hiring an agent, firms gain access to international markets without incurring the up-front costs and risks associated with searching for new markets or negotiating deals.²⁰ These responsibilities are transferred to the broker, making the life of the trader easier.

Many economies require brokers to be licensed or to pass an official examination. Indeed, obtaining a license is the most common qualification for customs brokers; 75% of economies measured by *Doing Business* require brokers to be licensed. In the United States, U.S. Customs and Border Protection regulates customs brokers. Although there is

no requirement for brokers in the United States to have a university degree, they must be licensed; this requires passing a background check and an exam to demonstrate their understanding of the harmonization tariff schedule, federal regulations and customs electronic interfaces. Furthermore, the American Customs Association, an independent public intergovernmental organization, offers continued training to licensed customs brokers on recent changes in the law as well as updates in the electronic systems used by the trade community. Requirements in some economies go beyond licenses or education. To become a customs broker in the West African Economic and Monetary Union, for example, a petitioner must deposit a minimum of 25 million CFA francs (around \$44,500) with the customs administration as a financial guarantee in the case of errors or fraud.

The customs broker profession is evolving. Ongoing customs reforms, the Internet and e-commerce are prompting some customs brokers to offer more sophisticated services (advisory, for example) rather than merely filing documents for customs clearance.²¹ Brokers are expected to also support the interests of governments by ensuring compliance with regulations and payment of duties and taxes. It is not, therefore, surprising that many economies require more than one qualification (for example a license and an exam) to operate as a customs broker. In turn, data show that it is more expensive to hire more educated customs brokers, particularly for imports (figure 5.4). Furthermore, in economies that do not require any qualification, high income per capita is not necessarily associated with more expensive brokers; instead, in economies requiring more qualifications, even with lower income levels,

FIGURE 5.4 Customs brokers are more expensive in economies with greater qualifications requirements



Sources: Doing Business database; World Development Indicators database (http://data.worldbank.org/data-catalog/world-development-indicators), World Bank.

Note: Doing Business collects data on whether the following qualifications are required to operate as a customs broker: university degree, pass an official exam or obtain a license. "One qualification" means that only one of these qualifications is required, "three qualifications" means that a broker must have a university degree, pass an official exam and obtain a license. The average cost to hire a customs broker is calculated based on Doing Business data for 188 economies. Of these, 24 economies do not require any qualifications, 68 require one qualification, 68 require two qualifications and 28 require three qualifications. The "no practice" economies of Eritrea and the Republic of Yemen are excluded from the sample.

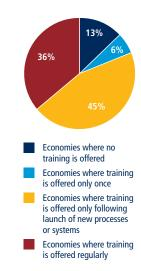


In 87% of economies measured by Doing Business, customs brokers participate in training programs organized by the customs administration.

it is costlier to hire customs brokers. Market segmentation in the customs brokerage profession may also explain the higher cost for brokers in economies with lower income per capita, where a few large companies control a substantial market share.

Requirements for licensing, examinations and training for customs brokers are fundamental, as a lack of these can lead to delays in the clearance process.²² The WCO recommends that any customs reforms or modernization be accompanied by the necessary training and sharing of information between governments and brokers. Furthermore, the International Trade and Customs Broker Association recommends the establishment of capacity-building initiatives for brokers through certification programs and examinations.²³ In 87% of economies

FIGURE 5.5 Most economies only provide training to customs brokers when new processes or systems are introduced



Source: Doing Business database.
Note: "Training is offered only once" is defined as providing training only once over the duration of service. The sample includes 183 economies.

measured by Doing Business, customs brokers participate in training programs organized by the customs administration. Among economies where the customs administration offers training to customs brokers, 45% offer training only when new processes or systems are launched; 36% offer training on a regular basis (figure 5.5). Doing Business data indicate that the average time for documentary compliance is 41% lower in economies that offer training to customs brokers compared to those where training is not available. This suggests that training could be beneficial in terms of familiarizing brokers with new regulation that could enhance their efficiency in complying with documentary requirements.

CONCLUSION

Doing Business data show that educating customs officials and customs brokers through regular training is positively associated with lower border and documentary compliance times. Training is also related to the successful implementation of trade reforms. Indeed, most of the economies that implemented trade reforms as captured by *Doing Business* provide regular training to customs clearance officials.

Most economies do not require formal higher education to work as a customs clearance official or customs broker. However, many economies do require other types of qualifications, such as obtaining a license or passing exams, to serve as a broker. More educated customs brokers are more expensive to hire, particularly for imports. A majority of customs administrations offer regular training to customs officials. Interestingly, Europe and Central Asia and Sub-Saharan Africa are the two

regions with the highest share of economies that require a university degree to operate as a customs clearance official, while the OECD high-income group has the lowest share of economies with this requirement. Economies in South Asia and Europe and Central Asia most commonly provide customs officials with regular training.

NOTES

This case study was written by Iryna Lagodna, Nuno Mendes dos Santos, Esperanza Pastor Nuñez de Castro, Tiffany (Rongpeng) Yang, Marilyne Youbi and Inés Zabalbeitia Múgica.

- 1 WCO 2008
- 2. WTO 2015.
- McLinden and others 2011.
- . Kroll and Moynihan 2015.
- 5. McLinden and others 2011.
- . Kroll and Moynihan 2015.
- 7. Mckinnon and others 2017; Elnaga and Imran 2013.
- 8. De Wulf and Sokol 2005.
- 9 Hampson 2002
- 10. Uzzaman and Abu Yusuf 2011.
- 11. Urciuoli 2016.
- Volpe Martincus and Carballo 2010; Volpe Martincus, Carballo and Graziano 2015.
- 13. De Wulf and Sokol 2005.
- 4. De Wulf and Sokol 2005.
- 15. Examples of training programs include those offered by the World Customs Organization, such as the Virtual Customs Orientation Academy (VCOA), the CLIKC! Customs Learning and Knowledge Community and integrity development workshops. For more information, see the WCO's website at http://www.wcoomd.org. Similarly, the Inter-American Development Bank offers a course on Development of Management and Leadership Capacity for Customs Supervision and Control that can be taken online.
- 16. WCO 2008.
- 17. WTO 2015; Moïsé 2013.
- 18. Winters 2004.
- 19. Abramovitz and David 1994.
- 20. Peng and York 2001.
- 21. WCO 2016.
- 22. WCO 2016.
- 23. Arvis and others 2011.

DOING BUSINESS 2019

Enforcing Contracts and Resolving Insolvency

Training and efficiency in the judicial system

A well-prepared and robust judiciary is fundamental to the rule of law. The training of judges facilitates the prompt resolution of trials and can lead to judicial decisions of higher quality. Training can also foster greater uniformity and predictability of decisions and can increase public confidence in the legal system's ability to deal effectively with specialized matters. Well-trained judges maintain the rule of law through enduring principles and predictable processes, while also responding to a rapidly changing society.

Ensuring that the judiciary can handle complex commercial cases efficiently is a fundamental aspect of any rule of law system. For that reason, specialized judicial education and training are critical to guaranteeing the efficiency and quality of court processes. The decisions of judges trained in basic economics, for example, are significantly less likely to be appealed than decisions made by their untrained counterparts.1 Furthermore, judicial training can prevent ruling errors; courts where judges receive training show lower decision reversal rates.² Extensive literature assesses how the regulatory environment for contract enforcement and resolving insolvency affects abroad range of economic outcomes.3 Empirical research also supports the view that efficient contract enforcement is essential to economic development and sustained growth.4

THE CONCEPT OF JUDICIAL TRAINING

Despite the long history of courts, the training of judges is a relatively recent

phenomenon. The first specialized training schools were established in France, the Netherlands and the United States in the 1960s. Previously, it was believed that judges already had all the required knowledge and, therefore, would not benefit from additional or continuous training. In France judges received no training throughout their careers despite suffering from a poor public image as archaic and cut off from the world and society. After they publicly expressed their distress over their lack of preparation for the growing complexity of legislation, the French National School for the Judiciary was created in 1959.5

In recent years, efforts have been made—mainly by the European Union and national judicial schools meeting at international fora—to establish a set of common principles of judicial training (table 6.1). Although these principles are not recognized as international standards, they represent a first effort toward convergence by interested stakeholders.

As law and litigation have grown more complex in recent decades, the need



- Worldwide only 101 of the 190 economies measured by *Doing Business* have a specialized commercial jurisdiction in place; only 31 have a specialized court handling insolvency cases.
- Judicial training programs can improve judicial performance. Economies with training programs for judges on insolvency-related issues tend to perform better in the *Doing Business* resolving insolvency indicators.
- Judicial training is a key factor in the successful implementation and positive impact of regulatory reform governing commercial and insolvency court proceedings.
- Training formed a central part of the United Arab Emirates' strategy to modernize its judiciary and has been instrumental in the successful creation of specialized commercial courts, the introduction of electronic case management systems and the implementation of a new insolvency regime.
- Institutionalized training programs for judges in Indonesia supported the successful implementation of reforms establishing small claims courts and the successful adoption of new insolvency laws, decreasing the time to resolve insolvency cases.



TABLE 6.1 Principles of judicial training		
Common principle	European Judicial Training Network principles	International Organization for Judicial Training principles
Judicial training is multidisciplinary and includes legal and non-legal knowledge, professional skills and values.	Judicial training is a multidisciplinary and practical type of training, essentially intended for the transmission of professional techniques and values complementary to legal education.	Acknowledging the complexity of the judicial role, judicial training should be multidisciplinary and include training in law, non-legal knowledge, skills, social context, values and ethics.
Judges need to receive initial training.	All judges should receive initial training before or on their appointment.	All members of the judiciary should receive training before or upon their appointment.
Continuous training is a right and responsibility for judges.	All judges should have the right to regular continuous training after appointment and throughout their careers and it is their responsibility to undertake it. They should have time for it as part of their working time. Every Member State should put in place systems that ensure judges are able to exercise this right and responsibility.	All members of the judiciary should also receive regular training throughout their careers. It is the right and the responsibility of all members of the judiciary to undertake training. Each member of the judiciary should have time to be involved in training as part of their judicial work.
Institutions responsible for judicial training should determine the content.	In accordance with the principles of judicial independence the design, content and delivery of judicial training are exclusively for national institutions responsible for judicial training to determine.	To preserve judicial independence, the judiciary and judicial training institutions should be responsible for the design, content, and delivery of judicial training.
Judges should train judges.	Training should primarily be delivered by judges who have been previously trained for this purpose.	Training should be judge-led and delivered primarily by members of the judiciary who have been trained for this purpose.
Adequate education techniques should be used.	Active and modern educational techniques should be given primacy in judicial training.	Judicial training should reflect best practices in professional and adult training program design. It should employ a wide range of up-to-date methodologies, involving new technologies, distance/online learning (complementary when appropriate) and electronic media.
Appropriate funding should be allocated.	Member States should provide national institutions responsible for judicial training with sufficient funding and other resources to achieve their aims and objectives.	All states should provide their institutions responsible for judicial training with sufficient funding and other resources to achieve their aims and objectives.
The senior judiciary should support training.	The highest judicial authorities should support judicial training.	Judicial leaders and the senior judiciary should support judicial training.

Sources: Adapted from European Judicial Training Network 2016 and International Organization for Judicial Training 2017.

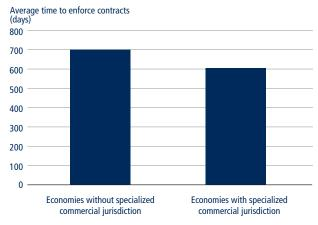
for specialized judges has increased. However, just 101 of the 190 economies measured by *Doing Business* have a specialized commercial jurisdiction⁶ in place, and only 31 economies have a specialized bankruptcy court handling insolvency cases. Having a specialized commercial jurisdiction can result in shorter resolution times (figure 6.1).

Specialized courts are created to handle complex legal issues in the areas of commercial, insolvency, securities or intellectual property law. Such courts require specialized judges with training in specific and complex procedures. In an ever-changing business world, judges' knowledge must be kept current on the rapidly-evolving business regulatory environment (box 6.1).

Bankruptcy cases, in particular, are complicated due to the demanding interests of the many stakeholders involved,⁷

including a large number and diverse type of creditors, insolvency representatives, practitioners and the debtor facing financial difficulties.⁸ Judges that deal with these types of cases must be highly knowledgeable and develop particular skills (such as financial and accounting skills).⁹

FIGURE 6.1 Solving commercial disputes is 92 days faster in economies with a specialized commercial jurisdiction



Source: Doing Business database.

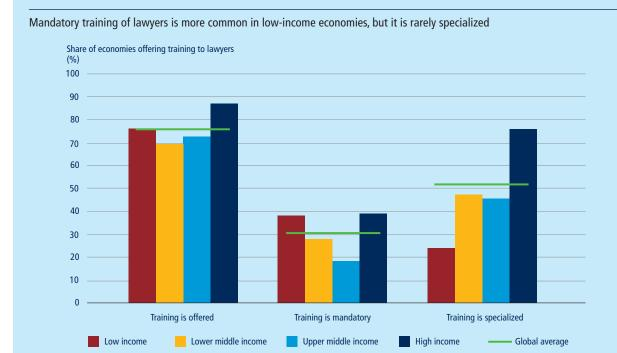
Note: The relationship is significant at the 5% level after controlling for income per capita.

BOX 6.1 Facilitating investment through enhancing specialized training for lawyers and judges

Companies, corporate finance and capital markets are increasingly complex—they impact wages, financial stability and economic growth. Together with frequent legal and technological changes, this complexity creates obstacles for firms. Businesses must be able to rely on trained, certified professionals (such as accountants, attorneys and judges) to navigate these obstacles. The judiciary's function as a check and balance hinges upon its ability to maintain practical know-how.^a Regulatory uncertainty in new, complex areas of corporate law increases the risk for information asymmetry among market players. Judges are expected to stay current on the latest investment instruments. Guaranteeing minority investor protections against accrued risks, digital currencies or initial coin offerings^b are only several examples of the novelties to which legal professionals must adapt.

Given the multidisciplinary nature of business law—it intersects with economics, finance and accounting—specialized training for judges and legal practitioners can act as a critical, mitigating tool. Indeed, the capacity of judges to fairly and efficiently resolve economic disputes is a function of their knowledge of the law and the facts before them. Training can help improve both their understanding of the law and their ability to grapple with complicated financial or technological concepts.

There is a positive correlation between an economy's judicial capacity in commercial law and the quality of its business environment, court efficacy and public confidence.^c *Doing Business* data for 155 economies show that 120 economies offer training to practicing lawyers, but only 83 provide specialized training on commercial and corporate law. Nearly 76% of high-income economies offer specialized legal training to practicing lawyers while only 24% of low-income economies do.



Source: Doing Business database.

The requirements to become a judge vary widely across economies. In 10 economies, judicial candidates to courts adjudicating commercial disputes do not require a law degree (but must satisfy alternative requirements). Only 38 economies—including France, Peru and Madagascar—require that candidates have prior experience or specialized knowledge of business law, finance or capital markets. Specialized training on business, corporate law, finance or capital markets is offered to judges in only 55 economies. Among the main reasons for the lack of specialized training globally are court workload and a lack of targeted training directly applicable to the cases for adjudication.^d

continued



Source: Doing Business database.

Justice systems should act as facilitators of investment and economic growth, not obstacles. *Doing Business* data suggest that specialized training of lawyers and judges is an area that could benefit from more attention and resources worldwide. Even where continuing training and education are offered, they are seldom mandatory or practical to the cases assigned and often exacerbate judges' lack of expertise. However, imposing standardized mandatory training is not an adequate solution. Setting minimum standards should not come at the cost of motivation. Instead, integrating training plans into annual judicial performance evaluations (or otherwise creating incentives to continue learning) are opportunities to enhance judicial systems' indirect but significant role in investment

- a. Palumbo and others 2013; Lorizio and Gurrieri 2014; Magnuson and others 2014.
- b. Initial coin offerings are an alternative way of raising capital through the sale of virtual coins or tokens. New businesses can create and sell their own virtual currencies without selling stocks.
- c. For more on the EBRD's Core Principles for Commercial Law Judicial Training in Transition Countries, see www.ebrd.com/documents/legal-reform/core-principles-for-commercial-law-judicial-training.pdf.
- d. European Parliament 2017.

Accumulating job-specific human capital in handling insolvency cases vis-à-vis the general legal knowledge of judges has an outsized effect on bankruptcy outcomes by significantly reducing the duration of the insolvency procedure and achieving more reliable results.¹⁰ To successfully carry out a reorganization proceeding, for example, a judge must demonstrate sound accounting and financial skills; therefore, insolvency judges should be designated on their merit and ability to fully understand the financial situation of the debtor, a skill

that is not characteristic of an ordinary commercial judge.¹¹ In France, insolvency judges, as a rule, have a good understanding of how the business operates, which ensures a more active involvement of the judges in the hearings and evidentiary stage.¹² Insolvency training of the judiciary has a broader impact on the successful implementation of regulatory reforms. By providing quality-based training to judges after insolvency reforms have passed, the system is significantly more likely to operationalize regulatory changes.

REGULATORY REFORM, TRAINING OF JUDGES AND JUDICIAL EFFICIENCY GO HAND IN HAND

Judicial training programs can improve judicial performance. Specialized training and continuous learning on insolvency law and practice allow the competent judge to make better, more informed decisions, taking into account elements such as the financial well-being and viability of a debtor's business, the effect of the procedures

on the contracts and assets of the debtor, and so on. Economies with training programs for judges score better and are closer to the best regulatory practice as measured by the *Doing Business* resolving insolvency indicators (figure 6.2).

Training can act as an essential conduit for the introduction of new laws, methods and practices to the judiciary.13 Training can, in effect, make the decisions of judges more predictable. By providing all judges with the same information and knowledge on a particular regulatory reform, they will be more likely to interpret the new rules similarly, resulting in more coordinated, uniform decisions. Chile adopted a new insolvency law in 2014 that specifically required insolvency law training for civil judges dealing with insolvency proceedings; the law also mandated that appellate courts adopt measures to guarantee the law's successful implementation. Since then, judges nationwide have been trained on the new insolvency law and the time to resolve insolvency proceedings has decreased in Santiago. Furthermore, as captured by Doing Business 2018, the time to complete a liquidation procedure after an attempt at reorganization fell from 3.2 to two years. Doing Business data show a positive association between resolving insolvency reforms and training programs (figure 6.3). Indeed, among economies with the same income per capita, economies with training programs are 11% more likely to have reformed in this area in Doing Business 2019.

The cases of Indonesia and the United Arab Emirates provide two examples of economies where training programs have supported the implementation of reforms in the areas of commercial litigation and insolvency. Both countries recently introduced regulatory changes that made it easier to enforce contracts and to resolve insolvency as measured by *Doing Business*, but they also adopted robust training frameworks for judges which contributed to the successful implementation of these reforms.

FIGURE 6.2 There is a positive association between economies with training programs and a higher resolving insolvency score



Source: Doing Business database.

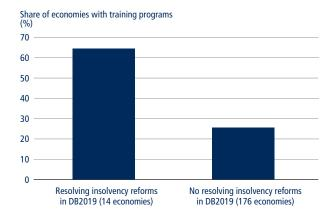
Note: The relationship is significant at the 5% level after controlling for income per capita.

United Arab Emirates

The United Arab Emirates has been modernizing and improving the quality and efficiency of its judicial system since the early 1990s. The country has effectively redesigned the architecture of its judicial system by implementing court management techniques, adopting new technologies and professionalizing judicial officers within the courts. These efforts have had transformative and

positive effects on the judicial system as a whole, but also in the areas of commercial litigation and insolvency specifically. Judicial training has played a fundamental role in boosting the effectiveness of structural reforms, particularly the creation of specialized commercial courts in 2008, the implementation of an electronic case management system in 2014 and the adoption of a new insolvency regime in 2016. Targeted and continuous

FIGURE 6.3 Economies with training programs are more likely to have reformed in *Doing Business 2019* in the area of resolving insolvency



Source: Doing Business database.

Note: Nine of the 14 economies that reformed in the area of resolving insolvency in 2017/18 have training programs on insolvency law. These economies are Belgium, Djibouti, the Arab Republic of Egypt, Kenya, the Kyrgyz Republic, Malaysia, Pakistan, Rwanda and Turkey. The relationship is significant at the 1% level after controlling for income per capita.



Training can act as an essential conduit for the introduction of new laws, methods and practices to the judiciary.

training has allowed judges to put legislative reforms into practice and to use new case management tools to reduce delays and improve the quality of their decisions.

Although training of judicial officers has been an integral part of the strategy to modernize the judiciary since the 1990s, it was formally introduced as a fundamental component in the systems of appointment, performance measurement, incentives and promotion for judges with the Dubai Judicial Authority Law of 2016. The law stipulates that prospective judges must pass a training course before their appointment and that they must attend an orientation before sitting on the bench. Additionally, judges' promotions are linked to their completion of training programs (they are required to attend a minimum number of training programs each year). Indeed, there is a positive association between the accuracy of judgments—understood as the percentage of cases upheld as opposed to the cases overturned or amended by the appellate court—and the number of trainees following the formal inclusion of training in the United Arab Emirates' judicial authority law (figure 6.4).

Under the direction of the Judicial Council, the general strategy for providing judicial training in the United Arab Emirates is guided by existing needs and the requirements of the judicial inspections done on individual judges. Training is provided by the Dubai Judicial Institute, a dedicated institution for judicial training. The institute offers continuous and specialized training in diverse topics such as legal awareness, Islamic economics and Judicial Council leadership as well as customized training programs. Also, all commercial court judges receive training on every legal reform or new court

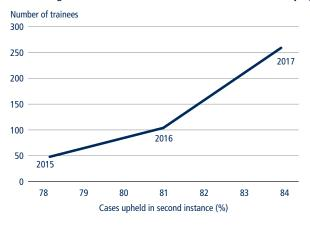
system implemented within 12 months of the enactment of the reform. Training is also offered in the form of workshops in cooperation with other national and international public institutions and programs funded and provided directly by the courts. Monitoring and evaluation are part of the training system; the Dubai Judicial Institute and the Human Resources Department for the courts measure the impact of every training three months after completion.

Judicial training has played a fundamental role in the United Arab Emirates in the effective implementation of regulatory reforms to improve judicial efficiency and quality in commercial litigation. A commercial court was established in 2008 among six specialized courts. Different circuits were created within the court to hear disputes related to commercial contracts, bankruptcy, intellectual property, banking, commercial companies, exclusive distribution licenses and maritime issues. Judges in each circuit received technical training on

these matters. This training has resulted in faster resolution times, lower appeal rates and higher-quality judgments. During the past 3-4 years, around 35% of first instance judgments were appealed and, of these decisions, the appellate court upheld 87-89%. These results suggest that the vast majority of the decisions taken by the commercial court were high-quality decisions in the first place.

The United Arab Emirates also invested resources in providing comprehensive training for judges on new technology. In 2014 Dubai Courts adopted a new case management system and established a Case Management Office in every court to aid the flow of cases and expedite the trial process. A Smart Petitions mobile application also facilitated the filing of petitions, court document submission and payment of court fees. High-quality training allowed these new systems to be used effectively. Following the implementation of these reforms at the commercial court, average resolution times declined. From 2014 to 2018, the average time for filing the case, going through the legal process and obtaining the final judgment decreased from 380 to 351 days. By learning how to use the online case management system, many judges stopped relying on clerks to check and print documents for the case and, by

FIGURE 6.4 The higher the number of trainees, the more accurate the judgments



Source: Dubai 2016; Dubai 2017.

Note: Accuracy of judgments is the percentage of cases upheld as opposed to the cases overturned or amended by the appellate court.

the end of 2017, more than 300,000 petitions had been electronically submitted and processed by Dubai Courts.

Specialized training for judges on insolvency procedures was essential for the United Arab Emirates to realize the full benefits of its new insolvency law. Seeking to create a robust legal insolvency framework, the United Arab Emirates adopted a new insolvency law in 2016 that introduced a reorganization procedure and replaced an outdated regime. The adequate application of new insolvency procedures required active court involvement; judges needed relevant bankruptcy experience and training to carry out this role effectively. Judges have been receiving training since the enactment of the law. In 2017 bankruptcy judges participated in two workshops on the new law—one, for 27 bankruptcy judges, was delivered by the Judicial Institute and the other, for 31 judges, was delivered by the U.S. Department of Justice. Senior judges provided additional training programs and workshops.

After several years of promoting a coherent system for judicial training, the United Arab Emirates is experiencing improvements in court efficiency and quality of decisions. Judges are embracing a culture of continuous learning and development, which allows them to acquire specialized skills.

Indonesia

Shaken by the impact of the 1997 Asian financial crisis, Indonesia has worked continuously to improve its commercial regulatory framework. With the assistance of the IMF, the government has focused on bringing commercial sophistication to the courts, including through training. The independence of the judicial system was strengthened in 1999 with the adoption of the so-called "one roof" approach which was implemented following the transfer of administrative control over the courts from the executive branch to the judiciary; fundamental changes were also made to

the organization of judicial training.¹⁷ In 2003 the Supreme Court assumed the authority to provide judicial training and became the primary counterpart for international assistance on judicial reform.¹⁸ Within the Supreme Court, the Judicial Training Center (JTC) evolved to be the central unit responsible for developing and organizing judicial training.¹⁹

The JTC exercises its mandate by operating three separate training programs: integrated initial judicial training, continuing judicial education and certification training.20 The twoyear integrated initial judicial training program, for judge candidates, includes a combination of courses and an internship. The continuing judicial education program, which provides supplementary training for judges who have worked for 1-5 years and 6-10 years, is organized based on training needs. The certification training program is designed for ad-hoc judges and judges serving in special courts and covers specific issues such as, for example, mediation, commercial disputes and fisheries.

The emphasis on training has spilled over to other areas of Indonesia's legal system. Reforms to improve judicial efficiency were implemented by the Supreme Court, including organizational

restructuring, improved work procedures, human resource development, new working groups and a new judicial training center, all of which contributed to reducing the number of unresolved cases from 20,314 in 2004 to 11,479 in 2009.21 A significant milestone was reached in 2015 when Indonesia introduced a dedicated procedure for small claims that allows for parties' selfrepresentation.²² Based on the established small claims procedure, the JTC also developed a five-day small claims court training for judges on efficient case administration. This training resulted in a marked increase in the clearance rate for small claims, from 79% in 2015 to 88% in 2016 23

Judicial reform and the development of judicial training in Indonesia are also reflected in the *Doing Business* data, which show a decrease in the time to resolve a commercial dispute through a local first-instance court, both in Jakarta and Surabaya (figure 6.5).

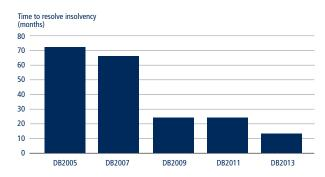
In the area of resolving insolvency, Indonesia's 2004 insolvency law²⁴ included an explicit training provision for prospective judges.²⁵ Training was also provided for existing commercial court judges with jurisdiction over insolvency cases.²⁶ As the judges' expertise

FIGURE 6.5 The time to resolve a commercial dispute through a local first-instance court decreased in both Jakarta and Surabaya



Source: Doing Business database.

FIGURE 6.6 The time to resolve insolvency of SMEs has steadily decreased in Jakarta



Source: Doing Business database.

Note: The time to resolve insolvency of SMEs in Jakarta as measured by Doing Business has remained 13 months since 2012.

increased, so did the performance of the courts, as evidenced by their swift adjudication of cases.²⁷ The latter is also corroborated by Doing Business data. The time to resolve insolvency of small and medium-size enterprises (SMEs), for example, has steadily fallen in Jakarta, from 72 months in 2004 to 13 months in 2012, where it has remained ever since (figure 6.6). Furthermore, although the number of incoming reorganization cases in Jakarta more than doubled—from 66 applications in 2012 to 146 in 2016—the Commercial Court of Central Jakarta continued to consider them at the same pace: 55 closed cases in 2012 compared to 118 in 2016.28

Although Indonesia has established an impressive judicial training program, there is room for improvement in terms of the quality of its judicial services. Given the high rotation rate in the judiciary, training programs may require further development. Nonetheless, the focus of the Indonesian government on judicial training is visible, as is the economy's improvements across the Doing Business metrics.

CONCLUSION

Businesses must be able to operate knowing that, if a problem arises, they

can rely on the court system to resolve their case in a timely fashion, with a competent judge correctly interpreting and implementing the law. Judges should be well-trained professionals that enjoy the confidence of the business community and society—and that requires a training framework which enables judges to receive comprehensive and continuous training.

Economies worldwide have adopted effective training frameworks for judges. The United Arab Emirates has been particularly active in promoting a coherent system for judicial training with impressive results in court efficiency and quality of decisions. Indonesia's efforts to train judges following judicial reform bore positive results through a substantial decrease in court backlogs and insolvency case resolution times.

Continuous and comprehensive judicial and court staff training is not, however, the norm in many economies. As evidenced by *Doing Business* data, the education and skills of court staff—including clerks, registrars and bailiffs—are often disregarded in national training programs in the justice sector, but they are no less important to ensure efficiency and quality in the courts.

NOTES

This case study was written by Najah Nina Dannaoui, Maksym lavorskyi, Herve Kaddoura, Klaus Koch-Saldarriaga, Joseph Antoine Lemoine, Tiziana Londero, Raman Maroz, Madwa-Nika Phanord-Cadet, Marion Pinto, María Antonia Quesada Gámez and María Adelaida Vélez Posada.

- Baye and Wright 2011.
- 2. Nees 2007.
- 3. See Dam 2006; Trebilcock and Leng 2006; Mitman 2016.
- 4. Esposito, Lanau and Pompe 2014; Ahsan 2013; Laeven and Woodruff 2007.
- For more information on the École Nationale de la Magistrature, see https://www.enm .justice.fr.
- A specialized commercial jurisdiction is established by setting up a dedicated standalone court, a specialized commercial section within an existing court or specialized judges within a general civil court.
- UNCITRAL 2001.
- 8. Rachlinski, Guthrie and Wistrich 2006.
- 9. Rachlinski, Guthrie and Wistrich 2006.
- 10. Iverson and others 2018.
- UNCITRAL 2001.
- 12. For more on the perspective of insolvency judges, see Broude and others 2002.
- 13. Broude and others 2002.
- 14. Dubai, Dubai Courts 2008.
- 15. Dubai, Dubai Courts 2008.
- 16. Tomasic 2013.
- 17. HRRC 2014.
- 18. Cox, Duituturaga and Sholikin 2012.
- In addition to these tasks, the Judicial Training Center is responsible for administrative and management training within the judiciary.
- 20. Indonesia, Supreme Court 2012.
- 21. Men Yon and Hearn 2016.
- These data are from the *Doing Business*database. For more information see http://
 www.doingbusiness.org/Reforms/Overview/Economy/indonesia.
- 23. The clearance rate is the number of decided cases as a share of incoming cases. The calculations are based on the data provided by the Commercial Court of Central Jakarta. For more information see http://pn-jakartapusat.go.id/.
- Indonesia's insolvency law is Law No. 37 of 2004 on Bankruptcy and Suspension of Obligation for Payment of Debts.
- 25. The training provision for judges can be found in Article 302 of Law No. 37 of 2004 on Bankruptcy and Suspension of Obligation for Payment of Debts.
- 26. Indonesia, Supreme Court 2008; Indonesia, Supreme Court 2011.
- 27. Bedner 2008.
- These data are from the Commercial Court of Central Jakarta database. For more information see http://pn-jakartapusat.go.id/.

DOING BUSINESS 2019

Annex: Labor Market Regulation

Trends from Doing Business data

Every economy in the world has a system of laws and regulations that mediates the relationship between employees, employers, trade unions and the government. On the one hand, labor market regulation protects workers from unfair treatment and brings a degree of predictability to contracting; on the other, labor markets may not operate efficiently if overregulated, resulting in productivity and employment losses.¹

The question of how economies can design efficient labor policies—that increase employment and productivity without compromising employment protection-has been the subject of intense debate.2 The challenge for governments is to set labor policies on an efficiency range, or "plateau," while avoiding distortionary interventions, or "cliffs," which could undermine job creation through rigid policies or leave workers wholly unprotected as a result of excessively flexible ones.3 Denmark's "flexicurity" model has been widely studied because it provides employee protections while maintaining labor market flexibility.4 Many economies that enact more flexible regulation, however, fail to make adequate investments to get the unemployed back into work.

Without adequate social protection and active labor market policies—job assistance programs provided by the state, for example—workers are at the mercy of the employment contract. For firms, this can be equally challenging: instead of focusing on their business, they are faced with the burden of protecting their employees.

For employees, such protection is not always reliable and, furthermore, it only covers those in formal employment— everyone else is left unprotected. To extend protection to all, while easing the burden on firms, policy makers should consider enacting national labor policies that provide universal protection, instead of firm-based arrangements.⁵

By measuring elements of labor market regulation—hiring, working hours, redundancy rules and cost—as well as aspects of job quality (the availability of unemployment protection and sick leave, for example), Doing Business offers a rich dataset of 43 indicators for policy makers to learn from the labor market regulatory experience of 190 economies worldwide. The dataset can be used by governments, employers and researchers to measure excessive or insufficient labor market intervention and investigate the state of social protection in their economies. A researcher could use Doing Business data, for example, to determine whether there is a relationship between the flexibility of an economy's employment regulations



- Given the changing dynamics of work, assessing the right level of regulatory intervention in the labor market is critical. Doing Business measures some key aspects of labor market laws and regulations.
- Doing Business data show that flexible labor regulation is associated with a higher number of newly registered companies.
- In economies with a cumbersome labor regulatory framework, a larger share of firms rely on temporary workers as a share of total workers.
- Low-income economies are among those with the highest severance pay upon dismissal. These economies also have the lowest incidence of unemployment protection schemes.
- National training funds are available in two-thirds of economies globally, the majority of which are in the OECD high-income group.



and the number of newly registered companies (figure 7.1). Such findings are in line with earlier research showing that stringent labor market regulation coupled with burdensome regulations on entrepreneurial activity is negatively correlated with the entry of new small firms.⁶

Faced with cumbersome labor laws that result in complex hiring procedures, stringent working hours or high redundancy costs, new businesses may choose to employ workers informally, effectively joining the informal economy. The existence of a large informal sector in developing economies is one of the central factors undermining productivity and economic development. In Sub-Saharan Africa, informality remained at an average of 75% of total employment from 2000 to 2016. In Nepal, 98% of employment is informal.

Unequivocally, the reach and impact of improvements in labor market regulation in economies with higher levels of informality will not be the same as in Sub-Saharan Africa is the region with the highest proportion of firms that rely on temporary workers as a share of total workers, followed by South Asia and East Asia and the Pacific.

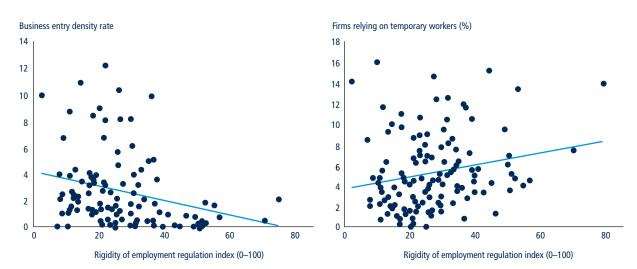
economies with lower levels of informality. Nonetheless, research shows that informality is more prevalent in economies with more cumbersome entry regulations and rigid labor laws.11 Therefore, care should be exercised when designing labor market policies to avoid a further increase in the level of informality as a result of rigid labor laws that constrain firm growth. Doing Business data show that there is an association between economies with more flexible labor regulation and a higher number of newly registered businesses. Even formallyestablished companies may choose to under-hire permanent employees or increase temporary workers when faced with strict regulation governing hiring and redundancy.

Firm-level data also show that where labor market regulation is less flexible,

more firms rely on temporary workers as a share of total workers. Conversely, lower labor costs could give more hiring space to start-ups, particularly in times of economic downturn or production shifts.¹² These findings suggest that stringent labor regulation is related to an increase in temporary employment relative to permanent employment. Sub-Saharan Africa is the region with the highest proportion of firms that rely on temporary workers as a share of total workers, followed by South Asia and East Asia and the Pacific. 13 Understanding these linkages and their consequences is important, given that entrepreneurial activity and job creation play a crucial role in poverty reduction and sustainable development.14

Stringent employment protection can also cause employers to create fewer

FIGURE 7.1 Stringent labor regulation is associated with fewer newly registered companies and a greater number of firms relying on temporary workers



Sources: Doing Business database; Entrepreneurship database (http://www.doingbusiness.org/data/exploretopics/entrepreneurship), World Bank; Enterprise Surveys database (http://www.enterprisesurveys.org), World Bank.

Note: The rigidity of employment regulation index is the average of four other indices—hiring, working hours, redundancy rules and cost. For an explanation on how these indexes are computed, see the data notes in *Doing Business 2013*. The business entry density rate is the number of newly registered firms with limited liability per 1,000 workingage people (age 15–64) per calendar year. The relationships are significant at the 5% level after controlling for income per capita and are robust to the removal of the outliers.

permanent jobs as they attempt to circumvent the cost of providing employment protection to permanent employees.¹⁵ While doing so may be a short-term solution for employers, this labor market duality presents significant risks to the economy. These risks—including no overall increase in employment,¹⁶ negative implications for employees' professional development, the costs associated with unfair dismissal¹⁷ and weak productivity growth—are discussed extensively in the literature.¹⁸

It is a challenge for any economy to develop labor policies that avoid labor market segmentation and provide a balance between worker protection and flexibility. Measuring labor market regulation assists policy makers in making informed policy decisions. The differences in selected labor market regulation—such as that governing working hours, severance payment, unemployment protection and the availability of national training funds—is discussed below.

Working hours

Technological advancements and market dynamics are changing the nature of work. As a result, economies may consider revisiting legal restrictions on non-standard working hours such as night work, weekly holiday or overtime work. Understanding the impacts of regulatory restrictions, including those on working hours, is important for promoting entrepreneurship.¹⁹ According to Doing Business data, 40% of economies have legal restrictions on night work, weekly holiday work or overtime work in the food retail industry. Of these three areas, weekly holiday work is the most restricted. The largest share of high-income economies have restrictions on work performed on a weekly rest day, followed by lowermiddle-income economies (figure 7.2). In Belgium, for example, there is a general prohibition on employing personnel on Sunday; to operate on Sunday, businesses must obtain authorization from the Mayor and Aldermen.20

Night work is the second most restricted area according to *Doing Business* data. Upper-middle-income economies have the most limits on night work, followed by the lower-middle-income group. Nine economies reformed in

the area of working hours in 2017/18. In India (Mumbai) the Maharashtra Shops and Establishment Act, 2017, increased overtime hours and eliminated work restrictions on the weekly rest day, while introducing a compensatory day off and a 100% wage premium for work on that day. Norway also eased restrictions on night work by allowing employees to work past 9:00 p.m. and until 11:00 p.m. Non-standard work schedules allow businesses to adjust their workforce as they evolve and face new global dynamics. Weekly holiday or night work prohibitions constrain firms and give them less flexibility to meet their employment needs.

Severance payment and length of employment

New data show that low- and lower-middle-income economies, which maintain the highest average severance pay as measured by Doing Business,²¹ tend to mandate longer minimum lengths of employment before a worker is entitled to severance pay (figure 7.3). Facing higher dismissal costs, employers may be induced to choose to keep senior workers over junior ones.²² If only

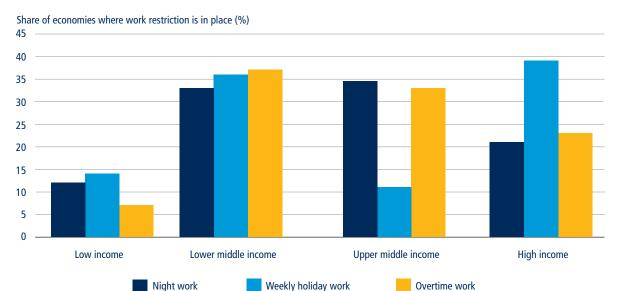


FIGURE 7.2 Lower-middle-income economies have the most restrictions on night, weekly holiday and overtime work

Source: Doing Business database.

Weeks
50

40

30

20

Low income

Length of employment to obtain severance pay

Average severance pay

Average severance pay

FIGURE 7.3 Workers in low-income economies must be employed the longest to obtain severance pay

Source: Doing Business database.

Note: The sample size includes 177 economies for which data on the minimum length of employment are collected in Doing Business 2019.

available to experienced employees and in economies without unemployment insurance, more vulnerable employees—such as youth, for example—may be left without any income protection. Research shows that youth employment can decrease by roughly 1.5 percentage points when severance pay is increased by 100%.23 The labor market can become segregated between highly protected older workers with job stability, and younger, less experienced workers who are unable to benefit from labor protection mechanisms. Therefore, more flexible regulation should be enacted only once enhanced social assistance and insurance are in place.²⁴ Within the past year, South Sudan adopted legislation introducing severance payments for redundancy termination; France increased severance payments, while Azerbaijan and Lithuania decreased these amounts.

Unemployment protection and skills development

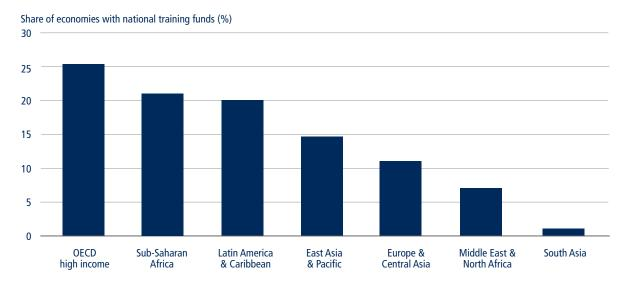
Globally, 40% of economies measured by *Doing Business* provide unemployment protection, with an 8-month average minimum contribution period before an

employee becomes eligible. However, only 5% of low- and lower-middleincome economies require unemployment protection by law. A lack of protection and benefits leaves people vulnerable to poverty, particularly during life events such as poor health or old age.²⁵ Unemployment protection policies are critical in promoting inclusive labor markets, human capital development, productivity and economic growth.²⁶ The need is particularly high in developing economies where informality is predominant. In 2017/18, Malaysia and Nepal introduced unemployment protection schemes, while Bulgaria increased the minimum contribution period for unemployment protection from nine to 10 months. To ensure basic protections for all citizens, effective national level policies should be designed in collaboration with social partners.

Similarly, a lack of training can leave people, especially youth, unprepared for the job market. Economies should continuously improve the skills of the labor force to adapt to rapidly changing business and social environments. Although firms are generally expected to provide training for their employees, professional development as a national policy generates more opportunities for the wider population. India, for example, has set a target of training 500 million people by 2022 to spur employment and national development.²⁷

National training funds are one of the main financing vehicles for putting national skills development policies into practice. Such funds, dedicated to improving the skills of citizens, typically come from a stock or flow of financing outside normal government budget channels.²⁸ Doing Business data indicate that national training funds exist in 60% of economies worldwide at varying levels of development and geography. The OECD high-income group has the largest share of economies with national training funds, followed by Sub-Saharan Africa and Latin America and the Caribbean (figure 7.4). Training funds in high-income economies are most commonly financed by levies (taxes) on enterprises, while in low-income and lower-middle-income economies the funds primarily come from international donors.²⁹

FIGURE 7.4 South Asia has the lowest share of economies with national training funds



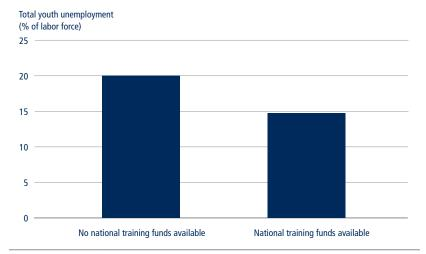
Source: Doing Business database.

The benefits of national training programs are yet to be fully evaluated. However, Doing Business data show a negative and significant association between the availability of national training funds and youth unemployment (figure 7.5), suggesting the youth unemployment rate is lower in economies where national training funds

are available. Since its creation in 2017 Bolivia's National Employment Plan has helped generate about 58,000 jobs for young people by providing incentives to companies including co-financing their training.30 In Brazil the Serviço Nacional de Aprendizagem Industrial (SENAI, the

National Service for Industrial Training)

FIGURE 7.5 Availability of national training funds is associated with lower levels of youth unemployment



Source: Doing Business database.

Note: The relationship is significant at the 5% level after controlling for income per capita. The sample includes 116 economies.

and its associated institutions,31 which operate under the umbrella of the National Confederation of Industry, have graduated 55 million professionals since 1942. The SENAI offers approximately 3,000 courses that train workers in 28 industrial areas. Courses range from professional learning to college and graduate degrees. In Sub-Saharan Africa, Côte d'Ivoire's Professional Training and Development Fund was created with the core mission of financing employee training initiatives to address the challenge of low education and skills among workers.32 In East Asia and the Pacific, the Lao People's Democratic Republic established a national training fund in 2010.33 The main role of the fund, which is financed through 1% mandatory employee salary contributions, is to foster the development of relevant job skills in the country's workforce.

CONCLUSION

The Doing Business labor market regulation dataset serves as a tool for policy makers to identify areas for regulatory reform and for researchers to

investigate the links between changes to labor regulation and economic outcomes. Given the changing dynamics of work, determining the right level of regulatory intervention in the labor market is critical. It is important on the one hand to provide businesses with the flexibility to meet their permanent and temporary staffing needs while, on the other, ensuring worker protections and the revision of rigid labor legislation, particularly in developing economies where vulnerable groups may be left behind. Shifts in labor market demand also call for new ways of thinking about skills development and training, including national policies and funding strategies that economies can utilize to prepare their citizens for the future.

NOTES

This case study was written by Lucia Arnal Rodriguez, Liliya F. Bulgakova and Dorina P. Georgieva.

- Botero and others 2004; Besley and Burgess 2004: Amin 2007.
- 2 World Bank 2012
- The World Bank's World Development Report 2013 uses the term "plateau" to describe the balance between unemployment protection and labor market flexibility.
- 4. Ulku and Muzi 2015.
- 5. World Bank 2018.
- 6. Scarpetta and others 2002; Klapper, Laeven and Rajan 2006.
- 7. Loayza, Oviedo and Servén 2005.
- 8. La Porta and Shleifer 2014.
- 9. World Bank 2018.
- International Labor Organization data (http:// www.ilo.org/ilostat); employment in the informal economy as a percentage of total non-agricultural employment.
- 11. Djankov and Ramalho 2009.
- 12. World Bank 2018.
- 13. Enterprise Surveys database (http://www.enterprisesurveys.org/), World Bank. The share of firms relying on temporary workers by region is as follows: Sub-Saharan Africa 7.2%, South Asia 6.2%, East Asia and the Pacific 5.1%, the Middle East and North Africa 4.3%, Europe and Central Asia 3.9%, and Latin America and the Caribbean 3.9%.
- 14. Djankov, Georgieva and Ramalho 2018.
- 15. Cahuc, Charlot and Malherbet 2016.
- 16. OECD 2013.
- 17. Ulku and Muzi 2015.
- 18. OECD 2014.
- 19. World Bank 2012.
- As stipulated by Belgium's Labour Act of March 16, 1971, and sectoral regulations (JIC 119).

- 21. Doing Business measures severance pay for workers with 1, 5 and 10 years of tenure.
- 22. Montenegro and Pagés 2007; Heckman and Pagés 2003; Montenegro and Pagés 2003.
- 23. Montenegro and Pagés 2007.
- 24. World Bank 2018.
- 25. Alderman and Yemtsov 2013.
- 26 Acemoglu and Shimer 2000; Di Maggio and Kermani 2016; Kuddo, Robalino and Weber 2015.
- For more information on India's national training policy, see the UNESCO Institute for Lifelong Learning brief on India at http://uil .unesco.org/fileadmin/keydocuments /LifelongLearning/en/UIL_Global_Inventory _of_NQFs_India.pdf.
- 28. Johanson 2009.
- 29. Johanson 2009.
- For more information, see the website of Plan Generación de Empleo at http://www .plandeempleo.bo/.
- 31. The SENAI was followed by four other sector-specific training institutions for commerce (Serviço Nacional de Aprendizagem Comercial, SENAC), rural areas (Serviço Nacional de Aprendizagem Rural, SENAR), small enterprises (Serviço Brasileiro de Apoio às Micro e Pequenas Empresas, SEBRAE) and transport (Serviço Nacional de Aprendizagem do Transporte, SENAT). All of these institutions operate under the same basic structure and legal framework.
- For more information on the Fonds de Développement de la Formation Professionnelle, see the website at http:// www.fdfp.ci/fag.
- 33. Lao PDR's national training fund was established by Decree No. 036/PM of the Ministry of Labour and Social Welfare dated January 22, 2010. The fund is meant to build and develop labor skills at the national and provincial levels by creating opportunities for citizens to receive training and skills development at training centers, schools and colleges. The fund also facilitates academic scholarships, grants and short-term loans.

DOING BUSINESS 2019



References

- Abeberese, Ama Baafra. 2016. "Electricity Cost and Firm Performance: Evidence from India." Review of Economics and Statistics 99 (5): 839–52.
- Abramovitz, Moses, and Paul David. 1994.
 "Convergence and Deferred Catch-up:
 Productivity Leadership and the Waning
 of American Exceptionalism." Center for
 Economic Policy Research Publication
 No. 401, Stanford University, Stanford.
- Acemoglu, Daron, and Robert Shimer. 2000. "Productivity Gains from Unemployment Insurance." European Economic Review (44): 1195–1224.
- Aghion, Philippe, Thibault Fally and Stefano Scarpetta. 2007. "Credit Constraints as a Barrier to the Entry and Post-Entry Growth of Firms." *Economic Policy* 22 (52): 731-79.
- Agyeman, Stephen, Herbert Abeka and Sampson Assiamah. 2016.

 "Re-engineering the Building Permits Acquisition Processing to Control the Development of Unauthorized Structures in Ghanaian Communities."

 China-USA Business Review 15 (4): 170–81.
- Ahsan, Reshad N. 2013. "Input Tariffs, Speed of Contract Enforcement, and the Productivity of Firms in India." *Journal of International Economics* 90 (1): 181–92.
- Akerlof, George. 1970. "The Market for 'Lemons': Quality Uncertainty and the Market Mechanism." *The Quarterly Journal of Economics* 84 (3): 488–500.
- Alderman, Harold, and Ruslan Yemtsov. 2013. "How Can Safety Nets Contribute

- to Economic Growth?" Policy Research Working Paper 6437, World Bank, Washington, DC.
- Amin, Mohammad. 2007. "Labor Regulation and Employment in India's Retail Stores." Policy Research Working Paper 4314, World Bank, Washington, DC.
- Amiti, Mary, and Amit K. Khandelwal. 2011. "Import Competition and Quality Upgrading." *Review of Statistics and Economics* 95 (2): 476–90.
- Andersen, Thomas Barnebeck, and Carl-Johan Dalgaard. 2013. "Power Outages and Economic Growth in Africa." *Energy Economics* 38 (C): 19–23.
- Aragón, Fernando M. 2015. "Do Better Property Rights Improve Local Income? Evidence from First Nations' Treaties." Journal of Development Economics (116): 43–56.
- Arvis, Jean-François, Robin Carruthers, Graham Smith and Christopher Willoughby. 2011. "Connecting Landlocked Developing Countries to Markets: Trade Corridors in the 21st Century." Directions in Development, World Bank, Washington, DC.
- Asafu-Adjaye, John. 2000. "The Relationship between Energy Consumption, Energy Prices and Economic Growth: Time Series Evidence from Asian Developing Countries." *Energy Economics* 22 (6): 615–25.
- Baye, Michael R., and Joshua D. Wright. 2011. "Is Antitrust Too Complicated for Generalist Judges? The Impact of Economic Complexity and Judicial



- Training on Appeals." *Journal of Law and Economics* 54 (1): 1–24.
- Beck, Thorsten, Chen Lin and Yue Ma. 2014. "Why Do Firms Evade Taxes? The Role of Information Sharing and Financial Sector Outreach." *Journal of Finance* (69): 763–817
- Becker, Bo, and Jens Josephson. 2016.

 "Insolvency Resolution and the Missing
 High-Yield Bond Markets." The Review of
 Financial Studies 29 (10): 2814–49.
- Bedner, Adriaan. 2008. "Rebuilding the Judiciary in Indonesia: The Special Courts Strategy." *Yuridika* 23 (3): 248–49.
- Belitski, Maksim, Farzana Chowdhury and Sameeksha Desai. 2016. "Taxes, Corruption and Entry." *Small Business Economics* 47 (1): 201-16.
- Berkowitz, Daniel, Chen Lin and Yue Ma. 2015. "Do Property Rights Matter? Evidence from a Property Law Enactment." *Journal of Financial Economics* 116 (3): 583–93.
- Besley, Timothy, and Robin Burgess. 2004. "Can Labor Regulation Hinder Economic Performance? Evidence from India." *The Quarterly Journal of Economics* 119 (1): 91–134.
- Betcherman, Gordon. 2015. "Labor Market Regulations: What Do We Know About Their Impacts in Developing Countries?" World Bank Research Observer 30: 124–53.
- Botero, Juan Carlos, Simeon Djankov, Rafael La Porta, Florencio López-de-Silanes and Andrei Shleifer. 2004. "The Regulation of Labor." *Quarterly Journal of Economics* 119 (4): 1339–82.
- Branstetter, Lee G., Francisco Lima, Lowell J. Taylor and Ana Venâncio. 2014. "Do Entry Regulations Deter Entrepreneurship and Job Creation? Evidence from Recent Reforms in Portugal." *Economic Journal* 124 (577): 805–32. doi:10.1111//ecoj.12044.
- Broude, Richard F., Judith K. Fitzgerald,
 Peter Kelly, Bernard Piot, Heinz
 Vallender, Louis B. Buchman, HansGerd H. Jauch, Francis Sowman and
 John White. 2002. "The Judge's Role
 in Insolvency Proceedings: The View
 from the Bench; the View from the
 Bar." Panel discussion at "Insolvency
 Y2K2: Boom or Bust?" conference in

- Dublin, Ireland. Published in American Bankruptcy Institute Law Review 10 (2): 511-65
- Bruhn, Miriam. 2011. "License to Sell: The Effect of Business Registration Reform on Entrepreneurial Activity in Mexico." Review of Economics and Statistics 93 (1): 382–86.
- ——. 2013. "A Tale of Two Species: Revisiting the Effect of Registration Reform on Informal Business Owners in Mexico." *Journal of Development Economics* 103: 275–83.
- Cahuc, Pierre, Olivier Charlot and Franck Malherbet. 2016. "Explaining the Spread of Temporary Jobs and its Impact on Labor Turnover." *International Economic* Review 57 (2): 533–72.
- Calomiris, Charles, Mauricio Larrain, José Liberti and Jason Sturgess. 2017. "How Collateral Laws Shape Lending and Sectoral Activity." *Journal of Financial Economics* 123 (1): 163–88.
- Campbell, Richard. 2018. "Fires in Industrial and Manufacturing Properties." National Fire Protection Association. Available at https://www.nfpa.org/-/media/Files/News-and-Research/Fire-statistics/Occupancies/osIndustrial.pdf.
- Carluccio, Juan. 2015. "The Impact of Worker Bargaining Power on the Organization of Global Firms." *Journal of International Economics* 96 (1): 162–81.
- Chaurey, Ritam. 2015. "Labor Regulations and Contract Labor Use: Evidence from Indian Firms." *Journal of Development Economics* 114 (C): 224–32.
- Chemin, Matthieu. 2009. "The Impact of the Judiciary on Entrepreneurship: Evaluation of Pakistan's 'Access to Justice Programme." *Journal of Public Economics* 93 (1–2): 114–25.
- Christiansen, Lone, Martin Schindler and Thierry Tressel. 2013. "Growth and Structural Reforms: A New Assessment." Journal of International Economics 89 (2): 347-56
- Cirera, Xavier, Roberto N. Fattal Jaef and Hibret B. Maemir. 2017. "Taxing the Good? Distortions, Misallocation, and Productivity in Sub-Saharan Africa." Policy Research Working Paper 7949, World Bank, Washington, DC.

- Corcoran, Adrian, and Robert Gillanders. 2015. "Foreign Direct Investment and the Ease of Doing Business." *Review of World Economics* 151 (1): 103–26.
- Cox, Marcus, Emele Duituturaga and Nur Sholikin. 2012. "Indonesia Case Study: Evaluation of Australian Law and Justice Assistance." Office of Development Effectiveness, Government of Australia. Available at www.ode.ausaid.gov.au.
- Cravo, Tulio A., and Caio Piza. 2016. "The Impact of Business Support Services for Small and Medium Enterprises on Firm Performance in Low- and Middle-Income Countries: A Meta-Analysis." Policy Research Working Paper 7664, World Bank, Washington, DC.
- Dabla-Norris, Era, Mark Gradstein and Gabriela Inchauste. 2008. "What Causes Firms to Hide Output? The Determinants of Informality." *Journal of Development Economics* 85 (1-2): 1-27.
- Dabla-Norris, Era, Florian Misch, Duncan Cleary and Munawer Khwaja. 2017. "Tax Administration and Firm Performance: New Data and Evidence for Emerging Market and Developing Economies." IMF Working Paper 17/95, International Monetary Fund, Washington, DC.
- Dam, Kenneth W. 2006. "The Judiciary and Economic Development." John M. Olin Law and Economics Working Paper 287 (Second Series), University of Chicago Law School, Chicago.
- Dana, Leo Paul. 2001. "The Education and Training of Entrepreneurs in Asia." Education and Training 43 (8/9): 405-16.
- De Varo, Jed, Nan Maxwell and Hokada Morita. 2017. "Training and Intrinsic Motivation in Non-Profit and For-Profit Organizations." *Journal of Economic Behavior & Organization* 139 (C): 196–213.
- De Wulf, Luc, and José B. Sokol, eds. 2005. Customs Modernization Handbook. Washington, DC: World Bank.
- Demenet, Axel, Mireille Razafindrakoto and François Roubaud. 2016. "Do Informal Businesses Gain from Registration and How? Panel Data Evidence from Vietnam." World Development 84 (August): 326-41.
- Di Maggio, Marco, and Amir Kermani. 2016. "The Importance of Unemployment

- Insurance as an Automatic Stabilizer."

 NBER Working Paper 22625, National
 Bureau of Economic Research,
 Cambridge, MA.
- Djankov, Simeon. 2016. "The Doing Business Project: How It Started: Correspondence." Journal of Economic Perspectives 30 (1): 247–48.
- Djankov, Simeon, Caroline Freund and Cong S. Pham. 2010. "Trading on Time." Review of Economics and Statistics 92 (1): 166-73.
- Djankov, Simeon, Tim Ganser, Caralee McLiesh, Rita Ramalho and Andrei Shleifer. 2010. "The Effect of Corporate Taxes on Investment and Entrepreneurship." American Economic Journal: Macroeconomics 2 (3): 31–64.
- Djankov, Simeon, Dorina Georgieva and Rita Ramalho. 2018. "Business Regulations and Poverty." *Economics Letters* 165 (April): 82–87.
- Djankov, Simeon, Oliver Hart, Caralee McLiesh and Andrei Shleifer. 2008. "Debt Enforcement around the World." *Journal of Political Economy* 116 (6): 1105–49.
- Djankov, Simeon, Rafael La Porta, Florencio López-de-Silanes and Andrei Shleifer. 2002. "The Regulation of Entry." *Quarterly Journal of Economics* 117 (1): 1–37.
- ——. 2008. "The Law and Economics of Self-Dealing." *Journal of Financial Economics* 88 (3): 430–65.
- Djankov, Simeon, Rafael La Porta, Caralee McLiesh and Andrei Shleifer. 2003. "Courts." Quarterly Journal of Economics 118 (2): 453-517.
- Djankov, Simeon, Darshini Manraj, Caralee McLiesh and Rita Ramalho. 2005. "Doing Business Indicators: Why Aggregate, and How to Do It." World Bank, Washington, DC.
- Djankov, Simeon, Caralee McLiesh and Andrei Shleifer. 2007. "Private Credit in 129 Countries." *Journal of Financial Economics* 84 (2): 299–329.
- Djankov, Simeon, and Rita Ramalho. 2009. "Employment Laws in Developing Countries." *Journal of Comparative Economics* 37 (1): 3–13.
- Doe, Frederick, and Emmanuel Selase
 Asamoah. 2014. "The Effect of Electric
 Power Fluctuations on the Profitability

- and Competitiveness of SMEs: A Study of SMEs within the Accra Business District of Ghana." *Journal of Competitiveness* 6 (3): 32–48. http://dx.doi.org/10.7441/joc.2014.03.03.
- Dubai, Dubai Courts. 2008. Annual Report
 Dubai Courts. Available at http://www
 .dubaicourts.gov.ae/portal/page
 /portal/courts_portal/files/pdf
 /DC_ANNUAL_REPORT_2008_EN.PDF.
- ——. 2016. Annual Report Dubai Courts. Available at http://www.dubaicourts.gov .ae/jimage/files/annual_report_2016 _EN_01.pdf.
- ——. 2017. Annual Report Dubai Courts. Available at http://www.dubaicourts.gov .ae/jimage/files/annual_report_2017 _EN_3.pdf.
- Durnev, Art, Vihang Errunza and Alexander Molchanov. 2009. "Property Rights Protection, Corporate Transparency, and Growth." *Journal of International Business Studies* 40 (9): 1533–62.
- Elnaga, Amir, and Amen Imran. 2013.

 "The Effect of Training on Employee
 Performance." European Journal of Business
 and Management 5 (4) 137–47.
- Esposito, Gianluca, Sergi Lanau and Sebastiaan Pompe. 2014. "Judicial System Reform in Italy–A Key to Growth." IMF Working Paper 14/32, International Monetary Fund, Washington, DC.
- European Commission. 2017.

 "Competitiveness in Low-Income and Low-Growth Regions: The Lagging Regions Report." European Commission Staff Working Document, European Commission, Brussels.
- European Judicial Training Network. 2016.

 "Judicial Training Principles." Available at http://www.ejtn.eu/PageFiles/15756

 /Judicial%20Training%20Principles

 _EN.pdf.
- European Parliament. 2016. "The Cost of Non-Europe in the Area of Organized Crime and Corruption—Annex I—Corruption." European Parliamentary Research Service, PE 579.319, European Union, Brussels. Available at http://www.europarl.europa.eu/RegData/etudes/STUD/2016/579319
 /EPRS_STU(2016)579319_EN.pdf.

- ——. 2017. "The Training of Judges and Legal Practitioners—Ensuring the Full Application of EU Law." Available at http://www.europarl.europa.eu /RegData/etudes/IDAN/2017/583134 /IPOL_IDA(2017)583134_EN.pdf.
- FAO (Food and Agriculture Organization of the United Nations). 2017. *Improving ways* to record tenure rights. Rome: FAO.
- Farole, Thomas, Issam Hallak, Peter Harasztosi and Shawn Tan. 2017. "Business Environment and Firm Performance in European Lagging Regions." Policy Research Working Paper 8281, World Bank, Washington, DC.
- Fire Protection Association of South Africa. 2015. "South Africa Fire Loss Statistics 2015." Available at http://www.fpasa.co.za/images/FireStats//JUNE-2017 -STATS-FOR-LIBRARY.pdf.
- Fourie, Clarissa. 1998. "The Role of Local Land Administrators: An African Perspective." *Land Use Policy* 15 (1): 55–66.
- Freund, Caroline, and Bineswaree Bolaky. 2008. "Trade, Regulations, and Income." Journal of Development Economics 87: 309–21.
- Freund, Caroline, and Nadia Rocha. 2011.

 "What Constrains Africa's Exports?"

 The World Bank Economic Review 25 (3):
 361–86.
- Geginat, Carolin, and Rita Ramalho. 2015. "Electricity Connections and Firm Performance in 183 Countries." Global Indicators Group, World Bank Group, Washington, DC. Available at http://www.doingbusiness.org /-/media/GIAWB/Doing%20Business /Documents/Special-Reports/DB15 -Electricity-Connections-and-Firm -Performance.pdf.
- Giné, Xavier, and Inessa Love. 2010.

 "Do Reorganization Costs Matter for
 Efficiency? Evidence from a Bankruptcy
 Reform in Colombia." The Journal of Law &
 Economics 53 (4): 833–64.
- Guner, Nezih, Gustavo Ventura and Yi Xu. 2008. "Macroeconomic Implications of Size-Dependent Policies." *Review of Economic Dynamics* 11: 721–44.
- Gutiérrez, Maria. 2003. "An Economic Analysis of Corporate Directors' Fiduciary

- Duties." *The RAND Journal of Economics* 34 (3): 516–35.
- Hadfield, Gillian K. 2008. "The Levers of Legal Design: Institutional Determinants of the Quality of Law." *Journal of Comparative Economics* 36 (2008): 43–73.
- Hallward-Driemeier, Mary, and Lant Pritchett. 2015. "How Business Is Done in the Developing World: Deals versus Rules." *Journal of Economic Perspectives* 29 (3): 121–40.
- Hampson, Ian. 2002. "Training Reform: Back to Square One?" Economic & Labour Relations Review 13 (1): 149–74.
- Heckman, James, and Carmen Pagés. 2003.

 "Law and Employment: Lessons from
 Latin America and the Caribbean." NBER
 Working Paper 10129, National Bureau of
 Economic Research. Cambridge, MA.
- Herrendorf, Berthold, and Arilton Teixeira. 2011. "Barriers to Entry and Development." *International Economic Review* 52 (2): 573-602.
- HRRC (Human Rights Resource Center).
 2014. "Judicial Training in ASEAN: A
 Comparative Overview of Systems and
 Programs." Available at http://hrrca.org
 /wp-content/uploads/2015/05/Judicial
 -Training-in-ASEAN.pdf.
- Hsieh, Chang-Tai, and Peter J. Klenow. 2009. "Misallocation and Manufacturing TFP in China and India." *Quarterly Journal of Economics* 124 (4): 1403–48.
- Ichino, Andrea, Michele Polo and Enrico Rettore. 2003. "Are Judges Biased by Labor Market Conditions?" European Economic Review 47 (5): 913-44.
- Indonesia, Supreme Court. 2008. Annual Report: 119. Jakarta: The Republic of Indonesia Supreme Court.
- ——. 2011. *Annual Report: 109*. Jakarta: The Republic of Indonesia Supreme Court.
- ——. 2012. Annual Report: 276-283. Jakarta: The Republic of Indonesia Supreme Court.
- IOJT (International Organization for Judicial Training). 2017. "Declaration of Judicial Training Principles." Available at http://www.iojt.org/~/media/Microsites/Files/IOJT/Microsite/2017-Principles.ashx.
- Iverson, Benjamin, Joshua Madsen, Wei Wang and Qiping Xu. 2018. "Practice Makes Perfect: Judge Experience and

- Bankruptcy Outcomes." Available at https://ssrn.com/abstract=3084318.
- Johanson, Richard. 2009. "A Review of National Training Funds." Social Protection Working Paper 922, World Bank, Washington, DC.
- Josias, Ronald. 2014. "Building Quality Infrastructure in Africa. Overview of Accreditation & Pan-African Quality Infrastructure." African Accreditation Cooperation. Available at https://www.wto.org/english/tratop_e/tbt_e/session_4nov/4_south_africa.pdf.
- Jimenez, Raul. 2017. "Development Effects of Rural Electrification." Policy Brief IDB-PB-261, Infrastructure and Energy Division, Inter-American Development Bank, Washington, DC.
- Kapp, William. 1950. *The Social Costs of Private Enterprise*. Cambridge, MA: Harvard University Press.
- Kawaguchi, Daiji, and Tetsushi Murao. 2014. "Labor-Market Institutions and Long-Term Effects of Youth Unemployment." Journal of Money Credit and Banking 46 (S2): 95-116.
- Klapper, Leora, Luc Laeven and Raghuram Rajan. 2006. "Entry Regulation as a Barrier to Entrepreneurship." *Journal of Financial Economics* 82 (3): 591–629.
- Kroll, Alexander, and Donald P. Moynihan. 2015. "Does Training Matter? Evidence from Performance Management Reforms." Public Administration Review 75 (3): 341–503.
- Kuddo, Arvo, David Robalino and Michael Weber. 2015. "Balancing Regulations to Promote Jobs: From Employment Contracts to Unemployment Benefits." World Bank, Washington, DC.
- Laeven, Luc, and Christopher Woodruff. 2007. "The Quality of the Legal System, Firm Ownership, and Firm Size." Review of Economics and Statistics 89 (4): 601-14.
- La Porta, Rafael, and Andrei Shleifer. 2008.

 "The Unofficial Economy and Economic
 Development." Tuck School of Business
 Working Paper 2009-57, Dartmouth
 College, Hanover, NH. Available at Social
 Science Research Network (SSRN).
 http://ssrn.com/abstract=1304760.

- Lawless, Martina. 2013. "Do Complicated Tax Systems Prevent Foreign Direct Investment?" *Economica* 80 (317): 1–22.
- Loayza, Norman V., Ana Maria Oviedo and Luis Servén. 2005. "The Impact of Regulation on Growth and Informality: Cross-Country Evidence." Policy Research Working Paper 3623, World Bank, Washington, DC.
- Lorizio, Marilene, and Antonia Rosa Gurrieri. 2014. "Efficiency of Justice and Economic Systems." *Procedia Economics and Finance* 17: 104-12.
- Love, Inessa, María Soledad Martínez Pería and Sandeep Singh. 2016. "Collateral Registries for Movable Assets: Does Their Introduction Spur Firms' Access to Bank Finance?" Journal of Financial Services Research 49 (1): 1–37.
- Macchiavello, Rocco. 2008. "Public Sector Motivation and Development Failures." Journal of Development Economics 86 (1): 201-13.
- Magnuson, Eric J., Steven M. Puiszis, Lisa M. Agrimonti and Nicole S. Frank. 2014. "The Economics of Justice." Available at https://www.americanbar.org/content/dam/aba/administrative/tips/14_economics_of_justice.authcheckdam.pdf.
- Martincus, Christian Volpe, Jeronimo Carballo and Alejandro Graziano. 2015. "Customs." *Journal of International Economics* 96 (2015): 119–37.
- McKinnon, Alan, Christoph Flöthmann, Kai Hoberg and Christina Busch. 2017. Logistics Competencies, Skills, and Training: A Global Overview. Washington, DC: World Bank.
- McLinden, Gerard, Enrique Fanta, David Widdowson and Tom Doyle, eds. 2011. Border Management Modernization. Washington, DC: World Bank.
- Men Yon, Kwan, and Simon Hearn. 2016.

 "Laying the Foundations of Good
 Governance in Indonesia's Judiciary: A
 Case Study as Part of an Evaluation of the
 Australia Indonesia Partnership for Justice."
 Overseas Development Institute, London.
- Mitman, Kurt. 2016. "Macroeconomic Effects of Bankruptcy and Foreclosure Policies." *American Economic Review* 106 (8): 2219–55.

- Mitton, Todd. 2016. "The Wealth of Subnations: Geography, Institutions, and Within-Country Development." *Journal* of Development Economics 118 (January): 88–111
- Moïsé, Evdokia. 2013. "The Costs and Challenges Implementing Trade Facilitation Measures." OECD Trade Policy Paper 157, OECD, Paris.
- Monteiro, Joana, and Juliano Assunção. 2012. "Coming Out of the Shadows? Estimating the Impact of Bureaucracy Simplification and Tax Cut on Formality in Brazilian Microenterprises." Journal of Development Economics 99: 105–15.
- Montenegro, Claudio, and Carmen Pagés. 2003. "Who Benefits from Labor Market Regulations?" Policy Research Working Paper 3143, World Bank, Washington DC.
- ——. 2007. "Job Security and the Age-Composition of Employment: Evidence from Chile." Estudios de Economía (34): 109–39.
- Munemo, Jonathan. 2014. "Business Start-Up Regulations and the Complementarity Between Foreign and Domestic Investment." Review of World Economics 150 (4): 745–61.
- Mutai, Kiprotich W., Osumba Ogeta, Chris Wosyanju and Joaz K. Korir. 2007.

 "Electrical Safety Management in the Kenya Informal Sector: A Case of Eldoret Jua Kali Sector." Agricultural Engineering International: the CIGR E-journal 7 (IX). Available at http://www.cigrjournal.org/index.php/Ejounral/article/download/962/956.
- Nees, Anne Tucker. 2007. "Making a Case for Business Courts: A Survey of and Proposed Framework to Evaluate Business Courts." *Georgia State University* Law Review 24 (2): 477–532.
- Neira, Julian. 2017. "Bankruptcy and Cross-Country Differences in Productivity." Journal of Economic Behavior and Organization (2017). Available at http://dx.doi.org/10.1016/j.jebo.2017.07.011.
- Norbäck, Pehr-Johan, Lars Persson and Robin Douhan. 2014. "Entrepreneurship Policy and Globalization." *Journal of Development Economics* 110: 22–38.
- OECD (Organisation for Economic Co-operation and Development). 2013.

- OECD Employment Outlook 2013. Paris, France: OECD.
- ——. 2014. OECD Employment Outlook 2014. Paris, France: OECD.
- Okafor, Harrison. 2012. "Testing the Relationship between Energy Consumption and Economic Growth: Evidence from Nigeria and South Africa." *Journal of Economics and Sustainable Development* 3 (11). Available at http://www.iiste.org/Journals/index.php/JEDS/article/viewFile/3082/3123.
- Palumbo, Giuliana, Giulia Giupponi, Luca Nunziata and Juan Mora-Sanguinetti. 2013. "Judicial Performance and Its Determinants: A Cross-Country Perspective." OECD Economic Policy Paper 5/2013, OECD, Paris. Available at http://www.oecd .org/eco/growth/FINAL%20Civil %20Justice%20Policy%20Paper.pdf.
- Paunov, Caroline. 2016. "Corruption's Asymmetric Impacts on Firm Innovation." Journal of Development Economics 118 (January): 216–31.
- Peng, Mike, and Anne S. York. 2001.

 "Behind Intermediary Performance in Export Trade: Transactions, Agents and Resources." *Journal of International Business Studies* 32 (2): 327-46.
- Portugal-Perez, Alberto, and John S. Wilson. 2011. "Export Performance and Trade Facilitation Reform: Hard and Soft Infrastructure." World Development 40 (7): 1295–1307.
- Rachlinski, Jeffrey J., Chris Guthrie and Andrew J. Wistrich. 2006. "Inside the Bankruptcy Judge's Mind." *Boston University Law Review* 86 (5): 1227–65.
- Rangel, Estellito Junior, Alan Rômulo S.
 Queiroz and Maurício F. de Oliveira.
 2015. "The Importance of Inspections on Electrical Installations in Hazardous Locations." IEEE Transactions on Industry Applications 2015 (1):1–1. Available at https://www.researchgate.net/publication/282546809_The_Importance_of_Inspections_on_Electrical_Installations_in_Hazardous_Locations.
- Rud, Juan Pablo. 2012. "Electricity Provision and Industrial Development: Evidence from India." *Journal of Development Economics* 97 (2): 352–67. Available at

- https://econpapers.repec.org/article /eeedeveco/v_3a97_3ay_3a2012 _3ai_3a2_3ap_3a352-367.htm.
- Scarpetta, Stefano, Philip Hemmings,
 Thierry Tressel and Jaejoon Woo. 2002.
 "The Role of Policy and Institutions
 for Productivity and Firm Dynamics.
 Evidence from Micro and Industry Data."
 OECD Economics Department Working
 Paper 329, OECD, Paris.
- Schneider, Friedrich. 2005. "The Informal Sector in 145 Countries." Department of Economics, University Linz, Austria.
- Scott, Andrew, Emily Darko, Alberto Lemma and Juan-Pablo Rud. 2014. "How Does Electricity Insecurity Affect Businesses in Low and Middle-Income Countries?" ODI Briefing 1, Overseas Development Institute, London.
- Tomasic, Roman. 2013. *Insolvency Law in East Asia*. Burlington: Ashgate.
- Trebilcock, Michael, and Jing Leng. 2006.

 "The Role of Formal Contract Law and Enforcement in Economic Development."

 Virginia Law Review 92 (7): 1517–80.
- Ulku, Hulya, and Silva Muzi. 2015. "Labor Market Regulations and Outcomes in Sweden: A Comparative Analysis of Recent Trends." Policy Research Working Paper 7229, World Bank, Washington, DC.
- UNCITRAL (United Nations Commission on International Trade Law). 2001. Yearbook 32. Report on UNCITRAL-INSOL-IBA Global Insolvency Colloquium. New York and Vienna: UNCITRAL.
- ——. 2004. Legislative Guide on Insolvency Law. New York: United Nations.
- UNECE (United Nations Economic Commission for Europe). 1996. Land Administration Guidelines with Special Reference to Countries in Transition. New York and Geneva: UNECE.
- Urciuoli, Luca. 2016. "Port Security Training and Education in Europe—A Framework and a Roadmap to Harmonization."

 Maritime Policy & Management (January) 580–96.
- Uzzaman, Almas, and Mohammed Abu Yusuf. 2011. "The Role of Customs and other Agencies in Trade Facilitation in Bangladesh: Hindrances and Ways Forward." World Customs Journal 5 (1): 29–42

- Valerio, Alexandria, Brent Parton and Alicia Robb. 2014. "Entrepreneurship Education and Training Programs around the World: Dimensions for Success." Directions in Development, World Bank, Washington, DC.
- Visaria, Sujata. 2009. "Legal Reform and Loan Repayment: The Microeconomic Impact of Debt Recovery Tribunals in India." *American Economic Journal: Applied Economics* 1 (3): 59–81.
- Volpe Martincus, Christian, and Jerónimo Carballo. 2010. "Entering New Country and Product Markets: Does Export Promotion Help?" Review of World Economics 146 (3): 437–67.
- Volpe Martincus, Christian, Jerónimo Carballo and Alejandro Graziano. 2015. "Customs." *Journal of International Economics* 96 (1): 119–37.
- Williamson, Ian. 2000. "Best Practices for Land Administration Systems in Developing Countries." Paper presented at the International Conference on Land Policy Reform, Jakarta, Indonesia, July 25–27.
- Winters, L. Alan. 2004. "Trade Liberalisation and Economic Performance: An Overview." *The Economic Journal* (114): F4–21.
- World Bank. 2011. Principles for Effective
 Insolvency and Creditor/Debtor Regimes.
 Revised. Washington, DC: World Bank.
 Available at http://siteresources
 .worldbank.org/EXTGILD
 /Resources/5807554-1357753926066
 /ICRPrinciples-Jan2011[FINAL].pdf.
- ——. 2012. World Development Report 2013: Jobs. Washington, DC: World Bank.
- ——. 2018. World Development Report 2019: The Changing Nature of Work. Washington, DC: World Bank.
- WCO (World Customs Organization). 2008. "Customs in the 21st Century: Enhancing Growth and Development through Trade Facilitation and Border Security." Annex II to Doc. SC0090E1a, p. II/8. Available at http://www.wcoomd.org/-/media/wco/public/global/pdf/topics/key-issues/customs-in-the-21st-century/annexes/annex_ii_en.pdf?la=en.
- Wren-Lewis, Liam. 2014. "Utility Regulation in Africa: How Relevant is the British

- Model?" *Utilities Policy* 31 (C): 203–05. Available at https://ideas.repec.org/a/eee/juipol/v31y2014icp203-205.html.
- WTO (World Trade Organization). 2016. "WCO Study Report on Customs Brokers." World Customs Organization, Brussels.
- ——. 2015. World Trade Report 2015. Geneva: WTO.

DOING BUSINESS 2019



Data Notes

The indicators presented and analyzed in *Doing Business* measure business regulation, the quality and strength of legal frameworks, the protection of property rights—and their effect on businesses, especially small and medium-size domestic firms. First, the indicators document the complexity of regulation, such as the number of procedures to start a business or to register a transfer of commercial property. Second, they gauge the time and cost to achieve a regulatory goal or comply with regulation, such as the time and cost to enforce a contract, go through bankruptcy or trade across borders. Third, they measure the extent of legal protections of property, for example, the protections of minority investors against looting by company directors or the range of assets that can be used as collateral according to secured transactions laws. Fourth, a set of indicators documents the tax burden on businesses. Finally, a set of data covers different aspects of employment regulation. The 11 sets of indicators measured in Doing Business were added over time, and the sample of economies and cities expanded (table 8.1).

METHODOLOGY

The *Doing Business* data are collected in a standardized way. To start, the *Doing Business* team, together with expert advisers, designs a questionnaire. The questionnaire uses a simple business case to ensure comparability across economies and over time—with assumptions about the legal form of the business, its size, its location and the nature of its operations.

Questionnaires are administered to more than 13,800 local experts, including lawyers, business consultants, accountants, freight forwarders, government officials and other professionals routinely administering or advising on legal and regulatory requirements (table 8.2). These experts have several rounds of interaction with the *Doing Business* team, involving conference calls, written correspondence and visits by the team. For *Doing Business 2019* team members visited 28 economies to verify data and recruit respondents. The data from questionnaires are subjected to numerous rounds of verification, leading to revisions or expansions of the information collected.

The *Doing Business* methodology offers several advantages. It is transparent, using factual information about what laws and regulations say and allowing multiple interactions with local respondents to clarify potential misinterpretations of questions. Having representative samples of respondents is not an issue;



TABLE 8.1 Topics and economies covered by each <i>Doing Business</i> report																
Торіс	DB 2004	DB 2005	DB 2006	DB 2007	DB 2008	DB 2009	DB 2010	DB 2011	DB 2012	DB 2013	DB 2014	DB 2015	DB 2016	DB 2017	DB 2018	DB 2019
Getting electricity																
Dealing with construction permits																
Trading across borders																
Paying taxes																
Protecting minority investors																
Registering property																
Getting credit																
Resolving insolvency																
Enforcing contracts																
Labor market regulation																
Starting a business																
Number of economies	133	145	155	175	178	181	183	183	183	185	189	189	189	190	190	190

Note: Data for the economies added to the sample each year are back-calculated to the previous year. The exceptions are Kosovo and Montenegro, which were added to the sample after they became members of the World Bank Group. Eleven cities (though no additional economies) were added to the sample starting in Doing Business 2015. The data for paying taxes in Doing Business 2019 refer to January-December 2017. The data for all other sets of indicators are for May 2018.

Doing Business is not a statistical survey, and the texts of the relevant laws and regulations are collected and answers checked for accuracy. The methodology is easily replicable, so data can be

TABLE 8.2

Total

collected in a large sample of economies. Because standard assumptions are used in the data collection, comparisons and benchmarks are valid across economies. Finally, the data not only highlight the

33

51

extent of specific regulatory obstacles to business but also identify their source and point to what might be reformed. *Doing Business 2019* has no major methodological change at the indicators level.

		Economies with given number of respondents (%)				
Indicator set	Respondents	1–2	3–5	5+		
Starting a business	2,364	10	23	67		
Dealing with construction permits	1,320	18	37	45		
Getting electricity	1,283	23	39	38		
Registering property	1,484	15	37	48		
Getting credit	1,817	8	27	65		
Protecting minority investors	1,428	24	32	44		
Paying taxes	1,754	9	23	68		
Trading across borders	1,616	13	36	51		
Enforcing contracts	1,624	14	36	50		
Resolving insolvency	1,364	21	32	47		
Labor market regulation	1,205	17	41	42		

17,259

How many experts does Doing Business consult?

Note: The total number of respondents includes experts contributing to multiple indicator sets.

LIMITS TO WHAT IS MEASURED

The *Doing Business* methodology has five limitations that should be considered when interpreting the data. First, for most economies the collected data refer to businesses in the largest business city (which in some economies differs from the capital) and may not be representative of regulation in other parts of the economy. (The exceptions are 11 economies which had a population of more than 100 million in 2013, where *Doing Business* now also collects data for the second largest business city.)¹ To address this limitation, subnational *Doing Business* indicators were created (box 8.1).

BOX 8.1 Comparing business regulation and learning from good practices at the local level: subnational Doing Business studies

Improving the business regulatory environment by learning from international good practices can propel economies to improve. However, learning from good practices across different locations within the same economy can be an even more powerful motivator. Subnational *Doing Business* studies expand *Doing Business* indicators beyond an economy's largest business city as measured by the annual report. These studies, which are demand driven and conducted at the request of governments, capture differences in regulations or enforcement at the local level, allowing policy makers to effectively target bottlenecks and improve the business environment across their economy.

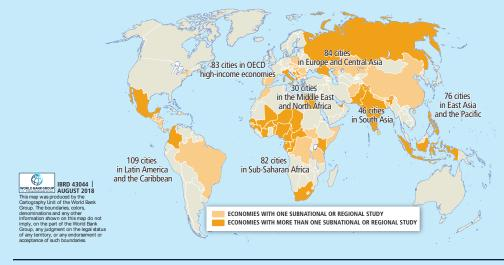
Data produced by subnational *Doing Business* studies are comparable across locations within an economy and internationally. Policy makers can benchmark their results both locally and globally and see how their overall performance in *Doing Business* would improve if the largest business city were to adopt all the good practices documented within their borders. Subnational studies can prompt discussions of regulatory reform across different levels of government, providing opportunities for local governments and agencies to learn from one another, resulting in local ownership and capacity building.

There can be substantial variations in regulation or in the implementation of national laws across locations within an economy. A subnational *Doing Business* study completed in 2017 benchmarking Colombia's 32 departments showed that entrepreneurs face different realities depending on their geographic location. For starting a business, for example, one-third of Colombia's cities performed similarly to Austria, Germany and Poland—all OECD high-income economies. However, the number of procedures required in the city of Inírida (16) is exceeded by only two of the 10 worst-ranked economies globally (namely República Bolivariana de Venezuela and Equatorial Guinea, with 20 and 16 procedures, respectively).

What is the main lesson? Cooperation between entities facilitates reform. In Colombia, this collaboration took the form of agreements between departmental and municipal governments and Chambers of Commerce to facilitate payment of registration fees and coordinate inspections—and between municipal governments and *Curadores Urbanos* (private professionals responsible for the administration of building permits) to accelerate the approval of construction permits. Studying good practices in other locations within Colombia (in this case, Manizales) can assist policy makers in replicating them locally.

Since 2005 subnational *Doing Business* studies have covered 510 locations in 75 economies. These locations represent all regions of the world and economies of varying income levels, including fragile and conflict-affected states such as Afghanistan, which completed a subnational *Doing Business* study in 2017 (see map). Eighteen economies—including the Arab Republic of Egypt, Colombia, Mexico, Nigeria, the Philippines, the Russian Federation and South Africa—have undertaken two or more rounds of subnational data collection to measure progress over time. This year subnational studies were completed in four EU member states (25 cities in Croatia, the Czech Republic, Portugal and the Slovak Republic), Nigeria (36 states and the Federal Capital Territory of Abuja) and South Africa (13 locations). Ongoing studies include those in an additional three EU member states (24 cities in Greece, Ireland and Italy), Kazakhstan (16 cities), Mozambique (10 cities) and the United Arab Emirates.

Subnational studies cover a large number of cities across all regions of the world



Source: Subnational Doing Business database.

Note: Subnational reports are available on the Doing Business website at http://www.doingbusiness.org/en/reports/subnational-reports. For any additional information, please contact the Subnational Doing Business Team at subnational@worldbank.org.

Economy characteristics

Gross national income per capita

Doing Business 2019 reports 2017 income per capita as published in the World Bank's World Development Indicators 2018. Income is calculated using the Atlas method (in current U.S. dollars). For cost indicators expressed as a percentage of income per capita, 2017 gross national income (GNI) per capita in current U.S. dollars is used as the denominator. GNI data based on the Atlas method were not available for Eritrea; Puerto Rico (territory of the United States); San Marino; Somalia; South Sudan; the Syrian Arab Republic; Taiwan, China; República Bolivariana de Venezuela; and the Republic of Yemen. In these cases, GDP or GNP per capita data and growth rates from other sources, such as the International Monetary Fund's World Economic Outlook database and the Economist Intelligence Unit, were used.

Region and income group

Doing Business uses the World Bank regional and income group classifications, available at https://datahelpdesk.worldbank.org /knowledgebase/articles/906519. Regional averages presented in figures and tables in the *Doing Business* report include economies from all income groups (low, lower middle, upper middle and high income), though high-income OECD economies are assigned the "regional" classification OECD high income.

Population

Doing Business 2019 reports midyear 2017 population statistics as published in World Development Indicators 2018.

Second, the data often focus on a specific business form—generally a limited liability company (or its legal equivalent) of a specified size—and may not be representative of the regulation on other businesses (for example, sole proprietorships). Third, transactions described in a standardized case scenario refer to a specific set of issues and may not represent the full set of issues that a business encounters. Fourth, the measures of time involve an element of judgment by the expert respondents. When sources indicate different estimates, the time indicators reported in Doing Business represent the median values of several responses given under the assumptions of the standardized case.

Finally, the methodology assumes that a business has full information on what is required and does not waste time when completing procedures. In practice, completing a procedure may take longer if the business lacks information or is unable to follow up promptly. Alternatively, the business may choose to disregard some burdensome procedures. For both reasons the time delays reported in *Doing Business 2019* would differ from the recollection of entrepreneurs reported

in the World Bank Enterprise Surveys or other firm-level surveys.

DATA CHALLENGES AND REVISIONS

Most laws and regulations underlying the *Doing Business* data are available on the *Doing Business* website at http://www.doingbusiness.org. All the sample questionnaires and the details underlying the indicators are also published on the website. Questions on the methodology and challenges to data can be submitted through email at rru@worldbank.org.

Doing Business publishes 24,120 indicators (120 indicators per economy) each year. To create these indicators, the team measures more than 117,000 data points, each of which is made available on the Doing Business website. Historical data for each indicator and economy are available on the website, beginning with the first year the indicator or economy was included in the report. To provide a comparable time series for research, the data set is back-calculated to adjust for changes in methodology and any revisions in data due to corrections. The website also makes available all original

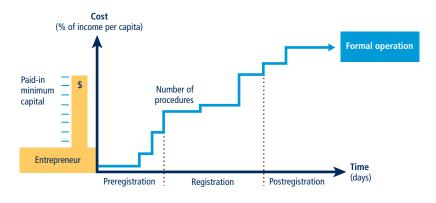
data sets used for background papers. The correction rate between *Doing Business 2018* and *Doing Business 2019* is 5.6%.²

Governments submit queries on the data and provide new information to *Doing Business*. During the *Doing Business* 2019 production cycle the team received 151 such queries from governments. In addition, the team held multiple video conferences with government representatives in 72 economies and in-person meetings with government representatives from 46 economies.

STARTING A BUSINESS

Doing Business records all procedures officially required, or commonly done in practice, for an entrepreneur to start up and formally operate an industrial or commercial business, as well as the time and cost to complete these procedures and the paid-in minimum capital requirement (figure 8.1). These procedures include the processes entrepreneurs undergo when obtaining all necessary approvals, licenses, permits and completing any required notifications, verifications or inscriptions for the

FIGURE 8.1 What are the time, cost, paid-in minimum capital and number of procedures to get a local limited liability company up and running?



company and employees with relevant authorities. The ranking of economies on the ease of starting a business is determined by sorting their scores for starting a business. These scores are the simple average of the scores for each of the component indicators (figure 8.2).

Two types of local limited liability companies are considered under the starting a business methodology. They are identical in all aspects, except that one company is owned by five married women and the other by five married men. The score for each indicator is the average of the scores obtained for each of the component indicators for both of these standardized companies.

After a study of laws, regulations and publicly available information on business entry, a detailed list of procedures is developed, along with the time and cost to comply with each procedure under normal circumstances and the paid-in minimum capital requirement. Subsequently, local incorporation lawyers, notaries and government officials review and verify the data.

Information is also collected on the sequence in which procedures are to be completed and whether procedures may be carried out simultaneously. It is assumed that any required information

is readily available and that the entrepreneur will pay no bribes. If answers by local experts differ, inquiries continue until the data are reconciled.

To make the data comparable across economies, several assumptions about the businesses and the procedures are used.

Assumptions about the business

The business:

- Is a limited liability company (or its legal equivalent). If there is more than one type of limited liability company in the economy, the limited liability form most common among domestic firms is chosen. Information on the most common form is obtained from incorporation lawyers or the statistical office.
- Operates in the economy's largest business city. For 11 economies the data are also collected for the second largest business city (table 8A.1 at the end of the data notes).
- Is 100% domestically owned and has five owners, none of whom is a legal entity.
- Has start-up capital of 10 times income per capita.
- Performs general industrial or commercial activities, such as the production or sale to the public of goods or services. The business does not perform foreign trade activities and does not handle products subject

to a special tax regime, for example, liquor or tobacco. It is not using heavily polluting production processes.

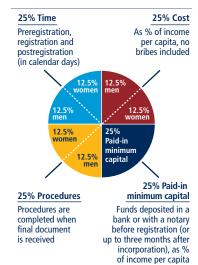
- Leases the commercial plant or offices and is not a proprietor of real estate.
- The amount of the annual lease for the office space is equivalent to one income per capita.
- The size of the entire office space is approximately 929 square meters (10,000 square feet).
- Does not qualify for investment incentives or any special benefits.
- Has at least 10 and up to 50 employees one month after the commencement of operations, all of them domestic nationals.
- Has a turnover of at least 100 times income per capita.
- Has a company deed that is 10 pages long.

The owners:

- Have reached the legal age of majority and are capable of making decisions as an adult. If there is no legal age of majority, they are assumed to be 30 years old.
- Are sane, competent, in good health and have no criminal record.

FIGURE 8.2 Starting a business: getting a local limited liability company up and running

Rankings are based on scores for four indicators



- Are married, the marriage is monogamous and registered with the authorities
- Where the answer differs according to the legal system applicable to the woman or man in question (as may be the case in economies where there is legal plurality), the answer used will be the one that applies to the majority of the population.

Procedures

A procedure is defined as any interaction of the company founders with external parties (for example, government agencies, lawyers, auditors or notaries) or spouses (if legally required). Interactions between company founders or company officers and employees are not counted as procedures. Procedures that must be completed in the same building but in different offices or at different counters are counted as separate procedures. If founders have to visit the same office several times for different sequential procedures, each is counted separately. The founders are assumed to complete procedures themselves, without middlemen, facilitators, accountants or lawyers, unless the use of such a third party is mandated by law or solicited by the majority of entrepreneurs. If the services of professionals are required, procedures conducted by such professionals on behalf of the company are counted as separate procedures. Each electronic procedure is counted as a separate procedure. Approvals from spouses to own a business or leave the home are considered procedures if required by law or if by failing to obtain such approval the spouse will suffer consequences under the law, such as the loss of right to financial maintenance. Obtaining permissions only required by one gender for company registration and operation, or getting additional documents only required by one gender for a national identification card are considered additional procedures. In that case, only procedures required for one spouse but not the other are counted. Both pre- and postincorporation procedures

that are officially required or commonly done in practice for an entrepreneur to formally operate a business are recorded (table 8.3).

Procedures required for official correspondence or transactions with public agencies are also included. For example, if a company seal or stamp is required on official documents, such as tax declarations, obtaining the seal or stamp is counted. Similarly, if a company must open a bank account in order to complete any subsequent procedure—such as registering for value added tax or showing proof of minimum capital deposit—this transaction is included as a procedure. Shortcuts are counted only if they fulfill four criteria: they are legal, they are available to the general public, they are used by the majority of companies, and avoiding them causes delays.

Only procedures required for all businesses are included. Industry-specific procedures are excluded. For example, procedures to comply with environmental regulations are included only when they apply to all businesses conducting general commercial or industrial activities. Procedures that the company undergoes to connect to electricity, water, gas and waste disposal services are not included in the starting a business indicators.

Time

Time is recorded in calendar days. The measure captures the median duration that incorporation lawyers or notaries indicate is necessary in practice to complete a procedure with minimum follow-up with government agencies and no unofficial payments. It is assumed that the minimum time required for each procedure is one day, except for procedures that can be fully completed online, for which the minimum time required is recorded as half a day. Although procedures may take place simultaneously, they cannot start on the same day (that is, simultaneous procedures start on consecutive days). A registration TABLE 8.3 What do the starting a business indicators measure?

Procedures to legally start and formally operate a company (number)

Preregistration (for example, name verification or reservation, notarization)

Registration in the economy's largest business city $^{\rm a}$

Postregistration (for example, social security registration, company seal)

Obtaining approval from spouse to start a business or to leave the home to register the company

Obtaining any gender specific document for company registration and operation or national identification card

Time required to complete each procedure (calendar days)

Does not include time spent gathering information

Each procedure starts on a separate day (two procedures cannot start on the same day) though procedures that can be fully completed online are an exception to this rule

Registration process considered completed once final incorporation document is received or company can officially start operating

No prior contact with officials takes place

Cost required to complete each procedure (% of income per capita)

Official costs only, no bribes

No professional fees unless services required by law or commonly used in practice

Paid-in minimum capital (% of income per capita)

Funds deposited in a bank or with a third party (for example a notary) before registration or up to three months after incorporation

a. For 11 economies the data are also collected for the second largest business city.

is considered process completed once the company has received the final incorporation document or can officially commence business operations. If a procedure can be accelerated legally for an additional cost, the fastest procedure is chosen if that option is more beneficial to the economy's score. When obtaining a spouse's approval, it is assumed that permission is granted at no additional cost unless the permission needs to be notarized. It is assumed that the entrepreneur does not waste time and commits to completing each remaining procedure without delay. The time that the entrepreneur spends on

gathering information is not measured. It is assumed that the entrepreneur is aware of all entry requirements and their sequence from the beginning but has had no prior contact with any of the officials involved.

Cost

Cost is recorded as a percentage of the economy's income per capita. It includes all official fees and fees for legal or professional services if such services are required by law or commonly used in practice. Fees for purchasing and legalizing company books are included if these transactions are required by law. Although value added tax registration can be counted as a separate procedure, value added tax is not part of the incorporation cost. The company law, the commercial code and specific regulations and fee schedules are used as sources for calculating costs. In the absence of fee schedules, a government officer's estimate is taken as an official source. In the absence of a government officer's estimate, estimates by incorporation experts are used. If several incorporation experts provide different estimates, the median reported value is applied. In all cases the cost excludes bribes.

Paid-in minimum capital

The paid-in minimum capital requirement reflects the amount that the entrepreneur needs to deposit in a bank or with a third party (for example, a notary) before registration or up to three months after incorporation. It is recorded as a percentage of the economy's income per capita. The amount is typically specified in the commercial code or the company law. The legal provision needs to be adopted, enforced and fully implemented. Any legal limitation of the company's operations or decisions related to the payment of the minimum capital requirement is recorded. In case the legal minimum capital is provided per share, it is multiplied by the number of shareholders owning the company. Many economies require minimum capital but allow businesses to pay only a part of it before registration, with the rest to be paid after the first year of operation. In El Salvador in May 2018, for example, the minimum capital requirement was \$2,000, of which 5% needed to be paid before registration. Therefore, the paid-in minimum capital recorded for El Salvador is \$100, or 2.7% of income per capita.

REFORMS

The starting a business indicator set tracks changes related to the ease of incorporating and operating a limited liability company every year. Depending on the impact on the data, certain changes are classified as reforms and listed in the summaries of *Doing Business* reforms in 2017/18 section of the report in order to acknowledge the implementation of significant changes. Reforms are divided into two types: those that make it easier to do business and those changes that make it more difficult to do business. The starting a business indicator set uses one criterion to recognize a reform.

The aggregate gap on the overall score of the indicator set is used to assess the impact of data changes. Any data update that leads to a change of 2% or more on the relative score gap is classified as a reform, except when the change is the result of automatic official fee indexation to a price or wage index (for more details. see the chapter on the ease of doing business score and ease of doing business ranking). For example, if the implementation of a new one-stop shop for company registration reduces time and procedures in a way that the overall gap decreases by 2% or more, the change is classified as a reform. Minor fee updates or other small changes in the indicators that have an aggregate impact of less than 2% on the gap are not classified as a reform, but the data is updated accordingly.

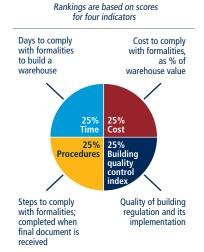
The data details on starting a business can be found for each economy at ://www.doingbusiness.org. This methodology was developed by Djankov and others (2002) and is adopted here with minor changes.

DEALING WITH CONSTRUCTION PERMITS

Doing Business records all procedures required for a business in the construction industry to build a warehouse, along with the time and cost to complete each procedure. In addition, Doing Business measures the building quality control index, evaluating the quality of building regulations, the strength of quality control and safety mechanisms, liability and insurance regimes, and professional certification requirements. Information is collected through a questionnaire administered to experts in construction licensing, including architects, civil engineers, construction lawyers, construction firms, utility service providers, and public officials who deal with building regulations, including approvals, permit issuance and inspections.

The ranking of economies on the ease of dealing with construction permits is determined by sorting their scores for dealing with construction permits. These scores are the simple average of the scores for each of the component indicators (figure 8.3).

FIGURE 8.3 Dealing with construction permits: efficiency and quality of building regulation



EFFICIENCY OF CONSTRUCTION PERMITTING

Doing Business divides the process of building a warehouse into distinct procedures in the questionnaire and solicits data for calculating the time and cost to complete each procedure (figure 8.4). These procedures include, but are not limited to:

- Obtaining all plans and surveys required by the architect and the engineer to start the design of the building plans (for example, topographical surveys, location maps or soil tests).
- Obtaining and submitting all relevant project-specific documents (for example, building plans, site maps and certificates of urbanism) to the authorities.
- Hiring external third-party supervisors, consultants, engineers or inspectors (if necessary).
- Obtaining all necessary clearances, licenses, permits and certificates.
- Submitting all required notifications for the start and end of construction and for inspections.
- Requesting and receiving all necessary inspections (unless completed by a hired private, third-party inspector).

Doing Business also records procedures for obtaining connections for water and sewerage. Procedures necessary

to register the warehouse so that it can be used as collateral or transferred to another entity are also counted.

To make the data comparable across economies, several assumptions about the construction company, the warehouse project and the utility connections are used.

Assumptions about the construction company

The construction company (BuildCo):

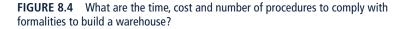
- Is a limited liability company (or its legal equivalent).
- Operates in the economy's largest business city. For 11 economies the data are also collected for the second largest business city (table 8A.1).
- Is 100% domestically and privately owned.
- Has five owners, none of whom is a legal entity.
- Is fully licensed and insured to carry out construction projects, such as building warehouses.
- Has 60 builders and other employees, all of them nationals with the technical expertise and professional experience necessary to obtain construction permits and approvals.
- Has a licensed architect and a licensed engineer, both registered with the local association of architects or engineers, where applicable.

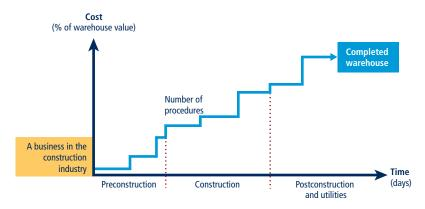
- BuildCo is not assumed to have any other employees who are technical or licensed specialists, such as geological or topographical experts.
- Has paid all taxes and taken out all necessary insurance applicable to its general business activity (for example, accidental insurance for construction workers and third-person liability).
- Owns the land on which the warehouse will be built and will sell the warehouse upon its completion.

Assumptions about the warehouse

The warehouse:

- Will be used for general storage activities, such as storage of books or stationery. The warehouse will not be used for any goods requiring special conditions, such as food, chemicals, or pharmaceuticals.
- Will have two stories, both above ground, with a total constructed area of approximately 1,300.6 square meters (14,000 square feet). Each floor will be 3 meters (9 feet, 10 inches) high.
- Will have road access and be located in the periurban area of the economy's largest business city (that is, on the fringes of the city but still within its official limits). For 11 economies the data are also collected for the second largest business city.
- Will not be located in a special economic or industrial zone.
- Will be located on a land plot of approximately 929 square meters (10,000 square feet) that is 100% owned by BuildCo and is accurately registered in the cadastre and land registry where freehold titles exist. However, when the land is owned by the government and leased by BuildCo, it is assumed that BuildCo will register the land in the cadastre or land registry or both, whichever is applicable, at the completion of the warehouse.
- Is valued at 50 times income per capita.
- Will be a new construction (with no previous construction on the land),





with no trees, natural water sources, natural reserves, or historical monuments of any kind on the plot.

- Will have complete architectural and technical plans prepared by a licensed architect and a licensed engineer. If preparation of the plans requires such steps as obtaining further documentation or getting prior approvals from external agencies, these are counted as separate procedures.
- Will include all technical equipment required to be fully operational.
- Will take 30 weeks to construct (excluding all delays due to administrative and regulatory requirements).

Assumptions about the utility connections

The water and sewerage connections:

- Will be 150 meters (492 feet) from the existing water source and sewer tap. If there is no water delivery infrastructure in the economy, a borehole will be dug. If there is no sewerage infrastructure, a septic tank in the smallest size available will be installed or built.
- Will not require water for fire protection reasons; a fire extinguishing system (dry system) will be used instead. If a wet fire protection system is required by law, it is assumed that the water demand specified below also covers the water needed for fire protection.
- Will have an average water use of 662 liters (175 gallons) a day and an average wastewater flow of 568 liters (150 gallons) a day. Will have a peak water use of 1,325 liters (350 gallons) a day and a peak wastewater flow of 1,136 liters (300 gallons) a day.
- Will have a constant level of water demand and wastewater flow throughout the year.
- Connection pipes will be 1 inch in diameter for water and 4 inches in diameter for sewerage.

Procedures

A procedure is any interaction of the building company's employees,

managers, or any party acting on behalf of the company with external parties, including government agencies, notaries, the land registry, the cadastre, utility companies, public inspectors, and the hiring of external private inspectors and technical experts where needed. Interactions between company employees, such as development of the warehouse plans and inspections by the in-house engineer, are not counted as procedures. However, interactions with external parties that are required for the architect to prepare the plans and drawings (such as obtaining topographic or geological surveys), or to have such documents approved or stamped by external parties, are counted as procedures. Procedures that the company undergoes to connect the warehouse to water and sewerage are included. All procedures that are legally required and done in practice by the majority of companies to build a warehouse are recorded, even if they may be avoided in exceptional cases. For example, obtaining technical conditions for electricity or a clearance of the electrical plans are counted as separate procedures if they are required for obtaining a building permit (table 8.4).

Time

Time is recorded in calendar days. The measure captures the median duration that local experts indicate is necessary to complete a procedure in practice. It is assumed that the minimum time required for each procedure is one day, except for procedures that can be fully completed online, for which the time required is recorded as half a day. Although procedures may take place simultaneously, they cannot start on the same day (that is, simultaneous procedures start on consecutive days), again with the exception of procedures that can be fully completed online. If a procedure can be accelerated legally for an additional cost, the fastest procedure is chosen if that option is more beneficial to the economy's score. It is assumed that BuildCo does not waste time and

TABLE 8.4 What do the indicators on the efficiency of construction permitting measure?

Procedures to legally build a warehouse (number)

Submitting all relevant documents and obtaining all necessary clearances, licenses, permits and certificates

Submitting all required notifications and receiving all necessary inspections

Obtaining utility connections for water and sewerage

Registering the warehouse after its completion (if required for use as collateral or for transfer of the warehouse)

Time required to complete each procedure (calendar days)

Does not include time spent gathering information

Each procedure starts on a separate day though procedures that can be fully completed online are an exception to this rule

Procedure is considered completed once final document is received

No prior contact with officials

Cost required to complete each procedure (% of warehouse value)

Official costs only, no bribes

commits to completing each remaining procedure without delay. The time that BuildCo spends on gathering information is not taken into account. It is assumed that BuildCo follows all building requirements and their sequence as required.

Cost

Cost is recorded as a percentage of the warehouse value (assumed to be 50 times income per capita). Only official costs are recorded. All fees associated with completing the procedures to legally build a warehouse are recorded, including those associated with obtaining land use approvals and preconstruction design clearances; receiving inspections before, during, and after construction; obtaining utility connections; and registering the warehouse at the property registry. Nonrecurring taxes required for the completion of the warehouse project are also recorded. Sales taxes (such as value added tax) or capital gains taxes are not recorded. Nor are deposits that must be paid up front and are later refunded. The building code, information from local experts, specific regulations and fee schedules are used as sources for costs. If several local partners provide different estimates, the median reported value is used.

BUILDING QUALITY CONTROL

The building quality control index is based on six indices—the quality of building regulations, quality control before, during and after construction, liability and insurance regimes, and professional certifications indices (table 8.5). The indicator is based on the same case study assumptions as the measures of efficiency.

Quality of building regulations index

The quality of building regulations index has two components:

- Whether building regulations are easily accessible. A score of 1 is assigned if building regulations (including the building code) or regulations dealing with construction permits are available on a website that is updated as new regulations are passed; 0.5 if the building regulations are available free of charge (or for a nominal fee) at the relevant permit-issuing authority; 0 if the building regulations must be purchased or if they are not made easily accessible anywhere.
- Whether the requirements for obtaining a building permit are clearly specified. A score of 1 is assigned if the building regulations (including the building code) or any accessible website, brochure, or pamphlet clearly specifies the list of required documents to submit, the fees to be paid, and all required preapprovals of the drawings (example: electrical, water and sewerage, environmental) or plans by the relevant agencies; O if none of these sources specify any of these requirements or if these sources specify fewer than the three requirements mentioned above.

The index ranges from 0 to 2, with higher values indicating clearer and more transparent building regulations. In New Zealand, for example, all relevant legislation can be found on an official government website (a score of 1). The legislation specifies the list of required documents to submit, the fees to be paid, and all required preapprovals of the drawings or plans by the relevant agencies (a score of 1). Adding these numbers gives New Zealand a score of 2 on the quality of building regulations index.

Quality control before construction index

The quality control before construction index has one component:

 Whether by law, a licensed architect or licensed engineer is part of the committee or team that reviews and approves building permit applications and whether that person has the authority to refuse an application if the plans are not in conformity with regulations. A score of 1 is assigned if the national association of architects or engineers (or its equivalent) must review the building plans, if an independent firm or expert who is a licensed architect or engineer must review the plans, if the architect or engineer who prepared the plans must submit an attestation to the permit-issuing authority stating that the plans are in compliance with the building regulations or if a licensed architect or engineer is part of the committee or team that approves the plans at the relevant permit-issuing authority; 0 if no licensed architect or engineer is involved in the review of the plans to ensure their compliance with building regulations.

The index ranges from 0 to 1, with higher values indicating better quality control in the review of the building plans. In Rwanda, for example, the city hall in Kigali must review the building permit application, including the plans and drawings, and both a licensed architect and a licensed engineer are part

TABLE 8.5 What do the indicators on building quality control measure?

Quality of building regulations index (0-2)

Accessibility of building regulations (0-1)

Clarity of requirements for obtaining a building permit (0–1)

Quality control before construction index (0–1)

Whether licensed or technical experts approve building plans (0–1)

Quality control during construction index (0–3)

Types of inspections legally mandated during construction (0–2)

Implementation of legally mandated inspections in practice (0-1)

Quality control after construction index (0-3)

Final inspection legally mandated after construction (0–2)

Implementation of legally mandated final inspection in practice (0–1)

Liability and insurance regimes index (0-2)

Parties held legally liable for structural flaws after building occupancy (0–1)

Parties legally mandated to obtain insurance to cover structural flaws after building occupancy or insurance is commonly obtained in practice (0–1)

Professional certifications index (0-4)

Qualification requirements for individual who approves building plans (0–2)

Qualification requirements for individual who supervises construction or conducts inspections (0–2)

Building quality control index (0-15)

Sum of the quality of building regulations, quality control before construction, quality control during construction, quality control after construction, liability and insurance regimes, and professional certifications indices

of the team that reviews the plans and drawings. Rwanda therefore receives a score of 1 on the quality control before construction index.

Quality control during construction index

The quality control during construction index has two components:

 Whether inspections are mandated by law during the construction process. A score of 2 is assigned if (i) a government agency is legally mandated to conduct technical inspections at different stages during the construction or an in-house engineer (that is, an employee of the building company), an external supervising engineer or firm is legally mandated to conduct technical inspections at different stages during the construction of the building and is required to submit a detailed inspections report at the completion of the construction; and (ii) it is legally mandated to conduct risk-based inspections. A score of 1 is assigned if a government agency is legally mandated to conduct only technical inspections at different stages during the construction or if an in-house engineer (that is, an employee of the building company), an external supervising engineer or an external inspections firm is legally mandated to conduct technical inspections at different stages during the construction of the building and is required to submit a detailed inspections report at the completion of the construction. A score of 0 is assigned if a government agency is legally mandated to conduct unscheduled inspections, or if no technical inspections are mandated by law.

Whether inspections during construction are implemented in practice. A score of 1 is assigned if the legally mandated inspections during construction always occur in practice; 0 if the legally mandated inspections do not occur in practice, if the inspections occur most of the time but not always or if inspections are not mandated by law regardless of whether they commonly occur in practice.

The index ranges from 0 to 3, with higher values indicating better quality control during the construction process. In Antigua and Barbuda, for example, the Development Control Authority is legally mandated to conduct phased inspections under the Physical Planning Act of 2003 (a score of 1). However, the Development Control Authority rarely conducts these inspections in practice (a score of 0). Adding these numbers gives Antigua and Barbuda a score of 1 on the quality control during construction index.

Quality control after construction index

The quality control after construction index has two components:

- Whether a final inspection is mandated by law in order to verify that the building was built in compliance with the approved plans and existing building regulations. A score of 2 is assigned if an in-house supervising engineer (that is, an employee of the building company), an external supervising engineer or an external inspections firm is legally mandated to verify that the building has been built in accordance with the approved plans and existing building regulations, or if a government agency is legally mandated to conduct a final inspection upon completion of the building; O if no final inspection is mandated by law after construction and no third party is required to verify that the building has been built in accordance with the approved plans and existing building regulations.
- Whether the final inspection is implemented in practice. A score of 1 is assigned if the legally mandated final inspection after construction always occurs in practice or if a supervising engineer or firm attests that the building has been built in accordance with the approved plans and existing building regulations; 0 if the legally mandated final inspection does not occur in practice, if the legally mandated final inspection occurs most of the time but not always, or if a final inspection is not mandated by law regardless of whether or not it commonly occurs in practice.

The index ranges from 0 to 3, with higher values indicating better quality control after the construction process. In Haiti, for example, the Municipality of Port-au-Prince is legally mandated to conduct a final inspection under the National Building Code of 2012 (a score of 2). However, the final inspection does not occur in practice (a score of 0). Adding these numbers gives Haiti

a score of 2 on the quality control after construction index.

Liability and insurance regimes index

The liability and insurance regimes index has two components:

- Whether any parties involved in the construction process are held legally liable for latent defects such as structural flaws or problems in the building once it is in use. A score of 1 is assigned if at least two of the following parties are held legally liable for structural flaws or problems in the building once it is in use: the architect or engineer who designed the plans for the building, the professional or agency that conducted technical inspections, or the construction company; 0.5 if only one of the parties is held legally liable for structural flaws or problems in the building once it is in use; 0 if no party is held legally liable for structural flaws or problems in the building once it is in use, if the project owner or investor is the only party held liable, if liability is determined in court, or if liability is stipulated in a contract.
- Whether any parties involved in the construction process is legally required to obtain a latent defect liability—or decennial (10 years) liability—insurance policy to cover possible structural flaws or problems in the building once it is in use. A score of 1 is assigned if the architect or engineer who designed the plans for the building, the professional or agency that conducted the technical inspections, the construction company, or the project owner or investor is required by law to obtain either a decennial liability insurance policy or a latent defect liability insurance to cover possible structural flaws or problems in the building once it is in use or if a decennial liability insurance policy or a latent defect liability insurance is commonly obtained in practice by the majority of any of these parties even if not required by

law. A score of O is assigned if no party is required by law to obtain either a decennial liability insurance or a latent defect liability insurance, and such insurance is not commonly obtained in practice by any party, if the requirement to obtain an insurance policy is stipulated in a contract, if any party must obtain a professional insurance or an all risk insurance to cover the safety of workers or any other defects during construction but not a decennial liability insurance or a latent defect liability insurance that would cover defects after the building is in use, or if any party is required to pay for any damages caused on their own without having to obtain an insurance policy.

The index ranges from 0 to 2, with higher values indicating more stringent latent defect liability and insurance regimes. In Madagascar, for example, under article 1792 of the Civil Code both the architect who designed the plans and the construction company are legally held liable for latent defects for a period of 10 years after the completion of the building (a score of 1). However, there is no legal requirement for any party to obtain a decennial liability insurance policy to cover structural defects, nor do most parties obtain such insurance in practice (a score of 0). Adding these numbers gives Madagascar a score of 1 on the liability and insurance regimes index.

Professional certifications index

The professional certifications index has two components:

■ The qualification requirements of the professional responsible for verifying that the architectural plans or drawings are in compliance with the building regulations. A score of 2 is assigned if national or state regulations mandate that the professional must have a minimum number of years of practical experience, must have a university degree (a minimum of a bachelor's) in architecture or engineering, and must also either be

a registered member of the national order (association) of architects or engineers or pass a qualification exam. A score of 1 is assigned if national or state regulations mandate that the professional must have a university degree (a minimum of a bachelor's) in architecture or engineering and must also either have a minimum number of years of practical experience or be a registered member of the national order (association) of architects or engineers or pass a qualification exam. A score of 0 is assigned if national or state regulations mandate that the professional must meet only one of the above requirements, if they mandate that the professional must meet two of the requirements but neither of the two is to have a university degree, or if no national or state regulation determines the professional's qualification requirements.

The qualification requirements of the professional who conducts the technical inspections during construction. A score of 2 is assigned if national or state regulations mandate that the professional must have a minimum number of years of practical experience, must have a university degree (a minimum of a bachelor's) in engineering, and must also either be a registered member of the national order of engineers or pass a qualification exam. A score of 1 is assigned if national or state regulations mandate that the professional must have a university degree (a minimum of a bachelor's) in engineering and must also either have a minimum number of years of practical experience or be a registered member of the national order (association) of engineers or pass a qualification exam. A score of O is assigned if national or state regulations mandate that the professional must meet only one of the requirements, if they mandate that the professional must meet two of the requirements but neither of the two is to have a university degree, or if no national or state regulation determines the professional's qualification requirements.

The index ranges from 0 to 4, with higher values indicating stricter professional certification requirements. In Albania, for example, the professional conducting technical inspections during construction must have a minimum number of years of experience, a relevant university degree and must be a registered architect or engineer (a score of 2). However, the professional responsible for verifying that the architectural plans or drawings are in compliance with building regulations must only have a minimum number of years of experience and a university degree in architecture or engineering (a score of 1). Adding these numbers gives Albania a score of 3 on the professional certifications index.

Building quality control index

The building quality control index is the sum of the scores on the quality of building regulations, quality control before construction, quality control during construction, quality control after construction, liability and insurance regimes, and professional certifications indices. The index ranges from 0 to 15, with higher values indicating better quality control and safety mechanisms in the construction regulatory system.

If an economy issued no building permits between June 2017 and May 2018 or if the applicable building legislation in the economy is not being implemented, the economy receives a "no practice" mark on the procedures, time, and cost indicators. In addition, a "no practice" economy receives a score of 0 on the building quality control index even if its legal framework includes provisions related to building quality control and safety mechanisms.

REFORMS

The dealing with construction permits indicator set tracks changes related to the efficiency and quality of construction permitting systems every year.

Depending on their impact on the data, certain changes are classified as reforms and listed in the summaries of *Doing Business* reforms in 2017/18 section of the report in order to acknowledge the implementation of significant changes. Reforms are divided into two types: those that make it easier to do business and those changes that make it more difficult to do business. The dealing with construction permits indicator set uses only one criterion to recognize a reform.

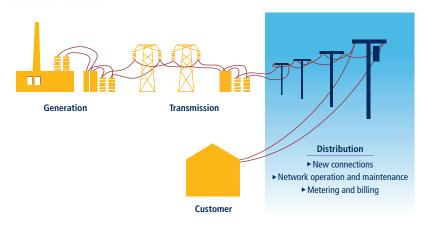
The aggregate gap on the overall score of the indicator set is used to assess the impact of data changes. Any data update that leads to a change of 2% or more on the score gap is classified as a reform, except when the change is the result of automatic official fee indexation to a price or wage index (for more details, see the chapter on the ease of doing business score and ease of doing business ranking). For example, if the implementation of a new electronic permitting system reduces time in a way that the overall gap decreases by 2% or more, such a change is classified as a reform. Minor fee updates or other smaller changes in the indicators that have an aggregate impact of less than 2% on the gap are not classified as a reform, but their impact is still reflected on the most updated data for this indicator set.

The data details on dealing with construction permits can be found for each economy at http://www.doingbusiness.org.

GETTING ELECTRICITY

Doing Business records all procedures required for a business to obtain a permanent electricity connection and supply for a standardized warehouse (figure 8.5). These procedures include applications and contracts with electricity utilities, all necessary inspections and clearances from the distribution utility as well as other agencies, and the external and final connection works. The questionnaire divides the process

FIGURE 8.5 *Doing Business* measures the connection process at the level of distribution utilities



of getting an electricity connection into distinct procedures and solicits data for calculating the time and cost to complete each procedure.

In addition, Doing Business measures the reliability of supply and transparency of tariffs index (included in the aggregate doing business score and ranking on the ease of doing business) and the price of electricity (omitted from these aggregate measures). The reliability of supply and transparency of tariffs index encompasses quantitative data on the duration and frequency of power outages as well as qualitative information on the mechanisms put in place by the utility for monitoring power outages and restoring power supply, the reporting relationship between the utility and the regulator for power outages, the transparency and accessibility of tariffs and, lastly, whether the utility faces a financial deterrent aimed at limiting outages (such as a requirement to compensate customers or pay fines when outages exceed a certain cap).

The ranking of economies on the ease of getting electricity is determined by sorting their scores for getting electricity. These scores are the simple average of the scores for all the component indicators except the price of electricity (figure 8.6).

Data on the reliability of supply are collected from the electricity distribution utilities or regulators, depending upon the specific technical nature of the data. The rest of the information, including data on transparency of tariffs and procedures for obtaining electricity connection, are collected from all market players—the electricity distribution utility, electricity regulatory agencies and independent professionals such as electrical engineers, electrical contractors

FIGURE 8.6 Getting electricity: efficiency, reliability and transparency

Rankings are based on scores for four indicators Cost to obtain a Days to obtain an electricity connection, as % of income per capita connection 25% 25% Time Cost 25% 25% **Procedures** of supply an Steps to file a connection Power outages application, prepare and regulatory a design, complete mechanisms in works, obtain approvals, place to monitor go through inspections, and reduce them; install a meter and transparency of

Note: The price of electricity is measured but does not count for the rankings.

tariffs

sign a supply

contract

and construction companies. The distribution utility consulted is the one serving the area (or areas) where warehouses are most commonly located. If there is a choice of distribution utilities, the one serving the largest number of customers is selected.

To make the data comparable across economies, several assumptions about the warehouse, the electricity connection and the monthly consumption are used.

Assumptions about the warehouse

The warehouse:

- Is owned by a local entrepreneur.
- Is located in the economy's largest business city. For 11 economies the data are also collected for the second largest business city (table 8A.1).
- Is located in an area where similar warehouses are typically located. In this area a new electricity connection is not eligible for a special investment promotion regime (offering special subsidization or faster service, for example).
- Is located in an area with no physical constraints. For example, the property is not near a railway.
- Is a new construction and is being connected to electricity for the first time
- Has two stories, both above ground, with a total surface area of approximately 1,300.6 square meters (14,000 square feet). The plot of land on which it is built is 929 square meters (10,000 square feet).
- Is used for storage of goods.

Assumptions about the electricity connection

The electricity connection:

- Is a permanent one.
- Is a three-phase, four-wire Y connection with a subscribed capacity of 140-kilo-volt-ampere (kVA) with a power factor of 1, when 1 kVA = 1 kilowatt (kW).
- Has a length of 150 meters. The connection is to either the low- or

- medium-voltage distribution network and is either overhead or underground, whichever is more common in the area where the warehouse is located.
- Requires works that involve the crossing of a 10-meter wide road (by excavation, overhead lines) but are all carried out on public land. There is no crossing of other owners' private property because the warehouse has access to a road.
- Includes only negligible length in the customer's private domain.
- Does not require work to install the internal wiring of the warehouse. This has already been completed up to and including the customer's service panel or switchboard and the meter base. However, internal wiring inspections and certifications that are prerequisites to obtain a new connection are counted as procedures.

Assumptions about the monthly consumption for January

- It is assumed that the warehouse operates 30 days a month from 9:00 a.m. to 5:00 p.m. (8 hours a day), with equipment utilized at 80% of capacity on average and that there are no electricity cuts (assumed for simplicity reasons).
- The monthly energy consumption is 26,880 kilowatt-hours (kWh); hourly consumption is 112 kWh.
- If multiple electricity suppliers exist, the warehouse is served by the cheapest supplier.
- Tariffs effective in January of the current year are used for calculation of the price of electricity for the warehouse. Although January has 31 days, for calculation purposes only 30 days are used.

Procedures

A procedure is defined as any interaction of the company's employees or its main electrician or electrical engineer (that is, the one who may have done the internal wiring) with external parties, such as the electricity distribution utility,

electricity supply utilities, government agencies, electrical contractors and electrical firms. Interactions between company employees and steps related to the internal electrical wiring, such as the design and execution of the internal electrical installation plans, are not counted as procedures. However, internal wiring inspections and certifications that are prerequisites to obtain a new connection are counted as procedures. Procedures that must be completed with the same utility but with different departments are counted as separate procedures (table 8.6).

The company's employees are assumed to complete all procedures themselves unless the use of a third party is mandated (for example, if an electrician registered with the utility is the only party allowed to submit an application). If the company can, but is not required to request the services of professionals (such as a private firm), procedures will be counted for each interaction commonly done in practice.

A procedure is always counted for the external works—whether it is carried out by the utility or a private contractor. However, the external work procedure and the meter installation can be counted as one unique procedure provided two specific conditions are met: (i) both the external works and meter installation are carried out by the same company or agency, and (ii) there is no additional interaction for the customer between the external works and the meter installation (such as, for example, a supply contract that needs to be signed or a security deposit that needs to be paid).

If an internal wiring inspection—or a related certification on the installation—is needed to obtain a new connection, then it is counted as a procedure. However, if an internal inspection and the meter installation occur (i) at the same time, and (ii) without additional follow up or through a separate request, then these are counted as one procedure.

TABLE 8.6 What do the getting electricity indicators measure?

Procedures to obtain an electricity connection (number)

Submitting all relevant documents and obtaining all necessary clearances and permits

Completing all required notifications and receiving all necessary inspections

Obtaining external installation works and possibly purchasing material for these works

Concluding any necessary supply contract and obtaining final supply

Time required to complete each procedure (calendar days)

Is at least one calendar day

Each procedure starts on a separate day

Does not include time spent gathering information

Reflects the time spent in practice, with little follow-up and no prior contact with officials

Cost required to complete each procedure (% of income per capita)

Official costs only, no bribes

Value added tax excluded

Reliability of supply and transparency of tariffs index (0–8)

Duration and frequency of power outages (0-3)

Tools to monitor power outages (0-1)

Tools to restore power supply (0-1)

Regulatory monitoring of utilities' performance (0-1)

Financial deterrents aimed at limiting outages (0-1)

Transparency and accessibility of tariffs (0-1)

Price of electricity (cents per kilowatt-hour)

Price based on monthly bill for commercial warehouse in case study

Note: While Doing Business measures the price of electricity, it does not include these data when calculating the score for getting electricity or the ranking on the ease of getting electricity.

Time

Time is recorded in calendar days. The measure captures the median duration that the electricity utility and experts indicate is necessary in practice, rather than required by law, to complete a procedure with minimum follow-up and no extra payments. It is assumed that the minimum time required for each procedure is one day. Although procedures may take place simultaneously, they cannot start on the same day (that is, simultaneous procedures start on consecutive days). It is assumed that

the company does not waste time and commits to completing each remaining procedure without delay. The time that the company spends on gathering information is not taken into account. It is assumed that the company is aware of all electricity connection requirements and their sequence from the beginning.

Cost

Cost is recorded as a percentage of the economy's income per capita and is exclusive of value added tax. All the fees and costs associated with completing the procedures to connect a warehouse to electricity are recorded, including those related to obtaining clearances from government agencies, applying for the connection, receiving inspections of both the site and the internal wiring, purchasing material, getting the actual connection works and paying a security deposit. Information from local experts and specific regulations and fee schedules are used as sources. If several local partners provide different estimates, the median reported value is used. In all cases the cost excludes bribes.

Security deposit

Utilities may require security deposits as a guarantee against the possible failure of customers to pay their consumption bills. For this reason, the security deposit for a new customer is most often calculated as a function of the customer's estimated consumption.

Doing Business does not record the full amount of the security deposit. If the deposit is based on the customer's actual consumption, this basis is the one assumed in the case study. Rather than the full amount of the security deposit, Doing Business records the present value of the losses in interest earnings experienced by the customer because the utility holds the security deposit over a prolonged period, in most cases until the end of the contract (assumed to be after five years). In cases where the security deposit is used to cover the first monthly

consumption bills, it is not recorded. To calculate the present value of the lost interest earnings, the end-2017 lending rates from the International Monetary Fund's International Financial Statistics are used. In cases where the security deposit is returned with interest, the difference between the lending rate and the interest paid by the utility is used to calculate the present value.

In some economies, the security deposit can be put up in the form of a bond: the company can obtain from a bank or an insurance company a guarantee issued on the assets it holds with that financial institution. In contrast to the scenario in which the customer pays the deposit in cash to the utility, in this case the company does not lose ownership control over the full amount and can continue using it. In return, the company will pay the bank a commission for obtaining the bond. The commission charged may vary depending on the credit standing of the company. The best possible credit standing and thus the lowest possible commission are assumed. Where a bond can be put up, the value recorded for the deposit is the annual commission times the five years assumed to be the length of the contract. If both options exist, the cheaper alternative is recorded.

In Hong Kong SAR, China, a customer requesting a 140-kVA electricity connection in 2018 would have had to put up a security deposit of 64,721 Hong Kong dollars (approximately \$8,250) in cash or check, and the deposit would have been returned only at the end of the contract. The customer could instead have invested this money at the prevailing lending rate of 5.0%. Over the five years of the contract, this would imply a present value of lost interest earnings of 14,008 Hong Kong dollars (\$1,780). In contrast, if the customer chose to settle the deposit with a bank guarantee at an annual rate of 1.5%, the amount lost over the five years would be just 4,854 Hong Kong dollars (\$620).

Reliability of supply and transparency of tariffs index

Doing Business uses the system average interruption duration index (SAIDI) and the system average interruption frequency index (SAIFI) to measure the duration and frequency of power outages in the largest business city of each economy (for 11 economies the data are also collected for the second largest business city; table 8A.1). SAIDI is the average total duration of outages over the course of a year for each customer served, while SAIFI is the average number of service interruptions experienced by a customer in a year. Annual data (covering the calendar year) are collected from distribution utility companies and national regulators on SAIDI and SAIFI. Both SAIDI and SAIFI estimates should include planned and unplanned outages, as well as load shedding.

An economy is eligible to obtain a score on the reliability of supply and transparency of tariffs index if it satisfies two conditions. First, the utility must collect data on all types of outages (measuring the average total duration of outages per customer and the average number of outages per customer). Second, the SAIDI value must be below a threshold of 100 hours and the SAIFI value must be under 100 outages.

An economy is not eligible to obtain a score if outages are too frequent or long-lasting for the electricity supply to be considered reliable—that is, if the SAIDI or the SAIFI values exceed the determined thresholds. An economy is also not eligible to obtain a score on the index if data on power outages are not collected or collected partially (for example, planned outages or load shedding are not included in the calculation of the SAIDI and SAIFI indices), and if the minimum outage time considered for calculation of the SAIDI and SAIFI indices is over 5 minutes.

For all economies that meet the criteria as determined by *Doing Business*, a score

on the reliability of supply and transparency of tariffs index is calculated on the basis of the following six components:

- What the SAIDI and SAIFI values are. If SAIDI and SAIFI are 12 (equivalent to an outage of one hour each month) or below, a score of 1 is assigned. If SAIDI and SAIFI are 4 (equivalent to an outage of one hour each quarter) or below, 1 additional point is assigned. Finally, if SAIDI and SAIFI are 1 (equivalent to an outage of one hour per year) or below, 1 more point is assigned.
- What tools are used by the distribution utility to monitor power outages. A score of 1 is assigned if the utility uses automated tools, such as an Outage/Incident Management System (OMS/IMS) or Supervisory Control and Data Acquisition (SCADA) system; 0 if it relies solely on calls from customers, and records and monitors outages manually.
- What tools are used by the distribution utility to restore power supply. A score of 1 is assigned if the utility uses automated tools, such as an OMS/IMS or SCADA system; 0 if it relies solely on manual resources for service restoration, such as field crews or maintenance personnel.
- Whether a regulator—that is, an entity separate from the utility monitors the utility's performance on reliability of supply. A score of 1 is assigned if the regulator performs periodic or real-time reviews; 0 if it does not monitor power outages and does not require the utility to report on reliability of supply.
- Whether financial deterrents exist to limit outages. A score of 1 is assigned if the utility compensates customers when outages exceed a certain cap, if the utility is fined by the regulator when outages exceed a certain cap or if both these conditions are met; 0 if no deterrent mechanism of any kind is available.
- Whether electricity tariffs are transparent and easily available. A score of 1 is assigned if effective tariffs are

available online and customers are notified of a change in tariff a full billing cycle (that is, one month) ahead of time; O if not.

The index ranges from 0 to 8, with higher values indicating greater reliability of electricity supply and greater transparency of tariffs. In the United Kingdom, for example, the distribution utility company UK Power Networks uses SAIDI and SAIFI metrics to monitor and collect data on power outages. In 2017, the average total duration of power outages in London was 0.27 hours per customer and the average number of outages experienced by a customer was 0.13. Both SAIDI and SAIFI are below the threshold and indicate that there was less than one outage a year per customer, for a total duration of less than one hour. Hence, the economy not only meets the eligibility criteria for obtaining a score on the index, it also receives a score of 3 on the first component of the index. The utility uses the automatic GE PowerOn Control System to identify faults in the network (a score of 1) and restore electricity service (a score of 1). The Office of Gas and Electricity Markets, an independent national regulatory authority, actively reviews the utility's performance in providing reliable electricity service (a score of 1) and requires the utility to compensate customers if outages last longer than a maximum period defined by the regulator (a score of 1). Customers are notified of a change in tariffs ahead of the next billing cycle and can easily check effective tariffs online (a score of 1). Adding these numbers gives the United Kingdom a total score of 8 on the reliability of supply and transparency of tariffs index.

On the other hand, several economies receive a score of 0 on the reliability of supply and transparency of tariffs index. The reason may be that outages occur more than once a month and none of the mechanisms and tools measured by the index are in place. An economy

may also receive a score of 0 if either the SAIDI or SAIFI value (or both) exceeds the threshold of 100, or not all outages were considered when calculating the indices. In Suriname, for example, the utility does not include load shedding in the calculation of SAIDI and SAIFI indices. Thus, based on the criteria established, Suriname cannot receive a score on the index even though the utility uses automated systems for monitoring outages and restoration of power supply and there is a transparency of electricity tariffs.

If an economy issued no new electricity connections to an electrical grid between June 2017 and May 2018, or if electricity is not provided during that period, the economy receives a "no practice" mark on the procedures, time and cost indicators. In addition, a "no practice" economy receives a score of 0 on the reliability of supply and transparency of tariff index even if, for example, there is regulatory oversight of utilities on power interruptions, among others.

Price of electricity

Doing Business measures the price of electricity but does not include these data when calculating the score for getting electricity or the ranking on the ease of getting electricity. The data are available on the Doing Business website (http://www.doingbusiness.org) and are based on standardized assumptions to ensure comparability across economies.

The price of electricity is measured in U.S. cents per kilowatt-hour. A monthly electricity consumption is assumed, for which a monthly bill is then computed for a warehouse based in the largest business city of the economy for the month of January (for 11 economies the data are also collected for the second largest business city; table 8A.1). As noted, the warehouse uses electricity 30 days a month, from 9:00 a.m. to 5:00 p.m., so different tariff schedules may apply if a time-of-use tariff is available.

REFORMS

The getting electricity indicator set tracks changes related to the efficiency of the connection process, as well as the reliability of power supply and transparency of tariffs. Depending on the impact on the data, certain changes are classified as reforms and listed in the summaries of Doing Business reforms in 2017/18 section of the report in order to acknowledge the implementation of significant changes. Reforms are divided into two types: those that make it easier to do business and those changes that make it more difficult to do business. The getting electricity indicator set uses two criteria to recognize a reform.

First, the aggregate gap on the overall score of the indicator set is used to assess the impact of data changes. Any data update that leads to a change of 2% or more on the score gap is classified as a reform, except when the change is the result of automatic official fee indexation to a price or wage index (for more details, see the chapter on the ease of doing business score and ease of doing business ranking). For example, if the implementation of a new single window at the utility reduces the time to process new connection requests in a way that the overall gap decreases by 2% or more, such a change is classified as a reform. On the other hand, minor fee updates from the utility or other small changes that have an aggregate impact of less than 2% on the gap are not classified as a reform, but their impact is still reflected in the most updated indicators for this topic.

Second, to be considered a reform, changes in the data must be tied to an initiative led by the utility or by the government—and not an exogenous event. For example, if outages increase considerably from one year to the next due to inclement weather, this cannot be considered a reform that makes doing business harder. Similarly, if the cost of electricity-related materials (such as cabling or transformers) decreases due to a currency appreciation, this cannot

be considered a reform that makes doing business easier. However, if a utility establishes a one-stop shop to streamline the connection process or if it installs an automated system to improve monitoring of power outages and restoration of electricity services, these actions would be considered reforms that made doing business easier.

The data details on getting electricity can be found for each economy at http://www.doingbusiness.org. The initial methodology was developed by Geginat and Ramalho (2015) and is adopted here with minor changes.

REGISTERING PROPERTY

Doing Business records the full sequence of procedures necessary for a limited liability company (the buyer) to purchase a property from another business (the seller) and to transfer the property title to the buyer's name so that the buyer can use the property for expanding its business, use the property as collateral in taking new loans or, if necessary, sell the property to another business. It also measures the time and cost to complete each of these procedures. Doing Business also measures the quality of the land administration system in each economy. The quality of land administration index has five dimensions: reliability of infrastructure, transparency of information, geographic coverage, land dispute resolution and equal access to property rights.

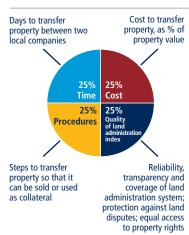
The ranking of economies on the ease of registering property is determined by sorting their scores for registering property. These scores are the simple average of the scores for each of the component indicators (figure 8.7).

EFFICIENCY OF TRANSFERRING PROPERTY

As recorded by *Doing Business*, the process of transferring property starts with obtaining the necessary documents, such as a copy of the seller's title if

FIGURE 8.7 Registering property: efficiency and quality of land administration system

Rankings are based on scores for four indicators



necessary, and conducting due diligence if required. The transaction is considered complete when it is opposable to third parties and when the buyer can use the property, use it as collateral for a bank loan or resell it (figure 8.8). Every procedure required by law or necessary in practice is included, whether it is the responsibility of the seller or the buyer or must be completed by a third party on their behalf. Local property lawyers, notaries and property registries provide information on procedures as well as the time and cost to complete each of them.

To make the data comparable across economies, several assumptions about the parties to the transaction, the property and the procedures are used.

Assumptions about the parties

The parties (buyer and seller):

- Are limited liability companies (or the legal equivalent).
- Are located in the periurban area of the economy's largest business city.
 For 11 economies the data are also collected for the second largest business city (table 8A.1).
- Are 100% domestically and privately owned

- Have 50 employees each, all of whom are nationals.
- Perform general commercial activities.

Assumptions about the property

The property:

- Has a value of 50 times income per capita, which equals the sale price.
- Is fully owned by the seller.
- Has no mortgages attached and has been under the same ownership for the past 10 years.
- Is registered in the land registry or cadastre, or both, and is free of title disputes.
- Is located in a periurban commercial zone, and no rezoning is required.
- Consists of land and a building. The land area is 557.4 square meters (6,000 square feet). A two-story warehouse of 929 square meters (10,000 square feet) is located on the land. The warehouse is 10 years old, is in good condition, has no heating system and complies with all safety standards, building codes and other legal requirements. The property, consisting of land and building, will be transferred in its entirety.
- Will not be subject to renovations or additional construction following the purchase.
- Has no trees, natural water sources, natural reserves or historical monuments of any kind.

- Will not be used for special purposes, and no special permits, such as for residential use, industrial plants, waste storage or certain types of agricultural activities, are required.
- Has no occupants, and no other party holds a legal interest in it.

Procedures

A procedure is defined as any interaction of the buyer or the seller, their agents (if an agent is legally or in practice required) with external parties, including government agencies, inspectors, notaries and lawvers. Interactions between company officers and employees are not considered. All procedures that are legally or in practice required for registering property are recorded, even if they may be avoided in exceptional cases (table 8.7). If a procedure can be accelerated legally for an additional cost, the fastest procedure is chosen if that option is more beneficial to the economy's score and if it is used by the majority of property owners. Although the buyer may use lawyers or other professionals where necessary in the registration process, it is assumed that the buyer does not employ an outside facilitator in the registration process unless legally or in practice required to do so.

Time

Time is recorded in calendar days. The measure captures the median

FIGURE 8.8 What are the time, cost and number of procedures required to transfer property between two local companies?

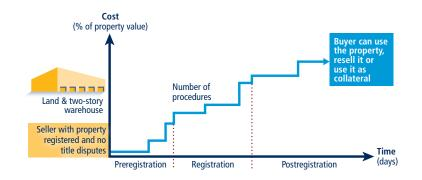


TABLE 8.7 What do the indicators on the efficiency of transferring property measure?

Procedures to legally transfer title on immovable property (number)

Preregistration procedures (for example, checking for liens, notarizing sales agreement, paying property transfer taxes)

Registration procedures in the economy's largest business city^a

Postregistration procedures (for example, filling title with municipality)

Time required to complete each procedure

Does not include time spent gathering information

Each procedure starts on a separate day though procedures that can be fully completed online are an exception to this rule

Procedure is considered completed once final document is received

No prior contact with officials

Cost required to complete each procedure (% of property value)

Official costs only (such as administrative fees, duties and taxes)

Value Added Tax, Capital Gains Tax and illicit payments are excluded

a. For 11 economies the data are also collected for the second largest business city.

duration that property lawyers, notaries or registry officials indicate is necessary to complete a procedure. It is assumed that the minimum time required for each procedure is one day, except for procedures that can be fully completed online, for which the time required is recorded as half a day. Although procedures may take place simultaneously, they cannot start on the same day (again except for procedures that can be fully completed online). It is assumed that the buver does not waste time and commits to completing each remaining procedure without delay. If a procedure can be accelerated for an additional cost, the fastest legal procedure available and used by the majority of property owners is chosen. If procedures can be undertaken simultaneously, it is assumed that they are. It is assumed that the parties involved are aware of all requirements and their sequence from the beginning. Time spent on gathering information is not considered. If time estimates differ

among sources, the median reported value is used.

Cost

Cost is recorded as a percentage of the property value, assumed to be equivalent to 50 times income per capita. Only official costs required by law are recorded, including fees, transfer taxes, stamp duties and any other payment to the property registry, notaries, public agencies or lawyers. Other taxes, such as capital gains tax or value added tax, are excluded from the cost measure. Both costs borne by the buyer and the seller are included. If cost estimates differ among sources, the median reported value is used.

QUALITY OF LAND ADMINISTRATION

The quality of land administration index is composed of five other indices: the reliability of infrastructure, transparency of information, geographic coverage, land dispute resolution and equal access to property rights (table 8.8). Data are collected for each economy's largest business city. For 11 economies the data are also collected for the second largest business city.

Reliability of infrastructure index

The reliability of infrastructure index has six components:

- How land titles are kept at the registry of the largest business city of the economy. A score of 2 is assigned if the majority of land titles are fully digital; 1 if the majority are scanned; 0 if the majority are kept in paper format.
- Whether there is an electronic database for checking for encumbrances.
 A score of 1 is assigned if yes; 0 if no.
- How maps of land plots are kept at the mapping agency of the largest business city of the economy. A score of 2 is assigned if the majority of maps are fully digital; 1 if the majority are scanned; 0 if the majority are kept in paper format.

- Whether there is a geographic information system—an electronic database for recording boundaries, checking plans and providing cadastral information. A score of 1 is assigned if yes; 0 if no.
- How the land ownership registry and mapping agency are linked. A score of 1 is assigned if information about land ownership and maps are kept in a single database or in linked databases; 0 if there is no connection between the different databases.
- How immovable property is identified.
 A score of 1 is assigned if there is a unique number to identify properties for the majority of land plots; 0 if there are multiple identifiers.

The index ranges from 0 to 8, with higher values indicating a higher quality of infrastructure for ensuring the reliability of information on property titles and boundaries. In Turkey, for example, the land registry offices in Istanbul maintain titles in a fully digital format (a score of 2) and have a fully electronic database to check for encumbrances (a score of 1). The Cadastral Directorate offices in Istanbul have digital maps (a score of 2), and the Geographical Information Directorate has a public portal allowing users to check the plans and cadastral information on parcels along with satellite images (a score of 1). Databases about land ownership and maps are linked to each other through the TAKBIS system, an integrated information system for the land registry offices and cadastral offices (a score of 1). Finally, there is a unique identifying number for properties (a score of 1). Adding these numbers gives Turkey a score of 8 on the reliability of infrastructure index.

Transparency of information index

The transparency of information index has 10 components:

 Whether information on land ownership is made publicly available. A score of 1 is assigned if information

TABLE 8.8 What do the indicators on the quality of land administration measure?

Reliability of infrastructure index (0-8)

Type of system for archiving information on land ownership

Availability of electronic database to check for encumbrances

Type of system for archiving maps

Availability of geographic information system

Link between property ownership registry and mapping system

Transparency of information index (0-6)

Accessibility of information on land ownership

Accessibility of maps of land plots

Publication of fee schedules, lists of registration documents, service standards

Availability of a specific and separate mechanism for complaints

Publication of statistics about the number of property transactions

Geographic coverage index (0-8)

Coverage of land registry at the level of the largest business city and the economy^a

Coverage of mapping agency at the level of the largest business city and the economy^a

Land dispute resolution index (0-8)

Legal framework for immovable property registration

Mechanisms to prevent and resolve land disputes

Equal access to property rights (-2-0)

Unequal ownership rights to property between unmarried men and women

Unequal ownership rights to property between married men and women

Quality of land administration index (0-30)

Sum of the reliability of infrastructure, transparency of information, geographic coverage, land dispute resolution indices and equal access to property rights

a. For 11 economies the data are also collected for the second largest business city.

on land ownership is accessible by anyone; 0 if access is restricted.

- Whether the list of documents required for completing the registration of property transactions is made publicly available. A score of 0.5 is assigned if the list of documents is accessible online or on a public board; 0 if it is not made available to the public or if it can be obtained only in person.
- Whether the fee schedule for completing the registration of property transactions is made publicly available. A score of 0.5 is assigned if the fee schedule is accessible online or on a public board free of charge; 0 if it is not made available to the public or if it can be obtained only in person.
- Whether the agency in charge of immovable property registration commits to a specific time frame for

- delivering a legally binding document that proves property ownership. A score of 0.5 is assigned if the service standard is accessible online or on a public board; 0 if it is not made available to the public or if it can be obtained only in person.
- Whether there is a specific and independent mechanism for filing complaints about a problem that occurred at the agency in charge of immovable property registration. A score of 1 is assigned if there is a specific and independent mechanism for filing a complaint; 0 if there is only a general mechanism or no mechanism.
- Whether there are publicly available official statistics tracking the number of transactions at the immovable property registration agency. A score of 0.5 is assigned if statistics are

- published about property transfers in the largest business city in the past calendar year at the latest on May 1st of the following year; 0 if no such statistics are made publicly available.
- Whether maps of land plots are made publicly available. A score of 0.5 is assigned if maps are accessible by anyone; 0 if access is restricted.
- Whether the fee schedule for accessing maps is made publicly available. A score of 0.5 is assigned if the fee schedule is accessible online or on a public board free of charge; 0 if it is not made available to the public or if it can be obtained only in person.
- Whether the mapping agency commits to a specific time frame for delivering an updated map. A score of 0.5 is assigned if the service standard is accessible online or on a public board; 0 if it is not made available to the public or if it can be obtained only in person.
- Whether there is a specific and independent mechanism for filing complaints about a problem that occurred at the mapping agency. A score of 0.5 is assigned if there is a specific and independent mechanism for filing a complaint; 0 if there is only a general mechanism or no mechanism.

The index ranges from 0 to 6, with higher values indicating greater transparency in the land administration system. In the Netherlands, for example, anyone who pays a fee can consult the land ownership database (a score of 1). Information can be obtained at the office, by mail or online using the Kadaster website (http:// www.kadaster.nl). Anyone can also get information online about the list of documents to submit for property registration (a score of 0.5), the fee schedule for registration (a score of 0.5) and the service standards (a score of 0.5). And anyone facing a problem at the land registry can file a complaint or report an error by filling out a specific form online (a score of 1). In addition, the Kadaster makes statistics about land transactions

available to the public, reporting a total of 39,849 property transfers in Amsterdam in 2017 (a score of 0.5). Moreover, anyone who pays a fee can consult online cadastral maps (a score of 0.5). It is also possible to get public access to the fee schedule for map consultation (a score of 0.5), the service standards for delivery of an updated plan (a score of 0.5) and a specific mechanism for filing a complaint about a map (a score of 0.5). Adding these numbers gives the Netherlands a score of 6 on the transparency of information index.

Geographic coverage index

The geographic coverage index has four components:

- How complete the coverage of the land registry is at the level of the largest business city. A score of 2 is assigned if all privately held land plots in the city are formally registered at the land registry; 0 if not.
- How complete the coverage of the land registry is at the level of the economy. A score of 2 is assigned if all privately held land plots in the economy are formally registered at the land registry; 0 if not.
- How complete the coverage of the mapping agency is at the level of the largest business city. A score of 2 is assigned if all privately held land plots in the city are mapped; 0 if not.
- How complete the coverage of the mapping agency is at the level of the economy. A score of 2 is assigned if all privately held land plots in the economy are mapped; 0 if not.

The index ranges from 0 to 8, with higher values indicating greater geographic coverage in land ownership registration and cadastral mapping. In Japan, for example, all privately held land plots are formally registered at the land registry in Tokyo and Osaka (a score of 2) and the economy as a whole (a score of 2). Also, all privately held land plots are mapped in both cities (a score of 2) and the economy as a whole (a score of 2). Adding these numbers gives

Japan a score of 8 on the geographic coverage index.

Land dispute resolution index

The land dispute resolution index assesses the legal framework for immovable property registration and the accessibility of dispute resolution mechanisms. The index has eight components:

- Whether the law requires that all property sale transactions be registered at the immovable property registry to make them opposable to third parties. A score of 1.5 is assigned if yes; 0 if no.
- Whether the formal system of immovable property registration is subject to a guarantee. A score of 0.5 is assigned if either a state or private guarantee over immovable property registration is required by law; 0 if no such guarantee is required.
- Whether there is a specific, out-of-court compensation mechanism to cover for losses incurred by parties who engaged in good faith in a property transaction based on erroneous information certified by the immovable property registry. A score of 0.5 is assigned if yes; 0 if no.
- Whether the legal system requires verification of the legal validity of the documents (such as the sales, transfer or conveyance deed) necessary for a property transaction. A score of 0.5 is assigned if there is a review of legal validity, either by the registrar or by a professional (such as a notary or a lawyer); 0 if there is no review.
- Whether the legal system requires verification of the identity of the parties to a property transaction. A score of 0.5 is assigned if there is verification of identity, either by the registrar or by a professional (such as a notary or a lawyer); 0 if there is no verification.
- Whether there is a national database to verify the accuracy of identity documents. A score of 1 is assigned if such a national database is available; 0 if not.

- How much time it takes to obtain a decision from a court of first instance (without an appeal) in a standard land dispute between two local businesses over tenure rights worth 50 times income per capita and located in the largest business city. A score of 3 is assigned if it takes less than one year; 2 if it takes between one and two years; 1 if it takes between two and three years; 0 if it takes more than three years.
- Whether there are publicly available statistics on the number of land disputes in the first instance. A score of 0.5 is assigned if statistics are published about land disputes in the economy in the past calendar year; 0 if no such statistics are made publicly available.

The index ranges from 0 to 8, with higher values indicating greater protection against land disputes. In the United Kingdom, for example, according to the Land Registration Act 2002 property transactions must be registered at the land registry to make them opposable to third parties (a score of 1.5). The property transfer system is guaranteed by the state (a score of 0.5) and has a compensation mechanism to cover losses incurred by parties who engaged in good faith in a property transaction based on an error by the registry (a score of 0.5). In accordance with the Proceeds of Crime Act 2002 and the Money Laundering Regulations 2007, a lawyer verifies the legal validity of the documents in a property transaction (a score of 0.5) and the identity of the parties (a score of 0.5). The United Kingdom has a national database to verify the accuracy of identity documents (a score of 1). In a land dispute between two British companies over the tenure rights of a property worth \$2,026,500, the Land Registration division of the Property Chamber (First-tier Tribunal) gives a decision in less than one year (a score of 3). Finally, statistics about land disputes are collected and published; there were a total of 1,154

land disputes in the country in 2017 (a score of 0.5). Adding these numbers gives the United Kingdom a score of 8 on the land dispute resolution index.

Equal access to property rights index

The equal access to property rights index has two components:

- Whether unmarried men and unmarried women have equal ownership rights to property. A score of -1 is assigned if there are unequal ownership rights to property; 0 if there is equality.
- Whether married men and married women have equal ownership rights to property. A score of -1 is assigned if there are unequal ownership rights to property; 0 if there is equality.

Ownership rights cover the ability to manage, control, administer, access, encumber, receive, dispose of and transfer property. Each restriction is considered if there is a differential treatment for men and women in the law considering the default marital property regime. For customary land systems, equality is assumed unless there is a general legal provision stating a differential treatment.

The index ranges from -2 to 0, with higher values indicating greater inclusiveness of property rights. In Mali, for example, unmarried men and unmarried women have equal ownership rights to property (a score of 0). The same applies to married men and women who can use their property in the same way (a score of 0). Adding these numbers gives Mali a score of 0 on the equal access to property rights index—which indicates equal property rights between men and women. By contrast, in Tonga unmarried men and unmarried women do not have equal ownership rights to property according to the Land Act [Cap 132], Sections 7, 45 and 82 (a score of -1). The same applies to married men and women who are not permitted to use their property in the same way according to the Land

Act [Cap 132], Sections 7, 45 and 82 (a score of -1). Adding these numbers gives Tonga a score of -2 on the equal access to property rights index—which indicates unequal property rights between men and women.

Quality of land administration index

The quality of land administration index is the sum of the scores on the reliability of infrastructure, transparency of information, geographic coverage, land dispute resolution and equal access to property indices. The index ranges from 0 to 30 with higher values indicating better quality of the land administration system.

If private sector entities were unable to register property transfers in an economy between June 2017 and May 2018, the economy receives a "no practice" mark on the procedures, time and cost indicators. A "no practice" economy receives a score of 0 on the quality of land administration index even if its legal framework includes provisions related to land administration.

REFORMS

The registering property indicator set tracks changes related to the efficiency and quality of land administration systems every year. Depending on the impact on the data, certain changes are classified as reforms and listed in the summaries of *Doing Business* reforms in 2017/18 section of the report in order to acknowledge the implementation of significant changes. Reforms are divided into two types: those that make it easier to do business and those changes that make it more difficult to do business. The registering property indicator set uses two criteria to recognize a reform.

First, the aggregate gap on the overall score of the indicator set is used to assess the impact of data changes. Any data update that leads to a change of 2% or more in the score gap is classified as a reform, except when the change is the result of automatic

official fee indexation to a price or wage index (for more details, see the chapter on the ease of doing business score and ease of doing business ranking). For example, if the implementation of a new electronic property registration system reduces time in a way that the overall gap decreases by 2% or more, such change is classified as a reform. Minor fee updates or other smaller changes in the indicators that have an aggregate impact of less than 2% on the gap are not classified as a reform, but their impact is still reflected in the most updated indicators for this indicator set.

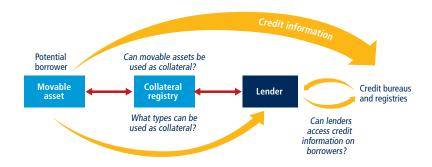
Second, the overall score on the quality of land administration is also considered as a criterion. Any change of 1 point or more on the overall quality score is acknowledged as a reform. For instance, the completion of the geographic coverage of the land registry of the business city (2 points) is considered as a reform.

The data details on registering property can be found for each economy at http://www.doingbusiness.org.

GETTING CREDIT

Doing Business measures the legal rights of borrowers and lenders with respect to secured transactions through one set of indicators and the reporting of credit information through another. The first measures whether certain features that facilitate lending exist within the applicable collateral and bankruptcy laws. The second measures the coverage, scope and accessibility of credit information available through credit reporting service providers such as credit bureaus or credit registries (figure 8.9). The ranking of economies on the ease of getting credit is determined by sorting their scores for getting credit. These scores are the sum of the scores for the strength of legal rights index and the depth of credit information index (figure 8.10).

FIGURE 8.9 Do lenders have credit information on entrepreneurs seeking credit? Is the law favorable to borrowers and lenders using movable assets as collateral?



LEGAL RIGHTS OF BORROWERS AND LENDERS

The data on the legal rights of borrowers and lenders are gathered through a questionnaire administered to financial lawyers and verified through analysis of laws and regulations as well as public sources of information on collateral and bankruptcy laws. Questionnaire responses are verified through several rounds of follow-up communication with respondents as well as by contacting third parties and consulting public sources. The questionnaire data are confirmed

FIGURE 8.10 Getting credit: collateral rules and credit information

Rankings are based on scores for the sum of two indicators



Note: Credit bureau coverage and credit registry coverage are measured but do not count for the rankings.

through teleconference calls or on-site visits in all economies.

Strength of legal rights index

The strength of legal rights index measures the degree to which collateral and bankruptcy laws protect the rights of borrowers and lenders and thus facilitate lending (table 8.9). For each economy it is first determined whether a unitary secured transactions system exists. Then two case scenarios, case A and case B, are used to determine how a nonpossessory security interest is created, publicized and enforced according to the law. Special emphasis is given to how the collateral registry operates (if registration of security interests is possible). The case scenarios involve a secured borrower, company ABC, and a secured lender, BizBank.

In some economies the legal framework for secured transactions will allow only case A or case B (not both) to apply. Both cases examine the same set of legal provisions relating to the use of movable collateral.

Several assumptions about the secured borrower (ABC) and lender (BizBank) are used:

- ABC is a domestic limited liability company (or its legal equivalent).
- ABC has up to 50 employees.

TABLE 8.9 What do the getting credit indicators measure?

Strength of legal rights index (0-12)

Protection of rights of borrowers and lenders through collateral laws (0–10)

Protection of secured creditors' rights through bankruptcy laws (0–2)

Depth of credit information index (0-8)

Scope and accessibility of credit information distributed by credit bureaus and credit registries (0–8)

Credit bureau coverage (% of adults)

Number of individuals and firms listed in the largest credit bureau as percentage of adult population

Credit registry coverage (% of adults)

Number of individuals and firms listed in a credit registry as percentage of adult population

- ABC has its headquarters and only base of operations in the economy's largest business city. For 11 economies the data are also collected for the second largest business city (table 8A.1).
- Both ABC and BizBank are 100% domestically owned.

case scenarios also involve assumptions. In case A, as collateral for the loan, ABC grants BizBank a nonpossessory security interest in one category of movable assets, for example, its machinery or its inventory. ABC wants to keep both possession and ownership of the collateral. In economies where the law does not allow nonpossessory security interests in movable property, ABC and BizBank use a fiduciary transfer-oftitle arrangement (or a similar substitute for nonpossessory security interests).

In case B, ABC grants BizBank a business charge, enterprise charge, floating charge or any charge that gives BizBank a security interest over ABC's combined movable assets (or as much of ABC's movable assets as possible). ABC keeps ownership and possession of the assets.

The strength of legal rights index covers functional equivalents to security interests in movable assets (such as financial leases and sales with retention of title) only in its first component, to assess how integrated or unified the economy's legal framework for secured transactions is.

The strength of legal rights index includes 10 aspects related to legal rights in collateral law and 2 aspects in bankruptcy law. A score of 1 is assigned for each of the following features of the laws:

- The economy has an integrated or unified legal framework for secured transactions that extends to the creation, publicity and enforcement of four functional equivalents to security interests in movable assets: fiduciary transfers of title; financial leases; assignments or transfers of receivables; and sales with retention of title.
- The law allows a business to grant a nonpossessory security right in a single category of movable assets (such as accounts receivable, tangible movable assets and inventory), without requiring a specific description of the collateral.
- The law allows a business to grant a nonpossessory security right in substantially all its movable assets, without requiring a specific description of the collateral.
- A security right can be given over future and after-acquired assets, and extends automatically to the products, proceeds and replacements of the original assets.
- All types of debts and obligations can be secured between the parties, and a general description of such debts and obligations is permitted in the collateral agreement and in registration documents.
- A collateral registry or registration institution for security interests granted over movable property by incorporated and nonincorporated entities is in operation, unified geographically and with an electronic database indexed by debtors' names.
- The collateral registry is a noticebased registry—a registry that files only a notice of the existence of a security interest (not the underlying

- documents) and does not perform a legal review of the transaction. The registry also publicizes functional equivalents to security interests.
- The collateral registry has modern features such as those that allow secured creditors (or their representatives) to register, search, amend or cancel security interests online.
- Secured creditors are paid first (for example, before tax claims and employee claims) when a debtor defaults outside an insolvency procedure.
- Secured creditors are paid first (for example, before tax claims and employee claims) when a business is liquidated.
- Secured creditors are subject to an automatic stay on enforcement procedures when a debtor enters a court-supervised reorganization procedure, but the law protects secured creditors' rights by providing clear grounds for relief from the automatic stay (for example, if the movable property is not used for the reorganization or sale of the business as a going concern, or if there is a risk to its existence) and setting a time limit for it.
- The law allows parties to agree in the collateral agreement that the lender may enforce its security right out of court; the law allows the assets to be sold through public or private auctions and permits the secured creditor to take the asset in satisfaction of the debt

The index ranges from 0 to 12, with higher scores indicating that collateral and bankruptcy laws are better designed to expand access to credit.

REFORMS

The strength of legal rights index tracks changes related to secured transactions and insolvency every year. Depending on the impact on the data, certain changes are classified as reforms and listed in the summaries of *Doing Business* reforms in 2017/18 section of the report in order to

acknowledge the implementation of significant changes. Reforms are divided in two types: those that make it easier to do business and those changes that make it more difficult to do business. The strength of legal rights index uses the following criteria to recognize a reform.

All changes in laws and regulations that have any impact on the economy's score on the existence of a secured transaction legal framework which regulates the creation, publicity and enforcement of nonpossessory security interests and their functional equivalents. Each year, new laws and amendments are evaluated to see if they facilitate obtaining credit by small and medium enterprises, allowing for maximum flexibility in the choice of assets which can be used as collateral. Guidelines, model rules, principles, recommendations and case law are excluded.

Reforms impacting the strength of legal rights index include amendments to or the introduction of a secured transactions act, insolvency code, or civil code as well as the establishment or modernization of any of the features of a collateral registry as measured by the indicators. For example, introducing a law which provides for a collateral registry and actually establishing that collateral registry—which is geographically centralized, unified for all types of movable assets and for both incorporated and non-incorporated entities searchable by debtor's name-would represent a reform with a 1 point increase and would therefore be acknowledged in the report.

CREDIT INFORMATION

The data on the reporting of credit information are built in two stages. First, banking supervision authorities and public information sources are surveyed to confirm the presence of a credit reporting service provider, such as a credit bureau or credit registry. Second, where applicable, a detailed questionnaire on the credit reporting service provider's structure, laws and associated

rules is administered to the entity itself. Questionnaire responses are verified through several rounds of follow-up communication with respondents at the credit reporting service provider as well as by contacting third parties and consulting public sources. The questionnaire data are confirmed through teleconference calls or on-site visits.

Depth of credit information index

The depth of credit information index measures rules and practices affecting the coverage, scope and accessibility of credit information available through either a credit bureau or a credit registry.

A score of 1 is assigned for each of the following eight features of the credit bureau or credit registry (or both):

- Data on firms and individuals are distributed.
- Both positive credit information (for example, original loan amounts, outstanding loan amounts and a pattern of on-time repayments) and negative information (for example, late payments and the number and amount of defaults) are distributed.
- Data from retailers or utility companies are distributed in addition to data from financial institutions.
- At least two years of historical data are distributed. Credit bureaus and registries that erase data on defaults as soon as they are repaid or distribute negative information more than 10 years after defaults are repaid receive a score of 0 for this component.
- Data on loan amounts below 1% of income per capita are distributed.
- By law, borrowers have the right to access their data in the largest credit bureau or registry in the economy. Credit bureaus and registries that charge more than 1% of income per capita for borrowers to inspect their data receive a score of 0 for this component.
- Banks and other financial institutions have online access to the credit information (for example, through a

- web interface, a system-to-system connection or both).
- Bureau or registry credit scores are offered as a value-added service to help banks and other financial institutions assess the creditworthiness of borrowers.

The index ranges from 0 to 8, with higher values indicating the availability of more credit information, from either a credit bureau or a credit registry, to facilitate lending decisions. If the credit bureau or registry is not operational or covers less than 5% of the adult population, the score on the depth of credit information index is 0.

In Lithuania, for example, both a credit bureau and a credit registry operate and cover more than 5% of the adult population. Both distribute data on firms and individuals (a score of 1). Although the credit registry does not distribute data on on-time repayments, the credit bureau distributes full positive and negative credit information (a score of 1). While the credit registry does not distribute data from retailers or utilities, the credit bureau does (a score of 1). Both distribute at least two years of historical data (a score of 1). Both the credit registry and the credit bureau distribute data on loan amounts below 1% of income per capita (a score of 1). Borrowers have the right to access their data in both the credit bureau and the credit registry free of charge once a year (a score of 1). Both entities provide data users access to databases through a web interface (a score of 1). Although the credit registry does not provide credit scores, the credit bureau does (a score of 1). Adding these numbers gives Lithuania a score of 8 on the depth of credit information index.

Credit bureau coverage

Credit bureau coverage reports the number of individuals and firms listed in a credit bureau's database as of January 1, 2018, with information on their borrowing history within the past five years, plus the number of individuals and firms that have

had no borrowing history in the past five years but for which a lender requested a credit report from the bureau in the period between January 2, 2017, and January 1, 2018. The number is expressed as a percentage of the adult population (the population age 15 to 64 in 2017 according to the World Bank's World Development Indicators). A credit bureau is defined as a private firm or nonprofit organization that maintains a database on the creditworthiness of borrowers (individuals or firms) in the financial system and facilitates the exchange of credit information among creditors. (Many credit bureaus support banking and overall financial supervision activities in practice, though this is not their primary objective.) Credit investigative bureaus that do not directly facilitate information exchange among banks and other financial institutions are not considered. If no credit bureau operates, the coverage value is 0.0%.

Credit registry coverage

Credit registry coverage reports the number of individuals and firms listed in a credit registry's database as of January 1, 2018, with information on their borrowing history within the past five years, plus the number of individuals and firms that have had no borrowing history in the past five years but for which a lender requested a credit report from the registry in the period between January 2, 2017, and January 1, 2018. The number is expressed as a percentage of the adult population (the population age 15 to 64 in 2017 according to the World Bank's World Development Indicators). A credit registry is defined as a database managed by the public sector, usually by the central bank or the superintendent of banks, that collects information on the creditworthiness of borrowers (individuals or firms) in the financial system and facilitates the exchange of credit information among banks and other regulated financial institutions (while their primary objective is to assist banking supervision). If no credit registry operates, the coverage value is 0.0%.

REFORMS

The depth of credit information index tracks changes related to the coverage, scope and accessibility of credit information available through either a credit bureau or a credit registry every year. Depending on the impact on the data, certain changes are classified as reforms and listed in the summaries of Doing Business reforms in 2017/18 section of the report to acknowledge the implementation of significant changes. Reforms are divided into two types: those that make it easier to do business and those changes that make it more difficult to do business. The credit information index uses three criteria to recognize a reform.

First, all changes in laws, regulations and practices that have any impact on the economy's score on the credit information index are classified as reforms. Examples of reforms impacting the index include measures to distribute positive credit data in addition to negative data, the distribution of credit data from utilities or retailers or the introduction of credit scores as a value-added service. Any change that improves the score of a given economy in any of the eight features of the index is considered a reform. Some reforms can have an impact in more than one feature. For example, the introduction of a new credit bureau covering more than 5% of the adult population that distributes information on firms and individuals, as well as positive and negative data and provides online access to data users, represents a 3-point increase in the index. In contrast, the introduction of legislation that guarantees borrowers' rights to access their data in the largest credit bureau or registry in the economy represents a reform with a 1-point increase in the index.

Second, changes that increase the coverage of the largest credit bureau or registry in an economy above 5% of the adult population may also be classified as reforms. According to the getting credit methodology, if the credit bureau

or registry is not operational or covers less than 5% of the adult population, the score on the depth of credit information index is 0. The impact of the reform will depend on the characteristics of the economy's credit reporting system as it relates to the eight features of the index. Expanded coverage that does not reach 5% of the adult population is not classified as a reform, but the impact is still reflected in the most up-to-date statistics.

Third, occasionally the credit information index will acknowledge legislative changes with no current impact on the data as reforms. This option is typically reserved to legislative changes of exceptional magnitude, such as the introduction of laws allowing the operation of credit bureaus or laws on personal data protection.

The data details on getting credit can be found for each economy at http://www.doingbusiness.org. The initial methodology was developed by Djankov, McLiesh and Shleifer (2007) and is adopted here with minor changes.

PROTECTING MINORITY INVESTORS

Doing Business measures the protection of minority investors from conflicts of interest through one set of indicators and shareholders' rights in corporate governance through another (table 8.10). The data come from a questionnaire administered to corporate and securities lawyers and are based on securities regulations, company laws, civil procedure codes and court rules of evidence. The ranking of economies on the strength of minority investor protections is determined by sorting their scores for protecting minority investors. These scores are the simple average of the scores for the extent of conflict of interest regulation index and the extent of shareholder governance index (figure 8.11).

PROTECTION OF SHAREHOLDERS FROM CONFLICTS OF INTEREST

The extent of conflict of interest regulation index measures the protection of shareholders against directors' misuse of corporate assets for personal gain by distinguishing three dimensions of regulation that address conflicts of interest: transparency of related-party transactions (extent of disclosure index), shareholders' ability to sue and hold directors liable for self-dealing (extent of director liability index) and access to evidence and allocation of legal expenses in shareholder litigation (ease of shareholder suits index). To make the data comparable across economies, several assumptions about the business and the transaction are used (figure 8.12).

Assumptions about the business

The business (Buyer):

- Is a publicly traded corporation listed on the economy's most important stock exchange. If there are fewer than 10 listed companies or if there is no stock exchange in the economy, it is assumed that Buyer is a large private company with multiple shareholders.
- Has a board of directors and a chief executive officer (CEO) who may legally act on behalf of Buyer where permitted, even if this is not specifically required by law.
- Has a supervisory board in economies with a two-tier board system on which Mr. James appointed 60% of the shareholder-elected members.
- Has not adopted bylaws or articles of association that go beyond the minimum requirements. Does not follow codes, principles, recommendations or guidelines that are not mandatory.
- Is a manufacturing company with its own distribution network.

Assumptions about the transaction

 Mr. James owns 60% of Buyer, sits on Buyer's board of directors and

TABLE 8.10 What do the protecting minority investors indicators measure?						
Extent of disclosure index (0–10)	Extent of shareholder rights index (0–10)					
Review and approval requirements for related-party transactions	Shareholders' rights and role in major corporate decisions					
Internal, immediate and periodic disclosure requirements for related-party transactions						
Extent of director liability index (0-10)	Extent of ownership and control index (0-10)					
Minority shareholders' ability to sue and hold interested directors liable for prejudicial related-party transactions	Governance safeguards protecting shareholders from undue board control and entrenchment					
Available legal remedies (damages, disgorgement of profits, disqualification, rescission of transactions)						
Ease of shareholder suits index (0–10)	Extent of corporate transparency index (0-10)					
Access to internal corporate documents	Corporate transparency on significant owners, executive compensation, annual meetings and audits					
Evidence obtainable during trial						
Allocation of legal expenses						
Extent of conflict of interest regulation index (0–10)	Extent of shareholder governance index (0–10)					
Simple average of the extent of disclosure, extent of director liability and ease of shareholder suits indices	Simple average of the extent of shareholder rights, extent of ownership and control and extent of corporate transparency indices					
Strength of minority investor protection index (0–10)						

Simple average of the extent of conflict of interest regulation and extent of shareholder governance indices

elected two directors to Buyer's five-member board.

- Mr. James also owns 90% of Seller, a company that operates a chain of retail hardware stores. Seller recently closed a large number of its stores.
- Mr. James proposes that Buyer purchase Seller's unused fleet of trucks to expand Buyer's distribution of its food products, a proposal to which Buyer agrees. The price is equal

to 10% of Buyer's assets and is higher than the market value.

- The proposed transaction is part of the company's principal activity and is not outside the authority of the company.
- Buyer enters into the transaction. All required approvals are obtained, and all required disclosures made—that is, the transaction was not entered into fraudulently.

■ The transaction causes damages to Buyer. Shareholders sue Mr. James and the executives and directors that approved the transaction.

Extent of disclosure index

The extent of disclosure index has five components:

- Which corporate body can provide legally sufficient approval for the transaction. A score of 0 is assigned if it is the CEO or the managing director alone; 1 if the board of directors, the supervisory board or shareholders must vote and Mr. James is permitted to vote; 2 if the board of directors or the supervisory board must vote and Mr. James is not permitted to vote; 3 if shareholders must vote and Mr. James is not permitted to vote.
- Whether an external body (an independent auditor, for example) must review the transaction before it takes place. A score of 0 is assigned if no; 1 if yes.
- Whether disclosure by Mr. James to the board of directors or the supervisory board is required. A score of 0 is assigned if no disclosure is required; 1 if a general disclosure of the existence of a conflict of interest is required without any specifics; 2 if full disclosure of all material facts relating to Mr. James's interest in the Buyer-Seller transaction is required.

FIGURE 8.11 Protecting minority investors: shareholders' rights in conflicts of interest and corporate governance

Rankings are based on scores for two indicators

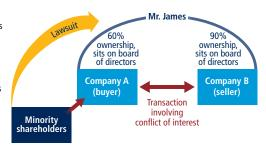


FIGURE 8.12 How well are minority shareholders protected from conflicts of interest?

Extent of disclosure
Disclosure and approval requirements

Extent of director liability
Ability to sue directors for damages

Ease of shareholder suits Access by shareholders to documents plus other evidence for trial



- Whether immediate disclosure of the transaction to the public, the regulator or the shareholders is required.³ A score of 0 is assigned if no disclosure is required; 1 if disclosure on the terms of the transaction is required but not on Mr. James's conflict of interest; 2 if disclosure on both the terms and Mr. James's conflict of interest is required.
- Whether disclosure in periodic filings (for example, annual reports) is required. A score of 0 is assigned if no disclosure on the transaction is required; 1 if disclosure on the terms of the transaction is required but not on Mr. James's conflict of interest; 2 if disclosure on both the terms and Mr. James's conflict of interest is required.

The index ranges from 0 to 10, with higher values indicating greater disclosure. In Poland, for example, the board of directors must approve the transaction and Mr. James is not allowed to vote (a score of 2). Poland does not require an external body to review the transaction (a score of O). Before the transaction Mr. James must disclose his conflict of interest to the other directors, but he is not required to provide specific information about it (a score of 1). Buyer is required to disclose immediately all information affecting the stock price, including the conflict of interest (a score of 2). In its annual report Buver must also disclose the terms of the transaction and Mr. James's ownership in Buyer and Seller (a score of 2). Adding these numbers gives Poland a score of 7 on the extent of disclosure index

Extent of director liability index

The extent of director liability index has seven components:⁴

Whether shareholders can sue directly or derivatively for the damage the transaction causes to the company. A score of 0 is assigned if suits are unavailable or are available only for shareholders holding more than 10% of the company's share capital; 1 if direct or derivative suits are available for shareholders holding 10% or less of share capital.

- Whether a shareholder plaintiff can hold Mr. James liable for the damage the Buyer-Seller transaction causes to the company. A score of 0 is assigned if Mr. James cannot be held liable or can be held liable only for fraud, bad faith or gross negligence; 1 if Mr. James can be held liable only if he influenced the approval of the transaction or was negligent; 2 if Mr. James can be held liable when the transaction is unfair or prejudicial to shareholders.
- Whether a shareholder plaintiff can hold other executives and directors (the CEO, members of the board of directors or members of the supervisory board) liable for the damage the transaction causes to the company. A score of 0 is assigned if they cannot be held liable or can be held liable only for fraud, bad faith or gross negligence; 1 if they can be held liable for negligence; 2 if they can be held liable when the transaction is unfair or prejudicial to shareholders.
- Whether Mr. James pays damages for the harm caused to the company upon a successful claim by the shareholder plaintiff. A score of 0 is assigned if no; 1 if yes.
- Whether Mr. James repays profits made from the transaction upon a successful claim by the shareholder plaintiff. A score of 0 is assigned if no; 1 if yes.
- Whether Mr. James is disqualified upon a successful claim by the shareholder plaintiff. A score of 0 is assigned if no; 1 if he is disqualified that is, barred from representing or holding a managerial position in any company for a year or more.
- Whether a court can void the transaction upon a successful claim by a shareholder plaintiff. A score of 0 is assigned if rescission is unavailable or is available only in case of fraud, bad faith or gross negligence; 1 if rescission is available when the transaction is oppressive or prejudicial to the other shareholders; 2 if rescission is available when the transaction is unfair or entails a conflict of interest.

The index ranges from 0 to 10, with higher values indicating greater liability of directors. In Austria, for example, derivative suits are available for shareholders holding 10% of share capital (a score of 1). Assuming that the prejudicial transaction was duly approved and disclosed, in order to hold Mr. James liable a plaintiff must prove that Mr. James influenced the approving body or acted negligently (a score of 1). To hold the other directors liable, a plaintiff must prove that they acted negligently (a score of 1). If Mr. James is found liable, he must pay damages (a score of 1) and is required to disgorge his profits (a score of 1). Mr. James, however, cannot be disqualified (a score of 0). The prejudicial transaction cannot be voided (a score of 0). Adding these numbers gives Austria a score of 5 on the extent of director liability index.

Ease of shareholder suits index

The ease of shareholder suits index has six components:

- Whether shareholders owning 10% of the company's share capital have the right to inspect the Buyer-Seller transaction documents before filing a suit. Alternatively, whether they can request that a government inspector investigate the Buyer-Seller transaction without filing a suit. A score of 0 is assigned if no; 1 if yes.
- What range of documents is available to the shareholder plaintiff from the defendant and witnesses during trial. A score of 1 is assigned for each of the following types of documents available: information that the defendant has indicated she/he intends to rely on for her/his defense; information that directly proves specific facts in the plaintiff's claim; and any information relevant to the subject matter of the claim.
- Whether the plaintiff can obtain categories of relevant documents from the defendant without identifying each document specifically. A score of 0 is assigned if no; 1 if yes.
- Whether the plaintiff can directly examine the defendant and

witnesses during trial. A score of 0 is assigned if no; 1 if yes, with prior approval of the questions by the judge or if the judge can set aside questions for any reason; 2 if yes, without prior approval.

- Whether the standard of proof for civil suits is lower than that for a criminal case. A score of 0 is assigned if no; 1 if yes.
- Whether shareholder plaintiffs can recover their legal expenses from the company. A score of 0 is assigned if no; 1 if plaintiffs can recover their legal expenses from the company upon a successful outcome of their legal action; 2 if plaintiffs can recover their legal expenses from the company regardless of the outcome of their legal action.

The index ranges from 0 to 10, with higher values indicating greater powers of shareholders to challenge the transaction. In Croatia, for example, a shareholder holding 10% of Buyer's shares can request that a government inspector review suspected mismanagement by Mr. James and the CEO without filing suit in court (a score of 1). The plaintiff can access documents that the defendant intends to rely on for his defense (a score of 1). The plaintiff must specifically identify the documents being sought (for example, the Buyer-Seller purchase agreement of July 15, 2015) and cannot simply request categories (for example, all documents related to the transaction) (a score of 0). The plaintiff can examine the defendant and witnesses during trial, without prior approval of the questions by the court (a score of 2). The standard of proof for civil suits is the preponderance of the evidence, while the standard for a criminal case is beyond a reasonable doubt (a score of 1). The plaintiff can recover legal expenses from the company only upon a successful outcome of the legal action (a score of 1). Adding these numbers gives Croatia a score of 6 on the ease of shareholder suits index.

Extent of conflict of interest regulation index

The extent of conflict of interest regulation index is the average of the extent of disclosure index, the extent of director liability index and the ease of shareholder suits index. The index ranges from 0 to 10, with higher values indicating stronger regulation of conflicts of interest.

SHAREHOLDERS' RIGHTS IN CORPORATE GOVERNANCE

The extent of shareholder governance index measures shareholders' rights in corporate governance by distinguishing three dimensions of good governance: shareholders' rights and role in major corporate decisions (extent of shareholder rights index), governance safeguards protecting shareholders from undue board control and entrenchment (extent of ownership and control index) and transparency on ownership stakes, compensation, audits and financial prospects (extent of corporate transparency index). The index also measures whether a subset of relevant rights and safeguards are available in limited companies.

Assumptions about the business

- The business (Buyer) is a publicly traded corporation listed on the economy's most important stock exchange. If there is no stock exchange in the economy, it is assumed that Buyer is a large private company with multiple shareholders. Examples of company forms that can be listed and have a large number of shareholders include: the Joint Stock Company (JSC), the Public Limited Company (PLC), the C Corporation, the Societas Europaea (SE), the Aktiengesellschaft (AG) and the Société Anonyme/Sociedad Anónima (SA).
- In 10 of the questions, the assessment is made "assuming that Buyer is a limited company." Buyer is instead a limited liability company or its functional equivalent: a distinct and simpler company form that cannot offer shares to the public. Examples include the Private Limited

Company (Ltd), the Limited Liability Company (LLC), the Sociedad de Responsabilidad Limitada (SRL), the Gesellschaft mit beschränkter Haftung (GmbH) and the Société à Responsabilité Limitée (SARL).

Extent of shareholder rights index

For each component of the extent of shareholder rights index, a score of 0 is assigned if the answer is no; 1 if yes. The index has 10 components:

- Whether the sale of 51% of Buyer's assets requires shareholder approval.
- Whether shareholders representing 10% of Buyer's share capital have the right to call for a meeting of shareholders.
- Whether Buyer must obtain its shareholders' approval every time it issues new shares.
- Whether shareholders automatically receive preemption rights when Buyer issues new shares.
- Whether shareholders elect and dismiss the external auditor.
- Whether changes to the rights of a class of shares are only possible if the holders of the affected shares approve.
- Assuming that Buyer is a limited company, whether the sale of 51% of Buyer's assets requires member approval.
- Assuming that Buyer is a limited company, whether members representing 10% have the right to call for a meeting of members.
- Assuming that Buyer is a limited company, whether all or almost all members must consent to add a new member.
- Assuming that Buyer is a limited company, whether members must first offer their interest to the existing members before they can sell to non-members.

Extent of ownership and control index

For each component of the extent of ownership and control index, a score of

O is assigned if the answer is no; 1 if yes. The index has 10 components:

- Whether the same individual cannot be appointed CEO and chairperson of the board of directors.
- Whether the board of directors must include independent nonexecutive board members.
- Whether shareholder can remove members of the board of directors without cause before the end of their term.
- Whether the board of directors must have an audit committee.
- Whether a potential acquirer must make a tender offer to all shareholders upon acquiring 50% of Buyer.
- Whether Buyer must pay declared dividends within a maximum period set by law.
- Whether a subsidiary cannot acquire shares issued by its parent company.
- Assuming that Buyer is a limited company, whether it must have a mechanism to resolve disagreements among members.
- Assuming that Buyer is a limited company, whether a potential acquirer must make a tender offer to all members upon acquiring 50% of Buyer.
- Assuming that Buyer is a limited company, whether Buyer must distribute profits within a maximum period set by law.

Extent of corporate transparency index

For each component of the extent of corporate transparency index, a score of 0 is assigned if the answer is no; 1 if yes. The index has 10 components:

- Whether Buyer must disclose direct and indirect beneficial ownership stakes representing 5%.
- Whether Buyer must disclose information about board members' primary employment and directorships in other companies.
- Whether Buyer must disclose the compensation of individual managers.
- Whether a detailed notice of general meeting must be sent 21 calendar days before the meeting.

- Whether shareholders representing 5% of Buyer's share capital can put items on the general meeting agenda.
- Whether Buyer's annual financial statements must be audited by an external auditor.
- Whether Buyer must disclose its audit reports to the public.
- Assuming that Buyer is a limited company, whether members must meet at least once a year.
- Assuming that Buyer is a limited company, whether members representing 5% can put items on the meeting agenda.
- Assuming that Buyer is a limited company larger than a threshold set by law, whether its annual financial statements must be audited by an external auditor.

Extent of shareholder governance index

The extent of shareholder governance index is the average of the extent of shareholder rights index, the extent of ownership and control index and the extent of corporate transparency index. The index ranges from 0 to 10, with higher values indicating stronger rights of shareholders in corporate governance.

REFORMS

The protecting minority investors indicator set captures changes related to the regulation of related-party transactions as well as corporate governance every year. Depending on the impact on the data, certain changes are listed in the summaries of *Doing Business* reforms in 2017/18 section of the report in order to acknowledge the implementation of significant changes. They are divided into two types: reforms that make it easier to do business and changes that make it more difficult to do business. The protecting minority investors indicator set uses the following criteria to recognize a reform.

All legislative and regulatory changes that impact the score assigned to a given economy on any of the 48 questions comprising the six indicators on minority investor protection are classified as a reform. The change must be mandatory, meaning that failure to comply allows shareholders to sue in court or for sanctions to be leveled by a regulatory body such as the company registrar, the capital market authority or the securities and exchange commission. Guidelines, model rules, principles, recommendations and duties to explain in case of non-compliance are excluded. When a change exclusively affects companies that are listed on the stock exchange, it will be captured only if the stock exchange has 10 or more equity listings. If the economy has no stock exchange or a stock exchange with less than 10 equity listings, the change is taken into account only if it affects companies irrespective of whether their shares are listed or not.

Reforms impacting the protecting minority investors indicator set include amendments to or the introduction of a new companies act, commercial code, securities regulation, code of civil procedure, court rules, law, decree, order, supreme court decision, or stock exchange listing rule. The changes must affect the rights and duties of issuers, company managers, directors and shareholders in connection with related-party transactions or, more generally, the aspects of corporate governance measured by the indicators. For example, in a given economy, related-party transactions have to be approved by the board of directors including board members who have a personal financial interest in seeing the transaction succeed. This economy introduces a law requiring that related-party transactions be approved instead by a general meeting of shareholders and that excludes shareholders with conflicting interests from participating in the vote. This law would result in a 2-point increase on the corresponding question in the extent of disclosure index and would therefore be acknowledged in the report.

The data details on protecting minority investors can be found for each economy at http://www.doingbusiness.org. The initial

methodology was developed by Djankov, La Porta and others (2008).

PAYING TAXES

Doing Business records the taxes and mandatory contributions that a mediumsize company must pay in a given year as well as measures of the administrative burden of paying taxes and contributions and complying with postfiling procedures (figure 8.13). The project was developed and implemented in cooperation with PwC.5 Taxes and contributions measured include the profit or corporate income tax. social contributions and labor taxes paid by the employer, property taxes, property transfer taxes, dividend tax, capital gains tax, financial transactions tax, waste collection taxes, vehicle and road taxes, and any other small taxes or fees.

The ranking of economies on the ease of paying taxes is determined by sorting their scores for paying taxes. These scores are the simple average of the scores for each of the component indicators (figure 8.14), with a threshold and a nonlinear transformation applied to one of the component indicators, the total tax and contribution rate.⁶ The threshold is defined as the total tax and contribution rate at the 15th percentile of the overall distribution for all years included in the analysis up to and including *Doing*

Business 2015, which is 26.1%. All economies with a total tax and contribution rate below this threshold receive the same score as the economy at the threshold.

The threshold is not based on any economic theory of an "optimal tax rate" that minimizes distortions or maximizes efficiency in an economy's overall tax system. Instead, it is mainly empirical in nature, set at the lower end of the distribution of tax rates levied on medium-size enterprises in the manufacturing sector as observed through the paying taxes indicators. This reduces the bias in the total tax and contribution rate indicator toward economies that do not need to levy significant taxes on companies like the Doing Business standardized case study company because they raise public revenue in other ways—for example, through taxes on foreign companies, through taxes on sectors other than manufacturing or from natural resources (all of which are outside the scope of the methodology).

Doing Business measures all taxes and contributions that are government mandated (at any level—federal, state or local) and that apply to the standardized business and have an impact in its financial statements. In doing so, Doing Business goes beyond the traditional definition of a tax. As defined for the purposes of government national

accounts, taxes include only compulsory, unrequited payments to general government. Doing Business departs from this definition because it measures imposed charges that affect business accounts, not government accounts. One main difference relates to labor contributions. The Doing Business measure includes government-mandated contributions paid by the employer to a requited private pension fund or workers' insurance fund. It includes, for example, Australia's compulsory superannuation guarantee and workers' compensation insurance. For the purpose of calculating the total tax and contribution rate (defined below), only taxes borne are included. For example, value added taxes (VAT) are generally excluded (provided that they are not irrecoverable) because they do not affect the accounting profits of the business-that is, they are not reflected in the income statement. They are, however, included for the purpose of the compliance measures (time and payments), as they add to the burden of complying with the tax system.

Doing Business uses a case scenario to measure the taxes and contributions paid by a standardized business and the complexity of an economy's tax compliance system. This case scenario uses a set of financial statements and assumptions about the transactions made over the course of the year. In each economy

FIGURE 8.13 What are the time, total tax and contribution rate and number of payments necessary for a local medium-size company to pay all taxes and how efficient is it for a local medium-size company to comply with postfiling processes?

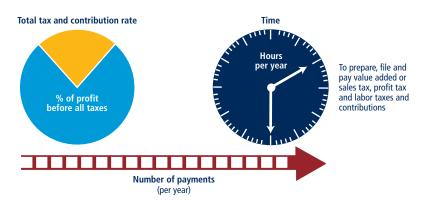




FIGURE 8.14 Paying taxes: tax compliance for a local manufacturing company

Rankings are based on scores for four indicators



Score on: number of hours to comply with VAT refund, number of weeks to obtain VAT refund, number of hours to comply with corporate income tax correction, number of weeks to complete a corporate income tax correction

Number of tax payments per year

Note: All economies below the threshold receive the same score in the total tax and contribution rate component as the economies at the threshold. If both VAT and corporate income tax apply, the postfiling index is the simple average of the scores for each of the four components: time to comply with VAT refund, time to obtain VAT refund, time to comply with corporate income tax correction and time to complete a corporate income tax correction. If only VAT or corporate income tax correction, if only VAT or corporate income tax applies, the postfiling index is the simple average of the scores for only the two components pertaining to the applicable tax. If neither VAT nor corporate income tax applies, the postfiling index is not included in the ranking of the ease of paying taxes.

tax experts from a number of different firms (in many economies these include PwC) compute the taxes and mandatory contributions due in their jurisdiction based on the standardized case study facts. Information is also compiled on the frequency of filing and payments, the time taken to comply with tax laws in an economy, the time taken to request and process a VAT refund claim and the time taken to comply with and complete a corporate income tax correction. To make the data comparable across economies, several assumptions about the business and the taxes and contributions are used.

Assumptions about the business

The business:

Is a limited liability, taxable company.
 If there is more than one type of

- limited liability company in the economy, the limited liability form most common among domestic firms is chosen. The most common form is reported by incorporation lawyers or the statistical office.
- Started operations on January 1, 2016.
 At that time the company purchased all the assets shown in its balance sheet and hired all its workers.
- Operates in the economy's largest business city. For 11 economies the data are also collected for the second largest business city (table 8A.1).
- Is 100% domestically owned and has five owners, all of whom are natural persons.
- At the end of 2016, has a start-up capital of 102 times income per capita.
- Performs general industrial or commercial activities. Specifically, it produces ceramic flowerpots and sells them at retail. It does not participate in foreign trade (no import or export) and does not handle products subject to a special tax regime, for example, liquor or tobacco.
- At the beginning of 2017, owns two plots of land, one building, machinery, office equipment, computers and one truck and leases one truck.
- Does not qualify for investment incentives or any benefits apart from those related to the age or size of the company.
- Has 60 employees—4 managers. 8 assistants and 48 workers. All are nationals, and one manager is also an owner. The company pays for additional medical insurance for employees (not mandated by any law) as an additional benefit. In addition, in some economies reimbursable business travel and client entertainment expenses are considered fringe benefits. When applicable, it is assumed that the company pays the fringe benefit tax on this expense or that the benefit becomes taxable income for the employee. The case study assumes no additional salary additions for meals, transportation, education

- or others. Therefore, even when such benefits are frequent, they are not added to or removed from the taxable gross salaries to arrive at the labor tax or contribution calculation.
- Has a turnover of 1,050 times income per capita.
- Makes a loss in the first year of operation.
- Has a gross margin (pretax) of 20% (that is, sales are 120% of the cost of goods sold).
- Distributes 50% of its net profits as dividends to the owners at the end of the second year.
- Sells one of its plots of land at a profit at the beginning of the second year.
- Is subject to a series of detailed assumptions on expenses and transactions to further standardize the case. For example, the owner who is also a manager spends 10% of income per capita on traveling for the company (20% of this owner's expenses are purely private, 20% are for entertaining customers, and 60% are for business travel). All financial statement variables are proportional to 2012 income per capita (this is an update from Doing Business 2013 and previous years' reports, where the variables were proportional to 2005 income per capita). For some economies a multiple of two or three times income per capita has been used to estimate the financial statement variables.7 The 2012 income per capita was not sufficient to bring the salaries of all the case study employees up to the minimum wage thresholds that exist in these economies.

Assumptions about the taxes and contributions

• All the taxes and contributions recorded are those paid in the second year of operation (calendar year 2017). A tax or contribution is considered distinct if it has a different name or is collected by a different agency. Taxes and contributions with the same name and agency, but charged at different rates depending on the business, are counted as the same tax or contribution.

■ The number of times the company pays taxes and contributions in a year is the number of different taxes or contributions multiplied by the frequency of payment (or withholding) for each tax. The frequency of payment includes advance payments (or withholding) as well as regular payments (or withholding).

Tax payments

The tax payments indicator reflects the total number of taxes and contributions paid, the method of payment, the frequency of payment, the frequency of filing and the number of agencies involved for the standardized case study company during the second year of operation (table 8.11). It includes taxes withheld by the company, such as sales tax. VAT and employee-borne labor taxes. These taxes are traditionally collected by the company from the consumer or employee on behalf of the tax agencies. Although they do not affect the income statements of the company, they add to the administrative burden of complying with the tax system and so are included in the tax payments measure.

The number of payments takes into account electronic filing. Where full electronic filing and payment is allowed and it is used by the majority of medium-size businesses, the tax is counted as paid once a year even if filings and payments are more frequent. For payments made through third parties, such as tax on interest paid by a financial institution or fuel tax paid by a fuel distributor, only one payment is included even if payments are more frequent.

Where two or more taxes or contributions are filed for and paid jointly using the same form, each of these joint payments is counted once. For example, if mandatory health insurance contributions and mandatory pension contributions are filed for and paid together, only one of

these contributions would be included in the number of payments.

Time

Time is recorded in hours per year. The indicator measures the time taken to prepare, file and pay three major types of taxes and contributions: the corporate income tax, value added or sales tax, and labor taxes, including payroll taxes and social contributions. Preparation time includes the time to collect all information necessary to compute the tax payable and to calculate the amount payable. If separate accounting books must be kept for tax purposes—or separate calculations made-the time associated with these processes is included. This extra time is included only if the regular accounting work is not enough to fulfill the tax accounting requirements. Filing time includes the time to complete all necessarv tax return forms and file the relevant returns at the tax authority. Payment time considers the hours needed to make the payment online or in person. Where taxes and contributions are paid in person, the time includes delays while waiting.

Total tax and contribution rate

The total tax and contribution rate measures the amount of taxes and mandatory contributions borne by the business in the second year of operation, expressed as a share of commercial profit. Doing Business 2019 reports the total tax and contribution rate for calendar year 2017. The total amount of taxes and contributions borne is the sum of all the different taxes and contributions payable after accounting for allowable deductions and exemptions. The taxes withheld (such as personal income tax) or collected by the company and remitted to the tax authorities (such as VAT, sales tax or goods and service tax) but not borne by the company are excluded. The taxes included can be divided into five categories: profit or corporate income tax, social contributions and labor taxes paid by the employer (for which all mandatory contributions are included,

TABLE 8.11 What do the paying taxes indicators measure?

Tax payments for a manufacturing company in 2017 (number per year adjusted for electronic and joint filing and payment)

Total number of taxes and contributions paid, including consumption taxes (value added tax, sales tax or goods and service tax)

Method and frequency of filing and payment

Time required to comply with three major taxes (hours per year)

Collecting information and computing the tax payable

Completing tax return forms, filing with proper agencies

Arranging payment or withholding

Preparing separate mandatory tax accounting books, if required

Total tax and contribution rate (% of profit before all taxes)

Profit or corporate income tax

Social contributions and labor taxes paid by the employer

Property and property transfer taxes

Dividend, capital gains and financial transactions taxes

Waste collection, vehicle, road and other taxes

Postfiling index

Compliance time of a VAT refund process

Time to receive a VAT refund

Compliance time of correcting an error in the corporate income tax return including compliance with an audit process if applicable

Time to complete a corporate income tax correction

even if paid to a private entity such as a requited pension fund), property taxes, turnover taxes and other taxes (such as municipal fees and vehicle taxes). Fuel taxes are no longer included in the total tax and contribution rate because of the difficulty of computing these taxes in a consistent way for all economies covered. The fuel tax amounts are in most cases very small, and measuring these amounts is often complicated because they depend on fuel consumption. Fuel taxes continue to be counted in the number of payments.

The total tax and contribution rate is designed to provide a comprehensive measure of the cost of all the taxes a business bears. It differs from the

statutory tax rate, which merely provides the factor to be applied to the tax base. In computing the total tax and contribution rate, the actual tax or contribution payable is divided by commercial profit. Data for Iraq are provided as an example (table 8.12).

Commercial profit is essentially net profit before all taxes and contributions borne. It differs from the conventional profit before tax, reported in financial statements. In computing profit before tax, many of the taxes borne by a firm are deductible. In computing commercial profit, these taxes are not deductible. Commercial profit therefore presents a clear picture of the actual profit of a business before any of the taxes it bears in the course of the fiscal year.

Commercial profit is computed as sales minus cost of goods sold, minus gross salaries, minus administrative expenses, minus other expenses, minus provisions, plus capital gains (from the property sale) minus interest expense, plus interest income and minus commercial depreciation. To compute the commercial depreciation, a straight-line depreciation method is applied, with the following rates: 0% for the land, 5% for the building, 10% for the machinery, 33% for the computers, 20% for the office equipment, 20% for the truck and 10% for business development expenses.

Commercial profit amounts to 59.4 times income per capita.

The methodology for calculating the total tax and contribution rate is broadly consistent with the Total Tax Contribution framework developed by PwC and the calculation within this framework for taxes borne. But while the work undertaken by PwC is usually based on data received from the largest companies in the economy, *Doing Business* focuses on a case study for a standardized medium-size company.

Postfiling index

The postfiling index is based on four components—time to comply with VAT refund, time to obtain VAT refund, time to comply with a corporate income tax correction and time to complete a corporate income tax correction. If both VAT and corporate income tax apply, the postfiling index is the simple average of the scores for each of the four components. If only VAT or corporate income tax applies, the postfiling index is the simple average of the scores for only the two components pertaining to the applicable tax. If neither VAT nor corporate income tax applies, the postfiling index is not included in the ranking of the ease of paying taxes.

The four components include the time to comply with and complete a tax audit

when applicable (see details below). The definition of a tax audit includes any interaction between the taxpayer and the tax authority post filing of the tax return and payment of the tax liability due, including informal inquiries, formal inquiries and formal tax audits to verify whether such taxpayers have correctly assessed and reported their tax liability and fulfilled other obligations.

The indicators are based on expanded case study assumptions.

Assumptions about the VAT refund process

- In June 2017, TaxpayerCo. makes a large capital purchase: one additional machine for manufacturing pots.
- The value of the machine is 65 times income per capita of the economy.
- Sales are equally spread per month (that is, 1,050 times income per capita divided by 12).
- Cost of goods sold are equally expensed per month (that is, 875 times income per capita divided by 12).
- The seller of the machinery is registered for VAT.
- Excess input VAT incurred in June will be fully recovered after four consecutive months if the VAT rate is the same for inputs, sales and the machine and the tax reporting period is every month.

TABLE 8.12 Computing the total tax and contribution rate for Iraq								
	Statutory rate r (%)	Taxable base <i>b</i> (ID)	Actual tax payable a = r x b (ID)	Commercial profit* c	Total tax and contribution rate $t = a/c$ (%)			
Corporate income tax (taxable income)	15	452,461,855	67,869,278	453,188,210	14.98			
Employer paid—Social security contributions (taxable wages)	12	511,191,307	61,342,957	453,188,210	13.54			
Employee paid—Social security contributions (taxable wages)	5.00	511,191,307			Not included			
Stamp duty on contracts	Fixed fee	Varies	Small amount		Small amount			
Real Estate Ownership Transfer tax	0–6	Value of property	10,480,197	453,188,210	2.31			
Total			139,692,432		30.82			

Source: Doing Business database.

Note: Commercial profit is assumed to be 59.4 times income per capita. ID is Iraqi dinar.

^{*} Profit before all taxes borne.

■ Input VAT will exceed output VAT in June 2017 (table 8.13).

Assumptions about the corporate income tax correction process

- An error in the calculation of the income tax liability (for example, use of incorrect tax depreciation rates, or incorrectly treating an expense as tax deductible) leads to an incorrect income tax return and consequently an underpayment of corporate income tax.
- TaxpayerCo. discovered the error and voluntarily notified the tax authority of the error in the corporate income tax return.
- The value of the underpaid income tax liability is 5% of the corporate income tax liability due.
- TaxpayerCo. submits the corrected information after the deadline for submitting the annual tax return, but within the tax assessment period.

Time to comply with VAT refund

Time is recorded in hours. The indicator has two parts:

- The process of claiming a VAT refund. Time includes: time spent by TaxpayerCo. on gathering VAT information from internal sources, including time spent on any additional analysis of accounting information and calculating the VAT refund amount; time spent by TaxpayerCo. on preparing the VAT refund claim; time spent by TaxpayerCo. preparing any additional documents that are needed to substantiate the claim for the VAT refund; time spent submitting the VAT refund claim and additional documents if that submission is done separately from the submission of the standard VAT return; time spent making representation at the tax office if required; and time spent by TaxpayerCo. completing any other mandatory activities or tasks associated with the VAT refund (table 8.13).
- The process of a VAT audit. This is captured if companies with a request

TABLE 8.13 Computing the value of the VAT input tax credit for Albania							
	VAT rate <i>R</i>	Output VAT R x Sales	Input VAT (R x A + R x B)				
Sales = ALL 37,398,864.84	20%	ALL 7,479,772.97					
Capital purchase (A) = ALL 27,782,013.88	20%		ALL 5,556,402.78				
Raw material expenses (B) = ALL 31,165,720.70	20%		ALL 6,233,144.14				
VAT refund $(R \times A + R \times B) - (R \times Sales)$			ALL 4,309,773.95				

Source: Doing Business database. Note: ALL is Albanian lek.

for a VAT cash refund due to a capital purchase are pooled into additional review in 50% or more of cases. Time includes: time spent by TaxpayerCo. on gathering information and preparing any documentation (information such as receipts, financial statements, pay stubs) as required by the tax auditor; time spent by TaxpayerCo. on submitting the documents requested by the auditor.

A total estimate of zero hours is recorded if the process of claiming a VAT refund is done automatically within the standard VAT return without the need to complete any additional section or part of the return, no additional documents or tasks are required as a result of the input tax credit and, in 50% or more of similar cases, the company is not subjected to an audit.

An estimate of half an hour is recorded for submission of documents if the submission is done electronically and is a matter of minutes. An estimate of zero hours is recorded in the case of a field audit if documents are submitted in person and at the taxpayer's premises.

In Kosovo, for example, taxpayers spend 27 hours complying with the process of claiming a VAT refund. Taxpayers request the VAT refund in the standard VAT return. Taxpayers spend two hours gathering information from internal sources and accounting records to calculate the

amount of the VAT refund. There is no additional time for preparing the refund claim because taxpayers indicate in the online VAT return that they want the outstanding VAT balance to be refunded. Taxpayers must also prepare and have available for review all purchase and sales invoices for the past three months, a business explanation of VAT overpayment for large purchases or investments, bank statements, any missing tax declaration and a copy of fiscal and VAT certificates. Taxpayers spend four hours preparing these additional documents. These documents are submitted electronically at the same time as the submission of the VAT return. Taxpayers must also appear in person at the tax office to explain the VAT refund claim and the reasons for the excess input VAT in the month of June. This takes three hours. Additionally, the claim for a VAT refund would trigger a full audit at the tax office. Taxpayers spend 16 hours preparing the documents requested by the auditor including purchase and sales invoices, bills, bank transactions, records on accounting software, tax returns and contracts. Taxpayers submit the documents to the auditor in person at the tax office (two hours for submission).

Time to obtain VAT refund

Time is recorded in weeks. Time measures the total waiting time to receive a VAT refund from the moment the request has been submitted. If companies with a request for a VAT cash refund due to

a capital purchase are pooled into additional review in 50% or more of cases. time includes time to start the audit from the moment of claiming the VAT refund, time spent by TaxpayerCo. interacting with the auditor from the moment an audit begins until there are no further interactions between TaxpayerCo. and the auditor (including the various rounds of interactions between TaxpayerCo. and the auditor), time spent waiting for the tax auditor to issue the final audit decision from the moment TaxpaverCo. has submitted all relevant information and documents and there are no further interactions between TaxpaverCo. and the auditor and time spent waiting for the release of the VAT refund payment from the moment the final audit decision has been issued by the auditor.

Time also includes an average waiting time to submit the refund claim. The average waiting time to submit the refund claim is half a month if the VAT refund claim is filed monthly. The average waiting time to submit the refund claim is one month if the VAT refund claim is filed bimonthly. The average waiting time to submit the refund claim is one and a half months if the VAT refund claim is filed quarterly. The average waiting time to submit the refund claim is three months if the VAT refund claim is filed semi-annually. The average waiting time to submit the refund claim is six months if the VAT refund claim is filed annually.

Time includes the mandatory carry forward time before a VAT refund in cash can be paid. The carry forward time is zero if there is no mandatory carry forward period.

In Albania, for example, it takes 37 weeks to receive a VAT refund. The request for a VAT refund triggers an audit by the tax authorities. It takes four weeks for the tax authority to start the audit. Taxpayers spend 8.6 weeks interacting with the auditor and wait four weeks until the final assessment is issued. Taxpayers only receive the VAT refund after the audit is

completed. Taxpayers wait five weeks for the release of the VAT refund payment. In Albania the taxpayers must carry forward the VAT refund for three consecutive VAT accounting periods (three months in the case of Albania) before a refund in cash is requested. The three months (13 weeks) carry forward period is included in the total time to receive a VAT refund. The VAT return is filed monthly and thus 0.5 month (2.1 weeks) is included in the total time to receive a VAT refund.

If an economy does not have a VAT, the economy will not be scored on the two indicators for a VAT refund process time to comply with VAT refund and time to obtain VAT refund. This is the case in Bahrain. If an economy has a VAT and the purchase of a machine is not subject to VAT, the economy will not be scored on time to comply with VAT refund and time to obtain VAT refund. This is the case in Sierra Leone. If an economy has a VAT that was introduced in calendar year 2017 and there is not sufficient data to assess the refund process, the economy will not be scored on time to comply with VAT refund and time to obtain VAT refund.

If an economy has a VAT but the ability to claim a refund is restricted to specific categories of taxpayers that do not include the case study company, the economy is assigned a score of O for time to comply with VAT refund and time to obtain VAT refund. In Bolivia, for example, only exporters are eligible to request a VAT refund. As a result, Bolivia receives a score of O for time to comply with VAT refund and time to obtain VAT refund. If an economy has a VAT and the case study company is eligible to claim a refund but cash refunds do not occur in practice, the economy is assigned a score of O for time to comply with VAT refund and time to obtain VAT refund. This is the case in Central African Republic. If an economy has a VAT but there is no refund mechanism in place, the economy is assigned a score of O for time to comply with VAT refund and

time to obtain VAT refund. This is the case in Sudan. If an economy has a VAT but input tax on a capital purchase is a cost on the business, the economy is scored 0 for time to comply with VAT refund and time to obtain VAT refund. This is the case in Myanmar.

Time to comply with a corporate income tax correction

Time is recorded in hours. The indicator has two parts:

- The process of notifying the tax authorities of the error, amending the return and making additional payment. Time includes: time spent by TaxpayerCo. gathering information and preparing the documents required to notify the tax authorities; time spent by TaxpayerCo. in submitting the documents; and time spent by TaxpayerCo. in making the additional tax payment if the payment is done separately from the submission of the amended corporate income tax return.
- The process of complying with a corporate income tax correction. This is captured if companies that had a case of self-reporting an error in the corporate income tax return resulting in an underpayment of the corporate income tax due liability were included in the pool of companies that were exposed to additional review in 25% or more of cases. The threshold used for assessing the corporate income tax audit is lower than the threshold used in the case of the VAT cash refund. This is because the case study scenario of self-reporting an error in the corporate income tax return and resulting in an underpayment of the tax liability should only be an issue among a small sample of companies selected for a tax audit. On the contrary to the VAT cash refund, it is common that a one-time request for a VAT cash refund be exposed to a tax audit. Time includes: time spent by TaxpayerCo. on gathering information and preparing any documentation (information such as

receipts, financial statements, pay stubs) as required by the tax auditor; and time spent by TaxpayerCo. in submitting the documents requested by the auditor.

An estimate of half an hour is recorded for submission of documents or payment of the income tax liability due if the submission or payment is done electronically in several minutes. An estimate of zero hours is recorded in the case of a field audit if documents are submitted in person and at the taxpayer's premises.

In the Slovak Republic, for example, taxpayers would submit an amended corporate income tax return electronically. It takes taxpayers one hour to correct the error in the return, half an hour to submit the amended return online and half an hour to make the additional payment online. Amending a corporate income tax return per the case study scenario in the Slovak Republic would not be subject to additional review. This brings the total compliance time to two hours.

Time to complete a corporate income tax correction

Time is recorded in weeks. Time includes the time to start an audit from the moment the tax authority has been notified of the error in the corporate income tax return, time spent by TaxpaverCo. interacting with the auditor from the moment an audit begins until there are no further interactions between TaxpaverCo, and the auditor (including the various rounds of interactions between TaxpayerCo. and the auditor), and time spent waiting for the tax auditor to issue the final tax assessment from the moment TaxpayerCo. has submitted all relevant information and documents and there are no further interactions between TaxpayerCo. and the auditor.

Time to complete a corporate income tax correction is recorded as zero if less than 25% of companies will not go through an additional review.

In Switzerland, for example, taxpayers with an amended corporate income tax return per the case study scenario are subject to a single-issue audit conducted at the taxpayer's premises. Taxpayers wait 30 days (4.28 weeks) until the tax authority starts the audit and interact for a total of four days (0.57 weeks) with the auditor and wait for four weeks until the final assessment is issued by the auditor, resulting in a total of 8.86 weeks to complete a corporate income tax correction.

If an economy does not levy corporate income tax, the economy will not be scored on the two indicators: time to comply with a corporate income tax correction and time to complete a corporate income tax correction. This is the case in Vanuatu.

An economy receives a "no practice" mark on the payments, time, total tax and contribution rate and postfiling index indicators if the economy does not levy any taxes or mandatory contributions.

REFORMS

The paying taxes indicator set tracks changes related to the different taxes and mandatory contributions that a mediumsize company must pay in a given year, the administrative burden of paying taxes and contributions and the administrative burden of complying with two postfiling processes (VAT refund, and tax audit) per calendar year. Depending on the impact on the data, certain changes are classified as reforms and listed in the summaries of Doing Business reforms in 2017/18 section of the report in order to acknowledge the implementation of significant changes. Reforms are divided into two types: those that make it easier to do business and those changes that make it more difficult to do business. The paying taxes indicator set uses one criterion to recognize a reform.

The aggregate gap on the overall score of the indicator set is used to assess the impact of data changes. Any data update

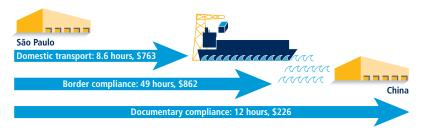
that leads to a change of 2% or more on the score gap is classified as a reform, except when the change is the result of automatic official fee indexation to a price or wage index (for more details, see the chapter on the ease of doing business score and ease of doing business ranking). For example, if the implementation of a new electronic system for filing or paying one of the three major taxes (corporate income tax, VAT, labor taxes and mandatory contributions) reduces the time or the number of payments in a way that the overall gap decreases by 2% or more, such change is classified as a reform. Alternatively, minor updates to tax rates or fixed charges or other smaller changes in the indicators that have an aggregate impact less than 2% on the gap are not classified as a reform, but their impact is still reflected on the most updated indicators for this indicator set.

The data details on paying taxes can be found for each economy at http://www.doingbusiness.org. This methodology was developed by Djankov and others (2010).

TRADING ACROSS BORDERS

Doing Business records the time and cost associated with the logistical process of exporting and importing goods. Doing Business measures the time and cost (excluding tariffs) associated with three sets of procedures—documentary compliance, border compliance and domestic transport—within the overall process of exporting or importing a shipment of goods. Figure 8.15, using the example of Brazil (as exporter) and China (as importer), shows the process of exporting a shipment from a warehouse in the origin economy to a warehouse in an overseas trading partner through a port. Figure 8.16, using the example of Kenya (as exporter) and Uganda (as importer), shows the process of exporting a shipment from a warehouse in the origin economy to a warehouse in a regional trading partner through a land border. The ranking of economies

FIGURE 8.15 What makes up the time and cost to export to an overseas trading partner?



Source: Doing Business database.

FIGURE 8.16 What makes up the time and cost to export to a regional trading partner?



Source: Doing Business database.

on the ease of trading across borders is determined by sorting their scores for trading across borders. These scores are the simple average of the scores for the time and cost for documentary compliance and border compliance to export and import (figure 8.17).

Although Doing Business collects and publishes data on the time and cost for domestic transport, it does not use these data in calculating the score for trading across borders or the ranking on the ease of trading across borders. The main reason for this is that the time and cost for domestic transport are affected by many external factors—such as the geography and topography of the transit territory, road capacity and general infrastructure, proximity to the nearest port or border, and the location of warehouses where the traded goods are stored—and so are not directly influenced by an economy's trade policies and reforms.

The data on trading across borders are gathered through a questionnaire administered to local freight forwarders, customs brokers, port authorities and traders.

If an economy has no formal, large-scale, private sector cross-border trade taking place as a result of government restrictions, armed conflict or a natural disaster, it is considered a "no practice" economy. A "no practice" economy receives a score of 0 for all the trading across borders indicators.

Assumptions of the case study

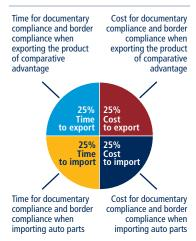
To make the data comparable across economies, several assumptions are made about the traded goods and the transactions:

 For each of the 190 economies covered by *Doing Business*, it is assumed that a shipment is located in a warehouse in the largest business city of the

- exporting economy and travels to a warehouse in the largest business city of the importing economy. For 11 economies the data are also collected, under the same case study assumptions, for the second largest business city (table 8A.1).
- The import and export case studies assume different traded products. It is assumed that each economy imports a standardized shipment of 15 metric tons of containerized auto parts (HS 8708) from its natural import partner-the economy from which it imports the largest value (price times quantity) of auto parts. It is assumed that each economy exports the product of its comparative advantage (defined by the largest export value) to its natural export partner—the economy that is the largest purchaser of this product. Precious metal and gems, mineral fuels, oil products, live animals, residues and waste of foods and products as well as pharmaceuticals are excluded from the list of possible export products, however, and in these cases the second largest

FIGURE 8.17 Trading across borders: time and cost to export and import

Rankings are based on scores for eight indicators



Note: The time and cost for domestic transport and the number of documents to export and import are measured but do not count for the rankings.

product category is considered as needed.8

- A shipment is a unit of trade. Export shipments do not necessarily need to be containerized, while import shipments of auto parts are assumed to be containerized.
- If fees are determined by the value of the shipment, the value is assumed to be \$50,000.
- The product is new, not secondhand or used merchandise.
- The exporting/importing firm hires and pays for a freight forwarder or customs broker (or both) and pays for all costs related to domestic transport, clearance and mandatory inspections by customs and other agencies, port or border handling, documentary compliance fees and the like.
- The mode of transport is the one most widely used for the chosen export or import product and the trading partner, as is the seaport or land border crossing.
- All electronic submissions of information requested by any government agency in connection with the shipment are considered to be documents obtained, prepared and submitted during the export or import process.
- A port or border is defined as a place (seaport or land border crossing) where merchandise can enter or leave an economy.
- Government agencies considered relevant are agencies such as customs, port authorities, road police, border guards, standardization agencies, ministries or departments of agriculture or industry, national security agencies, central banks and any other government authorities.

Time

Time is measured in hours, and 1 day is 24 hours (for example, 22 days are recorded as $22 \times 24 = 528$ hours). If customs clearance takes 7.5 hours, the data are recorded as is. Alternatively, suppose that documents are submitted to a customs agency at 8:00 a.m., are processed overnight and can be picked

up at 8:00 a.m. the next day. In this case the time for customs clearance would be recorded as 24 hours because the actual procedure took 24 hours.

Cost

Insurance cost and informal payments for which no receipt is issued are excluded from the costs recorded. Costs are reported in U.S. dollars. Contributors are asked to convert local currency into U.S. dollars based on the exchange rate prevailing on the day they answer the questionnaire. Contributors are private sector experts in international trade logistics and are informed about exchange rates and their movements.

Documentary compliance

Documentary compliance captures the time and cost associated with compliance with the documentary requirements of all government agencies of the origin economy, the destination economy and any transit economies (table 8.14). The aim is to measure the total burden of preparing the bundle of documents that will enable completion of the international trade for the product and partner pair assumed in the case study. As a shipment moves from Mumbai to New York City, for example, the freight forwarder must prepare and submit documents to the customs agency in India, to the

port authorities in Mumbai and to the customs agency in the United States.

The time and cost for documentary compliance include the time and cost for obtaining documents (such as time spent to get the document issued and stamped); preparing documents (such as time spent gathering information to complete the customs declaration or certificate of origin); processing documents (such as time spent waiting for the relevant authority to issue a phytosanitary certificate); presenting documents (such as time spent showing a port terminal receipt to port authorities); and submitting documents (such as time spent submitting a customs declaration to the customs agency in person or electronically).

All electronic or paper submissions of information requested by any government agency in connection with the shipment are considered to be documents obtained, prepared and submitted during the export or import process. All documents prepared by the freight forwarder or customs broker for the product and partner pair assumed in the case study are included regardless of whether they are required by law or in practice. Any documents prepared and submitted so as to get access to

TABLE 8.14 What do the indicators on the time and cost to export and import cover?

Documentary compliance

Obtaining, preparing and submitting documents during transport, clearance, inspections and port or border handling in origin economy

Obtaining, preparing and submitting documents required by destination economy and any transit economies

Covers all documents required by law and in practice, including electronic submissions of information

Border compliance

Customs clearance and inspections by customs

Inspections by other agencies (if applied to more than 20% of shipments)

Port or border handling at most widely used port or border of economy

Domestic transport

Loading and unloading of shipment at warehouse or border

Transport by most widely used mode between warehouse and border

Transport by most widely used mode between border and warehouse

Traffic delays and road police checks while shipment is en route

preferential treatment—for example, a certificate of origin—are included in the calculation of the time and cost for documentary compliance. Any documents prepared and submitted because of a perception that they ease the passage of the shipment are also included (for example, freight forwarders may prepare a packing list because in their experience this reduces the probability of physical or other intrusive inspections).

In addition, any documents that are mandatory for exporting or importing are included in the calculation of time and cost. Documents that need to be obtained only once are not counted, however. And *Doing Business* does not include documents needed to produce and sell in the domestic market—such as certificates of third-party safety standards testing that may be required to sell toys domestically—unless a government agency needs to see these documents during the export process.

Border compliance

Border compliance captures the time and cost associated with compliance with the economy's customs regulations and with regulations relating to other inspections that are mandatory in order for the shipment to cross the economy's border, as well as the time and cost for handling that takes place at its port or border. The time and cost for this segment include time and cost for customs clearance and inspection procedures conducted by other agencies. For example, the time and cost for conducting a phytosanitary inspection would be included here.

The computation of border compliance time and cost depends on where the border compliance procedures take place, who requires and conducts the procedures and what is the probability that inspections will be conducted. If all customs clearance and other inspections take place at the port or border at the same time, the time estimate for border compliance takes this simultaneity into account. It is entirely possible that the

border compliance time and cost could be negligible or zero, as in the case of trade between members of the European Union or other customs unions.

If some or all customs or other inspections take place at other locations, the time and cost for these procedures are added to the time and cost for those that take place at the port or border. In Kazakhstan, for example, all customs clearance and inspections take place at a customs post in Almaty that is not at the land border between Kazakhstan and China. In this case border compliance time is the sum of the time spent at the terminal in Almaty and the handling time at the border.

Doing Business asks contributors to estimate the time and cost for clearance and inspections by customs agencies defined as documentary and physical inspections for the purpose of calculating duties by verifying product classification, confirming quantity, determining origin and checking the veracity of other information on the customs declaration. (This category includes all inspections aimed at preventing smuggling.) These are clearance and inspection procedures that take place in the majority of cases and thus are considered the "standard" case. The time and cost estimates capture the efficiency of the customs agency of the economy.

Doing Business also asks contributors to estimate the total time and cost for clearance and inspections by customs and all other agencies for the specified product. These estimates account for inspections related to health, safety, phytosanitary standards, conformity and the like, and thus capture the efficiency of agencies that require and conduct these additional inspections.

If inspections by agencies other than customs are conducted in 20% or fewer cases, the border compliance time and cost measures take into account only clearance and inspections by customs

(the standard case). If inspections by other agencies take place in more than 20% of cases, the time and cost measures account for clearance and inspections by all agencies. Different types of inspections may take place with different probabilities—for example, scanning may take place in 100% of cases while physical inspection occurs in 5% of cases. In situations like this, Doing Business would count the time only for scanning because it happens in more than 20% of cases while physical inspection does not. The border compliance time and cost for an economy do not include the time and cost for compliance with the regulations of any other economy.

Domestic transport

Domestic transport captures the time and cost associated with transporting the shipment from a warehouse in the largest business city of the economy to the most widely used seaport or land border of the economy. For 11 economies the data are also collected for the second largest business city (table 8A.1). This set of procedures captures the time for (and cost of) the actual transport; any traffic delays and road police checks; as well as time spent on loading or unloading at the warehouse or border. For a coastal economy with an overseas trading partner, domestic transport captures the time and cost from the loading of the shipment at the warehouse until the shipment reaches the economy's port (figure 8.15). For an economy trading through a land border, domestic transport captures the time and cost from the loading of the shipment at the warehouse until the shipment reaches the economy's land border (figure 8.16).

The time and cost estimates are based on the most widely used mode of transport (truck, train) and the most widely used route (road, border posts) as reported by contributors. The time and cost estimates are based on the mode and route chosen by the majority of contributors. For the 11 economies for which data are collected for both the

largest and the second largest business city, *Doing Business* allows the most widely used route and the most widely used mode of transport to be different for the two cities. For example, shipments from Delhi are transported by train to Mundra port for export, while shipments from Mumbai travel by truck to Nhava Sheva port to be exported.

In the export case study, as noted, Doing Business does not assume a containerized shipment, and time and cost estimates may be based on the transport of 15 tons of noncontainerized products. In the import case study auto parts are assumed to be containerized. In the cases where cargo is containerized, the time and cost for transport and other procedures are based on a shipment consisting of homogeneous cargo belonging to a single Harmonized System (HS) classification code. This assumption is particularly important for inspections, because shipments of homogeneous products are often subject to fewer and shorter inspections than shipments of products belonging to various HS codes.

In some cases the shipment travels from the warehouse to a customs post or terminal for clearance or inspections and then travels onward to the port or border. In these cases the domestic transport time is the sum of the time for both transport segments. The time and cost for clearance or inspections are included in the measures for border compliance, however, not in those for domestic transport.

REFORMS

The trading across borders indicator set records the time and cost associated with the logistical process of exporting and importing goods every year. Depending on the impact on the data, certain changes are classified as reforms and listed in the summaries of *Doing Business* reforms in 2017/18 section of the report in order to acknowledge the implementation of significant changes. Reforms are divided into two types:

those that make it easier to do business and those changes that make it more difficult to do business. The trading across borders indicator set uses a standard criterion to recognize a reform.

The aggregate gap on the overall score of the indicator set is used to assess the impact of data changes. Any data update that leads to a change of 2% or more on the score gap is classified as a reform, except when the change is the result of automatic official fee indexation to a price or wage index (for more details, see the chapter on the ease of doing business score and ease of doing business ranking). For example, if the implementation of a single window system reduces time or cost in a way that the overall gap decreases by 2% or more, such change is classified as a reform. Minor fee updates or other small changes on the indicators that have an aggregate impact of less than 2% on the gap are not classified as a reform, yet, but their impact is still reflected on the most updated indicators for this indicator set.

The data details on trading across borders can be found for each economy at http://www.doingbusiness.org. This methodology was initially developed by Djankov and others (2008) and was revised in 2015.

ENFORCING CONTRACTS

Doing Business measures the time and cost for resolving a commercial dispute through a local first-instance court (table 8.15) and the quality of judicial processes index, evaluating whether each economy has adopted a series of good practices that promote quality and efficiency in the court system. The data are collected through study of the codes of civil procedure and other court regulations as well as questionnaires completed by local litigation lawyers and judges. The ranking of economies on the ease of enforcing contracts is determined by sorting their scores for enforcing contracts. These scores are the simple

TABLE 8.15 What do the indicators on the efficiency of resolving a commercial dispute measure?

Time required to enforce a contract through the courts (calendar days)

Time to file and serve the case

Time for trial and to obtain the judgment

Time to enforce the judgment

Cost required to enforce a contract through the courts (% of claim value)

Average attorney fees

Court costs

Enforcement costs

average of the scores for each of the component indicators (figure 8.18).

EFFICIENCY OF RESOLVING A COMMERCIAL DISPUTE

The data on time and cost are built by following the step-by-step evolution of a commercial sale dispute (figure 8.19). The data are collected for a specific court for each city covered, under the assumptions about the case described below. The "competent court" is the one with jurisdiction over disputes worth 200% of income per capita or \$5,000, whichever is greater. Whenever more than one court has original jurisdiction over a case comparable to the standardized case study, the data are collected based

FIGURE 8.18 Enforcing contracts: efficiency and quality of commercial dispute resolution

Rankings are based on scores for three indicators



FIGURE 8.19 What are the time and cost to resolve a commercial dispute through a local first-instance court?



on the court that would be used by litigants in the majority of cases. The name of the relevant court in each economy is published on the *Doing Business* website at http://www.doingbusiness.org/data/exploretopics/enforcing-contracts. For the 11 economies for which the data are also collected for the second largest business city, the name of the relevant court in that city is given as well.

Assumptions about the case

- The value of the claim is equal to 200% of the economy's income per capita or \$5,000, whichever is greater.
- The dispute concerns a lawful transaction between two businesses (Seller and Buver), both located in the economy's largest business city. For 11 economies the data are also collected for the second largest business city (table 8A.1). Pursuant to a contract between the businesses, Seller sells some custom-made furniture to Buyer worth 200% of the economy's income per capita or \$5,000, whichever is greater. After Seller delivers the goods to Buyer, Buyer refuses to pay the contract price, alleging that the goods are not of adequate quality. Because they were custom-made, Seller is unable to sell them to anyone else.
- Seller (the plaintiff) sues Buyer (the defendant) to recover the amount

- under the sales agreement. The dispute is brought before the court located in the economy's largest business city with jurisdiction over commercial cases worth 200% of income per capita or \$5,000, whichever is greater. As noted, for 11 economies the data are also collected for the second largest business city.
- At the outset of the dispute, Seller decides to attach Buyer's movable assets (for example, office equipment and vehicles) because Seller fears that Buyer may hide its assets or otherwise become insolvent.
- The claim is disputed on the merits because of Buyer's allegation that the quality of the goods was not adequate. Because the court cannot decide the case on the basis of documentary evidence or legal title alone, an expert opinion is given on the quality of the goods. If it is standard practice in the economy for each party to call its own expert witness, the parties each call one expert witness. If it is standard practice for the judge to appoint an independent expert, the judge does so. In this case the judge does not allow opposing expert testimony.
- Following the expert opinion, the judge decides that the goods delivered by Seller were of adequate quality and that Buyer must pay the contract price. The judge thus renders a final judgment that is 100% in favor of Seller.
- Buyer does not appeal the judgment.
 Seller decides to start enforcing the judgment as soon as the time allocated by law for appeal lapses.
- Seller takes all required steps for prompt enforcement of the judgment. The money is successfully collected through a public sale of Buyer's movable assets (for example, office equipment and vehicles). It is assumed that Buyer does not have any money on her/his bank account, making it impossible for the judgment to be enforced through a seizure of the Buyer's accounts.

Time

Time is recorded in calendar days. counted from the moment Seller decides to file the lawsuit in court until payment. This includes both the days when actions take place and the waiting periods in between. The average duration of the following three different stages of dispute resolution is recorded: (i) filing and service; (ii) trial and judgment; and (iii) enforcement. Time is recorded considering the case study assumptions detailed above and only as applicable to the competent court. Time is recorded in practice. regardless of time limits set by law if such time limits are not respected in the majority of cases.

The filing and service phase includes:

- The time for Seller to try and obtain payment out of court through a nonlitigious demand letter, including the time to prepare the letter and the deadline that would be provided to Buyer to comply.
- The time necessary for a local lawyer to write the initial complaint and gather all supporting documents needed for filing, including authenticating or notarizing them, if required.
- The time necessary to file the complaint at the court.
- The time necessary for Buyer to be served, including the processing time at the court and the waiting periods between unsuccessful attempts if more than one attempt is usually required.

The trial and judgment phase includes:

- The time between the moment the case is served on Buyer and the moment a pre-trial conference is held, if such pre-trial conference is part of the case management techniques used by the competent court.
- The time between the pre-trial conference and the first hearing, if a pre-trial conference is part of the case management techniques used by the competent court. If not, the time between the moment the case is

served on Buyer and the moment the first hearing is held.

- The time to conduct all trial activities, including exchanges of briefs and evidence, multiple hearings, waiting times in between hearings and obtaining an expert opinion.
- The time necessary for the judge to issue a written final judgment once the evidence period has closed.
- The time limit for appeal.

The enforcement phase includes:

- The time it takes to obtain an enforceable copy of the judgment and contact the relevant enforcement office.
- The time it takes to locate, identify, seize and transport the losing party's movable assets (including the time necessary to obtain an order from the court to attach and seize the assets, if applicable).
- The time it takes to advertise, organize and hold the auction. If more than one auction would usually be required to fully recover the value of claim in a case comparable to the standardized case study, then the time between multiple auction attempts is recorded.
- The time it takes for the winning party to fully recover the value of the claim once the auction is successfully completed.

Cost

Cost is recorded as a percentage of the claim value, assumed to be equivalent to 200% of income per capita or \$5,000, whichever is greater. Three types of costs are recorded: average attorney fees, court costs and enforcement costs.

Average attorney fees are the fees that Seller (plaintiff) must advance to a local attorney to represent Seller in the standardized case, regardless of final reimbursement. Court costs include all costs that Seller (plaintiff) must advance to the court, regardless of the final cost borne by Seller. Court

costs include the fees that the parties must pay to obtain an expert opinion, regardless of whether they are paid to the court or to the expert directly. Enforcement costs are all costs that Seller (plaintiff) must advance to enforce the judgment through a public sale of Buyer's movable assets, regardless of the final cost borne by Seller. Bribes are not taken into account.

QUALITY OF JUDICIAL PROCESSES

The quality of judicial processes index measures whether each economy has adopted a series of good practices in its court system in four areas: court structure and proceedings, case management, court automation and alternative dispute resolution (table 8.16).

Court structure and proceedings index

The court structure and proceedings index has five components:

- Whether a specialized commercial court, section or division dedicated solely to hearing commercial cases is in place. A score of 1.5 is assigned if yes; 0 if no.
- Whether a small claims court and/or a fast-track procedure for small claims is in place. A score of 1 is assigned if such a court or procedure is in place, it is applicable to all civil cases and the law sets a cap on the value of cases that can be handled through this court or procedure. The point is assigned only if this court applies a simplified procedure or if the procedure for small claims is simplified. An additional score of 0.5 is assigned if parties can represent themselves before this court or during this procedure. If no small claims court or fast-track procedure is in place, a score of O is assigned.
- Whether plaintiffs can obtain pretrial attachment of the defendant's movable assets if they fear the assets may be moved out of the jurisdiction or otherwise dissipated. A score of 1 is assigned if yes; 0 if no.

TABLE 8.16 What does the quality of judicial processes index measure?

Court structure and proceedings index (-1-5)

Availability of specialized commercial court, division or section (0–1.5)

Availability of small claims court and/or simplified procedure for small claims (0–1.5)

Availability of pretrial attachment (0-1)

Criteria used to assign cases to judges (0-1)

Evidentiary weight of woman's testimony (-1-0)

Case management index (0-6)

Regulations setting time standards for key court events (0–1)

Regulations on adjournments and continuances (0-1)

Availability of performance measurement reports (0-1)

Availability of pretrial conference (0–1)

Availability of electronic case management system for judges (0–1)

Availability of electronic case management system for lawyers (0–1)

Court automation index (0-4)

Ability to file initial complaint electronically (0-1)

Ability to serve initial complaint electronically (0-1)

Ability to pay court fees electronically (0–1)

Publication of judgments (0-1)

Alternative dispute resolution index (0-3)

Arbitration (0-1.5)

Voluntary mediation and/or conciliation (0–1.5)

Quality of judicial processes index (0-18)

Sum of the court structure and proceedings, case management, court automation and alternative dispute resolution indices

- Whether cases are assigned randomly and automatically to judges throughout the competent court. A score of 1 is assigned if the assignment of cases is random and automated; 0.5 if it is random but not automated; 0 if it is neither random nor automated.
- Whether a woman's testimony carries the same evidentiary weight in court as a man's. A score of -1 is assigned if the law differentiates between the evidentiary value of a woman's testimony and that of a man in any type of civil case, including family cases; O if it does not.

The index ranges from -1 to 5, with higher values indicating a more sophisticated and streamlined court structure. In Bosnia and Herzegovina, for example, a specialized commercial court is in place (a score of 1.5), and small claims can be resolved through a dedicated division in which self-representation is allowed (a score of 1.5). Plaintiffs can obtain pretrial attachment of the defendant's movable assets if they fear dissipation during trial (a score of 1). Cases are assigned randomly through an electronic case management system (a score of 1). A woman's testimony carries the same evidentiary weight in court as a man's (a score of 0). Adding these numbers gives Bosnia and Herzegovina a score of 5 on the court structure and proceedings index.

Case management index

The case management index has six components:

- Whether any of the applicable laws or regulations on civil procedure contain time standards for at least three of the following key court events: (i) service of process; (ii) first hearing; (iii) filing of the statement of defense; (iv) completion of the evidence period; (v) filing of testimony by expert; and (vi) submission of the final judgment. A score of 1 is assigned if such time standards are available and respected in more than 50% of cases; 0.5 if they are available but not respected in more than 50% of cases: 0 if there are time standards for less than three of these key court events or for none.
- Whether there are any laws regulating the maximum number of adjournments or continuances that can be granted, whether adjournments are limited by law to unforeseen and exceptional circumstances and whether these rules are respected in more than 50% of cases. A score of 1 is assigned if all three conditions are met; 0.5 if only two of the three conditions are met; 0 if only one of the conditions is met or if none are.
- Whether there are any publicly available performance measurement

reports about the competent court to monitor the court's performance, to track the progress of cases through the court and to ensure compliance with established time standards. A score of 1 is assigned if at least two of the following four reports are made publicly available: (i) time to disposition report (measuring the time the court takes to dispose/adjudicate its cases); (ii) clearance rate report (measuring the number of cases resolved versus the number of incoming cases); (iii) age of pending cases report (providing a snapshot of all pending cases according to case type, case age, last action held and next action scheduled); and (iv) single case progress report (providing a snapshot of the status of one single case). A score of O is assigned if only one of these reports is available or if none are.

- Whether a pretrial conference is among the case management techniques used in practice before the competent court and at least three of the following issues are discussed during the pretrial conference: (i) scheduling (including the time frame for filing motions and other documents with the court); (ii) case complexity and projected length of trial; (iii) possibility of settlement or alternative dispute resolution; (iv) exchange of witness lists; (v) evidence; (vi) jurisdiction and other procedural issues; and (vii) narrowing down of contentious issues. A score of 1 is assigned if a pretrial conference in which at least three of these events are discussed is held within the competent court; 0 if not.
- Whether judges within the competent court can use an electronic case management system for at least four of the following purposes: (i) to access laws, regulations and case law; (ii) to automatically generate a hearing schedule for all cases on their docket; (iii) to send notifications (for example, e-mails) to lawyers; (iv)

- to track the status of a case on their docket; (v) to view and manage case documents (briefs, motions); (vi) to assist in writing judgments; (vii) to semiautomatically generate court orders; and (viii) to view court orders and judgments in a particular case. A score of 1 is assigned if an electronic case management system is available that judges can use for at least four of these purposes; 0 if not.
- Whether lawyers can use an electronic case management system for at least four of the following purposes: (i) to access laws, regulations and case law; (ii) to access forms to be submitted to the court; (iii) to receive notifications (for example, e-mails); (iv) to track the status of a case: (v) to view and manage case documents (briefs, motions); (vi) to file briefs and documents with the court; and (vii) to view court orders and decisions in a particular case. A score of 1 is assigned if an electronic case management system that lawyers can use for at least four of these purposes is available; 0 if not.

The index ranges from 0 to 6, with higher values indicating a more qualitative and efficient case management system. In Australia, for example, time standards for at least three key court events are established in applicable civil procedure instruments and are respected in more than 50% of cases (a score of 1). The law stipulates that adjournments can be granted only for unforeseen and exceptional circumstances and this rule is respected in more than 50% of cases (a score of 0.5). A time to disposition report, a clearance rate report and an age of pending cases report can be generated about the competent court (a score of 1). A pretrial conference is among the case management techniques used before the District Court of New South Wales (a score of 1). An electronic case management system satisfying the criteria outlined above is available to judges (a score of 1) and to lawyers (a score of 1). Adding these

numbers gives Australia a score of 5.5 on the case management index, the highest score attained by any economy on this index.

Court automation index

The court automation index has four components:

- Whether the initial complaint can be filed electronically through a dedicated platform (not e-mail or fax) within the competent court. A score of 1 is assigned if such a platform is available and litigants are not required to follow up with a hard copy of the complaint; 0 if not. Electronic filing is acknowledged regardless of the percentage of users, as long as no additional in-person interactions are required, and local experts have used it enough to be able to confirm that it is fully functional.
- Whether the initial complaint can be served on the defendant electronically, through a dedicated system or by e-mail, fax or short message service (SMS), for cases filed before the competent court. A score of 1 is assigned if electronic service is available and no further service of process is required; 0 if not. Electronic service is acknowledged regardless of the percentage of users, as long as no additional in-person interactions are required, and local experts have used it enough to be able to confirm that it is fully functional.
- Whether court fees can be paid electronically for cases filed before the competent court, either through a dedicated platform or through online banking. A score of 1 is assigned if fees can be paid electronically and litigants are not required to follow-up with a hard copy of the receipt or produce a stamped copy of the receipt; 0 if not. Electronic payment is acknowledged regardless of the percentage of users, as long as no additional in-person interactions are required, and local experts have used it enough to be able to confirm that it is fully functional.

 Whether judgments rendered by local courts are made available to the general public through publication in official gazettes, in newspapers or on the internet. A score of 1 is assigned if judgments rendered in commercial cases at all levels are made available to the general public; 0.5 if only judgments rendered at the appeal and supreme court level are made available to the general public; O in all other instances. No points are awarded if judgments need to be individually requested from the court, or if the case number or parties' details are required in order to obtain a copy of a judgment.

The index ranges from 0 to 4, with higher values indicating a more automated, efficient and transparent court system. In Estonia, for example, the initial summons can be filed online (a score of 1), it can be served on the defendant electronically (a score of 1), and court fees can be paid electronically as well (a score of 1). In addition, judgments in commercial cases at all levels are made publicly available through the internet (a score of 1). Adding these numbers gives Estonia a score of 4 on the court automation index.

Alternative dispute resolution index

The alternative dispute resolution index has six components:

- Whether domestic commercial arbitration is governed by a consolidated law or consolidated chapter or section of the applicable code of civil procedure encompassing substantially all its aspects. A score of 0.5 is assigned if yes; 0 if no.
- Whether commercial disputes of all kinds—aside from those dealing with public order, public policy, bankruptcy, consumer rights, employment issues or intellectual property—can be submitted to arbitration. A score of 0.5 is assigned if yes; 0 if no.
- Whether valid arbitration clauses or agreements are enforced by local

- courts in more than 50% of cases. A score of 0.5 is assigned if yes; 0 if no.
- Whether voluntary mediation, conciliation or both are a recognized way of resolving commercial disputes. A score of 0.5 is assigned if yes; 0 if no.
- Whether voluntary mediation, conciliation or both are governed by a consolidated law or consolidated chapter or section of the applicable code of civil procedure encompassing substantially all their aspects. A score of 0.5 is assigned if yes: 0 if no.
- Whether there are any financial incentives for parties to attempt mediation or conciliation (for example, if mediation or conciliation is successful, a refund of court filing fees, an income tax credit or the like). A score of 0.5 is assigned if yes; 0 if no.

The index ranges from 0 to 3, with higher values associated with greater availability of alternative dispute resolution mechanisms. In Israel, for example, arbitration is regulated through a dedicated statute (a score of 0.5), all relevant commercial disputes can be submitted to arbitration (a score of 0.5), and valid arbitration clauses are usually enforced by the courts (a score of 0.5). Voluntary mediation is a recognized way of resolving commercial disputes (a score of 0.5), it is regulated through a dedicated statute (a score of 0.5), and part of the filing fees is reimbursed if the process is successful (a score of 0.5). Adding these numbers gives Israel a score of 3 on the alternative dispute resolution index.

Quality of judicial processes index

The quality of judicial processes index is the sum of the scores on the court structure and proceedings, case management, court automation and alternative dispute resolution indices. The index ranges from 0 to 18, with higher values indicating better and more efficient judicial processes.

REFORMS

The enforcing contracts indicator set tracks changes related to the efficiency and quality of commercial dispute resolution systems every year. Depending on the impact on the data, certain changes are classified as reforms and listed in the summaries of *Doing Business* reforms in 2017/18 section of the report. Reforms are divided into two types: those that make it easier to do business and those changes that make it more difficult to do business. The enforcing contracts indicator set uses three criteria to recognize a reform.

First, changes in laws and regulations that have any impact on the economy's score on the quality of judicial processes index are classified as reforms. Examples of reforms impacting the quality of judicial processes index include measures to introduce electronic filing of the initial complaint, the creation of a commercial court or division, or the introduction of dedicated systems to resolve small claims. Changes affecting the quality of judicial processes index can be different in magnitude and scope and still be considered a reform. For example, implementing a new electronic case management system for the use of judges and lawyers represents a reform with a 2-point increase in the index, while introducing incentives for the parties to use mediation represents a reform with a 0.5-point increase in the index.

Second, changes that have an impact on the time and cost to resolve a dispute may also be classified as reforms depending on the magnitude of the changes. According to the enforcing contracts methodology, any updates in legislation leading to a change of 2% or more on the score gap, except when the change is the result of automatic official fee indexation to a price or wage index (for more details, see the chapter on the ease of doing business score and ease of doing business ranking) of the time and cost indicators is classified as a reform. Changes with lower impact are not classified as reforms, but they

are still reflected on the most updated indicators data.

Third, legislative changes of exceptional magnitude such as sizeable revisions of the applicable civil procedure, or enforcement laws, that are anticipated to have a significant impact on time and cost in the future.

The data details on enforcing contracts can be found for each economy at http://www.doingbusiness.org. This methodology was initially developed by Djankov and others (2003) and is adopted here with several changes. The quality of judicial processes index was introduced in Doing Business 2016. The good practices tested in this index were developed on the basis of internationally recognized good practices promoting judicial efficiency.

RESOLVING INSOLVENCY

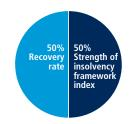
Doing Business studies the time, cost and outcome of insolvency proceedings involving domestic entities as well as the strength of the legal framework applicable to judicial liquidation and reorganization proceedings. The data for the resolving insolvency indicators are derived from questionnaire responses by local insolvency practitioners and verified through a study of laws and regulations as well as public information on insolvency systems. The ranking of economies on the ease of resolving insolvency is determined by sorting their scores for resolving insolvency. These scores are the simple average of the scores for the recovery rate and the strength of insolvency framework index (figure 8.20).

RECOVERY OF DEBT IN INSOLVENCY

The recovery rate is calculated based on the time, cost and outcome of insolvency proceedings in each economy. To make the data on the time, cost and outcome of insolvency proceedings comparable across economies, several assumptions about the business and the case are used.

FIGURE 8.20 Resolving insolvency: recovery rate and strength of insolvency framework

Rankings are based on scores for two indicators



Assumptions about the business

The business:

- Is a limited liability company.
- Operates in the economy's largest business city. For 11 economies the data are also collected for the second largest business city (table 8A.1).
- Is 100% domestically owned, with the founder, who is also chairperson of the supervisory board, owning 51% (no other shareholder holds more than 5% of shares).
- Has downtown real estate, where it runs a hotel, as its major asset.
- Has a professional general manager.
- Has 201 employees and 50 suppliers, each of which is owed money for the last delivery.
- Has a 10-year loan agreement with a domestic bank secured by a mortgage over the hotel's real estate property. A universal business charge (an enterprise charge) is also assumed in economies where such collateral is recognized. If the laws of the economy do not specifically provide for an enterprise charge but contracts commonly use some other provision to that effect, this provision is specified in the loan agreement.
- Has observed the payment schedule and all other conditions of the loan up to now.
- Has a market value, operating as a going concern, of 100 times income per capita or \$200,000, whichever is greater. The market value of the

company's assets, if sold piecemeal, is 70% of the market value of the business.

Assumptions about the case

The business is experiencing liquidity problems. The company's loss in 2017 reduced its net worth to a negative figure. It is January 1, 2018. There is no cash to pay the bank interest or principal in full, due the next day, January 2. The business will therefore default on its loan. Management believes that losses will be incurred in 2018 and 2019 as well. But it expects 2018 cash flow to cover all operating expenses, including supplier payments, salaries, maintenance costs and taxes, though not principal or interest payments to the bank.

The amount outstanding under the loan agreement is exactly equal to the market value of the hotel business and represents 74% of the company's total debt. The other 26% of its debt is held by unsecured creditors (suppliers, employees, tax authorities).

The company has too many creditors to negotiate an informal out-of-court workout. The following options are available: a judicial procedure aimed at the rehabilitation or reorganization of the company to permit its continued operation; a judicial procedure aimed at the liquidation or winding-up of the company; or a judicial debt enforcement procedure (foreclosure or receivership) against the company.

Assumptions about the parties

The bank wants to recover as much as possible of its loan, as quickly and cheaply as possible. The unsecured creditors will do everything permitted under the applicable laws to avoid a piecemeal sale of the assets. The majority shareholder wants to keep the company operating and under her/his control. Management wants to keep the company operating and preserve its employees' jobs. All the parties are local entities or citizens; no foreign parties are involved.

Time

Time for creditors to recover their credit is recorded in calendar years (table 8.17). The period of time measured by *Doing Business* is from the company's default until the payment of some or all of the money owed to the bank. Potential delay tactics by the parties, such as the filing of dilatory appeals or requests for extension, are taken into consideration.

Cost

The cost of the proceedings is recorded as a percentage of the value of the debtor's estate. The cost is calculated on the basis of questionnaire responses and includes court fees and government levies; fees of insolvency administrators, auctioneers, assessors and lawyers; and all other fees and costs.

Outcome

Recovery by creditors depends on whether the hotel business emerges from the proceedings as a going concern or the company's assets are sold piecemeal. If the business continues operating, 100% of the hotel value is preserved. If the assets are sold piecemeal, the maximum amount that can be recovered is 70% of the value of the hotel.

Recovery rate

The recovery rate is recorded as cents on the dollar recovered by secured creditors through judicial reorganization, liquidation or debt enforcement (foreclosure or receivership) proceedings (figure 8.21). The calculation takes into account the outcome: whether the business emerges from the proceedings as a going concern or the assets are sold piecemeal. Then the costs of the proceedings are deducted (1 cent for each percentage point of the value of the debtor's estate). Finally, the value lost as a result of the time the money remains tied up in insolvency proceedings is taken into account, including the loss of value due to depreciation of the hotel furniture. Consistent with international accounting practice, the annual depreciation rate

TABLE 8.17 What do the indicators on debt recovery in insolvency measure?

Time required to recover debt (years)

Measured in calendar years

Appeals and requests for extension are included

Cost required to recover debt (% of debtor's estate)

Measured as percentage of estate value

Court fees

Fees of insolvency administrators

Lawyers' fees

Assessors' and auctioneers' fees

Other related fees

Outcome

Whether the business continues operating as a going concern or whether its assets are sold piecemeal

Recovery rate for secured creditors (cents on the dollar)

Measures the cents on the dollar recovered by secured creditors

Present value of debt recovered

Official costs of the insolvency proceedings are deducted

Depreciation of furniture is taken into account

Outcome for the business (survival or not) affects the maximum value that can be recovered

for furniture is taken to be 20%. The furniture is assumed to account for a quarter of the total value of assets. The recovery rate is the present value of the remaining proceeds, based on end-2017 lending rates from the International Monetary Fund's *International Financial Statistics*, supplemented with data from central banks and the Economist Intelligence Unit.

If an economy had zero completed cases a year over the past five years involving a judicial reorganization, judicial liquidation or debt enforcement procedure (foreclosure or receivership), the economy receives a "no practice" mark on the time, cost and outcome indicators. This means that creditors are unlikely to recover their money through a formal legal process. The recovery rate for "no practice" economies is zero. In addition, a "no practice" economy receives a score of O on the strength

FIGURE 8.21 Recovery rate is a function of the time, cost and outcome of insolvency proceedings against a local company



of insolvency framework index even if its legal framework includes provisions related to insolvency proceedings (liquidation or reorganization).

STRENGTH OF INSOLVENCY FRAMEWORK

The strength of insolvency framework index is based on four other indices: commencement of proceedings index, management of debtor's assets index, reorganization proceedings index and creditor participation index (figure 8.22; table 8.18).

Commencement of proceedings index

The commencement of proceedings index has three components:

 Whether debtors can initiate both liquidation and reorganization proceedings. A score of 1 is

FIGURE 8.22 Strength of insolvency framework index measures the quality of insolvency laws that govern relations between debtors, creditors and the court



assigned if debtors can initiate both types of proceedings; 0.5 if they can initiate only one of these types (either liquidation or reorganization); 0 if they cannot initiate insolvency proceedings.

- Whether creditors can initiate both liquidation and reorganization proceedings. A score of 1 is assigned if creditors can initiate both types of proceedings; 0.5 if they can initiate only one of these types (either liquidation or reorganization); 0 if they cannot initiate insolvency proceedings.
- What standard is used for commencement of insolvency proceedings. A score of 1 is assigned if a liquidity test (the debtor is generally unable to pay its debts as they mature) is used; 0.5 if the balance sheet test (the liabilities of the debtor exceed its assets) is used; 1 if both the liquidity and balance sheet tests are available but only one is required to initiate insolvency proceedings; 0.5 if both tests are required; 0 if a different test is used.

The index ranges from 0 to 3, with higher values indicating greater access to insolvency proceedings. In Bulgaria, for example, debtors can initiate both liquidation and reorganization proceedings (a score of 1), but creditors can initiate only liquidation proceedings (a score of 0.5). Either the liquidity test or the balance sheet test can be used to commence insolvency proceedings (a score of 1). Adding these numbers gives Bulgaria a score of 2.5 on the commencement of proceedings index.

Management of debtor's assets index

The management of debtor's assets index has six components:

- Whether the debtor (or an insolvency representative on its behalf) can continue performing contracts essential to the debtor's survival. A score of 1 is assigned if yes; 0 if continuation of contracts is not possible or if the law contains no provisions on this subject.
- Whether the debtor (or an insolvency representative on its behalf) can reject overly burdensome contracts.
 A score of 1 is assigned if yes; 0 if rejection of contracts is not possible or if the law contains no provisions on this subject.
- Whether transactions entered into before commencement of insolvency proceedings that give preference to one or several creditors can be avoided after proceedings are initiated. A score of 1 is assigned if yes; 0 if avoidance of such transactions is not possible or if the law contains no provisions on this subject.
- Whether undervalued transactions entered into before commencement of insolvency proceedings can be avoided after proceedings are initiated. A score of 1 is assigned if yes; 0 if avoidance of such transactions is not possible or if the law contains no provisions on this subject.
- Whether the insolvency framework includes specific provisions that allow the debtor (or an insolvency representative on its behalf), after commencement of insolvency proceedings, to obtain financing necessary to function during the proceedings. A score of 1 is assigned if yes; 0 if obtaining post-commencement finance is not possible or if the law contains no provisions on this subject.
- Whether post-commencement finance receives priority over ordinary unsecured creditors during distribution of assets. A score of 1 is assigned if yes; 0.5 if post-commencement finance is granted superpriority over all creditors, secured and unsecured; 0 if no priority

TABLE 8.18 What do the indicators on the strength of the insolvency framework measure?

Commencement of proceedings index (0–3)

Availability of liquidation and reorganization to debtors and creditors (0–2)

Standards for commencement of insolvency proceedings (0–1)

Management of debtor's assets index (0-6)

Continuation and rejection of contracts during insolvency (0-2)

Avoidance of preferential and undervalued transactions (0–2)

Post-commencement finance (0-2)

Reorganization proceedings index (0-3)

Approval and content of reorganization plan (0-3)

Creditor participation index (0-4)

Creditors' participation in and rights during liquidation and reorganization proceedings (0–4)

Strength of insolvency framework index (0-16)

Sum of the commencement of proceedings, management of debtor's assets, reorganization proceedings and creditor participation indices

is granted to post-commencement finance or if the law contains no provisions on this subject.

The index ranges from 0 to 6, with higher values indicating more advantageous treatment of the debtor's assets from the perspective of the company's stakeholders. In Mozambique, for example, debtors can continue essential contracts (a score of 1) and reject burdensome ones (a score of 1) during insolvency proceedings. The insolvency framework allows avoidance of preferential transactions (a score of 1) and undervalued ones (a score of 1). But the insolvency framework contains no provisions allowing post-commencement finance (a score of 0) or granting priority to such finance (a score of 0). Adding these numbers gives Mozambique a score of 4 on the management of debtor's assets index.

Reorganization proceedings index

The reorganization proceedings index has three components:

 Whether the reorganization plan is voted on only by the creditors whose

- rights are modified or affected by the plan. A score of 1 is assigned if yes; 0.5 if all creditors vote on the plan, regardless of its impact on their interests; 0 if creditors do not vote on the plan or if reorganization is not available.
- Whether creditors entitled to vote on the plan are divided into classes, each class votes separately and the creditors within each class are treated equally. A score of 1 is assigned if the voting procedure has these three features; 0 if the voting procedure does not have these three features or if reorganization is not available.
- Whether the insolvency framework requires that dissenting creditors receive as much under the reorganization plan as they would have received in liquidation. A score of 1 is assigned if yes; 0 if no such provisions exist or if reorganization is not available.

The index ranges from 0 to 3, with higher values indicating greater compliance with internationally accepted practices. Nicaragua, for example, has no judicial reorganization proceedings and therefore receives a score of O on the reorganization proceedings index. In Estonia, another example, only creditors whose rights are affected by the reorganization plan are allowed to vote (a score of 1). The reorganization plan divides creditors into classes, each class votes separately and creditors within the same class are treated equally (a score of 1). But there are no provisions requiring that the return to dissenting creditors be equal to what they would have received in liquidation (a score of 0). Adding these numbers gives Estonia a score of 2 on the reorganization proceedings index.

Creditor participation index

The creditor participation index has four components:

 Whether creditors appoint the insolvency representative or approve, ratify or reject the appointment of the insolvency representative. A score of 1 is assigned if yes; 0 if no.

- Whether creditors are required to approve the sale of substantial assets of the debtor in the course of insolvency proceedings. A score of 1 is assigned if yes; 0 if no.
- Whether an individual creditor has the right to access financial information about the debtor during insolvency proceedings. A score of 1 is assigned if yes; 0 if no.
- Whether an individual creditor can object to a decision of the court or of the insolvency representative to approve or reject claims against the debtor brought by the creditor itself and by other creditors. A score of 1 is assigned if yes; 0 if no.

The index ranges from 0 to 4, with higher values indicating greater participation of creditors. In Iceland, for example, the court appoints the insolvency representative, without creditors' approval (a score of 0). The insolvency representative decides unilaterally on the sale of the debtor's assets (a score of 0). Any creditor can inspect the records kept by the insolvency representative (a score of 1). And any creditor is allowed to challenge a decision of the insolvency representative to approve all claims if this decision affects the creditor's rights (a score of 1). Adding these numbers gives Iceland a score of 2 on the creditor participation index.

Strength of insolvency framework index

The strength of insolvency framework index is the sum of the scores on the commencement of proceedings index, management of debtor's assets index, reorganization proceedings index and creditor participation index. The index ranges from 0 to 16, with higher values indicating insolvency legislation that is better designed for rehabilitating viable firms and liquidating nonviable ones.

REFORMS

The resolving insolvency indicator set tracks changes related to the efficiency and quality of insolvency framework every year. Depending on the impact on the data, certain changes are classified as reforms and listed in the summaries of *Doing Business* reforms in 2017/18 section of the report in order to acknowledge the implementation of significant changes. Reforms are divided into two types: those that make it easier to do business and those changes that make it more difficult to do business. The resolving insolvency indicator set uses three criteria to recognize a reform.

First, all changes to laws and regulations that have any impact on the economy's score on the strength of insolvency framework index are classified as reforms. Examples of reforms impacting the strength of insolvency framework index include changes in the commencement standard for insolvency proceedings, the introduction of reorganization procedures for the first time and measures to regulate post-commencement credit and its priority. Changes affecting the strength of insolvency framework index can be different in magnitude and scope and still be considered a reform. For example, implementing a post-commencement credit provision and designating it with certain priorities represents a reform with a potential 2-point increase in the index, while changing the commencement standard from the balance sheet test to the liquidity test represents a reform with a 0.5-point increase in the index.

Second, changes that have an impact on the time, cost or outcome of insolvency proceedings may also be classified as reforms depending on the magnitude of the changes. According to the resolving insolvency methodology any update in legislation leading to a change of 2% or more on the score gap, except when the change is the result of automatic official fee indexation to a price or wage index (for more details, see the chapter on the ease of doing business score and ease of doing business ranking) of the recovery rate indicator is classified as a reform. Changes with lower impact are not classified as reforms but their

impact is still reflected on the most updated indicators.

Third, occasionally the resolving insolvency indicator set will acknowledge legislative changes with no current impact on the data as reforms. This option is typically reserved to legislative changes of exceptional magnitude such as sizeable revisions of corporate insolvency laws.

This methodology was developed by Djankov, Hart and others (2008) and is adopted here with several changes. The strength of insolvency framework index was introduced in Doing Business 2015. The good practices tested in this index were developed on the basis of the World Bank's Principles for Effective Insolvency and Creditor/Debtor Regimes (World Bank 2011) and the United Nations Commission on International Trade Law's Legislative Guide on Insolvency Law (UNCITRAL 2004).

LABOR MARKET REGULATION

Doing Business studies the flexibility of regulation of employment, specifically as it relates to the areas of hiring, working hours and redundancy. Doing Business also measures several aspects of job

quality such as the availability of maternity leave, paid sick leave and the equal treatment of men and women at the workplace (figure 8.23).

The report does not present rankings of economies on these indicators or include this indicator set in the aggregate score or ranking on the ease of doing business.

Doing Business 2019 presents detailed data for the labor market regulation indicators on the Doing Business website (http://www.doingbusiness.org). The data on labor market regulation are based on a detailed questionnaire on employment regulations that is completed by local lawyers and public officials. Employment laws and regulations as well as secondary sources are reviewed to ensure accuracy.

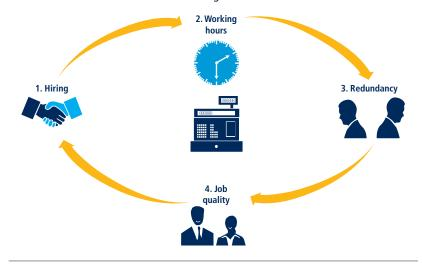
To make the data comparable across economies, several assumptions about the worker and the business are used.

Assumptions about the worker

The worker:

- Is a cashier in a supermarket or grocery store, age 19, with one year of work experience.⁹
- Is a full-time employee.
- Is not a member of the labor union, unless membership is mandatory.

FIGURE 8.23 What do the labor market regulation indicators cover?



Assumptions about the business

The business:

- Is a limited liability company (or the equivalent in the economy).
- Operates a supermarket or grocery store in the economy's largest business city. For 11 economies the data are also collected for the second largest business city (table 8A.1).
- Has 60 employees.
- Is subject to collective bargaining agreements if such agreements cover more than 50% of the food retail sector and apply even to firms that are not party to them.
- Abides by every law and regulation but does not grant workers more benefits than those mandated by law, regulation or (if applicable) collective bargaining agreements.

Employment

Data on employment cover three areas: hiring, working hours and redundancy (table 8.19).

Data on hiring cover five questions: (i) whether fixed-term contracts are prohibited for permanent tasks; (ii) the maximum cumulative duration of fixed-term contracts; (iii) the length of the maximum probationary period (in months) for permanent employees; (iv) the minimum wage for a cashier, age 19, with one year of work experience; and (v) the ratio of the minimum wage to the average value added per worker.¹⁰

Data on working hours cover nine questions: (i) the maximum number of working days allowed per week; (ii) the premium for night work (as a percentage of hourly pay); (iii) the premium for work on a weekly rest day (as a percentage of hourly pay); (iv) the premium for overtime work (as a percentage of hourly pay); (v) whether there are restrictions on night work; (vi) whether nonpregnant and non-nursing women can work the same night hours as men; (vii) whether there are restrictions on work on a weekly rest day; (viii) whether there are restrictions on overtime work; and (ix) the

TABLE 8.19 What do the labor market regulation indicators measure?

Employment

Hiring

Whether fixed-term contracts are prohibited for permanent tasks

Maximum duration of fixed-term contracts (in months), including renewals

Maximum length of probationary period (in months) for permanent employees

Minimum wage for a cashier, age 19, with one year of work experience (US\$/month)

Ratio of minimum wage to value added per worker

Working hours

Maximum number of working days per week

Premium for night work, work on weekly rest day and overtime work (% of hourly pay)

Whether there are restrictions on night work, weekly holiday work and overtime work

Whether nonpregnant and nonnursing women can work the same night hours as men

Paid annual vacation days for workers with 1 year of tenure, 5 years of tenure and 10 years of tenure

Redundancy

Whether redundancy is allowed as grounds for termination

Whether third-party notification is required for termination of a redundant worker or group of workers

Whether third-party approval is required for termination of a redundant worker or group of workers

Whether employer is obligated to reassign or retrain workers prior to making them redundant and to follow priority rules for redundancy and reemployment

Redundancy cost (weeks of salary)

Notice requirements and severance payments due when terminating a redundant worker, expressed in weeks of salary

Job quality

Whether the law mandates equal remuneration for work of equal value

Whether the law mandates nondiscrimination based on gender in hiring

Whether the law mandates paid or unpaid maternity leave

Minimum length of paid maternity leave (calendar days)

Whether employees on maternity leave receive 100% of wages

Availability of five fully paid days of sick leave a year

Whether unemployment protection is available after one year of employment

Minimum duration of contribution period (in months) required for unemployment protection

average paid annual leave for workers with one year of tenure, five years of tenure and 10 years of tenure.

Data on redundancy cover eight questions: (i) whether redundancy is allowed as a basis for terminating workers; (ii) whether the employer needs to notify a third party (such as a government agency) to terminate one redundant worker; (iii) whether the employer needs to notify a third party to terminate a group of nine redundant workers; (iv) whether the employer needs approval from a third party to terminate one redundant worker;

(v) whether the employer needs approval from a third party to terminate a group of nine redundant workers; (vi) whether the law requires the employer to reassign or retrain a worker before making the worker redundant; (vii) whether priority rules apply for redundancies; and (viii) whether priority rules apply for reemployment.

Redundancy cost

Redundancy cost measures the cost of advance notice requirements and severance payments due when terminating a redundant worker, expressed in weeks of salary. The average value of notice requirements and severance payments applicable to a worker with one year of tenure, a worker with five years and a worker with 10 years is considered. One month is recorded as 4 and 1/3 weeks.

Job quality

Doing Business introduced new data on job quality in 2015. Doing Business 2019 covers the following eight questions on job quality: (i) whether the law mandates equal remuneration for work of equal value: (ii) whether the law mandates nondiscrimination based on gender in hiring; (iii) whether the law mandates paid or unpaid maternity leave;¹¹ (iv) the minimum length of paid maternity leave (in calendar days);12 (v) whether employees on maternity leave receive 100% of wages;¹³ (vi) the availability of five fully paid days of sick leave a year; (vii) whether a worker is eligible for an unemployment protection scheme after one year of service; and (viii) the minimum duration of the contribution period (in months) required for unemployment protection.

REFORMS

The labor market regulation indicator set tracks changes in labor rules every year. Depending on the impact on the data, certain changes are classified as reforms and listed in the summaries of Doing Business reforms in 2017/18 section of the report in order to acknowledge the implementation of significant changes. Examples include a change in the maximum duration of fixed-term contracts, regulation of weekly holiday work, redundancy rules, notice requirements and severance payments for redundant workers, introduction of unemployment insurance and laws that mandate gender nondiscrimination in hiring and equal remuneration for work of equal value in line with International Labor Organization (ILO) standards. The introduction of a minimum wage in the private sector is recognized as a major reform and acknowledged in the reform

summary. Changes in minimum wages are reflected in the *Doing Business* data but not acknowledged in the reform summary. The introduction of maternity leave or an increase in the duration of maternity leave would be acknowledged in the reform summary. Occasionally the labor market regulation indicator set will acknowledge legislative changes in areas not directly measured by the indicators. This option is reserved for legislative changes of exceptional magnitude, such as the introduction of a new labor code.

The data details on labor market regulation can be found for each economy at http://www.doingbusiness.org. The Doing Business website also provides historical data sets. The methodology was developed by Botero and others (2004). Doing Business 2019 does not present rankings of economies on the labor market regulation indicators.

NOTES

- These are Bangladesh, Brazil, China, India, Indonesia, Japan, Mexico, Nigeria, Pakistan, Russia and the United States.
- 2. This correction rate reflects changes that exceed 5% up or down.
- This matter is usually regulated by stock exchange or securities laws. Points are awarded only to economies with more than 10 listed firms in their most important stock exchange.
- 4. When evaluating the regime of liability for company directors for a prejudicial relatedparty transaction, *Doing Business* assumes that the transaction was duly disclosed and approved. *Doing Business* does not measure director liability in the event of fraud.
- PwC refers to the network of member firms of PricewaterhouseCoopers International Limited (PwCIL) or, as the context requires, individual member firms of the PwC network. Each member firm is a separate legal entity and does not act as agent of PwCIL or any other member firm. PwCIL does not provide any services to clients. PwCIL is not responsible or liable for the acts or omissions of any of its member firms nor can it control the exercise of their professional judgment or bind them in any way. No member firm is responsible or liable for the acts or omissions of any other member firm nor can it control the exercise of another member firm's professional judgment or bind another member firm or PwCIL in any way.
- 6. The nonlinear score for the total tax and contribution rate is equal to the score for

- the total tax and contribution rate to the power of 0.8.
- 7. The economies for which a multiple of three times income per capita has been used are Honduras; Mozambique; West Bank and Gaza; and Zimbabwe. Those for which a multiple of two times income per capita has been used are Belize; Benin; Bosnia and Herzegovina; Burkina Faso; the Central African Republic; Chad; Fiji; Guatemala; Haiti, Kenya; Lesotho; Madagascar; the Federated States of Micronesia; Morocco; Nepal; Nicaragua; Niger; Nigeria; the Philippines; the Solomon Islands; South Africa; South Sudan; Tanzania; Togo; Vanuatu; and Zambia.
- 8. To identify the trading partners and export product for each economy, Doing Business collected data on trade flows for the most recent four-year period from international databases such as the United Nations Commodity Trade Statistics Database (UN Comtrade). For economies for which trade flow data were not available, data from ancillary government sources (various ministries and departments) and World Bank Group country offices were used to identify the export product and natural trading partners.
- 9. The case study assumption that the worker is 19 years old with one year of work experience is considered only for the calculation of the minimum wage. For all other questions where the tenure of the worker is relevant, *Doing Business* collects data for workers with one, five and 10 years of tenure.
- The average value added per worker is the ratio of an economy's income per capita to the working-age population as a percentage of the total population.
- 11. If no maternity leave is mandated by law, parental leave is measured if applicable.
- 12. The minimum number of days that legally have to be paid by the government, the employer or both. If no maternity leave is mandated by law, parental leave is measured if applicable.
- If no maternity leave is mandated by law, parental leave is measured if applicable.

TABLE 8A.1	Cities cove	red in each ec	onomy by the	Doing Busine	ss report				
Economy	City or cities	Economy	City or cities	Economy	City or cities	Economy	City or cities	Economy	City or cities
Afghanistan	Kabul	Congo, Rep.	Brazzaville	Indonesia	Jakarta, Surabaya	Montenegro	Podgorica	Solomon Islands	Honiara
Albania	Tirana	Costa Rica	San José	Iran, Islamic Rep.	Tehran	Morocco	Casablanca	Somalia	Mogadishu
Algeria	Algiers	Côte d'Ivoire	Abidjan	Iraq	Baghdad	Mozambique	Maputo	South Africa	Johannesburg
Angola	Luanda	Croatia	Zagreb	Ireland	Dublin	Myanmar	Yangon	South Sudan	Juba
Antigua and	St. John's	Cyprus	Nicosia	Israel	Tel Aviv	Namibia	Windhoek	Spain	Madrid
Barbuda	Buenos Aires	Czech	Drague	Italy	Rome	Nonal	Kathmandu	Sri Lanka	Colombo
Argentina		Republic	Prague	Italy		Nepal	Kathmandu		
Armenia	Yerevan	Denmark	Copenhagen	Jamaica	Kingston	Netherlands	Amsterdam	St. Kitts and Nevis	Basseterre
Australia	Sydney	Djibouti	Djibouti Ville	Japan	Tokyo, Osaka	New Zealand	Auckland	St. Lucia	Castries
Austria	Vienna	Dominica	Roseau	Jordan	Amman	Nicaragua	Managua	St. Vincent and the Grenadines	Kingstown
Azerbaijan	Baku	Dominican Republic	Santo Domingo	Kazakhstan	Almaty	Niger	Niamey	Sudan	Khartoum
Bahamas, The	Nassau	Ecuador	Quito	Kenya	Nairobi	Nigeria	Lagos, Kano	Suriname	Paramaribo
Bahrain	Manama	Egypt, Arab	Cairo	Kiribati	Tarawa	Norway	Oslo	Sweden	Stockholm
Bangladesh	Dhaka,	Rep. El Salvador	San Salvador	Korea, Rep.	Seoul	Oman	Muscat	Switzerland	Zurich
Barbados	Chittagong Bridgetown	Equatorial	Malabo	Kosovo	Pristina	Pakistan	Karachi,	Syrian Arab	Damascus
Belarus	Minsk	Guinea Eritrea	Asmara	Kuwait	Kuwait City	Palau	Lahore Koror	Republic Taiwan,	Taipei
Belgium	Brussels	Estonia	Tallinn	Kyrgyz	Bishkek	Panama	Panama City	China Tajikistan	Dushanbe
				Republic			,		
Belize	Belize City	Eswatini	Mbabane	Lao PDR	Vientiane	Papua New Guinea	Port Moresby	Tanzania	Dar es Salaam
Benin	Cotonou	Ethiopia	Addis Ababa	Latvia	Riga	Paraguay	Asunción	Thailand	Bangkok
Bhutan	Thimphu	Fiji	Suva	Lebanon	Beirut	Peru	Lima	Timor-Leste	Dili
Bolivia	La Paz	Finland	Helsinki	Lesotho	Maseru	Philippines	Quezon City	Togo	Lomé
Bosnia and Herzegovina	Sarajevo	France	Paris	Liberia	Monrovia	Poland	Warsaw	Tonga	Nuku'alofa
Botswana	Gaborone	Gabon	Libreville	Libya	Tripoli	Portugal	Lisbon	Trinidad and Tobago	Port of Spain
Brazil	São Paulo, Rio de Janeiro	Gambia, The	Banjul	Lithuania	Vilnius	Puerto Rico (U.S.)	San Juan	Tunisia	Tunis
Brunei Darussalam	Bandar Seri Begawan	Georgia	Tbilisi	Luxembourg	Luxembourg	Qatar	Doha	Turkey	Istanbul
Bulgaria	Sofia	Germany	Berlin	Macedonia, FYR	Skopje	Romania	Bucharest	Uganda	Kampala
Burkina	Ouagadougou	Ghana	Accra	Madagascar	Antananarivo	Russian	Moscow,	Ukraine	Kiev
Faso Burundi	Bujumbura	Greece	Athens	Malawi	Blantyre	Federation Rwanda	St. Petersburg Kigali	United Arab	Dubai
Cabo Verde	Praia	Grenada	St. George's	Malaysia	Kuala Lumpur	Samoa	Apia	Emirates United	London
Cambodia	Phnom Penh	Guatemala	Guatemala	Maldives	Malé	San Marino	San Marino	Kingdom United	New York City,
Cameroon	Douala	Guinea	City Conakry	Mali	Bamako	São Tomé	São Tomé	States Uruguay	Los Angeles Montevideo
	Toronto	Guinea-	,			and Principe Saudi	Riyadh		Tashkent
Canada		Bissau	Bissau	Malta	Valletta	Arabia		Uzbekistan	
Central African Republic	Bangui	Guyana	Georgetown	Marshall Islands	Majuro	Senegal	Dakar	Vanuatu	Port-Vila
Chad	N'Djamena	Haiti	Port-au-Prince	Mauritania	Nouakchott	Serbia	Belgrade	Venezuela, RB	Caracas
Chile	Santiago	Honduras	Tegucigalpa	Mauritius	Port Louis	Seychelles	Victoria	Vietnam	Ho Chi Minh City
China	Shanghai, Beijing	Hong Kong SAR, China	Hong Kong SAR	Mexico	Mexico City, Monterrey	Sierra Leone	Freetown	West Bank and Gaza	Ramallah
Colombia	Bogotá	Hungary	Budapest	Micronesia,	Island of	Singapore	Singapore	Yemen, Rep.	Sana'a
Comoros	Moroni	Iceland	Reykjavik	Fed. Sts. Moldova	Pohnpei Chişinău	Slovak	Bratislava	Zambia	Lusaka
Congo, Dem.	Kinshasa	India	Mumbai, Delhi	Mongolia	Ulaanbaatar	Republic Slovenia	Ljubljana	Zimbabwe	Harare
Rep.							,==,=		

DOING BUSINESS 2019



Ease of Doing Business Score and Ease of Doing Business Ranking

The *Doing Business* report presents results for two aggregate measures: the ease of doing business score (formerly called the distance to frontier score) and the ease of doing business ranking, which is based on the ease of doing business score. The ease of doing business ranking compares economies with one another; the ease of doing business score benchmarks economies with respect to regulatory best practice, showing the absolute distance to the best regulatory performance on each *Doing Business* indicator. When compared across years, the ease of doing business score shows how much the regulatory environment for local entrepreneurs in an economy has changed over time in absolute terms, while the ease of doing business ranking can show only how much the regulatory environment has changed relative to that in other economies.

EASE OF DOING BUSINESS SCORE

The ease of doing business score captures the gap between an economy's performance and a measure of best practice across the entire sample of 41 indicators for 10 *Doing Business* topics (the labor market regulation indicators are excluded). For starting a business, for example, New Zealand and Georgia have the lowest number of procedures required (1). New Zealand also holds the shortest time to start a business (0.5 days), while Slovenia has the lowest cost (0.0). Australia, Colombia and 115 other economies have no paid-in minimum capital requirement (table 9.1).

Calculation of the ease of doing business score

Calculating the ease of doing business score for each economy involves two main steps. In the first step individual component indicators are normalized to a common unit where each of the 41 component indicators y (except for the total tax and contribution rate) is rescaled using the linear transformation (worst - y)/(worst - best). In this formulation the highest score represents the best regulatory performance on the indicator across all economies since 2005 or the third year in which data for the indicator were collected. Both the best regulatory performance and the worst regulatory performance are established every five years based on the Doing Business data for the year in which they are established and remain at that level for the five years regardless of any changes in data in interim years. Thus an economy may establish the best regulatory performance for an indicator even though it may not have the highest score in a subsequent year. Conversely, an economy may score higher than the best regulatory performance if the



		Best	Worst
Topic and indicator	Economy establishing best regulatory performance	regulatory performance	regulatory performance
Starting a business			
Procedures (number)	Georgia; New Zealand	1	18ª
lime (days)	New Zealand	0.5	100b
Cost (% of income per capita)	Slovenia	0.0	200.0b
Minimum capital (% of income per capita)	Australia; Colombia ^c	0.0	400.0b
Dealing with construction permits			
Procedures (number)	No economy was a best performer as of May 1, 2018.	5	30ª
lime (days)	No economy was a best performer as of May 1, 2018.	26	373 ^b
Cost (% of warehouse value)	No economy was a best performer as of May 1, 2018.	0.0	20.0b
Building quality control index (0—15)	Luxembourg; New Zealand; United Arab Emirates	15	O _d
Getting electricity	-		
Procedures (number)	Germany; Republic of Korea; United Kingdom ^e	3	9ª
Time (days)	Republic of Korea; St. Kitts and Nevis; United Arab Emirates	18	248 ^b
Cost (% of income per capita)	China; Japan; United Arab Emirates	0.0	8,100.0 ^b
Reliability of supply and transparency of tariffs index (0–8)	Belgium; Ireland; Malaysia ^f	8	Oq
Registering property			
Procedures (number)	Georgia; Norway; Portugal; Sweden	1	13ª
ime (days)	Georgia; New Zealand	1	210 ^b
Cost (% of property value)	Saudi Arabia	0.0	15.0 ^b
Quality of land administration index (0–30)	No economy has reached the best performance yet.	30	O _d
Getting credit	to constitution and season performance year		
Strength of legal rights index (0–12)	Montenegro; Puerto Rico (U.S.) ^g	12	Od
Depth of credit information index (0–8)	Ecuador; United Kingdom ^h	8	O _d
Protecting minority investors	Economy, officer kingdom		
Extent of disclosure index (0–10)	China; Malaysia	10	Od
Extent of director liability index (0–10)	Cambodia; Kenya	10	O _d
Ease of shareholder suits index (0–10)	Djibouti	10	Oq
Extent of shareholder rights index (0–10)	India; Kazakhstan	10	Oq
Extent of ownership and control index (0–10)	No economy has reached the best performance yet.	10	Oq
Extent of corporate transparency index (0–10)	Azerbaijan; France; Lithuania; Norway; Saudi Arabia; Taiwan, China	10	O _q
Paying taxes	·		
Payments (number per year)	Hong Kong SAR, China; Saudi Arabia	3	63b
Fime (hours per year)	Singapore	49i	696 ^b
Fotal tax and contribution rate (% of profit)	Canada; Singapore ^k	26.1	84.0b
Postfiling index (0–100)	No economy with both CIT and VAT has reached the best performance yet.	100	0
Time to comply with VAT refund (hours)	Croatia; Netherlands ^m	0	50 ^b
Time to obtain VAT refund (weeks)	Austria; Estonia	3.2	55 ^b
Time to comply with corporate income tax correction (hours)	Lithuania; Portugal ⁿ	1.5	56 ^b
Time to complete a corporate income tax correction (weeks)	Sweden; United States ^o	No CIT audit	32 ^b

(continued)

Topic and indicator	Economy establishing best regulatory performance	Best regulatory performance	Worst regulatory performance
Trading across borders	3,		•
Time to export			
Documentary compliance (hours)	Canada; Poland; Spain ^p	19	170 ^b
Border compliance (hours)	Austria; Belgium; Hong Kong SAR, China ^r	19	160 ^b
Cost to export			
Documentary compliance (US\$)	Hungary; Luxembourg; Norways	0	400 ^b
Border compliance (US\$)	France; Netherlands; Portugal ^t	0	1,060⁵
Time to import			
Documentary compliance (hours)	Republic of Korea; Latvia; Malta ^u	19	240 ^b
Border compliance (hours)	Bulgaria; France; Germany	19	280 ^b
Cost to import			
Documentary compliance (US\$)	Iceland; Latvia; United Kingdom ^w	0	700 ^b
Border compliance (US\$)	Armenia; Denmark; Estonia ^x	0	1,200b
Enforcing contracts			
Time (days)	No economy was a best performer as of May 1, 2018.	120	1,340⁵
Cost (% of claim)	No economy was a best performer as of May 1, 2018.	0.1	89.0 ^b
Quality of judicial processes index (0–18)	No economy has reached the best performance yet.	18	Oq
Resolving insolvency			
Recovery rate (cents on the dollar)	No economy was a best performer as of May 1, 2018.	92.9	Oq
Strength of insolvency framework index (0–16)	No economy has reached the best performance yet.	16	Oq

Source: Doing Business database.

- a. Worst performance is defined as the 99th percentile among all economies in the Doing Business sample.
- b. Worst performance is defined as the 95th percentile among all economies in the Doing Business sample.
- c. Another 115 economies also have a paid-in minimum capital requirement of 0.0.
- d. Worst performance is the worst value recorded.
- e. In 23 other economies it takes no more than 3 procedures to get an electricity connection.
- f. Another 24 economies score 8 out of 8 on the reliability of supply and transparency of tariffs index.
- g. Three additional economies score 12 out of 12 on the strength of legal rights index.
- h. Another 40 economies score 8 out of 8 on the depth of credit information index.
- i. Another 11 economies score 10 out of 10 on the extent of disclosure index.
- j. Defined as the lowest time recorded among all economies in the *Doing Business* sample that levy the three major taxes: profit tax, labor taxes and mandatory contributions, and VAT or sales tax.
- k. Another 30 economies have a total tax and contribution rate equal to or lower than 26.1% of profit.
- 1. Defined as the highest total tax and contribution rate among the 15% of economies with the lowest total tax and contribution rate in the *Doing Business* sample for all years included in the analysis up to and including *Doing Business 2015*.
- m. Another eight economies also have a compliance time for VAT refund of 0 hours.
- n. Another 11 economies also have a compliance time for corporate income tax audit of no more than 1.5 hours.
- o. Another 94 economies also do not impose a corporate income tax audit.
- p. Another 23 economies also have a documentary compliance time to export of no more than 1 hour.
- q. Defined as 1 hour even though in many economies the time is less.
- r. Another 16 economies also have a border compliance time to export of no more than 1 hour.
- s. Another 17 economies also have a documentary compliance cost to export of 0.0.
- t. Another 16 economies also have a border compliance cost to export of 0.0.
- u. Another 27 economies also have a documentary compliance time to import of no more than 1 hour.
- v. Another 22 economies also have a border compliance time to import of no more than 1 hour.
- w. Another 27 economies also have a documentary compliance cost to import of 0.0.
- x. Another 25 economies also have a border compliance cost to import of 0.0.

economy reforms after the best regulatory performance is set. For example, the best regulatory performance for the time to get electricity is set at 18 days. In the Republic of Korea it now takes 13 days to get electricity while in the United Arab Emirates it takes just 10 days. Although the two economies have different times, both economies score 100 on the time to get electricity because they have exceeded the threshold of 18 days.

For scores such as those on the strength of legal rights index or the quality of land administration index, the best regulatory performance is set at the highest possible value (although no economy has yet reached that value in the case of the latter). For the total tax and contribution rate, consistent with the use of a threshold in calculating the rankings on this indicator, the best regulatory performance is defined as the total tax and contribution rate at the 15th percentile of the overall distribution for all years included in the analysis up to and including Doing Business 2015. For the time to pay taxes, the best regulatory performance is defined as the lowest time recorded among all economies that levy the three major taxes: profit tax, labor taxes and mandatory contributions, and value added tax (VAT) or sales tax. For the different times to trade across borders, the best regulatory performance is defined as 1 hour even though in many economies the time is less than that.

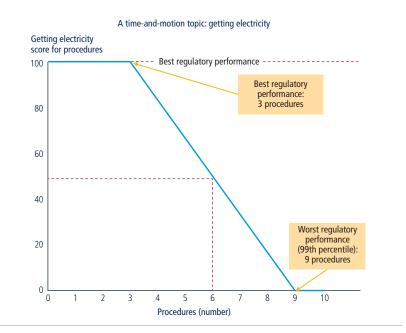
In the same formulation, to mitigate the effects of extreme outliers in the distributions of the rescaled data for most component indicators (very few economies need 700 days to complete the procedures to start a business, but many need 9 days), the worst performance is calculated after the removal of outliers. The definition of outliers is based on the distribution for each component indicator. To simplify the process two rules were defined: the 95th percentile is used for the indicators with the most dispersed distributions (including minimum capital,

number of payments to pay taxes, and the time and cost indicators), and the 99th percentile is used for number of procedures. No outlier is removed for component indicators bound by definition or construction, including legal index scores (such as the depth of credit information index, extent of disclosure index

and strength of insolvency framework index) and the recovery rate (figure 9.1).

In the second step for calculating the ease of doing business score, the scores obtained for individual indicators for each economy are aggregated through simple averaging into one score, first

FIGURE 9.1 How are scores calculated for indicators?



Protecting minority investors score for extent of disclosure index Best regulatory performance 80 60 Best regulatory performance: 10 points 40 20 Worst regulatory performance: 0 points 4 6 8 9 10 Extent of disclosure index (0-10)

A legal topic: protecting minority investors

Source: Doing Business database

for each topic and then across all 10 topics: starting a business, dealing with construction permits, getting electricity, registering property, getting credit, protecting minority investors, paying taxes, trading across borders, enforcing contracts and resolving insolvency. More complex aggregation methods—such as principal components and unobserved components—yield a ranking nearly identical to the simple average used by Doing Business.¹ Thus Doing Business uses the simplest method: weighting all topics equally and, within each topic, giving equal weight to each of the topic components.2

An economy's score is indicated on a scale from 0 to 100, where 0 represents the worst regulatory performance and 100 the best regulatory performance. All score calculations are based on a maximum of five decimals. However, topic ranking calculations and the ease of doing business ranking calculations are based on two decimals.

The difference between an economy's score in any previous year and its score in *Doing Business 2019* illustrates the extent to which the economy has closed the gap between its score and the best regulatory performance over time. In any given year the score measures how far an economy is from the best regulatory performance at that time.

Treatment of the total tax and contribution rate

The total tax and contribution rate component of the paying taxes topic enters the score calculation in a different way than any other indicator. The score obtained for the total tax and contribution rate is transformed in a nonlinear fashion before it enters the score for paying taxes. As a result of the nonlinear transformation, an increase in the total tax and contribution rate has a smaller impact on the score for the total tax and contribution rate—and therefore on the score for paying taxes—for economies with a below-average total

tax and contribution rate than it would have had before this approach was adopted in *Doing Business 2015* (line B is smaller than line A in figure 9.2). And for economies with an extreme total tax and contribution rate (a rate that is very high relative to the average), an increase has a greater impact on both these scores than it would have had before (line D is bigger than line C in figure 9.2).

The nonlinear transformation is not based on any economic theory of an "optimal tax rate" that minimizes distortions or maximizes efficiency in an economy's overall tax system. Instead, it is mainly empirical in nature. The nonlinear transformation along with the threshold reduces the bias in the indicator toward economies that do not need to levy significant taxes on companies like the Doing Business standardized case study company because they raise public revenue in other ways for example, through taxes on foreign companies, through taxes on sectors other than manufacturing or from natural resources (all of which are outside the scope of the methodology). In addition, it

acknowledges the need of economies to collect taxes from firms.

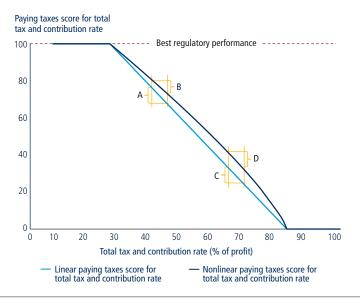
Calculation of scores for economies with two cities covered

For each of the 11 economies in which *Doing Business* collects data for the second largest business city as well as the largest one, the score is calculated as the population-weighted average of the scores for these two cities (table 9.2). This is done for the aggregate ease of doing business score, the scores for each topic and the scores for all the component indicators for each topic.

Variability of economies' scores across topics

Each *Doing Business* topic measures a different aspect of the business regulatory environment. The scores and associated rankings of an economy can vary, sometimes significantly, across topics. The average correlation coefficient between the 10 topics included in the aggregate ease of doing business score is 0.49, and the coefficients

FIGURE 9.2 How the nonlinear transformation affects the paying taxes score for the total tax and contribution rate



Source: Doing Business database.

Note: The nonlinear paying taxes score for the total tax and contribution rate is equal to the paying taxes score for the total tax and contribution rate to the power of 0.8.

TABLE 9.2 Weights used in calculating the scores for economies with two cities covered

Economy	City	Weight (%)			
Bangladesh	Dhaka	78			
	Chittagong	22			
Brazil	São Paulo	61			
	Rio de Janeiro	39			
China	Shanghai	55			
	Beijing	45			
India	Mumbai	47			
	Delhi	53			
Indonesia	Jakarta	78			
	Surabaya	22			
Japan	Tokyo	65			
	Osaka	35			
Mexico	Mexico City	83			
	Monterrey	17			
Nigeria	Lagos	77			
	Kano	23			
Pakistan	Karachi	65			
	Lahore	35			
Russian Federation	Moscow	70			
reueration	St. Petersburg	30			
United States	New York City	60			
	Los Angeles	40			

Source: United Nations, Department of Economic and Social Affairs, Population Division, World Urbanization Prospects, 2014 Revision, "File 12: Population of Urban Agglomerations with 300,000 Inhabitants or More in 2014, by Country, 1950–2030 (thousands)," http://esa.un.org/unpd/wup/CD-ROM/Default.aspx.

between 2 topics range from 0.34 (between getting credit and paying taxes) to 0.63 (between getting electricity and trading across borders; and also between dealing with construction permits and getting electricity). These correlations suggest that economies rarely score universally well or universally badly on *Doing Business* topics (table 9.3).

Consider the example of Portugal. Its aggregate ease of doing business score is 76.55. It scores 90.89 for starting a business and 100.00 for trading across borders, but only 60.00 for protecting minority investors and 45.00 for getting credit.

Figure 2.1 in the chapter About Doing Business illustrates the degree of variability for each economy's performance across the different areas of business regulation covered by Doing Business. The figure draws attention to economies with a particularly uneven performance by showing, for each economy, the distance between the average of its highest three scores and the average of its lowest three across the 10 topics included in this year's aggregate ease of doing business score. While a relatively small distance between these two averages suggests a broadly consistent approach across the areas of business regulation measured by Doing Business, a relatively large distance suggests a more uneven approach, with greater room for improvement in some areas than in others.

Variation in performance across topics is not at all unusual. It reflects differences in the degree of priority that government authorities give to particular areas of business regulation reform and in the ability of different government agencies to deliver tangible results in their area of responsibility.

Change in the score gap

Many topics use the magnitude of the change in their score gap to classify changes as reforms. The change in the score gap is defined as (score prior year score^{current year})/(100 - score^{prior year}). where "score" is the aggregate score for the specific topic. For indicators using macroeconomic variables, such as the cost of starting a business as a percentage of income per capita, the macroeconomic data for the prior year are used to control for exogenous factors such as a change in income per capita. For example, in 2017/18 Algeria reduced the time to trade across borders, resulting in an improvement in Algeria's aggregate score for trading across borders from 27.74 to 38.43. This reduced the score gap for Algeria by (27.74 - 38.43)/(100 - 27.74) or 14.79% on trading across borders in Doing Business 2019. For a complete discussion of the methodology for classifying changes as reforms, see the data notes.

Economies improving the most across three or more *Doing Business* topics in 2017/18

Doing Business 2019 uses a simple method to calculate which economies improved the ease of doing business the most. First, it selects the economies that in 2017/18 implemented regulatory reforms making it easier to do business in three or more of the 10 topics included in this year's aggregate ease of doing business score.3 Forty-six economies meet this criterion: Afghanistan; Armenia; Azerbaijan; Brazil; Brunei Darussalam; Burundi; Chad; China; the Democratic Republic of Congo; Côte d'Ivoire; Djibouti; the Arab Republic of Egypt; Ethiopia; France; Gabon; Georgia; Guinea; India; Indonesia; Jordan; Kazakhstan; Kenya; Kosovo; the Kyrgyz Republic; Lithuania; Madagascar; Mauritania; Mauritius: Malaysia; Morocco; Niger; Nigeria; Pakistan; the Russian Federation; Rwanda; Saudi Arabia; Sri Lanka; Sudan; Thailand; Togo; Tunisia; Turkey; the United Arab Emirates; Uzbekistan; Vietnam; and Zimbabwe. Second, Doing Business sorts these economies on the increase in their ease of doing business score over the previous year and the scores for both years are calculated using the same macroeconomic data (such as income per capita and currency conversion rates) to remove the effect of changes in these variables.

Selecting the economies that implemented regulatory reforms in at least three topics and had the biggest improvements in their ease of doing business scores is intended to highlight economies with ongoing, broad-based reform programs. The improvement in the ease of doing business score is used to identify the top improvers because this allows a focus on the absolute improvement—in contrast with the relative improvement shown by a change in rankings—that economies have made in their regulatory environment for business.

TABLE 9.3 Correlations between economy scores for <i>Doing Business</i> topics									
	Dealing with construction permits	Getting electricity	Registering property	Getting credit	Protecting minority investors	Paying taxes	Trading across borders	Enforcing contracts	Resolving insolvency
Starting a business	0.49	0.51	0.40	0.40	0.58	0.54	0.42	0.38	0.49
Dealing with construction permits		0.63	0.48	0.41	0.46	0.46	0.51	0.39	0.41
Getting electricity			0.50	0.45	0.52	0.57	0.63	0.51	0.56
Registering property				0.47	0.53	0.51	0.51	0.61	0.53
Getting credit					0.56	0.34	0.42	0.38	0.53
Protecting minority investors						0.48	0.42	0.47	0.61
Paying taxes							0.55	0.50	0.44
Trading across borders								0.50	0.55
Enforcing contracts									0.46

Source: Doing Business database.

EASE OF DOING BUSINESS RANKING

The ease of doing business ranking ranges from 1 to 190. The ranking of economies is determined by sorting the aggregate ease of doing business scores, rounded to two decimals.

NOTES

- See Djankov and others 2005. Principal components and unobserved components methods yield a ranking nearly identical to that from the simple average method because both these methods assign roughly equal weights to the topics, since the pairwise correlations among topics do not differ much. An alternative to the simple average method is to give different weights to the topics, depending on which are considered of more or less importance in the context of a specific economy.
- For getting credit, indicators are weighted proportionally, according to their contribution to the total score, with a weight of 60% assigned to the strength of legal rights index and 40% to the depth of credit information index. Indicators for all other topics are assigned equal weights.
- Changes making it more difficult to do business are subtracted from the total number of those making it easier to do business.

Summaries of Doing Business Reforms in 2017/18

Doing Business reforms affecting all sets of indicators included in this year's report, implemented from June 2017 to May 2018.

- ✔ Reform making it easier to do business
- Change making it more difficult to do business

Afghanistan

✓ Starting a business

Afghanistan made starting a business less costly by reducing the fees for business incorporation.

✓ Getting credit

Afghanistan strengthened access to credit by enacting a new insolvency law. Secured creditors are now given absolute priority over other claims within insolvency proceedings.

Protecting minority investors

Afghanistan strengthened minority investor protections by requiring greater disclosure of transactions with interested parties, easing shareholder suits by extending access to documents and evidence during trial, increasing shareholders' rights and role in major corporate decisions, clarifying ownership and control structures and requiring greater corporate transparency.

Paying taxes

Afghanistan made paying taxes easier by adopting a new tax administration

and law manual with clear rules and guidelines on tax audit, and by automating the submission of tax returns.

✓ Resolving insolvency

Afghanistan made resolving insolvency easier by improving the continuation of the debtor's business during insolvency proceedings, introducing the reorganization procedure and granting creditors greater participation in the proceedings.

Albania

✓ Enforcing contracts

Albania made enforcing contracts easier by amending the code of civil procedure to establish a simplified procedure for small claims and introduce time standards for certain court events.

Algeria

✓ Getting electricity

Algeria made the process for getting an electricity connection easier by streamlining internal administrative processes and by granting new licenses to vendors selling pre-built substations.

✓ Trading across borders

Algeria made importing easier by implementing joint inspections between control agencies.



Reforms affecting the labor market regulation indicators are included here but do not affect the ranking on the ease of doing business nor the list of economies that improved the most in 2017/18.



Angola

✓ Getting electricity

Angola improved the monitoring and regulation of power outages by beginning to record data for the annual system average interruption duration index (SAIDI) and system average interruption frequency index (SAIFI) for all the outages lasting longer than three minutes (down from 15 minutes previously).

✓ Trading across borders

Angola made exporting and importing easier by implementing an automated customs data management system, ASYCUDA (Automated System for Customs Data) World, and by upgrading its port community system to allow for electronic information exchange between different parties involved in the import/export process.

Antigua and Barbuda

✓ Getting credit

Antigua and Barbuda improved access to credit information through the introduction of regulations that govern the licensing and functioning of credit bureaus in the member states of the Eastern Caribbean Currency Union (ECCU).

Argentina

✓ Starting a business

Argentina made starting a business easier by introducing an expedited process for limited liability companies that includes company incorporation, book legalization, tax and social security registration.

Armenia

Starting a business

Armenia made starting a business easier by allowing voluntary value added tax registration at the time of business incorporation.

✓ Getting electricity

Armenia made getting electricity faster by imposing new deadlines for procedures to obtain a new electrical connection.

✓ Protecting minority investors

Armenia strengthened minority investor protections by increasing disclosure of related-party transactions, clarifying ownership and control structures and requiring greater corporate transparency.

Paying taxes

Armenia made paying taxes easier by introducing administrative measures to ease compliance with corporate income tax, value added tax and labor tax rules.

✓ Enforcing contracts

Armenia made enforcing contracts easier by introducing a simplified procedure for small claims and time standards for key court events.

Azerbaijan

✓ Dealing with construction permits

Azerbaijan made dealing with construction permits easier by streamlining its construction permitting process. Construction permits are now issued only by the Baku City Executive Office's single window.

✓ Getting electricity

Azerbaijan improved the reliability of power supply by investing in grid infrastructure and establishing a national regulator to monitor power outages. Azerbaijan also made getting electricity faster and less costly by establishing a single window.

✓ Registering property

Azerbaijan made registering property easier by increasing the transparency of the land administration system.

✓ Getting credit

Azerbaijan strengthened access to credit by introducing a new secured transactions law and insolvency law, which implemented a functional secured transactions system, broadened the scope of assets that can be used as collateral and provided secured creditors with grounds for relief and time limits during an automatic stay. Azerbaijan also set up a unified, modern and notice-based collateral registry, and improved access to credit information by establishing a new credit bureau.

Protecting minority investors

Azerbaijan strengthened minority investor protections by increasing shareholders' rights and role in major corporate decisions, clarifying ownership and control structures and requiring greater corporate transparency.

✓ Paying taxes

Azerbaijan made paying taxes easier by introducing electronic invoicing (e-invoicing) and a unified tax return for social security contributions and enhancing the online platform for filing corporate income tax.

✓ Trading across borders

Azerbaijan made trading across borders faster by streamlining electronic customs procedures and fully implementing the "green corridor" gating system.

✓ Resolving insolvency

Azerbaijan made resolving insolvency easier by providing for the avoidance of preferential transactions.

Labor market regulation

Azerbaijan changed regulations pertaining to the notice period for redundancy dismissals and severance payments.

Bahamas, The

✓ Getting credit

The Bahamas improved access to credit information through the introduction of regulations that govern the licensing, functioning and regulation of credit bureaus in the country.

✓ Paying taxes

The Bahamas made paying taxes easier by establishing an online system for filing and paying value added tax.

Bahrain

✓ Protecting minority investors

Bahrain strengthened minority investor protections by increasing shareholders' rights and role in major decisions, clarifying ownership and control structures and requiring greater corporate transparency.

✓ Trading across borders

Bahrain reduced the time needed to import by deploying portal scanners and upgrading the single window system.

Belarus

Starting a business

Belarus made starting a business easier by abolishing the requirement to register the book of Registry of Inspections and allowing its purchase within six months of incorporation.

✓ Dealing with construction permits

Belarus made dealing with construction permits easier by streamlining the process at the one-stop shop.

Belgium

Getting credit

Belgium strengthened access to credit by implementing a new Pledge Law which allowed security interest to automatically attach to the products, proceeds and replacements of the original asset, and out-of-court enforcement of the security interest. Belgium also established a unified and modern collateral registry.

✓ Resolving insolvency

Belgium made resolving insolvency easier by streamlining the insolvency framework, expanding the scope of the law and introducing new preventive measures.

Benin

✓ Getting credit

Benin improved access to credit information by launching a new credit bureau.

✓ Enforcing contracts

Benin made enforcing contracts easier by adopting a law that regulates all aspects of mediation as an alternative dispute resolution mechanism.

Labor market regulation

Benin amended its regulations pertaining to fixed-term contracts.

Bhutan

✓ Paying taxes

Bhutan made paying taxes easier by introducing an online platform for filing corporate income tax and personal income tax returns.

Bolivia

Starting a business

Bolivia made starting a business easier by eliminating the requirement for name reservation certificates, allowing online publication of the deeds and reducing publication and registration fees at the Ministry of Labor.

Botswana

✓ Dealing with construction permits

Botswana made dealing with construction permits easier by streamlining the inspection system through allowing the use of in-house or thirdparty engineers.

Brazil

Starting a business

Brazil made starting a business easier by launching online systems for company registration, licensing and employment notifications. This reform applies to both Rio de Janeiro and São Paulo.

✓ Getting electricity

Brazil (São Paulo) improved the reliability of electricity by modernizing its grid network and introducing new software programs allowing better outage management and distribution planning.

x Registering property

Brazil (Rio de Janeiro) made registering property more expensive by increasing the municipal property transfer tax.

✓ Getting credit

Brazil improved access to credit information by distributing at least two years of historical data. This reform applies to both Rio de Janeiro and São Paulo.

✓ Trading across borders

Brazil reduced the time required for import documentary compliance by introducing electronic certificates of origin. This reform applies to both Rio de Janeiro and São Paulo

Labor market regulation

Brazil changed regulations pertaining to intermittent work, work scheduling, compensation, employee termination and union representation. This reform applies to both Rio de Janeiro and São Paulo.

Brunei Darussalam

✓ Starting a business

Brunei Darussalam made starting a business easier by merging the name

verification into the incorporation application, expediting incorporation applications and eliminating the practice of stamping share certificates.

✓ Getting electricity

Brunei Darussalam made getting electricity easier by reducing the number of procedures needed to obtain a new connection.

✓ Getting credit

Brunei Darussalam improved access to credit information by starting to provide consumer and commercial credit scores to banks and financial institutions

Bulgaria

Labor market regulation

Bulgaria amended its legislation to extend the duration of the contribution period that is required before an employee can become eligible for unemployment protection.

Burkina Faso

✓ Enforcing contracts

Burkina Faso made enforcing contracts easier by adopting a law that regulates all aspects of mediation as an alternative dispute resolution mechanism.

Burundi

✓ Starting a business

Burundi made starting a business less expensive by reducing the cost of registering a business.

✓ Dealing with construction permits

Burundi increased the transparency of dealing with construction permits by publishing regulations related to construction online free of charge.

Resolving insolvency

Burundi made resolving insolvency easier by streamlining the insolvency framework, expanding the scope of the insolvency law and introducing new preventive measures.

Cambodia

✓ Dealing with construction permits

Cambodia made dealing with construction permits less costly by reducing the fees to obtain a building permit.

Cameroon

✓ Starting a business

Cameroon made starting a business easier by publishing notices of company incorporation online through the one-stop shop.

✓ Enforcing contracts

Cameroon made enforcing contracts easier by adopting a law that regulates all aspects of mediation as an alternative dispute resolution mechanism.

Canada

✓ Enforcing contracts

Canada made enforcing contracts easier by introducing an e-system that allows plaintiffs to file the initial complaint and pay court fees electronically.

Labor market regulation

Canada amended its legislation to increase paid annual leave after five and ten years of employment and introduced two days of paid sick leave.

Central African Republic

✓ Starting a business

The Central African Republic made starting a business easier by reducing the paid-in minimum capital requirement for business incorporation.

✓ Enforcing contracts

The Central African Republic made enforcing contracts easier by adopting a law that regulates all aspects of mediation as an alternative dispute resolution mechanism.

Chad

Starting a business

Chad made starting a business easier by allowing registration of the articles of association at the one-stop shop.

✓ Registering property

Chad made property registration easier by halving the registration fee.

✓ Enforcing contracts

Chad made enforcing contracts easier by adopting a law that regulates all aspects of mediation as an alternative dispute resolution mechanism.

Chile

✓ Starting a business

Chile made starting a business easier by replacing the requirement to print and present sealed accounting books and invoices to the Internal Revenue Service with an electronic system.

✓ Enforcing contracts

Chile made enforcing contracts easier by introducing an e-system that allows plaintiffs to file the initial complaint electronically.

China

Starting a business

China made starting a business easier by launching online company registrations and by simplifying social security registrations. This reform applies to both Beijing and Shanghai.

✓ Dealing with construction permits

China streamlined the process of obtaining the building permit, the certificate of completion and registering new buildings with the real estate registry. It also improved its building quality control by introducing stricter qualification requirements for professionals in the construction industry and improving public access to information. This reform applies to both Beijing and Shanghai.

✓ Getting electricity

China made getting electricity easier in Beijing and Shanghai by expanding network capacity so that all connections of power loads of 160kW or less are now made directly to the low voltage network, for which the connection process is carried out entirely by the utility free of charge. The time to obtain an electricity connection was also reduced thanks to the rollout of a new mobile application for customers.

Registering property

China made registering property easier by streamlining administrative procedures and by increasing the reliability and transparency of its land administration system. This reform applies to both Beijing and Shanghai.

Protecting minority investors

China strengthened minority investor protections by increasing shareholders' rights and role in major corporate decisions, clarifying ownership and control structures and requiring reimbursement of legal expenses incurred by shareholders. This reform applies to both Beijing and Shanghai.

✓ Paying taxes

China made paying taxes easier by abolishing the business tax, allowing for joint filing and payment of all stamp duties and by implementing several administrative reforms to lower the compliance time. These reforms apply to both Beijing and Shanghai. Beijing also made paying taxes less costly by reducing the housing fund rate paid by the employer.

Trading across borders

China reduced the time and cost to export and import by implementing a single window, eliminating administrative charges, increasing transparency and encouraging competition. These reforms apply to both Beijing and Shanghai.

Comoros

✓ Enforcing contracts

The Comoros made enforcing contracts easier by adopting a law that regulates all aspects of mediation as an alternative dispute resolution mechanism.

Congo, Dem. Rep.

✓ Registering property

The Democratic Republic of Congo made property registration easier by reducing the fees for securing property titles.

✓ Trading across borders

The Democratic Republic of Congo reduced the time needed to export and import by implementing the national trade single window.

✓ Enforcing contracts

The Democratic Republic of Congo made enforcing contracts easier by adopting a law that regulates all aspects of mediation as an alternative dispute resolution mechanism.

Congo, Rep.

✓ Registering property

The Republic of Congo made property registration easier by reducing the property transfer fee.

✓ Enforcing contracts

The Republic of Congo made enforcing contracts easier by adopting a law that regulates all aspects of mediation as an alternative dispute resolution mechanism.

Costa Rica

x Starting a business

Costa Rica made starting a business more expensive by introducing a new legal entities tax.

Labor market regulation

Costa Rica changed regulations pertaining to the content of dismissal letters, non-discrimination, special protection for employees and limitations to strikes and implemented a new jurisdictional structure of the labor courts.

Côte d'Ivoire

✓ Starting a business

Côte d'Ivoire made starting a business easier by eliminating the requirement to notarize company deeds.

✓ Dealing with construction permits

Côte d'Ivoire strengthened construction quality control by appointing an independent architect in the commission tasked with reviewing building permit applications.

✓ Getting credit

Côte d'Ivoire improved access to credit information by expanding its credit bureau's borrower coverage and beginning to distribute data from utility companies.

✓ Paying taxes

Côte d'Ivoire made paying taxes easier by introducing an online platform for filing corporate income tax and value added tax returns.

✓ Enforcing contracts

Côte d'Ivoire made enforcing contracts easier by adopting a law that regulates all aspects of mediation as an alternative dispute resolution mechanism.

Croatia

✓ Registering property

Croatia made transferring property more efficient by digitizing its land registry.

Cyprus

✓ Protecting minority investors

Cyprus strengthened minority investor protections by increasing disclosure of related-party transactions and strengthening shareholders' rights and role in major corporate decisions.

✓ Paying taxes

Cyprus made paying taxes easier by abolishing the immovable property tax, discontinuing the special contribution for private sector employees, private sector pensioners and self-employed individuals, introducing an online system for filing value added tax returns and value added tax refund claims and reducing the sewerage duty tax rates.

Denmark

✓ Enforcing contracts

Denmark made enforcing contracts easier by introducing an online platform that allows users to file the initial complaint electronically and judges and lawyers to manage cases electronically.

Diibouti

✓ Starting a business

Djibouti made starting a business easier by creating a one-stop shop for business start-up.

✓ Registering property

Djibouti made property transfer easier and more transparent by reducing registration fees, implementing strict deadlines to register the sale agreement with the tax authority, scanning the majority of land titles for Djibouti Ville and by requiring by law that all property sales transactions be registered at the land registry to become opposable to third parties.

✓ Getting credit

Djibouti strengthened access to credit by broadening the scope of assets that can be used as collateral, allowing future assets to be used as collateral, allowing general description of debts and obligations and providing secured creditors with absolute priority outside bankruptcy.

✓ Protecting minority investors

Djibouti strengthened minority investor protections by requiring greater disclosure of transactions with interested parties, strengthening remedies against interested directors, extending access to corporate information before trial, increasing shareholders' rights and role in major corporate decisions, clarifying ownership and control structures and requiring greater corporate transparency.

✓ Enforcing contracts

Djibouti made enforcing contracts easier by establishing a dedicated division within the first-instance court to resolve commercial cases and by adopting a new Code of Civil Procedure that regulates voluntary conciliation and mediation proceedings, as well as time standards for key court events.

✓ Resolving insolvency

Djibouti made resolving insolvency easier by making insolvency proceedings more accessible for creditors and granting them greater participation in the proceedings.

Dominican Republic

Protecting minority investors

The Dominican Republic strengthened minority investor protections by increasing the independence of boards of directors, requiring the roles of chairperson and president to fall on different individuals and charging potential acquirers of significant stakes to make their acquisitions through a public offering.

Ecuador

Paying taxes

Ecuador made paying taxes easier and less costly by discontinuing the solidarity contributions introduced in 2016 and by allowing employers to deduct an additional 100% on amounts paid to cover private medical insurance.

Egypt, Arab Rep.

✓ Starting a business

Egypt made starting a business easier by removing the requirement to obtain a bank certificate and establishing a one-stop shop.

✓ Getting credit

Egypt strengthened access to credit by introducing the possibility of granting a nonpossessory security right in a single category of movable assets without requiring a specific description of the collateral. Secured creditors are now given absolute priority over other claims, such as labor and tax, both outside and within bankruptcy proceedings.

✓ Protecting minority investors

Egypt strengthened minority investors protections by increasing corporate transparency.

✓ Paying taxes

Egypt made paying taxes easier by extending value added tax cash refunds to manufacturers in case of a capital investment.

✓ Resolving insolvency

Egypt made resolving insolvency easier by introducing the reorganization procedure, allowing debtors to initiate the reorganization procedure and granting creditors greater participation in the proceedings.

El Salvador

✓ Dealing with construction permits

El Salvador made dealing with construction permits less time-consuming by eliminating the requirement to obtain a feasibility study for rainwater drainage for land plots under 1,000 square meters.

✓ Trading across borders

El Salvador made exporting easier by introducing an intermediate customs post for shipments transiting through the Anguiatú land border.

Equatorial Guinea

✓ Enforcing contracts

Equatorial Guinea made enforcing contracts easier by adopting a law that regulates all aspects of mediation as an alternative dispute resolution mechanism.

Eswatini

Registering property

Eswatini made registering property easier by increasing the transparency of the land registry.

Ethiopia

Starting a business

Ethiopia made starting a business easier by removing the need to obtain a certificate of competence for certain types of businesses.

✓ Dealing with construction permits

Ethiopia made the process of obtaining construction permits faster by reducing the time needed to obtain planning consent.

✓ Enforcing contracts

Ethiopia made enforcing contracts easier by establishing specialized benches to resolve commercial cases.

Finland

✓ Paying taxes

Finland made paying taxes less costly by reducing the labor contribution rates paid by employers and by introducing a new and more efficient online portal, MyTax, for filing corporate income tax returns.

France

✓ Getting electricity

France made getting electricity easier by streamlining the application process and reducing the time for the external works.

✓ Registering property

France made registering property easier by implementing an electronic registration system and improving efficiency at the land registry.

✓ Paying taxes

France made paying taxes less costly by decreasing the corporate income tax rate, increasing the rate of the competitiveness and employment tax credit (CICE) and decreasing the rates for the territorial economic contribution as well as social security contributions paid by employers.

Labor market regulation

France amended its labor code to modify the amount of severance payments for employees after one, five and ten years of employment.

Gabon

✓ Starting a business

Gabon made starting a business easier by publishing a notice of incorporation with the company registration at the one-stop shop.

✓ Dealing with construction permits

Gabon made dealing with construction permits safer and less expensive by implementing decennial liability and by reducing the cost to obtain a fire safety approval.

Getting electricity

Gabon improved the monitoring and regulation of power outages by beginning to record data for the annual system average interruption duration index (SAIDI) and system average interruption frequency index (SAIFI). Gabon also improved the regulatory framework of the electricity sector as the national regulator now monitors the utility's performance on the reliability of supply.

✓ Registering property

Gabon made registering property easier by increasing the transparency of the land registry.

x Paying taxes

Gabon made paying taxes more difficult by levying two new taxes: the special solidarity contribution tax and the tax for professional training.

✓ Enforcing contracts

Gabon made enforcing contracts easier by adopting a law that regulates all aspects of mediation as an alternative dispute resolution mechanism.

Georgia

Starting a business

Georgia made starting a business easier by allowing voluntary value added tax registration at the time of business incorporation.

Paying taxes

Georgia made paying taxes easier by levying income tax on distributed profits rather than on taxable profits. At the same time, Georgia made paying taxes more difficult by requiring value added tax to be imposed on advance payments for goods and services.

✓ Enforcing contracts

Georgia made enforcing contracts easier by introducing random and automatic assignment of cases to judges throughout the courts.

Ghana

✓ Dealing with construction permits

Ghana strengthened construction quality control by imposing stricter qualification requirements for professionals in charge of technical inspections.

✓ Trading across borders

Ghana made importing easier by implementing a paperless customs clearance processing system.

Greece

Dealing with construction permits

Greece streamlined its construction permitting process as building owners must now use their in-house engineer for the intermediate inspection, as opposed to the municipality.

x Registering property

Greece made registering property more burdensome by requiring a property tax certificate for registering a property transfer.

Grenada

✓ Getting credit

Grenada improved access to credit information through the introduction of regulations that govern the licensing and functioning of credit bureaus in the member states of the Eastern Caribbean Currency Union (ECCU).

Guatemala

Starting a business

Guatemala made starting a business easier by reducing the minimum capital requirement, reducing the registration fees and streamlining registration procedures.

Guinea

Starting a business

Guinea made starting a business easier by allowing registration with the labor promotion agency at the onestop shop.

✓ Dealing with construction permits

Guinea made dealing with construction permits less expensive and timeconsuming by reducing the cost and the time needed to obtain a building permit.

✓ Registering property

Guinea made property registration easier by reducing the property transfer fee.

✓ Trading across borders

Guinea made importing easier by eliminating pre-shipment inspections for imports.

✓ Enforcing contracts

Guinea made enforcing contracts easier by adopting a law that regulates all aspects of mediation as an alternative dispute resolution mechanism.

Guinea-Bissau

✓ Enforcing contracts

Guinea-Bissau made enforcing contracts easier by adopting a law that regulates all aspects of mediation as an alternative dispute resolution mechanism.

Haiti

✓ Getting credit

Haiti improved access to credit information by launching a new credit registry.

Labor market regulation

Haiti amended its legislation pertaining to the 24-hour weekly rest period, weekly holiday and night work premiums, other work-related distribution of hours, services and minimum working age requirements.

Hong Kong SAR, China

✓ Getting electricity

Hong Kong SAR, China, made the process of getting an electricity connection faster by establishing a specialized task force to undertake the trenching, excavation and reinstatement of the underground cables.

Hungary

Paying taxes

Hungary made paying taxes less costly by decreasing the social tax rate paid by the employer and by reducing the corporate income tax rate to a flat rate.

India

✓ Starting a business

India made starting a business easier by fully integrating multiple application forms into a general incorporation form. India also replaced the value added tax with the GST (Goods and Services Tax) for which the registration process is faster. These reforms apply to both Delhi and Mumbai. At the same time, Mumbai abolished the practice of site inspections for registering companies under the Shops and Establishments Act.

✓ Dealing with construction permits

India streamlined the process of obtaining a building permit and made it faster and less expensive to obtain a construction permit. It also improved building quality control by introducing decennial liability and insurance. This reform applies to both Delhi and Mumbai.

✓ Getting electricity

The Delhi Electricity Regulatory Commission reduced charges for low voltage connections. Getting electricity was also made easier in Delhi through a reduction in the time for the utility to carry out the external connection works.

✓ Getting credit

India strengthened access to credit by amending its insolvency law. Secured creditors are now given absolute priority over other claims within insolvency proceedings. This reform applies to both Delhi and Mumbai.

Paying taxes

India made paying taxes easier by replacing many indirect taxes with a single indirect tax, the GST, for the entire country. India also made paying taxes less costly by reducing the corporate income tax rate and the employees' provident funds scheme rate paid by the employer. This reform applies to both Delhi and Mumbai.

✓ Trading across borders

India reduced the time and cost to export and import through various initiatives, including the implementation of electronic sealing of containers, the upgrading of port infrastructure and allowing electronic submission of supporting documents with digital signatures. This reform applies to both Delhi and Mumbai.

Labor market regulation

India (Mumbai) changed regulations pertaining to weekly holiday work, overtime hours and paid annual leave.

Indonesia

Starting a business

Indonesia made starting a business easier by combining different social security registrations and by reducing notarization fees in both Jakarta and Surabaya. Also, different registrations were combined at the one-stop shop in Surabaya.

✓ Registering property

Indonesia made registering property easier by reducing the time to solve land disputes at the first-instance court and enhanced the transparency of the land registry. This reform applies to both Jakarta and Surabaya.

✓ Getting credit

Indonesia improved access to credit information by distributing data from

retailers and utility companies. This reform applies to both Jakarta and Surabaya.

Iran, Islamic Rep.

Paying taxes

The Islamic Republic of Iran made paying taxes easier by introducing an online system for filing social security contributions, allowing the possibility of filing value added tax refund claims online, amending corporate income tax returns online and making payment of additional tax liability at the bank.

✓ Trading across borders

The Islamic Republic of Iran made exporting and importing easier by enhancing the national trade single window.

Ireland

x Registering property

Ireland made property registration more costly by increasing the stamp duty on a non-residential property transfer.

✓ Getting credit

Ireland improved access to credit information by establishing a new credit registry.

✓ Enforcing contracts

Ireland made enforcing contracts easier by introducing a consolidated law on voluntary mediation.

Israel

✓ Registering property

Israel made registering property easier by reducing the time needed to obtain a municipal tax clearance certificate and by increasing the transparency of the land registry and cadaster.

Labor market regulation

Israel changed regulations pertaining to working hours per week, overtime hours and maternity leave.

Italy

x Paying taxes

Italy made paying taxes more costly by introducing lower exemptions on social security contributions paid by employers for employees hired between January 1, 2016, and December 12, 2016.

Jamaica

✓ Getting credit

Jamaica improved access to credit information by distributing data from utility companies.

Jordan

✓ Getting credit

Jordan improved access to credit information by reporting data on credit payments from a retailer.

✓ Protecting minority investors

Jordan strengthened minority investor protections by extending access to evidence before trial, increasing shareholders' rights and role in major corporate decisions, clarifying ownership and control structures and requiring greater corporate transparency.

Paying taxes

Jordan made paying taxes easier by implementing an online system for filing and payment of general sales tax.

✓ Enforcing contracts

Jordan made enforcing contracts easier by introducing a system that allows users to pay court fees electronically.

Kazakhstan

Starting a business

Kazakhstan made starting a business easier by reducing the time required for value added tax registration.

Trading across borders

Kazakhstan made trading across borders easier by introducing an electronic customs declaration system, ASTANA-1 IS, as well as reducing customs administrative fees.

✓ Enforcing contracts

Kazakhstan made enforcing contracts easier by making judgments rendered at all levels in commercial cases publicly available and publishing performance measurement reports on local commercial courts.

Kenya

✓ Registering property

Kenya made registering property easier by introducing an online system to clear land rent rates.

✓ Getting credit

Kenya strengthened access to credit by introducing a new law on secured transactions that created a unified secured transactions legal framework and establishing a new unified and notice-based collateral registry.

✓ Protecting minority investors

Kenya strengthened minority investor protections by increasing disclosure requirements, regulating the approval of transactions with interested parties and increasing available remedies if said transactions are prejudicial, increasing shareholders' rights and role in major corporate decisions and requiring greater corporate transparency.

✓ Paying taxes

Kenya made paying taxes easier by merging all permits into a single unified business permit and by simplifying the value added tax schedule on its iTax platform.

Resolving insolvency

Kenya made resolving insolvency easier by facilitating the continuation of the debtor's business during insolvency proceedings, providing for equal treatment of creditors in reorganization proceedings and granting creditors greater participation in the insolvency proceedings.

Kosovo

✓ Dealing with construction permits

Kosovo made dealing with construction permits easier by streamlining the inspection system through the use of an in-house engineer.

Paying taxes

Kosovo made paying taxes easier by allowing taxpayers to claim value added tax refund on the standard value added tax return form, by streamlining the value added tax audit process and by eliminating the requirement to report purchases over €500 (\$570).

✓ Trading across borders

Kosovo made exporting easier by streamlining customs clearance at the border.

Kuwait

✓ Starting a business

Kuwait made starting a business easier by eliminating the paid-in minimum capital requirement.

✓ Protecting minority investors

Kuwait strengthened minority investor protections by requiring an independent review of related-party transactions and clarifying ownership and control structures

Kyrgyz Republic

✓ Protecting minority investors

The Kyrgyz Republic strengthened minority investor protections by increasing shareholders' rights and role in major corporate decisions, strengthening the independence of boards of directors and barring subsidiaries from acquiring shares issued by their parent companies.

✓ Trading across borders

The Kyrgyz Republic made trading across borders easier by streamlining exports within the Eurasian Economic Union.

✓ Enforcing contracts

The Kyrgyz Republic made enforcing contracts easier by introducing a pretrial conference as part of the case management techniques in court and adopting a consolidated law on voluntary mediation.

Resolving insolvency

The Kyrgyz Republic made resolving insolvency easier by facilitating the continuation of the debtor's business during insolvency proceedings and granting creditors greater access to information on the debtor's financial situation during the proceedings.

Lao PDR

✓ Trading across borders

Lao PDR made trading across borders faster by streamlining the customs clearance process.

Latvia

x Registering property

Latvia made property transfer less transparent by not publishing statistical data on the number of land disputes for 2017.

Lesotho

✓ Trading across borders

Lesotho made exporting and importing easier by implementing an automated customs data management system, ASYCUDA.

Lithuania

✓ Protecting minority investors

Lithuania strengthened minority investor protections by introducing

greater requirements for the disclosure of the compensation of directors and other high-ranking officers on an individual basis.

✓ Paying taxes

Lithuania made paying taxes easier by merging the filing and payment of two labor contributions and issuing prepopulated value added tax returns.

✓ Trading across borders

Lithuania made exporting easier by enhancing its automated customs data management system.

Labor market regulation

Lithuania changed legislation on working hours, paid annual leave, as well as notice period and severance payments in case of redundancy.

Luxembourg

Labor market regulation

Luxembourg increased post-natal maternity leave, amended statutory provisions for leave for personal reasons and family leave, introduced state cofinancing of professional training and amended pre-retirement rules.

Macedonia, FYR

Dealing with construction permits

FYR Macedonia made the construction permitting process less costly by reducing the land development fees.

Madagascar

Dealing with construction permits

Madagascar strengthened construction quality control by appointing an independent architect in the commission tasked with reviewing building permit applications and reduced the cost to obtain a building permit.

✓ Getting credit

Madagascar improved access to credit information through the introduction of a new law governing the

establishment, licensing and functioning of credit bureaus.

✓ Enforcing contracts

Madagascar made enforcing contracts easier by introducing an automated system that randomly assigns cases to judges and that allows judges to manage cases electronically.

Malawi

✓ Registering property

Malawi made property transfer faster by decentralizing the consent to transfer property to local government authorities.

✓ Enforcing contracts

Malawi made enforcing contracts easier by adopting new civil procedure rules regulating time standards for key court events.

Malaysia

✓ Starting a business

Malaysia made starting a business easier by introducing an online registration system for the goods and service tax.

✓ Dealing with construction permits

Malaysia streamlined the process of obtaining a building permit and made it faster to obtain construction permits.

✓ Getting electricity

Malaysia made getting electricity easier by eliminating the site visit for new commercial electricity connections.

Registering property

Malaysia made property transfer simpler by implementing an online single window platform to carry out property searches.

✓ Trading across borders

Malaysia made trading across borders easier by introducing electronic forms and by enhancing its risk-based inspection system. Malaysia also made importing and exporting easier by improving infrastructure and the port operation system at Port Klang.

✓ Resolving insolvency

Malaysia made resolving insolvency easier by introducing the reorganization procedure.

Labor market regulation

Malaysia changed regulations pertaining to unemployment protection.

Mali

✓ Enforcing contracts

Mali made enforcing contracts easier by adopting a law that regulates all aspects of mediation as an alternative dispute resolution mechanism.

Labor market regulation

Mali introduced language guaranteeing equal remuneration for work of equal value in the legislation.

Malta

✓ Dealing with construction permits

Malta made dealing with construction permits easier by streamlining the process of obtaining a building permit. On the other hand, Malta increased the time to issue a building permit.

Marshall Islands

x Paying taxes

The Marshall Islands made paying taxes more costly by raising the retirement fund rate paid by employers.

Mauritania

✓ Starting a business

Mauritania made starting a business less costly by eliminating the company deed registration fees.

✓ Dealing with construction permits

Mauritania increased the transparency of dealing with construction permits

by publishing regulations related to construction online free of charge.

✓ Getting credit

Mauritania improved its credit information system by guaranteeing by law borrowers' right to inspect their personal data.

Mauritius

✓ Starting a business

Mauritius made starting a business easier by linking the database of the business registry with the database of the social security office. Mauritius also eliminated the requirement for married women to provide a marriage certificate when applying for a national identity card.

Registering property

Mauritius made registering property easier by increasing the transparency of the land administration system.

✓ Protecting minority investors

Mauritius strengthened minority investor protections by clarifying ownership and control structures and requiring greater corporate transparency.

Paying taxes

Mauritius made paying taxes easier by introducing an expedited processing system for value added tax refunds and by upgrading its online platform to allow for the online submission of invoices and amended corporate income tax returns.

✓ Trading across borders

Mauritius made exporting easier by introducing a risk-based management system.

Mexico

x Dealing with construction permits

Mexico (Mexico City) made dealing with construction permits more expensive by amending the tax code.

Moldova

Starting a business

Moldova made starting a business easier by removing the requirement to file separately for registration with the national statistics bureau.

Mongolia

✓ Enforcing contracts

Mongolia made enforcing contracts easier by reducing the fees that are advanced by the plaintiff to enforce a judgment.

Morocco

✓ Starting a business

Morocco made starting a business less costly by abolishing the deed registration fee and stamp duties.

✓ Registering property

Morocco made registering property easier by increasing the transparency of the land registry and cadaster and by streamlining administrative procedures.

✓ Trading across borders

Morocco made exporting and importing easier by implementing a paperless customs clearance system and improving infrastructure at the port of Tangier.

✓ Resolving insolvency

Morocco made resolving insolvency easier by facilitating the commencement of proceedings, encouraging the continuation of the debtor's business during insolvency proceedings and by making insolvency proceedings more accessible for creditors and granting them greater participation in the proceedings.

Mozambique

x Starting a business

Mozambique made starting a business more expensive by increasing the cost to publish the company's deed. At the same time, Mozambique made starting a business less costly by replacing the business license with a notification of activity for some sectors.

✓ Getting electricity

Mozambique improved the monitoring and regulation of power outages by beginning to record data for the annual system average interruption duration index (SAIDI) and system average interruption frequency index (SAIFI). Mozambique also made getting electricity faster by imposing new deadlines for connection procedures and streamlining processes.

✓ Paying taxes

Mozambique made paying taxes easier by reducing the mandatory carry-forward period before taxpayers can request a value added tax cash refund to four months (from 12 months previously).

✓ Trading across borders

Mozambique made trading across borders easier by streamlining the submission of documents for imports, improving infrastructure at the Ressano Garcia border crossing and simplifying export documentary compliance.

Labor market regulation

Mozambique introduced a new social security regulation.

Myanmar

Starting a business

Myanmar made starting a business less expensive by reducing the registration fee.

Getting electricity

Myanmar improved the monitoring and regulation of power outages by beginning to record data for the annual system average interruption duration index (SAIDI) and system average interruption frequency index (SAIFI). Myanmar also made getting electricity

more transparent by publishing electricity tariffs online.

Namibia

✓ Enforcing contracts

Namibia made enforcing contracts easier by making performance measurement reports publicly available to show the court's performance and the progress of cases through the court.

Nepal

x Paying taxes

Nepal made paying taxes more difficult by introducing a new labor contribution (gratuity contribution), medical insurance and accident insurance paid by the employer.

Labor market regulation

Nepal changed regulations pertaining to fixed-term contracts, probationary periods, working hours, paid maternity and sick leave, night work for women, third-party approval in case of redundancy and unemployment protection.

New Zealand

✓ Starting a business

New Zealand made starting a business less expensive by reducing the fees for name search and company incorporation.

Nicaragua

✓ Getting credit

Nicaragua strengthened access to credit by establishing a unified collateral registry.

Niger

✓ Dealing with construction permits

Niger made dealing with construction permits less costly by reducing the fees associated with obtaining a building permit.

✓ Getting electricity

Niger made the process of getting an electricity connection faster by increasing the stock of material the utility carries and by allowing the internal wiring certificate of conformity to be obtained at the same time as the external connection works.

✓ Registering property

Niger made registering property faster by decreasing the time needed to transfer and register property.

Enforcing contracts

Niger made enforcing contracts easier by introducing a simplified procedure for small claims, rules limiting adjournments and mediation as an alternative dispute resolution mechanism.

Nigeria

✓ Starting a business

Nigeria made starting a business easier by reducing the time needed to register a company at the corporate affairs commission and introducing an online platform to pay stamp duty. This reform applies to both Kano and Lagos.

✓ Getting electricity

Nigeria made getting electricity easier by requiring that the distribution companies obtain the right of way on behalf of the customers and by turning on the electricity once the meter is installed. This reform applies to both Kano and Lagos.

x Registering property

Nigeria (Kano) made property registration less transparent by no longer publishing online the fee schedule and the list of documents necessary to register a property.

✓ Trading across borders

Nigeria reduced the time needed to export and import by implementing joint inspections, the NICIS2 electronic system and around-the-clock operations at Apapa Port. This reform applies to both Kano and Lagos.

✓ Enforcing contracts

Nigeria (Lagos) made enforcing contracts easier by issuing new rules of civil procedure for small claims courts which limit adjournments to unforeseen and exceptional circumstances.

Norway

Labor market regulation

Norway amended its legislation to allow for night work until 11:00 PM if an employer and employee enter into a written agreement.

Oman

x Paying taxes

Oman made paying taxes more costly by increasing the corporate income tax rate and by eliminating the tax exemption on the first 30,000 Omani rials (\$78,000) of taxable profits.

Pakistan

✓ Starting a business

Pakistan made starting a business easier by enhancing the online onestop registration system, replacing several forms for incorporation with a single application and establishing information exchange between the registry and the tax authority. This change applies to both Karachi and Lahore.

✓ Registering property

Pakistan (Lahore) made registering property easier by streamlining and automating administrative procedures and by increasing the transparency of its land administration system. Pakistan (Karachi) made registering property easier by increasing the transparency of the land registry.

Resolving insolvency

Pakistan made resolving insolvency easier by introducing the reorganization

procedure and improving the continuation of the debtor's business during insolvency proceedings. This change applies to both Karachi and Lahore.

Panama

✓ Paying taxes

Panama made paying taxes easier by establishing an online system for filing and payment of corporate income tax, value added tax and real estate tax.

Papua New Guinea

✓ Getting electricity

Papua New Guinea improved the reliability of the electricity supply in Port Moresby by increasing power generation capacity.

✓ Registering property

Papua New Guinea made registering property easier by increasing the transparency of the land administration system.

✓ Protecting minority investors

Papua New Guinea strengthened minority investor protections by introducing greater requirements for the disclosure of direct and indirect beneficial ownership stakes in publicly-listed companies.

x Paying taxes

Papua New Guinea made paying taxes more difficult by mandating bi-weekly reporting and payment of contributions paid by the employer to the superannuation fund.

Paraguay

✓ Getting electricity

Paraguay increased the reliability of power supply by rolling out a Supervisory Control and Data Acquisition (SCADA) automatic energy management system for the monitoring of outages.

✓ Trading across borders

Paraguay reduced the time needed to import by introducing an electronic signature for import customs clearance.

Peru

Starting a business

Peru made starting a business faster by reducing the time required to obtain the municipal license and building safety technical inspection from the district council.

✓ Dealing with construction permits

Peru strengthened construction quality control by imposing stricter qualification requirements for professionals in charge of technical inspections.

Philippines

Starting a business

The Philippines made starting a business easier by simplifying tax registration and business licensing processes. At the same time, the Philippines increased tax registration costs.

✓ Dealing with construction permits

The Philippines improved risk management practices in the construction sector, with latent defect liability insurance now commonly obtained by industry players.

✓ Protecting minority investors

The Philippines strengthened minority investor protections by increasing shareholders' rights and role in major corporate decisions and clarifying ownership and control structures.

x Trading across borders

The Philippines made trading across borders more difficult by increasing the number of inspections for importing, thereby increasing the average time for border compliance.

Poland

x Paying taxes

Poland made paying taxes more complicated by requiring the monthly reporting of value added tax returns, extending the list of goods and services subject to a reverse charge mechanism and introducing new reporting obligations for SAF-T files.

✓ Enforcing contracts

Poland made enforcing contracts easier by introducing an automated system to assign cases to judges randomly.

Portugal

x Registering property

Portugal made registering property more burdensome by reducing the number of officials that can register property transfers.

Puerto Rico (U.S.)

✓ Enforcing contracts

Puerto Rico (territory of the United States) made enforcing contracts easier by introducing a web-based platform that offers lawyers a single access point for electronic filing of the initial complaint and for electronic payment of court fees. The system also allows lawyers and judges to manage case files throughout the litigation process.

Qatar

✓ Starting a business

Qatar made starting a business easier by removing the requirement to open a bank account to deposit the minimum capital.

✓ Getting credit

Qatar improved access to credit information by guaranteeing borrowers the legal right to inspect their credit data from the credit registry.

Romania

x Starting a business

Romania made starting a business more cumbersome by introducing fiscal risk assessment criteria for value added tax applications, thereby increasing the time required to register as a value added tax payer.

Russian Federation

✓ Dealing with construction permits

Russia made the process of obtaining a building permit faster by reducing the time needed to obtain construction and occupancy permits. Russia also increased quality control during construction by introducing risk-based inspections. This reform applies to both Moscow and St. Petersburg.

✓ Getting electricity

Russia made getting electricity faster by imposing new deadlines for connection procedures and by upgrading the utility's single window as well as its internal processes. Getting electricity was also made cheaper by reducing the costs to obtain a connection to the electric network. This reform applies to both Moscow and St. Petersburg.

Paying taxes

Russia made paying taxes less costly by allowing a higher tax depreciation rate for fixed assets. This reform applies to both Moscow and St. Petersburg.

✓ Trading across borders

Russia made trading across borders easier by prioritizing online customs clearance and introducing shortened time limits for its automated completion. This reform applies to both Moscow and St. Petersburg.

Rwanda

Starting a business

Rwanda made starting a business less costly by replacing electronic billing machines with free software for value added tax invoices.

✓ Getting electricity

Rwanda improved the monitoring and regulation of power outages by beginning to record data for the annual system average interruption duration index (SAIDI) and system average interruption frequency index (SAIFI). Rwanda also made getting electricity more time and cost efficient by having the utility supply all connection material.

✓ Registering property

Rwanda made registering property easier by improving the land dispute resolution mechanisms of the land administration system.

✓ Getting credit

Rwanda strengthened access to credit by enacting a new insolvency law. An automatic stay is now imposed on secured creditors for a period of six months and the law provides for relief from such stay when the assets are perishable or are not needed for the reorganization of the company.

✓ Trading across borders

Rwanda reduced the time required to export and import by implementing the Single Customs Territory, risk-based inspections and online certificates

✓ Enforcing contracts

Rwanda made enforcing contracts easier by issuing new rules of civil procedure which limit adjournments to unforeseen and exceptional circumstances.

Resolving insolvency

Rwanda made resolving insolvency easier by making insolvency proceedings more accessible for creditors and granting them greater participation in the proceedings. Rwanda also made resolving insolvency more difficult by hindering the continuation of the debtor's business during insolvency proceedings.

San Marino

x Registering property

San Marino made registering property more expensive by increasing the property transfer tax.

✓ Getting credit

San Marino improved access to credit information by launching a new credit registry.

São Tomé and Príncipe

✓ Enforcing contracts

São Tomé and Príncipe made enforcing contracts easier by adopting a new code of procedural costs that simplified and reduced court fees.

Saudi Arabia

✓ Getting electricity

Saudi Arabia improved the reliability of electricity supply by imposing a new compensation scheme to incentivize the utility to improve service reliability.

✓ Protecting minority investors

Saudi Arabia strengthened minority investor protections by providing clear rules for the liability of directors and increasing the role of shareholders in major decisions.

✓ Trading across borders

Saudi Arabia made exporting and importing easier by launching a new electronic single window and extending the hours of operation of customs at the Jeddah port.

✓ Enforcing contracts

Saudi Arabia made enforcing contracts easier by introducing an e-system that allows plaintiffs to file the initial complaint electronically and amending the civil procedure rules to introduce time standards for key court events.

Senegal

✓ Registering property

Senegal made registering property easier by decreasing the time needed to transfer and register property.

✓ Enforcing contracts

Senegal made enforcing contracts easier by adopting a law that regulates all aspects of mediation as an alternative dispute resolution mechanism.

Serbia

✓ Dealing with construction permits

Serbia made dealing with construction permits faster by introducing an electronic application system.

Singapore

Starting a business

Singapore made starting a business easier by abolishing the corporate seals.

✓ Enforcing contracts

Singapore made enforcing contracts easier by introducing a consolidated law on voluntary mediation.

Slovak Republic

✓ Enforcing contracts

The Slovak Republic made enforcing contracts easier by implementing electronic service of process.

Slovenia

x Starting a business

Slovenia made starting a business more complicated by requiring companies to report their beneficial ownership separately from business incorporation.

✓ Enforcing contracts

Slovenia made enforcing contracts easier by introducing a pre-trial conference as part of the case management techniques used in court.

South Africa

✓ Starting a business

South Africa made starting a business easier by reducing the time for online business registration.

✓ Getting electricity

South Africa improved the monitoring and regulation of power outages by beginning to record data for the annual system average interruption duration index (SAIDI) and system average interruption frequency index (SAIFI).

South Sudan

Labor market regulation

South Sudan introduced a new Labor Act which modified the rules on working hours, leave benefits and severance payments.

Sri Lanka

✓ Dealing with construction permits

Sri Lanka made dealing with construction permits easier by launching a single window, increasing transparency by providing online access to building regulations and reducing the processing times to issue several building certificates.

✓ Registering property

Sri Lanka made property registration easier by implementing a single window to streamline the process of delivering several certificates and increased transparency by providing online access to cadastral information.

Paying taxes

Sri Lanka made paying taxes easier by introducing online systems for filing corporate income tax, value added tax and employee trust fund contributions.

✓ Enforcing contracts

Sri Lanka made enforcing contracts easier by introducing a pre-trial conference as part of the case management techniques used in court.

Sudan

✓ Starting a business

Sudan made starting a business easier by removing the requirement to have a site inspection to obtain the certificate of incorporation.

✓ Getting credit

Sudan strengthened access to credit by amending its companies act. An automatic stay is now imposed on secured creditors for a period of 30 days and the law provides for relief from such stay when the assets are perishable or are not needed for the reorganization of the company. Secured creditors are now given absolute priority over other claims, such as labor and tax, within bankruptcy proceedings.

✓ Protecting minority investors

Sudan strengthened minority investor protections by easing access to evidence in shareholder litigation and increasing rights and role of shareholders in private companies.

✓ Enforcing contracts

Sudan made enforcing contracts easier by recognizing voluntary conciliation and mediation as ways of resolving commercial disputes.

✓ Resolving insolvency

Sudan made resolving insolvency easier by facilitating the continuation of the debtor's business during insolvency proceedings, providing for the rejection of undervalued transactions and overly burdensome contracts and granting creditors greater participation in the proceedings.

Taiwan, China

✓ Dealing with construction permits

Taiwan, China, made dealing with construction permits less time-consuming by improving the efficiency of its single window counter in the Taipei City Construction Management Office.

✓ Protecting minority investors

Taiwan, China, strengthened minority investor protections by enhancing ownership and control structures in listed companies.

Tajikistan

✓ Trading across borders

Tajikistan made trading across borders easier by streamlining customs clearance with Uzbekistan through the Simplified Customs Corridor agreement.

Tanzania

✓ Starting a business

Tanzania made starting a business easier by launching online company registrations.

Thailand

✓ Starting a business

Thailand made starting a business less costly by introducing fixed registration fees.

✓ Getting electricity

Thailand made getting electricity easier by streamlining the number of procedures needed to obtain a new connection. Thailand also increased the transparency of electricity tariff changes.

Paying taxes

Thailand made paying taxes easier by enhancing its online platform for calculating and filing corporate income tax.

✓ Trading across borders

Thailand made trading across borders faster by introducing the E-Matching system for electronic cargo control, thereby reducing the time for border compliance.

Timor-Leste

Starting a business

Timor-Leste made starting a business less costly by reducing the paid-in minimum capital requirement.

Togo

Starting a business

Togo made starting a business easier by reducing the minimum capital requirement, introducing an online platform for company name search, reducing the registration fees and allowing entrepreneurs to pay the fees directly at the one-stop shop.

✓ Dealing with construction permits

Togo made dealing with construction permits safer by implementing decennial liability and insurance and strengthening quality control before construction. Togo also reduced the cost to obtain a building permit.

✓ Getting electricity

Togo improved the monitoring and regulation of power outages by beginning to record data for the annual system average interruption duration index (SAIDI) and system average interruption frequency index (SAIFI). Togo also made getting electricity less costly by reducing the amount billed by the utility for the external works as well as the security deposit for a new connection.

✓ Registering property

Togo reduced the time needed to transfer property by scanning the majority of land titles in Lomé and by creating an office exclusively dedicated to property transfers. Togo also reduced the property transfer tax and increased transparency by making information on cadastral plans and land title ownership freely accessible to all citizens.

Paying taxes

Togo made paying taxes easier by introducing an online platform for filing corporate income tax and value-added tax. Togo also made paying taxes less costly by lowering the corporate income tax rate.

✓ Enforcing contracts

Togo made enforcing contracts easier by adopting a law that regulates all aspects of mediation as an alternative dispute resolution mechanism.

Trinidad and Tobago

x Paying taxes

Trinidad and Tobago made paying taxes more costly by increasing the corporate income tax rate.

Tunisia

Starting a business

Tunisia made starting a business easier by combining different registrations at the one-stop shop.

✓ Registering property

Tunisia made registering property easier by increasing the transparency of the cadaster.

Protecting minority investors

Tunisia strengthened minority investor protections by improving disclosure requirements of related-party transactions to the public and by requiring disclosure of directorships and primary employment.

✓ Paying taxes

Tunisia made paying taxes easier by not extending the exceptional corporate income tax contribution introduced in 2016.

Turkey

✓ Starting a business

Turkey made starting a business easier by removing the paid-in minimum capital requirement and by eliminating the notarization of company documents and legal books.

✓ Dealing with construction permits

Turkey increased the transparency of its building regulations by publishing online all pre-application requirements needed to obtain a construction permit. Turkey also strengthened construction quality control by imposing stricter qualification requirements for professionals in charge of approving architectural plans.

x Registering property

Turkey made registering property more expensive by increasing the costs of transferring property.

✓ Getting credit

Turkey strengthened access to credit by extending the security interest to products, proceeds and replacements of the original collateral; secured creditors are now given absolute priority over other claims, such as labor and tax, both outside and within bankruptcy proceedings. Turkey also improved access to credit information by reporting data on arrears from telecommunications companies.

✓ Paying taxes

Turkey made paying taxes easier by improving the online portal for filing and payment of taxes.

Trading across borders

Turkey reduced the time and cost to export and import through various initiatives, including expanding the functionalities of the national trade single window, enhancing the risk management system and lowering customs brokers' fees.

✓ Enforcing contracts

Turkey made enforcing contracts easier by publishing judgments rendered at all levels in commercial cases and by introducing financial incentives for mediation.

✓ Resolving insolvency

Turkey made resolving insolvency easier by introducing the possibility to obtain post-commencement credit, improving voting arrangements in reorganization and granting creditors greater participation in the proceedings.

Uganda

✓ Trading across borders

Uganda reduced the time needed to export and import by further implementing the Single Customs Territory, as well as by developing the Uganda Electronic Single Window and the Centralized Document Processing Centre.

Ukraine

x Dealing with construction permits

Ukraine made construction permitting more costly by increasing the contribution fee to the city social and engineering-transport infrastructure. On the other hand, Ukraine made dealing with construction permits easier by eliminating a requirement that investors obtain clearance from the State Service of Ukraine for Emergency Situations.

Protecting minority investors

Ukraine strengthened minority investor protections by increasing the requirements for the disclosure in annual reports of related-party transactions.

✓ Trading across borders

Ukraine made trading across borders easier by eliminating the verification requirement on auto parts from the State Service of Export Control.

✓ Enforcing contracts

Ukraine made enforcing contracts easier by introducing a simplified procedure for small claims and pretrial conferences as part of the case management techniques used in all commercial courts.

United Arab Emirates

✓ Starting a business

The United Arab Emirates made starting a business easier by improving online registration.

✓ Getting electricity

The United Arab Emirates made getting electricity easier by eliminating all costs for commercial and industrial connections of up to 150 kilo-Volt-Amperes (kVA).

Registering property

The United Arab Emirates made registering property easier by increasing the transparency of the land administration system.

✓ Getting credit

The United Arab Emirates strengthened access to credit by introducing the possibility of granting a nonpossessory security right in a single category of movable assets without requiring a specific description of the collateral, by allowing out-of-court enforcement of the security interest and by establishing a unified and modern collateral registry.

United Kingdom

✓ Getting electricity

The United Kingdom made getting electricity faster by implementing several initiatives to expedite the external connection works performed by sub-contractors.

United States

Labor market regulation

The United States (New York City) changed regulations pertaining to parental leave.

Uruguay

✓ Dealing with construction permits

Uruguay improved the quality of its building regulations by creating an online portal providing information on the requirements and fees to obtain a building permit.

Uzbekistan

✓ Protecting minority investors

Uzbekistan strengthened minority investor protections by clarifying the ownership and control structures of listed companies.

✓ Paying taxes

Uzbekistan made paying taxes less costly by introducing new classification criteria for enterprises. The new classification allows small enterprises to pay a single social contribution at a fixed rate, but not less than 65% of the minimum wage for each employee.

✓ Trading across borders

Uzbekistan made trading across borders faster by introducing an electronic application and payment system for several export certificates, reducing the time for export documentary compliance.

Vietnam

Starting a business

Vietnam made starting a business easier by publishing the notice of incorporation online and by reducing the cost of business registration.

✓ Paying taxes

Vietnam made paying taxes easier by no longer requiring hard copy submission of the value added tax return and allowing joint payment of the business license tax and value added tax. Vietnam also made paying taxes less costly by reducing the employer's contribution to the labor fund.

✓ Enforcing contracts

Vietnam made enforcing contracts easier by making judgments rendered at all levels in commercial cases available to the public online.

West Bank and Gaza

✓ Registering property

West Bank and Gaza made property registration easier by removing the mandatory requirement to obtain a security check when issuing a purchase permit and publishing official statistics on property transactions at the land registry.

Zambia

✓ Enforcing contracts

Zambia made enforcing contracts easier by making judgments rendered in commercial matters at the appellate and supreme court levels available to the general public online.

Zimbabwe

✓ Starting a business

Zimbabwe made starting a business easier by reducing the time needed to obtain a business license.

✓ Dealing with construction permits

Zimbabwe made dealing with construction permits faster by issuing building permits through a one-stop shop.

✓ Getting credit

Zimbabwe improved access to credit information by increasing the coverage of the credit registry and providing consumer and commercial credit scores to banks and financial institutions.

✓ Enforcing contracts

Zimbabwe made enforcing contracts easier by making judgments rendered at the appellate and supreme court level in commercial cases available to the general public online.

DOING BUSINESS 2019



Country Tables

✓ Reform making it easier to do business

✗ Change making it more difficult to do business

AFGHANISTAN		South Asia		GNI per capita (US\$)	570
Ease of doing business rank (1–190)	167	Ease of doing business score (0–100)	47.77	Population	35,530,081
Starting a business (rank)	49	✓ Getting credit (rank)	99	Trading across borders (rank)	177
Score for starting a business (0–100)	92.04	Score for getting credit (0–100)	50.00	Score for trading across borders (0-100)	30.63
Procedures (number)	4.5	Strength of legal rights index (0-12)	10	Time to export	
Time (days)	8.5	Depth of credit information index (0–8)	0	Documentary compliance (hours)	228
Cost (% of income per capita)	6.4	Credit bureau coverage (% of adults)	0.0	Border compliance (hours)	48
Minimum capital (% of income per capita)	0.0	Credit registry coverage (% of adults)	1.3	Cost to export	-10
William Capital (70 of income per capita)	0.0	Credit registry coverage (70 or addits)	1.5	Documentary compliance (US\$)	344
Dealing with construction permits (rank)	184	✓ Protecting minority investors (rank)	26	Border compliance (US\$)	453
Score for dealing with construction permits (0–100)	34.54	Score for protecting minority investors (0–100)	71.67	Time to import	
Procedures (number)	13	Extent of disclosure index (0–10)	8	Documentary compliance (hours)	324
Time (days)	199	Extent of director liability index (0–10)	1	Border compliance (hours)	96
Cost (% of warehouse value)	73.0	Ease of shareholder suits index (0–10)	9	Cost to import	30
Building quality control index (0–15)	3.0	Extent of shareholder rights index (0–10)	9	Documentary compliance (US\$)	900
building quality control index (0 13)	5.0	Extent of shareholder rights index (0 -10)	9	Border compliance (US\$)	750
Getting electricity (rank)	168	Extent of comporate transparency index (0–10)	7	Border compliance (03\$)	/ 50
		extent of corporate transparency index (0–10)	/	F-f	101
Score for getting electricity (0–100)	44.51	1 D 1 (1)	477	Enforcing contracts (rank)	181
Procedures (number)	6	✓ Paying taxes (rank)	177	Score for enforcing contracts (0–100)	31.76
Time (days)	114	Score for paying taxes (0–100)	43.27	Time (days)	1,642
Cost (% of income per capita)	2,448.3	Payments (number per year)	19	Cost (% of claim value)	29.0
Reliability of supply and transparency of tariffs index (0-8)	0	Time (hours per year)	270	Quality of judicial processes index (0–18)	5.0
		Total tax and contribution rate (% of profit)	71.4		
Registering property (rank)	186	Postfiling index (0–100)	4.46	✓ Resolving insolvency (rank)	74
Score for registering property (0–100)	27.50			Score for resolving insolvency (0–100)	51.78
Procedures (number)	9			Time (years)	2.0
	250			Cost (% of estate)	25.0
Time (days)					26.5
	5.0			Recovery rate (cents on the dollar)	
Cost (% of property value) Quality of land administration index (0–30)	3.0			Strength of insolvency framework index (0–16)	12.0
Quality of land administration index (0–30) ALBANIA	3.0	Europe & Central Asia		Strength of insolvency framework index (0–16) GNI per capita (US\$)	12.0 4,320
Quality of land administration index (0–30)		Europe & Central Asia Ease of doing business score (0–100)	69.51	Strength of insolvency framework index (0–16)	12.0
Quality of land administration index (0–30) ALBANIA	3.0		69.51	Strength of insolvency framework index (0–16) GNI per capita (US\$)	12.0 4,320
Quality of land administration index (0–30) ALBANIA Ease of doing business rank (1–190) Starting a business (rank)	3.0 63	Ease of doing business score (0–100) Getting credit (rank)		Strength of insolvency framework index (0–16) GNI per capita (USS) Population Trading across borders (rank)	4,320 2,873,457
Quality of land administration index (0–30) ALBANIA Ease of doing business rank (1–190) Starting a business (rank) Score for starting a business (0–100)	3.0 63 50 91.58	Ease of doing business score (0–100) Getting credit (rank) Score for getting credit (0–100)	44	Strength of insolvency framework index (0–16) GNI per capita (US\$) Population Trading across borders (rank) Score for trading across borders (0–100)	4,320 2,873,457
Quality of land administration index (0–30) ALBANIA Ease of doing business rank (1–190) Starting a business (rank) Score for starting a business (0–100) Procedures (number)	3.0 63 50 91.58 5	Ease of doing business score (0–100) Getting credit (rank) Score for getting credit (0–100) Strength of legal rights index (0–12)	70.00 8	Strength of insolvency framework index (0–16) GNI per capita (US\$) Population Trading across borders (rank) Score for trading across borders (0–100) Time to export	4,320 2,873,457 24 96.29
Quality of land administration index (0–30) ALBANIA Ease of doing business rank (1–190) Starting a business (rank) Score for starting a business (0–100) Procedures (number) Time (days)	50 91.58 5	Ease of doing business score (0–100) Getting credit (rank) Score for getting credit (0–100) Strength of legal rights index (0–12) Depth of credit information index (0–8)	70.00 8 6	Strength of insolvency framework index (0–16) GNI per capita (USS) Population Trading across borders (rank) Score for trading across borders (0–100) Time to export Documentary compliance (hours)	12.0 4,320 2,873,457 24 96.29
Quality of land administration index (0–30) ALBANIA Ease of doing business rank (1–190) Starting a business (rank) Score for starting a business (0–100) Procedures (number) Time (days) Cost (% of income per capita)	50 91.58 5 5 11.3	Ease of doing business score (0–100) Getting credit (rank) Score for getting credit (0–100) Strength of legal rights index (0–12) Depth of credit information index (0–8) Credit bureau coverage (% of adults)	70.00 8 6 0.0	Strength of insolvency framework index (0–16) GNI per capita (US\$) Population Trading across borders (rank) Score for trading across borders (0–100) Time to export Documentary compliance (hours) Border compliance (hours)	12.0 4,320 2,873,457 24 96.29
Quality of land administration index (0–30) ALBANIA Ease of doing business rank (1–190) Starting a business (rank) Score for starting a business (0–100) Procedures (number) Time (days) Cost (% of income per capita)	50 91.58 5	Ease of doing business score (0–100) Getting credit (rank) Score for getting credit (0–100) Strength of legal rights index (0–12) Depth of credit information index (0–8)	70.00 8 6	Strength of insolvency framework index (0–16) GNI per capita (US\$) Population Trading across borders (rank) Score for trading across borders (0–100) Time to export Documentary compliance (hours) Border compliance (hours) Cost to export	12.0 4,320 2,873,457 24 96.29
Quality of land administration index (0–30) ALBANIA Ease of doing business rank (1–190) Starting a business (rank) Score for starting a business (0–100) Procedures (number) Time (days) Cost (% of income per capita) Minimum capital (% of income per capita)	3.0 63 50 91.58 5 5 11.3 0.0	Ease of doing business score (0–100) Getting credit (rank) Score for getting credit (0–100) Strength of legal rights index (0–12) Depth of credit information index (0–8) Credit bureau coverage (% of adults) Credit registry coverage (% of adults)	70.00 8 6 0.0 57.4	Strength of insolvency framework index (0–16) GNI per capita (US\$) Population Trading across borders (rank) Score for trading across borders (0–100) Time to export Documentary compliance (hours) Border compliance (hours) Cost to export Documentary compliance (US\$)	12.0 4,320 2,873,457 24 96.29 6
Quality of land administration index (0–30) ALBANIA Ease of doing business rank (1–190) Starting a business (rank) Score for starting a business (0–100) Procedures (number) Time (days) Cost (% of income per capita) Minimum capital (% of income per capita) Dealing with construction permits (rank)	3.0 63 50 91.58 5 5 11.3 0.0	Ease of doing business score (0–100) Getting credit (rank) Score for getting credit (0–100) Strength of legal rights index (0–12) Depth of credit information index (0–8) Credit bureau coverage (% of adults) Credit registry coverage (% of adults) Protecting minority investors (rank)	44 70.00 8 6 0.0 57.4	Strength of insolvency framework index (0–16) GNI per capita (US\$) Population Trading across borders (rank) Score for trading across borders (0–100) Time to export Documentary compliance (hours) Border compliance (hours) Cost to export Documentary compliance (US\$) Border compliance (US\$)	12.0 4,320 2,873,457 24 96.29
Quality of land administration index (0–30) ALBANIA Ease of doing business rank (1–190) Starting a business (rank) Score for starting a business (0–100) Procedures (number) Time (days) Cost (% of income per capita) Minimum capital (% of income per capita) Dealing with construction permits (rank) Score for dealing with construction permits (0–100)	3.0 63 50 91.58 5 5 11.3 0.0 151 57.01	Ease of doing business score (0–100) Getting credit (rank) Score for getting credit (0–100) Strength of legal rights index (0–12) Depth of credit information index (0–8) Credit bureau coverage (% of adults) Credit registry coverage (% of adults) Protecting minority investors (rank) Score for protecting minority investors (0–100)	44 70.00 8 6 0.0 57.4 26 71.67	Strength of insolvency framework index (0–16) GNI per capita (US\$) Population Trading across borders (rank) Score for trading across borders (0–100) Time to export Documentary compliance (hours) Border compliance (hours) Cost to export Documentary compliance (US\$) Border compliance (US\$) Time to import	12.6 4,320 2,873,457 24 96.29 6 5
Quality of land administration index (0–30) ALBANIA Ease of doing business rank (1–190) Starting a business (rank) Score for starting a business (0–100) Procedures (number) Time (days) Oast (% of income per capita) Minimum capital (% of income per capita) Dealing with construction permits (rank) Score for dealing with construction permits (0–100) Procedures (number)	3.0 63 50 91.58 5 5 11.3 0.0 151 57.01 18	Ease of doing business score (0–100) Getting credit (rank) Score for getting credit (0–100) Strength of legal rights index (0–12) Depth of credit information index (0–8) Credit bureau coverage (% of adults) Credit registry coverage (% of adults) Protecting minority investors (rank) Score for protecting minority investors (0–100) Extent of disclosure index (0–10)	70.00 8 6 0.0 57.4 26 71.67 9	Strength of insolvency framework index (0–16) GNI per capita (US\$) Population Trading across borders (rank) Score for trading across borders (0–100) Time to export Documentary compliance (hours) Border compliance (hours) Cost to export Documentary compliance (US\$) Border compliance (US\$) Time to import Documentary compliance (hours)	12.6 4,320 2,873,457 24 96.25 6 5 10 55
Quality of land administration index (0–30) ALBANIA Ease of doing business rank (1–190) Starting a business (rank) Score for starting a business (0–100) Procedures (number) Time (days) Cost (% of income per capita) Minimum capital (% of income per capita) Dealing with construction permits (rank) Score for dealing with construction permits (0–100) Procedures (number) Time (days)	3.0 63 50 91.58 5 5 11.3 0.0 151 57.01 18 299	Ease of doing business score (0–100) Getting credit (rank) Score for getting credit (0–100) Strength of legal rights index (0–12) Depth of credit information index (0–8) Credit bureau coverage (% of adults) Credit registry coverage (% of adults) Protecting minority investors (rank) Score for protecting minority investors (0–100) Extent of disclosure index (0–10) Extent of director liability index (0–10)	70.00 8 6 0.0 57.4 26 71.67 9	Strength of insolvency framework index (0–16) GNI per capita (US\$) Population Trading across borders (rank) Score for trading across borders (0–100) Time to export Documentary compliance (hours) Border compliance (hours) Cost to export Documentary compliance (US\$) Border compliance (US\$) Time to import Documentary compliance (hours) Border compliance (hours)	12.0 4,320 2,873,457 24 96.29
Quality of land administration index (0–30) ALBANIA Ease of doing business rank (1–190) Starting a business (rank) Score for starting a business (0–100) Procedures (number) Time (days) Cost (% of income per capita) Minimum capital (% of income per capita) Dealing with construction permits (rank) Score for dealing with construction permits (0–100) Procedures (number) Time (days)	3.0 63 50 91.58 5 5 11.3 0.0 151 57.01 18	Ease of doing business score (0–100) Getting credit (rank) Score for getting credit (0–100) Strength of legal rights index (0–12) Depth of credit information index (0–8) Credit bureau coverage (% of adults) Credit registry coverage (% of adults) Protecting minority investors (rank) Score for protecting minority investors (0–100) Extent of disclosure index (0–10)	70.00 8 6 0.0 57.4 26 71.67 9 7	Strength of insolvency framework index (0–16) GNI per capita (US\$) Population Trading across borders (rank) Score for trading across borders (0–100) Time to export Documentary compliance (hours) Border compliance (hours) Cost to export Documentary compliance (US\$) Border compliance (US\$) Time to import Documentary compliance (hours)	12.0 4,320 2,873,457 24 96.29
Quality of land administration index (0–30) ALBANIA Ease of doing business rank (1–190) Starting a business (rank) Score for starting a business (0–100) Procedures (number) Time (days) Cost (% of income per capita) Minimum capital (% of income per capita) Dealing with construction permits (rank) Score for dealing with construction permits (0–100) Procedures (number) Time (days) Cost (% of warehouse value)	3.0 63 50 91.58 5 5 11.3 0.0 151 57.01 18 299	Ease of doing business score (0–100) Getting credit (rank) Score for getting credit (0–100) Strength of legal rights index (0–12) Depth of credit information index (0–8) Credit bureau coverage (% of adults) Credit registry coverage (% of adults) Protecting minority investors (rank) Score for protecting minority investors (0–100) Extent of disclosure index (0–10) Extent of director liability index (0–10)	70.00 8 6 0.0 57.4 26 71.67 9	Strength of insolvency framework index (0–16) GNI per capita (US\$) Population Trading across borders (rank) Score for trading across borders (0–100) Time to export Documentary compliance (hours) Border compliance (hours) Cost to export Documentary compliance (US\$) Border compliance (US\$) Time to import Documentary compliance (hours) Border compliance (hours)	12.6 4,320 2,873,457 24 96.29 6 5 10
Quality of land administration index (0–30) ALBANIA Ease of doing business rank (1–190) Starting a business (rank) Score for starting a business (0–100) Procedures (number) Time (days) Cost (% of income per capita) Minimum capital (% of income per capita) Dealing with construction permits (rank) Score for dealing with construction permits (0–100) Procedures (number) Time (days) Cost (% of warehouse value)	3.0 91.58 5 5 11.3 0.0 151 57.01 18 299 5.6	Ease of doing business score (0–100) Getting credit (rank) Score for getting credit (0–100) Strength of legal rights index (0–12) Depth of credit information index (0–8) Credit bureau coverage (% of adults) Credit registry coverage (% of adults) Protecting minority investors (rank) Score for protecting minority investors (0–100) Extent of disclosure index (0–10) Extent of director liability index (0–10) Ease of shareholder suits index (0–10) Extent of shareholder rights index (0–10)	44 70.00 8 6 0.0 57.4 26 71.67 9 7 7	Strength of insolvency framework index (0–16) GNI per capita (US\$) Population Trading across borders (rank) Score for trading across borders (0–100) Time to export Documentary compliance (hours) Border compliance (hours) Cost to export Documentary compliance (US\$) Border compliance (US\$) Time to import Documentary compliance (hours) Border compliance (hours) Cost to import Documentary compliance (hours) Cost to import Documentary compliance (US\$)	12.6 4,320 2,873,457 24 96.29 10 55 8 10
Quality of land administration index (0–30) ALBANIA Ease of doing business rank (1–190) Starting a business (rank) Score for starting a business (0–100) Procedures (number) Time (days) Cost (% of income per capita) Minimum capital (% of income per capita) Dealing with construction permits (rank) Score for dealing with construction permits (0–100) Procedures (number) Time (days) Cost (% of warehouse value) Building quality control index (0–15)	3.0 63 50 91.58 5 5 11.3 0.0 151 57.01 18 299 5.6 13.0	Ease of doing business score (0–100) Getting credit (rank) Score for getting credit (0–100) Strength of legal rights index (0–12) Depth of credit information index (0–8) Credit bureau coverage (% of adults) Credit registry coverage (% of adults) Protecting minority investors (rank) Score for protecting minority investors (0–100) Extent of disclosure index (0–10) Extent of disclosure index (0–10) Extent of shareholder suits index (0–10) Extent of shareholder rights index (0–10) Extent of ownership and control index (0–10)	44 70.00 8 6 0.0 57.4 26 71.67 9 7 7 7 6 6	Strength of insolvency framework index (0–16) GNI per capita (US\$) Population Trading across borders (rank) Score for trading across borders (0–100) Time to export Documentary compliance (hours) Border compliance (hours) Cost to export Documentary compliance (US\$) Border compliance (US\$) Time to import Documentary compliance (hours) Border compliance (hours) Cost to import	12.6 4,320 2,873,457 24 96.29 10 55 8 10
Quality of land administration index (0–30) ALBANIA Ease of doing business rank (1–190) Starting a business (rank) Score for starting a business (0–100) Procedures (number) Time (days) Cost (% of income per capita) Minimum capital (% of income per capita) Dealing with construction permits (rank) Score for dealing with construction permits (0–100) Procedures (number) Time (days) Cost (% of warehouse value) Building quality control index (0–15) Getting electricity (rank)	3.0 50 91.58 5 5 11.3 0.0 151 57.01 188 299 5.6 13.0	Ease of doing business score (0–100) Getting credit (rank) Score for getting credit (0–100) Strength of legal rights index (0–12) Depth of credit information index (0–8) Credit bureau coverage (% of adults) Credit registry coverage (% of adults) Protecting minority investors (rank) Score for protecting minority investors (0–100) Extent of disclosure index (0–10) Extent of director liability index (0–10) Ease of shareholder suits index (0–10) Extent of shareholder rights index (0–10)	44 70.00 8 6 0.0 57.4 26 71.67 9 7 7 6 6	Strength of insolvency framework index (0–16) GNI per capita (US\$) Population Trading across borders (rank) Score for trading across borders (0–100) Time to export Documentary compliance (hours) Border compliance (hours) Cost to export Documentary compliance (US\$) Border compliance (US\$) Time to import Documentary compliance (hours) Border compliance (hours) Cost to import Documentary compliance (hours) Border compliance (hours) Sorder compliance (US\$) Border compliance (US\$)	12.6 4,320 2,873,457 26 96.29 10 55 8 10 77
Quality of land administration index (0–30) ALBANIA Ease of doing business rank (1–190) Starting a business (rank) Score for starting a business (0–100) Procedures (number) Time (days) Cost (% of income per capita) Minimum capital (% of income per capita) Dealing with construction permits (rank) Score for dealing with construction permits (0–100) Procedures (number) Time (days) Cost (% of warehouse value) Building quality control index (0–15) Getting electricity (rank) Score for getting electricity (0–100)	3.0 91.58 5 5 11.3 0.0 151 57.01 18 299 5.6 13.0	Ease of doing business score (0–100) Getting credit (rank) Score for getting credit (0–100) Strength of legal rights index (0–12) Depth of credit information index (0–8) Credit bureau coverage (% of adults) Credit registry coverage (% of adults) Protecting minority investors (rank) Score for protecting minority investors (0–100) Extent of disclosure index (0–10) Extent of director liability index (0–10) Extent of shareholder suits index (0–10) Extent of shareholder rights index (0–10) Extent of ownership and control index (0–10) Extent of corporate transparency index (0–10)	44 70.00 8 6 0.0 57.4 26 71.67 9 7 7 6 6 6 8	Strength of insolvency framework index (0–16) GNI per capita (US\$) Population Trading across borders (rank) Score for trading across borders (0–100) Time to export Documentary compliance (hours) Border compliance (hours) Cost to export Documentary compliance (US\$) Border compliance (US\$) Time to import Documentary compliance (hours) Border compliance (hours) Cost to import Documentary compliance (hours) Border compliance (US\$) Border compliance (US\$) Border compliance (US\$)	12.6 4,320 2,873,457 24 96.25 6 5 10 10 77
Quality of land administration index (0–30) ALBANIA Ease of doing business rank (1–190) Starting a business (rank) Score for starting a business (0–100) Procedures (number) Time (days) Cost (% of income per capita) Minimum capital (% of income per capita) Dealing with construction permits (rank) Score for dealing with construction permits (0–100) Procedures (number) Time (days) Cost (% of warehouse value) Building quality control index (0–15) Getting electricity (rank) Score for getting electricity (0–100) Procedures (number)	3.0 91.58 5 5 5 11.3 0.0 151 57.01 18 299 5.6 13.0 140 57.71 6	Ease of doing business score (0–100) Getting credit (rank) Score for getting credit (0–100) Strength of legal rights index (0–12) Depth of credit information index (0–8) Credit bureau coverage (% of adults) Credit registry coverage (% of adults) Protecting minority investors (rank) Score for protecting minority investors (0–100) Extent of disclosure index (0–10) Extent of disclosure index (0–10) Extent of shareholder suits index (0–10) Extent of shareholder rights index (0–10) Extent of ownership and control index (0–10) Extent of corporate transparency index (0–10) Paying taxes (rank)	44 70.00 8 6 0.0 57.4 26 71.67 9 7 7 6 6 8	Strength of insolvency framework index (0–16) GNI per capita (US\$) Population Trading across borders (rank) Score for trading across borders (0–100) Time to export Documentary compliance (hours) Border compliance (hours) Cost to export Documentary compliance (US\$) Border compliance (US\$) Time to import Documentary compliance (hours) Border compliance (hours) Cost to import Documentary compliance (US\$) Border compliance (US\$) Border compliance (US\$) Enforcing contracts (rank) Score for enforcing contracts (0–100)	12.6 4,320 2,873,457 2/ 96.25 6 5 10 17 10 16 77
Quality of land administration index (0–30) ALBANIA Ease of doing business rank (1–190) Starting a business (rank) Score for starting a business (0–100) Procedures (number) Time (days) Cost (% of income per capita) Minimum capital (% of income per capita) Dealing with construction permits (rank) Score for dealing with construction permits (0–100) Procedures (number) Time (days) Cost (% of warehouse value) Building quality control index (0–15) Getting electricity (rank) Score for getting electricity (0–100) Procedures (number) Time (days)	3.0 91.58 5 5 11.3 0.0 151 57.01 18 299 5.6 13.0 140 57.71 6 134	Ease of doing business score (0–100) Getting credit (rank) Score for getting credit (0–100) Strength of legal rights index (0–12) Depth of credit information index (0–8) Credit bureau coverage (% of adults) Credit registry coverage (% of adults) Protecting minority investors (rank) Score for protecting minority investors (0–100) Extent of disclosure index (0–10) Extent of director liability index (0–10) Extent of shareholder rights index (0–10) Extent of ownership and control index (0–10) Extent of corporate transparency index (0–10) Paying taxes (rank) Score for paying taxes (0–100)	44 70.00 8 6 0.0 57.4 26 71.67 9 7 7 6 6 8	Strength of insolvency framework index (0–16) GNI per capita (US\$) Population Trading across borders (rank) Score for trading across borders (0–100) Time to export Documentary compliance (hours) Border compliance (hours) Cost to export Documentary compliance (US\$) Border compliance (US\$) Time to import Documentary compliance (hours) Cost to import Documentary compliance (hours) Cost to import Documentary compliance (US\$) Border compliance (US\$) Enforcing contracts (rank) Score for enforcing contracts (0–100) Time (days)	12.0 4,320 2,873,457 96.29 10 55 8 10 77 98 56.44 525
Quality of land administration index (0–30) ALBANIA Ease of doing business rank (1–190) Starting a business (rank) Score for starting a business (0–100) Procedures (number) Time (days) Cost (% of income per capita) Minimum capital (% of income per capita) Dealing with construction permits (rank) Score for dealing with construction permits (0–100) Procedures (number) Time (days) Cost (% of warehouse value) Building quality control index (0–15) Getting electricity (rank) Score for getting electricity (0–100) Procedures (number) Time (days) Cost (% of income per capita)	3.0 91.58 5 5 11.3 0.0 151 57.01 18 299 5.6 13.0 140 57.71 6 134 504.7	Ease of doing business score (0–100) Getting credit (rank) Score for getting credit (0–100) Strength of legal rights index (0–12) Depth of credit information index (0–8) Credit bureau coverage (% of adults) Credit registry coverage (% of adults) Protecting minority investors (rank) Score for protecting minority investors (0–100) Extent of disclosure index (0–10) Extent of director liability index (0–10) Extent of shareholder suits index (0–10) Extent of shareholder rights index (0–10) Extent of corporate transparency index (0–10) Extent of corporate transparency index (0–10) Paying taxes (rank) Score for paying taxes (0–100) Payments (number per year)	44 70.00 8 6 0.0 57.4 26 71.67 9 7 7 6 6 8	Strength of insolvency framework index (0–16) GNI per capita (US\$) Population Trading across borders (rank) Score for trading across borders (0–100) Time to export Documentary compliance (hours) Border compliance (hours) Cost to export Documentary compliance (US\$) Border compliance (US\$) Time to import Documentary compliance (hours) Cost to import Documentary compliance (hours) Cost to import Documentary compliance (US\$) Border compliance (US\$) Enforcing contracts (rank) Score for enforcing contracts (0–100) Time (days) Cost (% of daim value)	12.0 4,320 2,873,457 24 96.29 10 55 8 10 10 77 98 56,44 525 34.9
Quality of land administration index (0–30) ALBANIA Ease of doing business rank (1–190) Starting a business (rank) Score for starting a business (0–100) Procedures (number) Time (days) Cost (% of income per capita) Minimum capital (% of income per capita) Dealing with construction permits (rank) Score for dealing with construction permits (0–100) Procedures (number) Time (days) Cost (% of warehouse value) Building quality control index (0–15) Getting electricity (rank) Score for getting electricity (0–100) Procedures (number) Time (days) Cost (% of income per capita)	3.0 91.58 5 5 11.3 0.0 151 57.01 18 299 5.6 13.0 140 57.71 6 134	Ease of doing business score (0–100) Getting credit (rank) Score for getting credit (0–100) Strength of legal rights index (0–12) Depth of credit information index (0–8) Credit bureau coverage (% of adults) Credit registry coverage (% of adults) Protecting minority investors (rank) Score for protecting minority investors (0–100) Extent of disclosure index (0–10) Extent of disclosure index (0–10) Extent of shareholder suits index (0–10) Extent of shareholder suits index (0–10) Extent of corporate transparency index (0–10) Paying taxes (rank) Score for paying taxes (0–100) Payments (number per year) Time (hours per year)	44 70.00 8 6 0.0 57.4 26 71.67 9 7 7 6 6 8 122 64.91 35 252	Strength of insolvency framework index (0–16) GNI per capita (US\$) Population Trading across borders (rank) Score for trading across borders (0–100) Time to export Documentary compliance (hours) Border compliance (hours) Cost to export Documentary compliance (US\$) Border compliance (US\$) Time to import Documentary compliance (hours) Cost to import Documentary compliance (hours) Cost to import Documentary compliance (US\$) Border compliance (US\$) Enforcing contracts (rank) Score for enforcing contracts (0–100) Time (days)	12.0 4,320 2,873,457 24 96.29 10 55 8 10 10 77 98 56,44 525 34.9
Quality of land administration index (0–30) ALBANIA Ease of doing business rank (1–190) Starting a business (rank) Score for starting a business (0–100) Procedures (number) Time (days) Cost (% of income per capita) Minimum capital (% of income per capita) Dealing with construction permits (rank) Score for dealing with construction permits (0–100) Procedures (number) Time (days) Cost (% of warehouse value) Building quality control index (0–15) Getting electricity (rank) Score for getting electricity (0–100) Procedures (number) Time (days) Cost (% of income per capita) Reliability of supply and transparency of tariffs index (0–8)	3.0 91.58 5 5 11.3 0.0 151 57.01 18 299 5.6 13.0 140 57.71 6 134 504.7	Ease of doing business score (0–100) Getting credit (rank) Score for getting credit (0–100) Strength of legal rights index (0–12) Depth of credit information index (0–8) Credit bureau coverage (% of adults) Credit registry coverage (% of adults) Protecting minority investors (rank) Score for protecting minority investors (0–100) Extent of disclosure index (0–10) Extent of director liability index (0–10) Extent of shareholder suits index (0–10) Extent of ownership and control index (0–10) Extent of corporate transparency index (0–10) Paying taxes (rank) Score for paying taxes (0–100) Payments (number per year) Time (hours per year) Total tax and contribution rate (% of profit)	44 70.00 8 6 0.0 57.4 26 71.67 9 7 7 6 6 8 122 64.91 35 252 37.3	Strength of insolvency framework index (0–16) GNI per capita (US\$) Population Trading across borders (rank) Score for trading across borders (0–100) Time to export Documentary compliance (hours) Border compliance (hours) Cost to export Documentary compliance (US\$) Border compliance (US\$) Time to import Documentary compliance (hours) Border compliance (hours) Cost to import Documentary compliance (US\$) Border compliance (US\$) V Enforcing contracts (rank) Score for enforcing contracts (0–100) Time (days) Cost (% of daim value) Quality of judicial processes index (0–18)	12.0 4,320 2,873,457 96.29 10 10 77 98 56.44 525 34.9 7.9
Quality of land administration index (0–30) ALBANIA Ease of doing business rank (1–190) Starting a business (rank) Score for starting a business (0–100) Procedures (number) Time (days) Cost (% of income per capita) Minimum capital (% of income per capita) Dealing with construction permits (rank) Score for dealing with construction permits (0–100) Procedures (number) Time (days) Cost (% of warehouse value) Building quality control index (0–15) Getting electricity (rank) Score for getting electricity (0–100) Procedures (number) Time (days) Cost (% of income per capita) Reliability of supply and transparency of tariffs index (0–8) Registering property (rank)	3.0 91.58 5 5 11.3 0.0 151 57.01 18 299 5.6 13.0 140 57.71 6 134 504.7 3	Ease of doing business score (0–100) Getting credit (rank) Score for getting credit (0–100) Strength of legal rights index (0–12) Depth of credit information index (0–8) Credit bureau coverage (% of adults) Credit registry coverage (% of adults) Protecting minority investors (rank) Score for protecting minority investors (0–100) Extent of disclosure index (0–10) Extent of disclosure index (0–10) Extent of shareholder suits index (0–10) Extent of shareholder suits index (0–10) Extent of corporate transparency index (0–10) Paying taxes (rank) Score for paying taxes (0–100) Payments (number per year) Time (hours per year)	44 70.00 8 6 0.0 57.4 26 71.67 9 7 7 6 6 8 122 64.91 35 252	Strength of insolvency framework index (0–16) GNI per capita (US\$) Population Trading across borders (rank) Score for trading across borders (0–100) Time to export Documentary compliance (hours) Border compliance (hours) Cost to export Documentary compliance (US\$) Border compliance (US\$) Time to import Documentary compliance (hours) Border compliance (hours) Cost to import Documentary compliance (US\$) Border compliance (US\$) Border compliance (US\$) Enforcing contracts (rank) Score for enforcing contracts (0–100) Time (days) Cost (% of daim value) Quality of judicial processes index (0–18) Resolving insolvency (rank)	12.6 4,320 2,873,457 24 96.25 6 9 10 10 77 98 56.44 522 34.5
Quality of land administration index (0–30) ALBANIA Ease of doing business rank (1–190) Starting a business (rank) Score for starting a business (0–100) Procedures (number) Time (days) Cost (% of income per capita) Minimum capital (% of income per capita) Dealing with construction permits (rank) Score for dealing with construction permits (0–100) Procedures (number) Time (days) Cost (% of warehouse value) Building quality control index (0–15) Getting electricity (rank) Score for getting electricity (0–100) Procedures (number) Time (days) Cost (% of income per capita) Reliability of supply and transparency of tariffs index (0–8) Registering property (rank) Score for registering property (0–100)	3.0 91.58 5 5 11.3 0.0 151 57.01 18 299 5.6 13.0 140 57.71 6 134 504.7 3 98 62.08	Ease of doing business score (0–100) Getting credit (rank) Score for getting credit (0–100) Strength of legal rights index (0–12) Depth of credit information index (0–8) Credit bureau coverage (% of adults) Credit registry coverage (% of adults) Protecting minority investors (rank) Score for protecting minority investors (0–100) Extent of disclosure index (0–10) Extent of director liability index (0–10) Extent of shareholder suits index (0–10) Extent of ownership and control index (0–10) Extent of corporate transparency index (0–10) Paying taxes (rank) Score for paying taxes (0–100) Payments (number per year) Time (hours per year) Total tax and contribution rate (% of profit)	44 70.00 8 6 0.0 57.4 26 71.67 9 7 7 6 6 8 122 64.91 35 252 37.3	Strength of insolvency framework index (0–16) GNI per capita (US\$) Population Trading across borders (rank) Score for trading across borders (0–100) Time to export Documentary compliance (hours) Border compliance (hours) Cost to export Documentary compliance (US\$) Border compliance (US\$) Time to import Documentary compliance (hours) Border compliance (hours) Cost to import Documentary compliance (US\$) Border compliance (US\$) Fine to import Documentary compliance (US\$) Border compliance (US\$) Finforcing contracts (rank) Score for enforcing contracts (0–100) Time (days) Cost (% of claim value) Quality of judicial processes index (0–18) Resolving insolvency (rank) Score for resolving insolvency (0–100)	12.6 4,32(2,873,45; 2,96.29 6,29 11(55; 8,10(11(77; 98, 56.44 522; 34.8,7.5
Quality of land administration index (0–30) ALBANIA Ease of doing business rank (1–190) Starting a business (rank) Score for starting a business (0–100) Procedures (number) Time (days) Cost (% of income per capita) Minimum capital (% of income per capita) Dealing with construction permits (rank) Score for dealing with construction permits (0–100) Procedures (number) Time (days) Cost (% of warehouse value) Building quality control index (0–15) Getting electricity (rank) Score for getting electricity (0–100) Procedures (number) Time (days) Cost (% of income per capita) Reliability of supply and transparency of tariffs index (0–8) Registering property (rank) Score for registering property (0–100) Procedures (number)	3.0 91.58 5 5 11.3 0.0 151 57.01 18 299 5.6 13.0 140 57.71 6 134 504.7 3 98 62.08	Ease of doing business score (0–100) Getting credit (rank) Score for getting credit (0–100) Strength of legal rights index (0–12) Depth of credit information index (0–8) Credit bureau coverage (% of adults) Credit registry coverage (% of adults) Protecting minority investors (rank) Score for protecting minority investors (0–100) Extent of disclosure index (0–10) Extent of director liability index (0–10) Extent of shareholder suits index (0–10) Extent of ownership and control index (0–10) Extent of corporate transparency index (0–10) Paying taxes (rank) Score for paying taxes (0–100) Payments (number per year) Time (hours per year) Total tax and contribution rate (% of profit)	44 70.00 8 6 0.0 57.4 26 71.67 9 7 7 6 6 8 122 64.91 35 252 37.3	Strength of insolvency framework index (0–16) GNI per capita (US\$) Population Trading across borders (rank) Score for trading across borders (0–100) Time to export Documentary compliance (hours) Border compliance (hours) Cost to export Documentary compliance (US\$) Border compliance (US\$) Time to import Documentary compliance (hours) Border compliance (hours) Cost to import Documentary compliance (US\$) Border compliance (US\$) Enforcing contracts (rank) Score for enforcing contracts (0–100) Time (days) Cost (% of claim value) Quality of judicial processes index (0–18) Resolving insolvency (rank) Score for resolving insolvency (0–100) Time (years)	12.0 4,320 2,873,457 24 96.29 10 55 8 10 10 77 98 56.44 525 34.9 7.5 36 67.42
Quality of land administration index (0–30) ALBANIA Ease of doing business rank (1–190) Starting a business (rank) Score for starting a business (0–100) Procedures (number) Time (days) Cost (% of income per capita) Minimum capital (% of income per capita) Dealing with construction permits (rank) Score for dealing with construction permits (0–100) Procedures (number) Time (days) Cost (% of warehouse value) Building quality control index (0–15) Getting electricity (rank) Score for getting electricity (0–100) Procedures (number) Time (days) Cost (% of income per capita) Reliability of supply and transparency of tariffs index (0–8) Registering property (rank) Score for registering property (0–100) Procedures (number) Time (days)	3.0 91.58 5 5 11.3 0.0 157.01 18 299 5.6 13.0 140 57.71 6 134 504.7 3 98 62.08 5 19	Ease of doing business score (0–100) Getting credit (rank) Score for getting credit (0–100) Strength of legal rights index (0–12) Depth of credit information index (0–8) Credit bureau coverage (% of adults) Credit registry coverage (% of adults) Protecting minority investors (rank) Score for protecting minority investors (0–100) Extent of disclosure index (0–10) Extent of director liability index (0–10) Extent of shareholder suits index (0–10) Extent of ownership and control index (0–10) Extent of corporate transparency index (0–10) Paying taxes (rank) Score for paying taxes (0–100) Payments (number per year) Time (hours per year) Total tax and contribution rate (% of profit)	44 70.00 8 6 0.0 57.4 26 71.67 9 7 7 6 6 8 122 64.91 35 252 37.3	Strength of insolvency framework index (0–16) GNI per capita (US\$) Population Trading across borders (rank) Score for trading across borders (0–100) Time to export Documentary compliance (hours) Border compliance (hours) Cost to export Documentary compliance (US\$) Border compliance (US\$) Time to import Documentary compliance (hours) Cost to import Documentary compliance (US\$) Border compliance (hours) Cost to import Documentary compliance (US\$) Border compliance (US\$) V Enforcing contracts (rank) Score for enforcing contracts (0–100) Time (days) Cost (% of claim value) Quality of judicial processes index (0–18) Resolving insolvency (rank) Score for resolving insolvency (0–100) Time (years) Cost (% of estate)	12.0 4,320 2,873,457 24 96.29 6 9 10 55 8 10 10 77 98 56.44 5.25 34.9 67.42 2.0 10.0
Quality of land administration index (0–30) ALBANIA Ease of doing business rank (1–190) Starting a business (rank) Score for starting a business (0–100) Procedures (number) Time (days) Cost (% of income per capita) Minimum capital (% of income per capita) Dealing with construction permits (rank) Score for dealing with construction permits (0–100) Procedures (number) Time (days) Cost (% of warehouse value) Building quality control index (0–15) Getting electricity (rank) Score for getting electricity (0–100) Procedures (number) Time (days) Cost (% of income per capita) Reliability of supply and transparency of tariffs index (0–8) Registering property (rank) Score for registering property (0–100) Procedures Procedures Registering property (rank)	3.0 91.58 5 5 11.3 0.0 151 57.01 18 299 5.6 13.0 140 57.71 6 134 504.7 3 98 62.08	Ease of doing business score (0–100) Getting credit (rank) Score for getting credit (0–100) Strength of legal rights index (0–12) Depth of credit information index (0–8) Credit bureau coverage (% of adults) Credit registry coverage (% of adults) Protecting minority investors (rank) Score for protecting minority investors (0–100) Extent of disclosure index (0–10) Extent of director liability index (0–10) Extent of shareholder suits index (0–10) Extent of ownership and control index (0–10) Extent of corporate transparency index (0–10) Paying taxes (rank) Score for paying taxes (0–100) Payments (number per year) Time (hours per year) Total tax and contribution rate (% of profit)	44 70.00 8 6 0.0 57.4 26 71.67 9 7 7 6 6 8 122 64.91 35 252 37.3	Strength of insolvency framework index (0–16) GNI per capita (US\$) Population Trading across borders (rank) Score for trading across borders (0–100) Time to export Documentary compliance (hours) Border compliance (hours) Cost to export Documentary compliance (US\$) Border compliance (US\$) Time to import Documentary compliance (hours) Border compliance (hours) Cost to import Documentary compliance (US\$) Border compliance (US\$) Enforcing contracts (rank) Score for enforcing contracts (0–100) Time (days) Cost (% of claim value) Quality of judicial processes index (0–18) Resolving insolvency (rank) Score for resolving insolvency (0–100) Time (years)	4,320 2,873,457

Note: Most indicator sets refer to a case scenario in the largest business city of an economy, though for 11 economies the data are a population-weighted average for the two largest business cities. For some indicators a result of "no practice" may be recorded for an economy; see the data notes for more details. In starting a business, procedures (number), time (days) and cost (% of income per capita) are calculated as the average of both men and women. For the postfiling index, a result of "not applicable" may be recorded for an economy.

✗ Change making it more difficult to do business

	ALGERIA Ease of doing business rank (1–190)	157	Middle East & North Africa Ease of doing business score (0–100)	49.65	GNI per capita (US\$) Population	3,960 41,318,142
	Starting a business (rank)	150	Getting credit (rank)	178		173
	Score for starting a business (0–100)	78.07	Score for getting credit (0–100)	10.00	Score for trading across borders (0–100)	38.43
	Procedures (number)	12	Strength of legal rights index (0–12)	2	Time to export	
	Time (days) Cost (% of income per capita)	17.5 11.8	Depth of credit information index (0–8) Credit bureau coverage (% of adults)	0 0.0	Documentary compliance (hours) Border compliance (hours)	149 80
	Minimum capital (% of income per capita)	0.0	Credit registry coverage (% of adults)	3.2	Cost to export	60
			,,		Documentary compliance (US\$)	374
	Dealing with construction permits (rank)	129	Protecting minority investors (rank)	168	Border compliance (US\$)	593
	Score for dealing with construction permits (0–100) Procedures (number)	63.28 19	Score for protecting minority investors (0–100) Extent of disclosure index (0–10)	35.00 4	Time to import Documentary compliance (hours)	96
	Time (days)	136	Extent of director liability index (0–10)	1	Border compliance (hours)	210
	Cost (% of warehouse value)	7.8	Ease of shareholder suits index (0–10)	5	Cost to import	
	Building quality control index (0–15)	12.0	Extent of shareholder rights index (0–10)	3	Documentary compliance (US\$)	400
	Getting electricity (rank)	106	Extent of ownership and control index (0-10) Extent of corporate transparency index (0-10)	4	Border compliance (US\$)	409
•	Score for getting electricity (0–100)	69.58	Extent of corporate transparency mack (or 10)	7	Enforcing contracts (rank)	112
	Procedures (number)	5	Paying taxes (rank)	156	Score for enforcing contracts (0–100)	54.78
	Time (days)	93	Score for paying taxes (0–100)	53.91	Time (days)	630
	Cost (% of income per capita) Reliability of supply and transparency of tariffs index (0–8)	1,478.3 5	Payments (number per year) Time (hours per year)	27 265	Cost (% of claim value) Quality of judicial processes index (0–18)	21.8 5.5
	reliability of supply and dansparency of tarins index (o o)	,	Total tax and contribution rate (% of profit)	66.0	Quality of Judicial processes index (0 10)	5.5
	Registering property (rank)	165	Postfiling index (0–100)	49.77	Resolving insolvency (rank)	76
	Score for registering property (0–100)	44.26			Score for resolving insolvency (0–100)	49.24
	Procedures (number)	10			Time (years)	1.3
	Time (days) Cost (% of property value)	55 7.1			Cost (% of estate) Recovery rate (cents on the dollar)	7.0 50.8
	Quality of land administration index (0–30)	7.5			Strength of insolvency framework index (0–16)	7.0
	ANGOLA		Sub-Saharan Africa		GNI per capita (US\$)	3,330
	Ease of doing business rank (1–190)	173	Ease of doing business score (0–100)	43.86	Population	29,784,193
	Starting a husiness (rank)	139	Getting credit (rank)	104	Trading across bardars (rank)	174
	Starting a business (rank) Score for starting a business (0–100)	80.52	Score for getting credit (0–100)	184 5.00	✓ Trading across borders (rank) Score for trading across borders (0−100)	36.15
	Procedures (number)	7	Strength of legal rights index (0–12)	1	Time to export	30.13
	Time (days)	36	Depth of credit information index (0-8)	0	Documentary compliance (hours)	96
	Cost (% of income per capita)	13.9	Credit bureau coverage (% of adults)	0.0	Border compliance (hours)	164
	Minimum capital (% of income per capita)	0.0	Credit registry coverage (% of adults)	1.6	Cost to export Documentary compliance (US\$)	240
	Dealing with construction permits (rank)	87	Protecting minority investors (rank)	89	Border compliance (US\$)	825
	Score for dealing with construction permits (0–100)	68.93	Score for protecting minority investors (0–100)	55.00	Time to import	
	Procedures (number)	10	Extent of disclosure index (0–10)	4	Documentary compliance (hours)	96
	Time (days) Cost (% of warehouse value)	173 0.4	Extent of director liability index (0–10) Ease of shareholder suits index (0–10)	6 6	Border compliance (hours) Cost to import	72
	Building quality control index (0–15)	6.0	Extent of shareholder rights index (0–10)	7	Documentary compliance (US\$)	460
			Extent of ownership and control index (0–10)	6	Border compliance (US\$)	1,030
~	Getting electricity (rank)	152	Extent of corporate transparency index (0–10)	4		
	Score for getting electricity (0–100) Procedures (number)	54.08 7	Paying taxes (rank)	104	Enforcing contracts (rank) Score for enforcing contracts (0–100)	186 26.26
	Time (days)	121	Score for paying taxes (0–100)	69.54	Time (days)	1,296
	Cost (% of income per capita)	786.7	Payments (number per year)	31	Cost (% of claim value)	44.4
	Reliability of supply and transparency of tariffs index (0–8)	3	Time (hours per year)	287	Quality of judicial processes index (0–18)	4.5
	Demisterium mususutus (manla)	170	Total tax and contribution rate (% of profit)	49.1	Deschion inschange (reals)	100
	Registering property (rank) Score for registering property (0–100)	170 43.16	Postfiling index (0–100)	94.95	Resolving insolvency (rank) Score for resolving insolvency (0–100)	168 0.00
	Procedures (number)	6			Time (years)	no practice
	Time (days)	190			Cost (% of estate)	no practice
	Cost (% of property value)	2.8			Recovery rate (cents on the dollar)	0.0
	Quality of land administration index (0–30)	7.0			Strength of insolvency framework index (0–16)	0.0
	ANTIGUA AND BARBUDA	442	Latin America & Caribbean	50.40	GNI per capita (US\$)	14,170
	Ease of doing business rank (1–190)	112	Ease of doing business score (0–100)	59.48	Population	102,012
	Starting a business (rank)	131	✓ Getting credit (rank)	161	Trading across borders (rank)	108
	Score for starting a business (0–100)	81.74	Score for getting credit (0–100)	25.00	Score for trading across borders (0–100)	68.73
	Procedures (number) Time (days)	9 22	Strength of legal rights index (0–12) Depth of credit information index (0–8)	5 0	Time to export Documentary compliance (hours)	51
	Cost (% of income per capita)	8.7	Credit bureau coverage (% of adults)	0.0	Border compliance (hours)	61
	Minimum capital (% of income per capita)	0.0	Credit registry coverage (% of adults)	0.0	Cost to export	
	William capital (70 of income per capita)			0.0		
					Documentary compliance (US\$)	121
	Dealing with construction permits (rank)	97	Protecting minority investors (rank)	99	Border compliance (US\$)	121 546
	Dealing with construction permits (rank) Score for dealing with construction permits (0–100)	97 68.14	Protecting minority investors (rank) Score for protecting minority investors (0–100)		Border compliance (US\$) Time to import	546
	Dealing with construction permits (rank) Score for dealing with construction permits (0–100) Procedures (number) Time (days)	97	Protecting minority investors (rank) Score for protecting minority investors (0–100) Extent of disclosure index (0–10) Extent of director liability index (0–10)	99 51.67 4 8	Border compliance (US\$) Time to import Documentary compliance (hours) Border compliance (hours)	
	Dealing with construction permits (rank) Score for dealing with construction permits (0–100) Procedures (number) Time (days) Cost (% of warehouse value)	97 68.14 18 135 0.8	Protecting minority investors (rank) Score for protecting minority investors (0–100) Extent of disclosure index (0–10) Extent of director liability index (0–10) Ease of shareholder suits index (0–10)	99 51.67 4 8 8	Border compliance (US\$) Time to import Documentary compliance (hours) Border compliance (hours) Cost to import	546 48 61
	Dealing with construction permits (rank) Score for dealing with construction permits (0–100) Procedures (number) Time (days)	97 68.14 18 135	Protecting minority investors (rank) Score for protecting minority investors (0–100) Extent of disclosure index (0–10) Extent of director liability index (0–10) Ease of shareholder suits index (0–10) Extent of shareholder rights index (0–10)	99 51.67 4 8 8	Border compliance (US\$) Time to import Documentary compliance (hours) Border compliance (hours) Cost to import Documentary compliance (US\$)	546 48 61 100
	Dealing with construction permits (rank) Score for dealing with construction permits (0–100) Procedures (number) Time (days) Cost (% of warehouse value)	97 68.14 18 135 0.8	Protecting minority investors (rank) Score for protecting minority investors (0–100) Extent of disclosure index (0–10) Extent of director liability index (0–10) Ease of shareholder suits index (0–10)	99 51.67 4 8 8	Border compliance (US\$) Time to import Documentary compliance (hours) Border compliance (hours) Cost to import	546 48 61
	Dealing with construction permits (rank) Score for dealing with construction permits (0–100) Procedures (number) Time (days) Cost (% of warehouse value) Building quality control index (0–15) Getting electricity (rank) Score for getting electricity (0–100)	97 68.14 18 135 0.8 9.0 63 80.39	Protecting minority investors (rank) Score for protecting minority investors (0–100) Extent of disclosure index (0–10) Extent of director liability index (0–10) Ease of shareholder suits index (0–10) Extent of shareholder rights index (0–10) Extent of ownership and control index (0–10) Extent of corporate transparency index (0–10)	99 51.67 4 8 8 4 4	Border compliance (US\$) Time to import Documentary compliance (hours) Border compliance (hours) Cost to import Documentary compliance (US\$) Border compliance (US\$) Enforcing contracts (rank)	546 48 61 100 546
	Dealing with construction permits (rank) Score for dealing with construction permits (0–100) Procedures (number) Time (days) Cost (% of warehouse value) Building quality control index (0–15) Getting electricity (rank) Score for getting electricity (0–100) Procedures (number)	97 68.14 18 135 0.8 9.0 63 80.39	Protecting minority investors (rank) Score for protecting minority investors (0–100) Extent of disclosure index (0–10) Extent of director liability index (0–10) Ease of shareholder suits index (0–10) Extent of shareholder rights index (0–10) Extent of ownership and control index (0–10) Extent of corporate transparency index (0–10) Paying taxes (rank)	99 51.67 4 8 8 4 4 3	Border compliance (US\$) Time to import Documentary compliance (hours) Border compliance (hours) Cost to import Documentary compliance (US\$) Border compliance (US\$) Enforcing contracts (rank) Score for enforcing contracts (0–100)	546 48 61 100 546 34 68.11
	Dealing with construction permits (rank) Score for dealing with construction permits (0–100) Procedures (number) Time (days) Cost (% of warehouse value) Building quality control index (0–15) Getting electricity (rank) Score for getting electricity (0–100) Procedures (number) Time (days)	97 68.14 18 135 0.8 9.0 63 80.39 4	Protecting minority investors (rank) Score for protecting minority investors (0–100) Extent of disclosure index (0–10) Extent of director liability index (0–10) Ease of shareholder suits index (0–10) Extent of shareholder rights index (0–10) Extent of ownership and control index (0–10) Extent of corporate transparency index (0–10) Paying taxes (rank) Score for paying taxes (0–100)	99 51.67 4 8 8 4 4 3 144 58.96	Border compliance (US\$) Time to import Documentary compliance (hours) Border compliance (hours) Cost to import Documentary compliance (US\$) Border compliance (US\$) Border compliance (US\$) Border compliance (US\$) Sore for enforcing contracts (rank) Time (days)	546 48 61 100 546 34 68.11 476
	Dealing with construction permits (rank) Score for dealing with construction permits (0–100) Procedures (number) Time (days) Cost (% of warehouse value) Building quality control index (0–15) Getting electricity (rank) Score for getting electricity (0–100) Procedures (number) Time (days) Cost (% of income per capita)	97 68.14 18 135 0.8 9.0 63 80.39 4 42 109.9	Protecting minority investors (rank) Score for protecting minority investors (0–100) Extent of disclosure index (0–10) Extent of director liability index (0–10) Ease of shareholder suits index (0–10) Extent of shareholder rights index (0–10) Extent of ownership and control index (0–10) Extent of corporate transparency index (0–10) Paying taxes (rank) Score for paying taxes (0–100) Payments (number per year)	99 51.67 4 8 8 4 4 4 3 144 58.96 57	Border compliance (US\$) Time to import Documentary compliance (hours) Border compliance (hours) Cost to import Documentary compliance (US\$) Border compliance (US\$) Border compliance (US\$) Enforcing contracts (rank) Score for enforcing contracts (0–100) Time (days) Cost (% of claim value)	546 48 61 100 546 34 68.11 476 27.1
	Dealing with construction permits (rank) Score for dealing with construction permits (0–100) Procedures (number) Time (days) Cost (% of warehouse value) Building quality control index (0–15) Getting electricity (rank) Score for getting electricity (0–100) Procedures (number) Time (days)	97 68.14 18 135 0.8 9.0 63 80.39 4	Protecting minority investors (rank) Score for protecting minority investors (0–100) Extent of disclosure index (0–10) Extent of director liability index (0–10) Ease of shareholder suits index (0–10) Extent of shareholder rights index (0–10) Extent of ownership and control index (0–10) Extent of corporate transparency index (0–10) Paying taxes (rank) Score for paying taxes (0–100)	99 51.67 4 8 8 4 4 3 144 58.96	Border compliance (US\$) Time to import Documentary compliance (hours) Border compliance (hours) Cost to import Documentary compliance (US\$) Border compliance (US\$) Border compliance (US\$) Border compliance (US\$) Sore for enforcing contracts (rank) Time (days)	546 48 61 100 546 34 68.11 476
	Dealing with construction permits (rank) Score for dealing with construction permits (0–100) Procedures (number) Time (days) Cost (% of warehouse value) Building quality control index (0–15) Getting electricity (rank) Score for getting electricity (0–100) Procedures (number) Time (days) Cost (% of income per capita) Reliability of supply and transparency of tariffs index (0–8) Registering property (rank)	97 68.14 18 135 0.8 9.0 63 80.39 4 42 109.9 4	Protecting minority investors (rank) Score for protecting minority investors (0–100) Extent of disclosure index (0–10) Extent of director liability index (0–10) Ease of shareholder suits index (0–10) Extent of shareholder rights index (0–10) Extent of ownership and control index (0–10) Extent of corporate transparency index (0–10) Paying taxes (rank) Score for paying taxes (0–100) Payments (number per year) Time (hours per year)	99 51.67 4 8 8 4 4 3 144 58.96 57	Border compliance (US\$) Time to import Documentary compliance (hours) Border compliance (hours) Cost to import Documentary compliance (US\$) Border compliance (US\$) Border compliance (US\$) Enforcing contracts (rank) Score for enforcing contracts (0–100) Time (days) Cost (% of claim value) Quality of judicial processes index (0–18) Resolving insolvency (rank)	546 48 61 100 546 68.11 476 27.1 11.5
	Dealing with construction permits (rank) Score for dealing with construction permits (0–100) Procedures (number) Time (days) Cost (% of warehouse value) Building quality control index (0–15) Getting electricity (rank) Score for getting electricity (0–100) Procedures (number) Time (days) Cost (% of income per capita) Reliability of supply and transparency of tariffs index (0–8) Registering property (rank) Score for registering property (0–100)	97 68.14 18 135 0.8 9.0 63 80.39 4 42 109.9 4	Protecting minority investors (rank) Score for protecting minority investors (0–100) Extent of disclosure index (0–10) Extent of director liability index (0–10) Ease of shareholder suits index (0–10) Extent of shareholder rights index (0–10) Extent of ownership and control index (0–10) Extent of corporate transparency index (0–10) Paying taxes (rank) Score for paying taxes (0–100) Payments (number per year) Time (hours per year) Total tax and contribution rate (% of profit)	99 51.67 4 8 8 4 4 3 144 58.96 57 177 42.8	Border compliance (US\$) Time to import Documentary compliance (hours) Border compliance (hours) Cost to import Documentary compliance (US\$) Border compliance (US\$) Border compliance (US\$) Enforcing contracts (rank) Score for enforcing contracts (0–100) Time (days) Cost (% of claim value) Quality of judicial processes index (0–18) Resolving insolvency (rank) Score for resolving insolvency (0–100)	546 48 61 100 546 34 68.11 476 27.1 11.5
	Dealing with construction permits (rank) Score for dealing with construction permits (0–100) Procedures (number) Time (days) Cost (% of warehouse value) Building quality control index (0–15) Getting electricity (rank) Score for getting electricity (0–100) Procedures (number) Time (days) Cost (% of income per capita) Reliability of supply and transparency of tariffs index (0–8) Registering property (rank) Score for registering property (0–100) Procedures (number)	97 68.14 18 135 0.8 9.0 63 80.39 4 42 109.9 4 120 56.63 7	Protecting minority investors (rank) Score for protecting minority investors (0–100) Extent of disclosure index (0–10) Extent of director liability index (0–10) Ease of shareholder suits index (0–10) Extent of shareholder rights index (0–10) Extent of ownership and control index (0–10) Extent of corporate transparency index (0–10) Paying taxes (rank) Score for paying taxes (0–100) Payments (number per year) Time (hours per year) Total tax and contribution rate (% of profit)	99 51.67 4 8 8 4 4 3 144 58.96 57 177 42.8	Border compliance (US\$) Time to import Documentary compliance (hours) Border compliance (hours) Cost to import Documentary compliance (US\$) Border compliance (US\$) Border compliance (US\$) Enforcing contracts (rank) Score for enforcing contracts (0–100) Time (days) Cost (% of claim value) Quality of judicial processes index (0–18) Resolving insolvency (rank) Score for resolving insolvency (0–100) Time (years)	546 48 61 100 546 34 68.11 476 27.1 11.5 132 35.40 3.0
	Dealing with construction permits (rank) Score for dealing with construction permits (0–100) Procedures (number) Time (days) Cost (% of warehouse value) Building quality control index (0–15) Getting electricity (rank) Score for getting electricity (0–100) Procedures (number) Time (days) Cost (% of income per capita) Reliability of supply and transparency of tariffs index (0–8) Registering property (rank) Score for registering property (0–100)	97 68.14 18 135 0.8 9.0 63 80.39 4 42 109.9 4	Protecting minority investors (rank) Score for protecting minority investors (0–100) Extent of disclosure index (0–10) Extent of director liability index (0–10) Ease of shareholder suits index (0–10) Extent of shareholder rights index (0–10) Extent of ownership and control index (0–10) Extent of corporate transparency index (0–10) Paying taxes (rank) Score for paying taxes (0–100) Payments (number per year) Time (hours per year) Total tax and contribution rate (% of profit)	99 51.67 4 8 8 4 4 3 144 58.96 57 177 42.8	Border compliance (US\$) Time to import Documentary compliance (hours) Border compliance (hours) Cost to import Documentary compliance (US\$) Border compliance (US\$) Border compliance (US\$) Enforcing contracts (rank) Score for enforcing contracts (0–100) Time (days) Cost (% of claim value) Quality of judicial processes index (0–18) Resolving insolvency (rank) Score for resolving insolvency (0–100)	546 48 61 100 546 34 68.11 476 27.1 11.5

Note: Most indicator sets refer to a case scenario in the largest business city of an economy, though for 11 economies the data are a population-weighted average for the two largest business cities. For some indicators a result of "no practice" may be recorded for an economy; see the data notes for more details. In starting a business, procedures (number), time (days) and cost (% of income per capita) are calculated as the average of both men and women. For the postfiling index, a result of "not applicable" may be recorded for an economy.

	ARGENTINA	110		Latin America & Caribbean	TO 00	GNI per capita (US\$)	13,040
	Ease of doing business rank (1–190)	119		Ease of doing business score (0–100)	58.80	Population	44,271,041
~	Starting a business (rank)	128		Getting credit (rank)	85	Trading across borders (rank)	125
	Score for starting a business (0–100) Procedures (number)	81.99 11		Score for getting credit (0–100) Strength of legal rights index (0–12)	55.00 3	Score for trading across borders (0–100)	65.36
	Time (days)	11		Depth of credit information index (0–12)	8	Time to export Documentary compliance (hours)	30
	Cost (% of income per capita)	5.3		Credit bureau coverage (% of adults)	100.0	Border compliance (hours)	21
	Minimum capital (% of income per capita)	0.0		Credit registry coverage (% of adults)	45.7	Cost to export	
						Documentary compliance (US\$)	60
	Dealing with construction permits (rank)	174		Protecting minority investors (rank)	57	Border compliance (US\$)	150
	Score for dealing with construction permits (0–100) Procedures (number)	51.01 21		Score for protecting minority investors (0–100) Extent of disclosure index (0–10)	61.67 7	Time to import Documentary compliance (hours)	192
	Time (days)	341		Extent of disclosure index (0 10) Extent of director liability index (0—10)	2	Border compliance (hours)	60
	Cost (% of warehouse value)	2.9		Ease of shareholder suits index (0–10)	6	Cost to import	
	Building quality control index (0-15)	11.0		Extent of shareholder rights index (0–10)	8	Documentary compliance (US\$)	120
				Extent of ownership and control index (0–10)	7	Border compliance (US\$)	1,200
	Getting electricity (rank)	103		Extent of corporate transparency index (0–10)	7	Fusion contracts (valls)	107
	Score for getting electricity (0–100) Procedures (number)	70.02 6		Paying taxes (rank)	169	Enforcing contracts (rank) Score for enforcing contracts (0–100)	107 55.66
	Time (days)	92		Score for paying taxes (0–100)	49.34	Time (days)	995
	Cost (% of income per capita)	21.0		Payments (number per year)	9	Cost (% of claim value)	22.5
	Reliability of supply and transparency of tariffs index (0-8)	5		Time (hours per year)	311.5	Quality of judicial processes index (0-18)	11.5
				Total tax and contribution rate (% of profit)	106.0		
	Registering property (rank)	119		Postfiling index (0–100)	47.94	Resolving insolvency (rank)	104
	Score for registering property (0–100)	56.73				Score for resolving insolvency (0–100)	41.24
	Procedures (number)	7				Time (years)	2.4
	Time (days) Cost (% of property value)	51.5 6.6				Cost (% of estate) Recovery rate (cents on the dollar)	16.5 21.5
	Quality of land administration index (0–30)	13.5				Strength of insolvency framework index (0–16)	21.5 9.5
	·	13.3					
	ARMENIA	44	_	Europe & Central Asia	75.27	GNI per capita (US\$)	4,000
	Ease of doing business rank (1–190)	41		Ease of doing business score (0–100)	75.37	Population	2,930,450
V	Starting a business (rank)	8		Getting credit (rank)	44	Trading across borders (rank)	46
	Score for starting a business (0–100)	96.21		Score for getting credit (0–100)	70.00	Score for trading across borders (0–100)	89.22
	Procedures (number)	3		Strength of legal rights index (0–12)	6	Time to export	
	Time (days)	3.5		Depth of credit information index (0–8)	8	Documentary compliance (hours)	2
	Cost (% of income per capita)	0.8		Credit bureau coverage (% of adults)	80.0	Border compliance (hours)	39
	Minimum capital (% of income per capita)	0.0		Credit registry coverage (% of adults)	0.0	Cost to export Documentary compliance (US\$)	150
	Dealing with construction permits (rank)	98	-	Protecting minority investors (rank)	51	Border compliance (US\$)	100
	Score for dealing with construction permits (0–100)	68.06	Ť	Score for protecting minority investors (0–100)	63.33	Time to import	100
	Procedures (number)	20		Extent of disclosure index (0–10)	6	Documentary compliance (hours)	2
	Time (days)	98		Extent of director liability index (0-10)	6	Border compliance (hours)	3
	Cost (% of warehouse value)	1.4		Ease of shareholder suits index (0–10)	8	Cost to import	
	Building quality control index (0–15)	9.0		Extent of shareholder rights index (0–10)	7	Documentary compliance (US\$)	100
	Catting alastoiaite (carle)	17		Extent of ownership and control index (0–10)	3	Border compliance (US\$)	0
~	Getting electricity (rank) Score for getting electricity (0–100)	17 90.79		Extent of corporate transparency index (0–10)	٥	✓ Enforcing contracts (rank)	24
	Procedures (number)	30.73	~	Paying taxes (rank)	82	Score for enforcing contracts (0–100)	70.63
	Time (days)	72		Score for paying taxes (0–100)	74.46	Time (days)	570
	Cost (% of income per capita)	70.3		Payments (number per year)	14	Cost (% of claim value)	16.0
	Reliability of supply and transparency of tariffs index (0–8)	7		Time (hours per year)	262	Quality of judicial processes index (0–18)	12.0
	5			Total tax and contribution rate (% of profit)	18.5	5 1: : 1 (1)	25
	Registering property (rank)	14 86.97		Postfiling index (0–100)	49.08	Resolving insolvency (rank)	95 43.99
	Score for registering property (0–100) Procedures (number)	80.97				Score for resolving insolvency (0–100) Time (years)	1.9
	Time (days)	7				Cost (% of estate)	11.0
	Cost (% of property value)	0.1				Recovery rate (cents on the dollar)	38.2
	Quality of land administration index (0-30)	20.5				Strength of insolvency framework index (0-16)	7.5
	AUSTRALIA			OECD high income		GNI per capita (US\$)	51,360
	Ease of doing business rank (1–190)	18		Ease of doing business score (0–100)	80.13	Population	24,598,933
						- "	
	Starting a business (rank)	7 06 47		Getting credit (rank) Score for getting credit (0–100)	8	Trading across borders (rank) Score for trading across borders (0–100)	103
	Score for starting a business (0–100) Procedures (number)	96.47 3		Strength of legal rights index (0–12)	90.00 11	Time to export	70.30
	Time (days)	2.5		Depth of credit information index (0–12)	7	Documentary compliance (hours)	7
	Cost (% of income per capita)	0.7		Credit bureau coverage (% of adults)	100.0	Border compliance (hours)	36
	Minimum capital (% of income per capita)	0.0		Credit registry coverage (% of adults)	0.0	Cost to export	
					_	Documentary compliance (US\$)	264
	Dealing with construction permits (rank)	9		Protecting minority investors (rank)	64	Border compliance (US\$)	766
	Score for dealing with construction permits (0–100)	84.59		Score for protecting minority investors (0–100) Extent of disclosure index (0–10)	60.00 8	Time to import	4
	Procedures (number) Time (days)	11 121		Extent of disclosure index (0—10) Extent of director liability index (0—10)	8 2	Documentary compliance (hours) Border compliance (hours)	4 39
	Cost (% of warehouse value)	0.7		Ease of shareholder suits index (0–10)	8	Cost to import	55
	Building quality control index (0–15)	14.0		Extent of shareholder rights index (0–10)	5	Documentary compliance (US\$)	100
				Extent of ownership and control index (0-10)	4	Border compliance (US\$)	539
	Getting electricity (rank)	52		Extent of corporate transparency index (0–10)	9		
	Score for getting electricity (0–100)	82.31		Daving Acres (m. 1.)	20	Enforcing contracts (rank)	70.00
	Procedures (number) Time (days)	5 75		Paying taxes (rank) Score for paying taxes (0–100)	26 85.64	Score for enforcing contracts (0–100) Time (days)	79.00 402
	Cost (% of income per capita)	12.5		Payments (number per year)	85.04	Cost (% of claim value)	23.2
	Reliability of supply and transparency of tariffs index (0–8)	7		Time (hours per year)	105	Quality of judicial processes index (0–18)	15.5
	Veliability of Sabbiy digit mansparent you ranny moex to ex-			Total tax and contribution rate (% of profit)	47.4	Carry 1. january processes mack (or 10)	15.5
	reliability of supply and transparency of tarms index (0–6)						
	Registering property (rank)	50		Postfiling index (0–100)	95.34	Resolving insolvency (rank)	20
	Registering property (rank) Score for registering property (0–100)	74.09			95.34	Score for resolving insolvency (0–100)	78.87
	Registering property (rank) Score for registering property (0–100) Procedures (number)	74.09 5			95.34	Score for resolving insolvency (0–100) Time (years)	78.87 1.0
	Registering property (rank) Score for registering property (0–100) Procedures (number) Time (days)	74.09 5 4.5			95.34	Score for resolving insolvency (0–100) Time (years) Cost (% of estate)	78.87 1.0 8.0
	Registering property (rank) Score for registering property (0–100) Procedures (number)	74.09 5			95.34	Score for resolving insolvency (0–100) Time (years)	78.87 1.0

✗ Change making it more difficult to do business

AUSTRIA		(DECD high income	Neioni making it easi	GNI per capita (US\$)	45,440
Ease of doing business rank (1–190)	26		Ease of doing business score (0–100)	78.57	Population	8,809,212
Starting a business (rank)	118	(Getting credit (rank)	85	Trading across borders (rank)	1
Score for starting a business (0–100)	83.21		Score for getting credit (0–100)	55.00	Score for trading across borders (0–100)	100.00
Procedures (number)	8		strength of legal rights index (0–12)	4	Time to export	
Time (days)	21		Depth of credit information index (0–8)	7	Documentary compliance (hours)	1
Cost (% of income per capita) Minimum capital (% of income per capita)	4.8 11.9		Credit bureau coverage (% of adults)	52.2	Border compliance (hours)	0
імініншін сарітаі (76 от пісотне рег саріта)	11.9	(Credit registry coverage (% of adults)	2.2	Cost to export Documentary compliance (US\$)	0
Dealing with construction permits (rank)	42	F	Protecting minority investors (rank)	33	Border compliance (US\$)	0
Score for dealing with construction permits (0–100)	75.08	S	Score for protecting minority investors (0–100)	68.33	Time to import	
Procedures (number)	11		extent of disclosure index (0–10)	5	Documentary compliance (hours)	1
Time (days)	222		extent of director liability index (0–10)	5	Border compliance (hours)	0
Cost (% of warehouse value) Building quality control index (0—15)	1.2 13.0		ease of shareholder suits index (0—10) Extent of shareholder rights index (0—10)	7 7	Cost to import Documentary compliance (US\$)	0
Building quality control index (0-13)	13.0		extent of shareholder rights index (0–10)	9	Border compliance (US\$)	0
Getting electricity (rank)	28		extent of corporate transparency index (0-10)	8	(,	_
Score for getting electricity (0–100)	87.72				Enforcing contracts (rank)	10
Procedures (number)	5		Paying taxes (rank)	40	Score for enforcing contracts (0–100)	75.49
Time (days)	23		Score for paying taxes (0–100)	83.45	Time (days)	397
Cost (% of income per capita) Reliability of supply and transparency of tariffs index (0–8)	88.6 7		Payments (number per year) Time (hours per year)	12 131	Cost (% of claim value) Quality of judicial processes index (0–18)	20.6 13.0
reliability of supply and transparency of tarilis findex (0-6)	,		Total tax and contribution rate (% of profit)	51.5	Quality of Judicial processes fluex (0-10)	15.0
Registering property (rank)	32		Postfiling index (0–100)	98.54	Resolving insolvency (rank)	21
Score for registering property (0–100)	79.97		J (**		Score for resolving insolvency (0–100)	77.47
Procedures (number)	3				Time (years)	1.1
Time (days)	20.5				Cost (% of estate)	10.0
Cost (% of property value)	4.6				Recovery rate (cents on the dollar)	80.1
Quality of land administration index (0–30)	23.0				Strength of insolvency framework index (0–16)	11.0
AZERBAIJAN			Europe & Central Asia		GNI per capita (US\$)	4,080
Ease of doing business rank (1–190)	25	E	Ease of doing business score (0–100)	78.64	Population	9,862,429
Starting a business (rank)	9	V (Getting credit (rank)	22	Trading across borders (rank)	84
Score for starting a business (0–100)	96.14		score for getting credit (0–100)	80.00	Score for trading across borders (0–100)	77.04
Procedures (number)	3		strength of legal rights index (0–12)	8	Time to export	
Time (days)	3.5		Depth of credit information index (0–8)	8	Documentary compliance (hours)	33
Cost (% of income per capita)	1.3		redit bureau coverage (% of adults)	41.5	Border compliance (hours)	17
Minimum capital (% of income per capita)	0.0	(Credit registry coverage (% of adults)	41.5	Cost to export	250
✓ Dealing with construction permits (rank)	61		Protecting minority investors (reals)	2	Documentary compliance (US\$) Border compliance (US\$)	250 214
Score for dealing with construction permits (Iank)	73.11		Protecting minority investors (rank) Score for protecting minority investors (0–100)	81.67	Time to import	214
Procedures (number)	18		Extent of disclosure index (0–10)	10	Documentary compliance (hours)	33
Time (days)	116		extent of director liability index (0–10)	5	Border compliance (hours)	14
Cost (% of warehouse value)	1.9		ase of shareholder suits index (0–10)	8	Cost to import	
Building quality control index (0–15)	12.0		extent of shareholder rights index (0–10)	9	Documentary compliance (US\$)	200
			extent of ownership and control index (0–10)	7	Border compliance (US\$)	300
Getting electricity (rank)	74	Е	extent of corporate transparency index (0–10)	10	5.6	40
Score for getting electricity (0–100) Procedures (number)	77.27 7	V F	Paying taxes (rank)	28	Score for enforcing contracts (0–100)	40 67.51
Time (days)	41		Score for paying taxes (0–100)	85.23	Time (days)	277
Cost (% of income per capita)	140.4		Payments (number per year)	6	Cost (% of claim value)	18.5
Reliability of supply and transparency of tariffs index (0–8)	7		ime (hours per year)	159	Quality of judicial processes index (0–18)	6.5
		T	otal tax and contribution rate (% of profit)	40.8		
Registering property (rank)	17	F	Postfiling index (0–100)	83.79		45
Score for registering property (0–100)	84.63				Score for resolving insolvency (0–100)	63.79
Procedures (number)	3				Time (years)	1.5
Time (days) Cost (% of property value)	5.5 0.1				Cost (% of estate) Recovery rate (cents on the dollar)	12.0 40.1
Quality of land administration index (0–30)	17.5				Strength of insolvency framework index (0–16)	13.5
BAHAMAS, THE			_atin America & Caribbean		GNI per capita (US\$)	29,170
Ease of doing business rank (1–190)	118		ase of doing business score (0–100)	58.90	Population	395,361
Starting a business (rank)	105	v (Getting credit (rank)	144	Trading across borders (rank)	161
Score for starting a business (0–100)	84.47		score for getting credit (0–100)	30.00	Score for trading across borders (0–100)	53.07
Procedures (number)	7		Strength of legal rights index (0–12)	6	Time to export	33.07
Time (days)	21.5		Depth of credit information index (0–8)	0	Documentary compliance (hours)	12
Cost (% of income per capita)	11.4	(Credit bureau coverage (% of adults)	0.0	Border compliance (hours)	36
Minimum capital (% of income per capita)	0.0	(Credit registry coverage (% of adults)	0.0	Cost to export	
Dealine with an extension as it is	04	-	Dunda adding malin a star to serve of 1	400	Documentary compliance (US\$)	550
Dealing with construction permits (rank)	91		Protecting minority investors (rank) Score for protecting minority investors (0–100)	132	Border compliance (US\$)	512
Score for dealing with construction permits (0–100) Procedures (number)	68.64 16		extent of disclosure index (0–10)	43.33	Time to import Documentary compliance (hours)	6
Time (days)	180		Extent of disclosure index (0—10)	5	Border compliance (hours)	51
Cost (% of warehouse value)	0.7		Ease of shareholder suits index (0–10)	8	Cost to import	3.
Building quality control index (0–15)	10.0	E	extent of shareholder rights index (0–10)	7	Documentary compliance (US\$)	550
			xtent of ownership and control index (0–10)	1	Border compliance (US\$)	1,385
Getting electricity (rank)	87	Е	extent of corporate transparency index (0–10)	3		-
Score for getting electricity (0–100) Procedures (number)	73.56	V F	Paving taxes (rank)	50	Enforcing contracts (rank)	84
Procedures (number) Time (days)	5 67		Paying taxes (rank) Score for paying taxes (0–100)	80.13	Score for enforcing contracts (0–100) Time (days)	59.07 545
Cost (% of income per capita)	90.4		Payments (number per year)	20	Cost (% of claim value)	28.9
Reliability of supply and transparency of tariffs index (0–8)	4		ime (hours per year)	197	Quality of judicial processes index (0–18)	8.0
			Total tax and contribution rate (% of profit)	31.5	. , , , , ,	
Registering property (rank)	169		Postfiling index (0–100)	79.27	Resolving insolvency (rank)	69
Score for registering property (0–100)	43.31				Score for resolving insolvency (0–100)	53.38
Brocodures (number)	7				Time (years)	3.0 12.0
Procedures (number)	422					
Time (days)	122				Cost (% of estate)	
	122 4.3 3.0				Recovery rate (cents on the dollar) Strength of insolvency framework index (0–16)	64.3 6.0

Note: Most indicator sets refer to a case scenario in the largest business city of an economy, though for 11 economies the data are a population-weighted average for the two largest business cities. For some indicators a result of "no practice" may be recorded for an economy; see the data notes for more details. In starting a business, procedures (number), time (days) and cost (% of income per capita) are calculated as the average of both men and women. For the postfiling index, a result of "not applicable" may be recorded for an economy.

BAHRAIN Ease of doing business rank (1–190)				GNI per capita (US\$)	20,240
	62	Middle East & North Africa Ease of doing business score (0–100)	69.85	Population	1,492,584
Starting a business (rank)	66	Getting credit (rank)	112		77
Score for starting a business (0–100)	89.57	Score for getting credit (0–100)	45.00	Score for trading across borders (0–100)	77.77
Procedures (number) Time (days)	6.5 8.5	Strength of legal rights index (0–12) Depth of credit information index (0–8)	1 8	Time to export Documentary compliance (hours)	24
Cost (% of income per capita)	1.1	Credit bureau coverage (% of adults)	28.0	Border compliance (hours)	71
Minimum capital (% of income per capita)	3.1	Credit registry coverage (% of adults)	0.0	Cost to export	
Decline with construction negative (control	F.7	Duesta stimu maina vita imprasta va (sanla)	38	Documentary compliance (US\$)	100
Dealing with construction permits (rank) Score for dealing with construction permits (0–100)	57 73.40	✓ Protecting minority investors (rank) Score for protecting minority investors (0–100)	66.67	Border compliance (US\$) Time to import	47
Procedures (number)	11	Extent of disclosure index (0–10)	8	Documentary compliance (hours)	60
Time (days)	174	Extent of director liability index (0–10)	4	Border compliance (hours)	42
Cost (% of warehouse value) Building quality control index (0–15)	3.9 12.0	Ease of shareholder suits index (0–10) Extent of shareholder rights index (0–10)	5 9	Cost to import Documentary compliance (US\$)	130
Building quality control index (0-13)	12.0	Extent of ownership and control index (0–10)	7	Border compliance (US\$)	397
Getting electricity (rank)	82	Extent of corporate transparency index (0-10)	7		
Score for getting electricity (0–100)	74.82		_	Enforcing contracts (rank)	128
Procedures (number) Time (days)	5 85	Paying taxes (rank) Score for paying taxes (0–100)	93.89	Score for enforcing contracts (0–100) Time (days)	51.75 635
Cost (% of income per capita)	61.0	Payments (number per year)	14	Cost (% of claim value)	14.7
Reliability of supply and transparency of tariffs index (0-8)	5	Time (hours per year)	28.5	Quality of judicial processes index (0–18)	2.5
5	2.0	Total tax and contribution rate (% of profit)	13.8		22
Registering property (rank)	26	Postfiling index (0–100)	not applicable	Resolving insolvency (rank)	93
Score for registering property (0–100) Procedures (number)	81.07 2			Score for resolving insolvency (0–100)	44.57 2.5
Time (days)	31			Time (years) Cost (% of estate)	9.5
Cost (% of property value)	1.7			Recovery rate (cents on the dollar)	42.2
Quality of land administration index (0-30)	17.5			Strength of insolvency framework index (0–16)	7.0
BANGLADESH		South Asia		GNI per capita (US\$)	1,470
Ease of doing business rank (1–190)	176	Ease of doing business score (0-100)	41.97	Population	164,669,751
Starting a business (rank)	138	Getting credit (rank)	161	Trading across borders (rank)	176
Score for starting a business (0–100)	80.82	Score for getting credit (0–100)	25.00	Score for trading across borders (0–100)	31.76
Procedures (number)	9	Strength of legal rights index (0–12)	5	Time to export	
Time (days)	19.5	Depth of credit information index (0–8)	0	Documentary compliance (hours)	147
Cost (% of income per capita) Minimum capital (% of income per capita)	21.2 0.0	Credit bureau coverage (% of adults) Credit registry coverage (% of adults)	0.0 3.2	Border compliance (hours) Cost to export	168
williman capital (70 of income per capita)	0.0	credit registry coverage (70 or addits)	3.2	Documentary compliance (US\$)	225
Dealing with construction permits (rank)	138	Protecting minority investors (rank)	89	Border compliance (US\$)	408.2
Score for dealing with construction permits (0–100)	60.82	Score for protecting minority investors (0–100)	55.00	Time to import	
Procedures (number) Time (days)	15.8 273.5	Extent of disclosure index (0–10) Extent of director liability index (0–10)	6 7	Documentary compliance (hours) Border compliance (hours)	144 216
Cost (% of warehouse value)	1.8	Ease of shareholder suits index (0–10)	7	Cost to import	210
Building quality control index (0–15)	10.0	Extent of shareholder rights index (0–10)	5	Documentary compliance (US\$)	370
		Extent of ownership and control index (0–10)	3	Border compliance (US\$)	900
Getting electricity (rank)	179	Extent of corporate transparency index (0–10)	5	For the section of th	100
Score for getting electricity (0—100) Procedures (number)	30.81 8.6	Paying taxes (rank)	151	Enforcing contracts (rank) Score for enforcing contracts (0–100)	189 22.21
Time (days)	150.2	Score for paying taxes (0–100)	56.13	Time (days)	1,442
Cost (% of income per capita)	2,155.9	Payments (number per year)	33	Cost (% of claim value)	66.8
Reliability of supply and transparency of tariffs index (0–8)	0	Time (hours per year)	435	Quality of judicial processes index (0–18)	7.5
Registering property (rank)	183	Total tax and contribution rate (% of profit) Postfiling index (0–100)	33.4 44.36	Resolving insolvency (rank)	153
Score for registering property (0–100)	28.91	rostning index (0–100)	44.30	Score for resolving insolvency (0–100)	28.20
Procedures (number)	8			Time (years)	4.0
Time (days)	270.8			Cost (% of estate)	8.0
Cost (% of property value)	7.2			Recovery rate (cents on the dollar)	29.2
Quality of land administration index (0–30)	6.5			Strength of insolvency framework index (0–16)	4.0
BARBADOS Ease of doing business rank (1–190)	129	Latin America & Caribbean Ease of doing business score (0–100)	56.78	GNI per capita (US\$) Population	15,540 285,719
(,		, , , , , , , , , , , , , , , , , , ,			
Starting a business (rank) Score for starting a business (0–100)	101 85.15	Getting credit (rank) Score for getting credit (0–100)	144 30.00	Trading across borders (rank) Score for trading across borders (0–100)	132 61.88
Procedures (number)	8	Strength of legal rights index (0–12)	6	Time to export	01.00
Time (days)	15	Depth of credit information index (0–8)	0	Documentary compliance (hours)	54
Cost (% of income per capita)	7.3	Credit bureau coverage (% of adults)	0.0	Border compliance (hours)	41
Minimum capital (% of income per capita)	0.0	Credit registry coverage (% of adults)	0.0	Cost to export	100
Dealing with construction permits (rank)	154	Protecting minority investors (rank)	168	Documentary compliance (US\$) Border compliance (US\$)	109 350
Score for dealing with construction permits (0–100)	56.64	Score for protecting minority investors (0–100)	35.00	Time to import	330
Procedures (number)	9	Extent of disclosure index (0-10)	2	Documentary compliance (hours)	74
Time (days)	442	Extent of director liability index (0–10)	2	Border compliance (hours)	104
Cost (% of warehouse value) Building quality control index (0—15)	0.2 6.5	Ease of shareholder suits index (0–10) Extent of shareholder rights index (0–10)	7 4	Cost to import Documentary compliance (US\$)	146
banaing quality control lilutex (U=13)	0.5	Extent of snareholder rights index (0–10) Extent of ownership and control index (0–10)	1	Border compliance (US\$)	1,585
Getting electricity (rank)	114	Extent of corporate transparency index (0–10)	5		
Score for getting electricity (0–100)	65.12			Enforcing contracts (rank)	170
Procedures (number)	8	Paying taxes (rank)	71 99	Score for enforcing contracts (0–100)	38.02
Time (days) Cost (% of income per capita)	88 61.3	Score for paying taxes (0–100) Payments (number per year)	71.88 29	Time (days) Cost (% of claim value)	1,340 19.7
Reliability of supply and transparency of tariffs index (0–8)	61.3	Time (hours per year)	245	Quality of judicial processes index (0–18)	6.5
y		Total tax and contribution rate (% of profit)	35.3	,	
Registering property (rank)	129	Postfiling index (0–100)	74.08	Resolving insolvency (rank)	34
Score for registering property (0–100)	54.33			Score for resolving insolvency (0–100)	69.79
				Time (years)	1.8
Procedures (number)	6 105				15.0
	105 4.4			Cost (% of estate) Recovery rate (cents on the dollar)	15.0 65.8

✗ Change making it more difficult to do business

	BELARUS		Europe & Central Asia		GNI per capita (US\$)	5,280
	Ease of doing business rank (1–190)	37	Ease of doing business score (0–100)	75.77	Population	9,507,875
V	Starting a business (rank)	29	Getting credit (rank)	85	Trading across borders (rank)	25
	Score for starting a business (0–100) Procedures (number)	93.39 4	Score for getting credit (0–100) Strength of legal rights index (0–12)	55.00 4	Score for trading across borders (0–100) Time to export	96.21
	Time (days)	9	Depth of credit information index (0–12)	7	Documentary compliance (hours)	4
	Cost (% of income per capita)	0.5	Credit bureau coverage (% of adults)	0.0	Border compliance (hours)	5
	Minimum capital (% of income per capita)	0.0	Credit registry coverage (% of adults)	48.8	Cost to export Documentary compliance (US\$)	60
V	Dealing with construction permits (rank)	46	Protecting minority investors (rank)	51	Border compliance (US\$)	108
	Score for dealing with construction permits (0–100)	74.69	Score for protecting minority investors (0–100)	63.33	Time to import	
	Procedures (number) Time (days)	15 160	Extent of disclosure index (0–10) Extent of director liability index (0–10)	7 2	Documentary compliance (hours) Border compliance (hours)	4 0
	Cost (% of warehouse value)	1.9	Ease of shareholder suits index (0–10)	8	Cost to import	· ·
	Building quality control index (0–15)	13.0	Extent of shareholder rights index (0–10)	6	Documentary compliance (US\$)	0
	Getting electricity (rank)	20	Extent of ownership and control index (0–10) Extent of corporate transparency index (0–10)	7 8	Border compliance (US\$)	0
	Score for getting electricity (0–100)	90.24			Enforcing contracts (rank)	29
	Procedures (number) Time (days)	3 105	Paying taxes (rank) Score for paying taxes (0–100)	99 70.68	Score for enforcing contracts (0–100) Time (days)	69.44 275
	Cost (% of income per capita)	97.8	Payments (number per year)	70.00	Cost (% of claim value)	23.4
	Reliability of supply and transparency of tariffs index (0-8)	8	Time (hours per year)	184	Quality of judicial processes index (0–18)	8.5
	Registering property (rank)	5	Total tax and contribution rate (% of profit) Postfiling index (0–100)	53.3 50.00	Resolving insolvency (rank)	72
	Score for registering property (0–100)	92.19	rostning index (o roo)	30.00	Score for resolving insolvency (0–100)	52.58
	Procedures (number)	2			Time (years)	1.5
	Time (days)	3			Cost (% of estate) Recovery rate (cents on the dollar)	17.0
	Cost (% of property value) Quality of land administration index (0–30)	0.0 23.5			Strength of insolvency framework index (0–16)	39.6 10.0
	BELGIUM		OECD high income		GNI per capita (US\$)	41,790
	Ease of doing business rank (1–190)	45	Ease of doing business score (0–100)	73.95	Population	11,372,068
	Starting a business (rank)	33	✓ Getting credit (rank)	60	Trading across borders (rank)	1
	Score for starting a business (0–100)	93.03	Score for getting credit (0–100)	65.00	Score for trading across borders (0–100)	100.00
	Procedures (number)	4	Strength of legal rights index (0–12) Depth of credit information index (0–8)	8 5	Time to export	1
	Time (days) Cost (% of income per capita)	5.4	Credit bureau coverage (% of adults)	0.0	Documentary compliance (hours) Border compliance (hours)	0
	Minimum capital (% of income per capita)	16.0	Credit registry coverage (% of adults)	95.7	Cost to export	
	Dealing with construction normality (sould)	20	Protestina minerita incestore (cont.)	F.7	Documentary compliance (US\$)	0
	Dealing with construction permits (rank) Score for dealing with construction permits (0–100)	75.42	Protecting minority investors (rank) Score for protecting minority investors (0–100)	57 61.67	Border compliance (US\$) Time to import	U
	Procedures (number)	10	Extent of disclosure index (0-10)	8	Documentary compliance (hours)	1
	Time (days) Cost (% of warehouse value)	212 0.9	Extent of director liability index (0–10) Ease of shareholder suits index (0–10)	6 7	Border compliance (hours) Cost to import	0
	Building quality control index (0–15)	12.0	Extent of shareholder rights index (0–10)	5	Documentary compliance (US\$)	0
			Extent of ownership and control index (0-10)	4	Border compliance (US\$)	0
	Getting electricity (rank) Score for getting electricity (0–100)	112 67.31	Extent of corporate transparency index (0–10)	7	Enforcing contracts (rank)	54
	Procedures (number)	6	Paying taxes (rank)	60	Score for enforcing contracts (0–100)	64.25
	Time (days)	201	Score for paying taxes (0–100)	77.48	Time (days)	505
	Cost (% of income per capita) Reliability of supply and transparency of tariffs index (0–8)	96.1 8	Payments (number per year) Time (hours per year)	11 136	Cost (% of claim value) Quality of judicial processes index (0–18)	18.0 8.0
	reliability of supply and dansparency of tarins mack (o. o)		Total tax and contribution rate (% of profit)	57.7	Quality of Judicial processes mack to 107	0.0
	Registering property (rank)	143	Postfiling index (0–100)	83.45	Resolving insolvency (rank) Score for resolving insolvency (0–100)	8
	Score for registering property (0–100) Procedures (number)	51.41 8			Time (years)	83.88 0.9
	Time (days)	56			Cost (% of estate)	3.5
	Cost (% of property value)	12.7			Recovery rate (cents on the dollar) Strength of insolvency framework index (0–16)	89.1
	Quality of land administration index (0–30)	22.5				
Н	BELIZE				, , , , , , , , , , , , , , , , , , , ,	11.5
	Face of doing husiness rank (1–190)	125	Latin America & Caribbean	57 13	GNI per capita (US\$)	11.5 4,390
	Ease of doing business rank (1–190)	125	Ease of doing business score (0–100)	57.13	GNI per capita (USS) Population	4,390 374,681
	Starting a business (rank)	162	Ease of doing business score (0–100) Getting credit (rank)	172	GNI per capita (USS) Population Trading across borders (rank)	11.5 4,390
	Starting a business (rank) Score for starting a business (0–100) Procedures (number)	162 73.22 9	Ease of doing business score (0–100) Getting credit (rank) Score for getting credit (0–100) Strength of legal rights index (0–12)	172 20.00 4	GNI per capita (USS) Population Trading across borders (rank) Score for trading across borders (0–100) Time to export	4,390 374,681 111 68.13
	Starting a business (rank) Score for starting a business (0–100) Procedures (number) Time (days)	162 73.22 9 43	Ease of doing business score (0–100) Getting credit (rank) Score for getting credit (0–100) Strength of legal rights index (0–12) Depth of credit information index (0–8)	172 20.00 4 0	GNI per capita (USS) Population Trading across borders (rank) Score for trading across borders (0–100) Time to export Documentary compliance (hours)	4,390 374,681 111 68.13
	Starting a business (rank) Score for starting a business (0–100) Procedures (number) Time (days) Cost (% of income per capita)	162 73.22 9	Ease of doing business score (0–100) Getting credit (rank) Score for getting credit (0–100) Strength of legal rights index (0–12) Depth of credit information index (0–8) Credit bureau coverage (% of adults)	172 20.00 4	GNI per capita (USS) Population Trading across borders (rank) Score for trading across borders (0–100) Time to export Documentary compliance (hours) Border compliance (hours)	4,390 374,681 111 68.13
	Starting a business (rank) Score for starting a business (0–100) Procedures (number) Time (days) Cost (% of income per capita) Minimum capital (% of income per capita)	162 73.22 9 43 34.7 0.0	Ease of doing business score (0–100) Getting credit (rank) Score for getting credit (0–100) Strength of legal rights index (0–12) Depth of credit information index (0–8) Credit bureau coverage (% of adults) Credit registry coverage (% of adults)	172 20.00 4 0 0.0 0.0	GNI per capita (USS) Population Trading across borders (rank) Score for trading across borders (0–100) Time to export Documentary compliance (hours) Border compliance (hours) Cost to export Documentary compliance (US\$)	11.5 4,390 374,681 111 68.13 38 96
	Starting a business (rank) Score for starting a business (0–100) Procedures (number) Time (days) Cost (% of income per capita) Minimum capital (% of income per capita) Dealing with construction permits (rank)	162 73.22 9 43 34.7 0.0	Ease of doing business score (0–100) Getting credit (rank) Score for getting credit (0–100) Strength of legal rights index (0–12) Depth of credit information index (0–8) Credit bureau coverage (% of adults) Credit registry coverage (% of adults) Protecting minority investors (rank)	172 20.00 4 0 0.0 0.0	GNI per capita (US\$) Population Trading across borders (rank) Score for trading across borders (0–100) Time to export Documentary compliance (hours) Border compliance (hours) Cost to export Documentary compliance (US\$) Border compliance (US\$)	11.5 4,390 374,681 111 68.13 38 96
	Starting a business (rank) Score for starting a business (0–100) Procedures (number) Time (days) Cost (% of income per capita) Minimum capital (% of income per capita)	162 73.22 9 43 34.7 0.0	Ease of doing business score (0–100) Getting credit (rank) Score for getting credit (0–100) Strength of legal rights index (0–12) Depth of credit information index (0–8) Credit bureau coverage (% of adults) Credit registry coverage (% of adults)	172 20.00 4 0 0.0 0.0	GNI per capita (USS) Population Trading across borders (rank) Score for trading across borders (0–100) Time to export Documentary compliance (hours) Border compliance (hours) Cost to export Documentary compliance (US\$)	11.5 4,390 374,681 111 68.13 38 96
	Starting a business (rank) Score for starting a business (0–100) Procedures (number) Time (days) Cost (% of income per capita) Minimum capital (% of income per capita) Dealing with construction permits (rank) Score for dealing with construction permits (0–100) Procedures (number) Time (days)	162 73.22 9 43 34.7 0.0 119 65.24 16 127	Ease of doing business score (0–100) Getting credit (rank) Score for getting credit (0–100) Strength of legal rights index (0–12) Depth of credit information index (0–8) Credit bureau coverage (% of adults) Credit registry coverage (% of adults) Protecting minority investors (rank) Score for protecting minority investors (0–100) Extent of disclosure index (0–10) Extent of director liability index (0–10)	172 20.00 4 0 0.0 0.0 132 43.33 3	GNI per capita (USS) Population Trading across borders (rank) Score for trading across borders (0–100) Time to export Documentary compliance (hours) Border compliance (hours) Cost to export Documentary compliance (US\$) Border compliance (US\$) Time to import Documentary compliance (hours) Border compliance (hours)	11.5 4,390 374,681 111 68.13 38 96 28 710
	Starting a business (rank) Score for starting a business (0–100) Procedures (number) Time (days) Cost (% of income per capita) Minimum capital (% of income per capita) Dealing with construction permits (rank) Score for dealing with construction permits (0–100) Procedures (number) Time (days) Cost (% of warehouse value)	162 73.22 9 43 34.7 0.0 119 65.24 16 127 2.5	Ease of doing business score (0–100) Getting credit (rank) Score for getting credit (0–100) Strength of legal rights index (0–12) Depth of credit information index (0–8) Credit bureau coverage (% of adults) Credit registry coverage (% of adults) Protecting minority investors (rank) Score for protecting minority investors (0–100) Extent of disclosure index (0–10) Ease of shareholder suits index (0–10) Ease of shareholder suits index (0–10)	172 20.00 4 0 0.0 0.0 132 43.33 3 4 7	GNI per capita (USS) Population Trading across borders (rank) Score for trading across borders (0–100) Time to export Documentary compliance (hours) Border compliance (hours) Cost to export Documentary compliance (US\$) Border compliance (US\$) Time to import Documentary compliance (hours) Border compliance (US\$) Time to import Documentary compliance (hours) Cost to import	11.5 4,390 374,681 111 68.13 38 96 28 710 36 48
	Starting a business (rank) Score for starting a business (0–100) Procedures (number) Time (days) Cost (% of income per capita) Minimum capital (% of income per capita) Dealing with construction permits (rank) Score for dealing with construction permits (0–100) Procedures (number) Time (days) Cost (% of warehouse value) Building quality control index (0–15)	162 73.22 9 43 34.7 0.0 119 65.24 16 127 2.5 7.0	Ease of doing business score (0–100) Getting credit (rank) Score for getting credit (0–100) Strength of legal rights index (0–12) Depth of credit information index (0–8) Credit bureau coverage (% of adults) Credit registry coverage (% of adults) Protecting minority investors (rank) Score for protecting minority investors (0–100) Extent of disclosure index (0–10) Extent of director liability index (0–10) Extent of shareholder suits index (0–10) Extent of swareholder rights index (0–10) Extent of ownership and control index (0–10)	172 20.00 4 0 0.0 0.0 132 43.33 3 4 7 6	GNI per capita (USS) Population Trading across borders (rank) Score for trading across borders (0–100) Time to export Documentary compliance (hours) Border compliance (hours) Cost to export Documentary compliance (US\$) Border compliance (US\$) Time to import Documentary compliance (hours) Border compliance (hours)	4,390 374,681 111 68.13 38 96 28 710
	Starting a business (rank) Score for starting a business (0–100) Procedures (number) Time (days) Cost (% of income per capita) Minimum capital (% of income per capita) Dealing with construction permits (rank) Score for dealing with construction permits (0–100) Procedures (number) Time (days) Cost (% of warehouse value) Building quality control index (0–15) Getting electricity (rank)	162 73.22 9 43 34.7 0.0 119 65.24 16 127 2.5 7.0	Ease of doing business score (0–100) Getting credit (rank) Score for getting credit (0–100) Strength of legal rights index (0–12) Depth of credit information index (0–8) Credit bureau coverage (% of adults) Credit registry coverage (% of adults) Protecting minority investors (rank) Score for protecting minority investors (0–100) Extent of disclosure index (0–10) Extent of director liability index (0–10) Ease of shareholder suits index (0–10) Extent of shareholder rights index (0–10)	172 20.00 4 0 0.0 0.0 132 43.33 3 4 7 6	GNI per capita (USS) Population Trading across borders (rank) Score for trading across borders (0–100) Time to export Documentary compliance (hours) Border compliance (hours) Cost to export Documentary compliance (US\$) Border compliance (US\$) Time to import Documentary compliance (hours) Border compliance (hours) Cost to import Documentary compliance (US\$) Border compliance (US\$) Border compliance (US\$)	11.5 4,390 374,681 111 68.13 38 96 28 710 36 48 75 688
	Starting a business (rank) Score for starting a business (0–100) Procedures (number) Time (days) Cost (% of income per capita) Minimum capital (% of income per capita) Dealing with construction permits (rank) Score for dealing with construction permits (0–100) Procedures (number) Time (days) Cost (% of warehouse value) Building quality control index (0–15)	162 73.22 9 43 34.7 0.0 119 65.24 16 127 2.5 7.0	Ease of doing business score (0–100) Getting credit (rank) Score for getting credit (0–100) Strength of legal rights index (0–12) Depth of credit information index (0–8) Credit bureau coverage (% of adults) Credit registry coverage (% of adults) Protecting minority investors (rank) Score for protecting minority investors (0–100) Extent of disclosure index (0–10) Extent of director liability index (0–10) Extent of shareholder suits index (0–10) Extent of swareholder rights index (0–10) Extent of ownership and control index (0–10)	172 20.00 4 0 0.0 0.0 132 43.33 3 4 7 6	GNI per capita (USS) Population Trading across borders (rank) Score for trading across borders (0–100) Time to export Documentary compliance (hours) Border compliance (hours) Cost to export Documentary compliance (US\$) Border compliance (US\$) Time to import Documentary compliance (hours) Border compliance (hours) Cost to import Documentary compliance (hours) Cost to import Documentary compliance (US\$)	11.5 4,390 374,681 111 68.13 38 96 28 710 36 48
	Starting a business (rank) Score for starting a business (0–100) Procedures (number) Time (days) Cost (% of income per capita) Minimum capital (% of income per capita) Dealing with construction permits (rank) Score for dealing with construction permits (0–100) Procedures (number) Time (days) Cost (% of warehouse value) Building quality control index (0–15) Getting electricity (rank) Score for getting electricity (0–100) Procedures (number) Time (days)	162 73.22 9 43 34.7 0.0 119 65.24 16 127 2.5 7.0 91 72.96 5 66	Ease of doing business score (0–100) Getting credit (rank) Score for getting credit (0–100) Strength of legal rights index (0–12) Depth of credit information index (0–8) Credit bureau coverage (% of adults) Credit registry coverage (% of adults) Protecting minority investors (rank) Score for protecting minority investors (0–100) Extent of disclosure index (0–10) Extent of director liability index (0–10) Extent of shareholder rights index (0–10) Extent of ownership and control index (0–10) Extent of corporate transparency index (0–10) Extent of corporate transparency index (0–10) Paying taxes (rank) Score for paying taxes (0–100)	172 20.00 4 0 0.0 0.0 132 43.33 3 4 7 6 1 5	GNI per capita (USS) Population Trading across borders (rank) Score for trading across borders (0–100) Time to export Documentary compliance (hours) Border compliance (hours) Cost to export Documentary compliance (US\$) Border compliance (US\$) Time to import Documentary compliance (hours) Border compliance (hours) Cost to import Documentary compliance (hours) Border compliance (hours) Cost to import Documentary compliance (US\$) Border compliance (US\$) Score for enforcing contracts (rank) Score for enforcing contracts (0–100) Time (days)	11.5 4,390 374,681 111 68.13 38 96 28 710 36 48 75 688
	Starting a business (rank) Score for starting a business (0–100) Procedures (number) Time (days) Cost (% of income per capita) Minimum capital (% of income per capita) Dealing with construction permits (rank) Score for dealing with construction permits (0–100) Procedures (number) Time (days) Cost (% of warehouse value) Building quality control index (0–15) Getting electricity (rank) Score for getting electricity (0–100) Procedures (number) Time (days) Cost (% of income per capita)	162 73.22 9 43 34.7 0.0 119 65.24 16 127 2.5 7.0 91 72.96 5 66 6321.3	Ease of doing business score (0–100) Getting credit (rank) Score for getting credit (0–100) Strength of legal rights index (0–12) Depth of credit information index (0–8) Credit bureau coverage (% of adults) Credit registry coverage (% of adults) Protecting minority investors (rank) Score for protecting minority investors (0–100) Extent of disclosure index (0–10) Extent of director liability index (0–10) Extent of shareholder suits index (0–10) Extent of shareholder rights index (0–10) Extent of corporate transparency index (0–10) Extent of corporate transparency index (0–10) Paying taxes (rank) Score for paying taxes (0–100) Payments (number per year)	172 20.00 4 0 0.0 0.0 132 43.33 3 4 7 6 1 5	GNI per capita (USS) Population Trading across borders (rank) Score for trading across borders (0–100) Time to export Documentary compliance (hours) Border compliance (US\$) Border compliance (US\$) Border compliance (US\$) Time to import Documentary compliance (hours) Border compliance (hours) Cost to import Documentary compliance (hours) Border compliance (US\$) Cost (% of claim value)	11.5 4,390 374,681 111 68.13 38 96 28 710 36 48 75 688 133 50.11 892 27.5
	Starting a business (rank) Score for starting a business (0–100) Procedures (number) Time (days) Cost (% of income per capita) Minimum capital (% of income per capita) Dealing with construction permits (rank) Score for dealing with construction permits (0–100) Procedures (number) Time (days) Cost (% of warehouse value) Building quality control index (0–15) Getting electricity (rank) Score for getting electricity (0–100) Procedures (number) Time (days)	162 73.22 9 43 34.7 0.0 119 65.24 16 127 2.5 7.0 91 72.96 5 66	Ease of doing business score (0–100) Getting credit (rank) Score for getting credit (0–100) Strength of legal rights index (0–12) Depth of credit information index (0–8) Credit bureau coverage (% of adults) Credit registry coverage (% of adults) Protecting minority investors (rank) Score for protecting minority investors (0–100) Extent of disclosure index (0–10) Extent of director liability index (0–10) Extent of shareholder rights index (0–10) Extent of ownership and control index (0–10) Extent of corporate transparency index (0–10) Extent of corporate transparency index (0–10) Paying taxes (rank) Score for paying taxes (0–100)	172 20.00 4 0 0.0 0.0 132 43.33 3 4 7 6 1 5	GNI per capita (USS) Population Trading across borders (rank) Score for trading across borders (0–100) Time to export Documentary compliance (hours) Border compliance (hours) Cost to export Documentary compliance (US\$) Border compliance (US\$) Time to import Documentary compliance (hours) Border compliance (hours) Cost to import Documentary compliance (hours) Border compliance (hours) Cost to import Documentary compliance (US\$) Border compliance (US\$) Score for enforcing contracts (rank) Score for enforcing contracts (0–100) Time (days)	11.5 4,390 374,681 111 68.13 38 96 28 710 36 48 75 688
	Starting a business (rank) Score for starting a business (0–100) Procedures (number) Time (days) Cost (% of income per capita) Minimum capital (% of income per capita) Dealing with construction permits (rank) Score for dealing with construction permits (0–100) Procedures (number) Time (days) Cost (% of warehouse value) Building quality control index (0–15) Getting electricity (rank) Score for getting electricity (0–100) Procedures (number) Time (days) Cost (% of income per capita) Reliability of supply and transparency of tariffs index (0–8) Registering property (rank)	162 73.22 9 43 34.7 0.0 119 65.24 16 127 2.5 7.0 91 72.96 5 66 6321.3 4	Ease of doing business score (0–100) Getting credit (rank) Score for getting credit (0–100) Strength of legal rights index (0–12) Depth of credit information index (0–8) Credit bureau coverage (% of adults) Credit registry coverage (% of adults) Protecting minority investors (rank) Score for protecting minority investors (0–100) Extent of disclosure index (0–10) Extent of shareholder suits index (0–10) Extent of shareholder suits index (0–10) Extent of corporate transparency index (0–10) Extent of roporate transparency index (0–10) Paying taxes (rank) Score for paying taxes (0–100) Payments (number per year) Time (hours per year)	172 20.00 4 0 0.0 0.0 132 43.33 3 4 7 6 1 5 2 79.90 29 147	GNI per capita (USS) Population Trading across borders (rank) Score for trading across borders (0–100) Time to export Documentary compliance (hours) Border compliance (Hours) Cost to export Documentary compliance (US\$) Border compliance (US\$) Time to import Documentary compliance (hours) Border compliance (hours) Cost to import Documentary compliance (US\$) Border compliance (US\$) Cost to import Documentary compliance (US\$) Border compliance (Hours) Border compliance (Hours) Border compliance (Hours) Cost to import (Hours) Border compliance (Hour	11.5 4,390 374,681 111 68.13 38 96 28 710 36 48 75 688 133 50.11 892 27.5 8.0
	Starting a business (rank) Score for starting a business (0–100) Procedures (number) Time (days) Cost (% of income per capita) Minimum capital (% of income per capita) Dealing with construction permits (rank) Score for dealing with construction permits (0–100) Procedures (number) Time (days) Cost (% of warehouse value) Building quality control index (0–15) Getting electricity (rank) Score for getting electricity (0–100) Procedures (number) Time (days) Cost (% of income per capita) Reliability of supply and transparency of tariffs index (0–8) Registering property (rank) Score for registering property (0–100)	162 73.22 9 43 34.7 0.0 119 65.24 16 127 2.5 7.0 91 72.96 5 66 321.3 4	Ease of doing business score (0–100) Getting credit (rank) Score for getting credit (0–100) Strength of legal rights index (0–12) Depth of credit information index (0–8) Credit bureau coverage (% of adults) Credit registry coverage (% of adults) Protecting minority investors (rank) Score for protecting minority investors (0–100) Extent of disclosure index (0–10) Extent of director liability index (0–10) Extent of shareholder suits index (0–10) Extent of ownership and control index (0–10) Extent of corporate transparency index (0–10) Paying taxes (rank) Score for paying taxes (0–100) Payments (number per year) Time (hours per year) Total tax and contribution rate (% of profit)	172 20.00 4 0 0.0 0.0 132 43.33 3 4 7 6 1 5 5 5 2 79.90 29 147 31.1	GNI per capita (USS) Population Trading across borders (rank) Score for trading across borders (0–100) Time to export Documentary compliance (hours) Border compliance (hours) Cost to export Documentary compliance (US\$) Border compliance (US\$) Border compliance (US\$) Border compliance (Hours) Documentary compliance (hours) Border compliance (hours) Cost to import Documentary compliance (US\$) Border compliance (US\$) Border compliance (US\$) Border compliance (US\$) Cost (more for enforcing contracts (0–100) Time (days) Cost (% of claim value) Quality of judicial processes index (0–18) Resolving insolvency (rank) Score for resolving insolvency (0–100)	11.5 4,390 374,681 111 68.13 38 96 28 710 36 48 75 688 133 50.11 892 27.5 8.0
	Starting a business (rank) Score for starting a business (0–100) Procedures (number) Time (days) Cost (% of income per capita) Minimum capital (% of income per capita) Dealing with construction permits (rank) Score for dealing with construction permits (0–100) Procedures (number) Time (days) Cost (% of warehouse value) Building quality control index (0–15) Getting electricity (rank) Score for getting electricity (0–100) Procedures (number) Time (days) Cost (% of income per capita) Reliability of supply and transparency of tariffs index (0–8) Registering property (rank) Score for registering property (0–100) Procedures (number) Time (days) Cost (% of income per capita) Reliability of supply and transparency of tariffs index (0–8)	162 73.22 9 43 34.7 0.0 119 65.24 16 127 7.0 91 72.96 5 66 321.3 4 135 52.42 9 60	Ease of doing business score (0–100) Getting credit (rank) Score for getting credit (0–100) Strength of legal rights index (0–12) Depth of credit information index (0–8) Credit bureau coverage (% of adults) Credit registry coverage (% of adults) Protecting minority investors (rank) Score for protecting minority investors (0–100) Extent of disclosure index (0–10) Extent of director liability index (0–10) Extent of shareholder suits index (0–10) Extent of ownership and control index (0–10) Extent of corporate transparency index (0–10) Paying taxes (rank) Score for paying taxes (0–100) Payments (number per year) Time (hours per year) Total tax and contribution rate (% of profit)	172 20.00 4 0 0.0 0.0 132 43.33 3 4 7 6 1 5 5 5 2 79.90 29 147 31.1	GNI per capita (USS) Population Trading across borders (rank) Score for trading across borders (0–100) Time to export Documentary compliance (hours) Border compliance (Hours) Cost to export Documentary compliance (USS) Border compliance (USS) Time to import Documentary compliance (hours) Border compliance (hours) Cost to import Documentary compliance (USS) Border compliance (USS) Border compliance (USS) Border compliance (USS) Sorder compliance (USS) Border	11.5 4,390 374,681 111 68.13 38 96 28 710 36 48 75 688 133 50.11 892 27.5 8.0 87 45.94 2.00 22.5
	Starting a business (rank) Score for starting a business (0–100) Procedures (number) Time (days) Cost (% of income per capita) Minimum capital (% of income per capita) Dealing with construction permits (rank) Score for dealing with construction permits (0–100) Procedures (number) Time (days) Cost (% of warehouse value) Building quality control index (0–15) Getting electricity (rank) Score for getting electricity (0–100) Procedures (number) Time (days) Cost (% of income per capita) Reliability of supply and transparency of tariffs index (0–8) Registering property (rank) Score for registering property (0–100) Procedures (number)	162 73.22 9 43 34.7 0.0 119 65.24 16 127 2.5 7.0 91 72.96 5 66 321.3 4	Ease of doing business score (0–100) Getting credit (rank) Score for getting credit (0–100) Strength of legal rights index (0–12) Depth of credit information index (0–8) Credit bureau coverage (% of adults) Credit registry coverage (% of adults) Protecting minority investors (rank) Score for protecting minority investors (0–100) Extent of disclosure index (0–10) Extent of director liability index (0–10) Extent of shareholder suits index (0–10) Extent of ownership and control index (0–10) Extent of corporate transparency index (0–10) Paying taxes (rank) Score for paying taxes (0–100) Payments (number per year) Time (hours per year) Total tax and contribution rate (% of profit)	172 20.00 4 0 0.0 0.0 132 43.33 3 4 7 6 1 5 5 5 2 79.90 29 147 31.1	GNI per capita (USS) Population Trading across borders (rank) Score for trading across borders (0–100) Time to export Documentary compliance (hours) Border compliance (hours) Cost to export Documentary compliance (US\$) Border compliance (US\$) Time to import Documentary compliance (hours) Cost to import Documentary compliance (hours) Border compliance (US\$) Score for enforcing contracts (0–100) Time (years)	11.5 4,390 374,681 111 68.13 38 96 28 710 36 48 75 688 133 50.11 892 27.5 8.0 87 45.94 2.0

BENIN Ease of doing business rank (1–190)	153		Sub-Saharan Africa Ease of doing business score (0–100)	51.42	GNI per capita (US\$) Population	800 11,175,692
` '			-	144	•	107
Starting a business (rank) Score for starting a business (0–100)	90.60	•	Getting credit (rank) Score for getting credit (0–100)	30.00	Trading across borders (rank) Score for trading across borders (0–100)	68.94
Procedures (number)	5.5		Strength of legal rights index (0–12)	6	Time to export	00.54
Time (days)	8.5		Depth of credit information index (0–8)	0	Documentary compliance (hours)	48
Cost (% of income per capita)	3.6		Credit bureau coverage (% of adults)	0.0	Border compliance (hours)	78
Minimum capital (% of income per capita)	5.2		Credit registry coverage (% of adults)	0.8	Cost to export Documentary compliance (US\$)	80
Dealing with construction permits (rank)	51		Protecting minority investors (rank)	149	Border compliance (US\$)	354
Score for dealing with construction permits (0–100)	73.95		Score for protecting minority investors (0–100)	40.00	Time to import	334
Procedures (number)	13		Extent of disclosure index (0-10)	7	Documentary compliance (hours)	59
Time (days)	88		Extent of director liability index (0-10)	1	Border compliance (hours)	82
Cost (% of warehouse value)	2.9		Ease of shareholder suits index (0–10)	5	Cost to import	110
Building quality control index (0–15)	9.0		Extent of shareholder rights index (0–10) Extent of ownership and control index (0–10)	4 3	Documentary compliance (US\$) Border compliance (US\$)	110 599
Getting electricity (rank)	176		Extent of ownership and control index (0–10) Extent of corporate transparency index (0–10)	4	Border compliance (03\$)	399
Score for getting electricity (0–100)	33.84		Extent or corporate transparency mack (or 10)	•	✓ Enforcing contracts (rank)	171
Procedures (number)	5		Paying taxes (rank)	176	Score for enforcing contracts (0–100)	37.27
Time (days)	90		Score for paying taxes (0–100)	44.73	Time (days)	750
Cost (% of income per capita)	11,987.0		Payments (number per year)	57	Cost (% of claim value)	64.7
Reliability of supply and transparency of tariffs index (0–8)	0		Time (hours per year)	270	Quality of judicial processes index (0–18)	6.5
Registering property (rank)	130		Total tax and contribution rate (% of profit) Postfiling index (0–100)	57.4 49.31	Resolving insolvency (rank)	110
Score for registering property (0–100)	54.19		rostilling index (0=100)	43.31	Score for resolving insolvency (0–100)	40.68
Procedures (number)	34.13				Time (years)	4.0
Time (days)	120				Cost (% of estate)	21.5
Cost (% of property value)	3.4				Recovery rate (cents on the dollar)	23.3
Quality of land administration index (0–30)	6.5				Strength of insolvency framework index (0–16)	9.0
BHUTAN			South Asia		GNI per capita (US\$)	2,720
Ease of doing business rank (1–190)	81		Ease of doing business score (0–100)	66.08	Population	807,610
			` '		•	
Starting a business (rank)	91		Getting credit (rank)	85	Trading across borders (rank)	28
Score for starting a business (0–100)	86.38		Score for getting credit (0–100)	55.00	Score for trading across borders (0–100)	94.25
Procedures (number)	8		Strength of legal rights index (0–12)	4 7	Time to export	0
Time (days)	12 3.5		Depth of credit information index (0–8) Credit bureau coverage (% of adults)	7 35.9	Documentary compliance (hours) Border compliance (hours)	9 5
Cost (% of income per capita) Minimum capital (% of income per capita)	0.0		Credit registry coverage (% of adults)	0.0	Cost to export	3
William capital (78 of income per capita)	0.0		creative gistry coverage (70 or addits)	0.0	Documentary compliance (US\$)	50
Dealing with construction permits (rank)	88		Protecting minority investors (rank)	125	Border compliance (US\$)	59
Score for dealing with construction permits (0–100)	68.85		Score for protecting minority investors (0–100)	46.67	Time to import	
Procedures (number)	21		Extent of disclosure index (0-10)	4	Documentary compliance (hours)	8
Time (days)	150		Extent of director liability index (0–10)	4	Border compliance (hours)	5
Cost (% of warehouse value)	1.0		Ease of shareholder suits index (0–10)	6	Cost to import	F0
Building quality control index (0–15)	12.0		Extent of shareholder rights index (0–10) Extent of ownership and control index (0–10)	4 5	Documentary compliance (US\$) Border compliance (US\$)	50 110
Getting electricity (rank)	73		Extent of corporate transparency index (0–10)	5	Border compliance (03\$)	110
Score for getting electricity (0–100)	77.39		Extent of corporate dansparency mack (or 10)	3	Enforcing contracts (rank)	28
Procedures (number)	4	~	Paying taxes (rank)	15	Score for enforcing contracts (0–100)	69.99
Time (days)	61		Score for paying taxes (0–100)	89.28	Time (days)	225
Cost (% of income per capita)	412.3		Payments (number per year)	18	Cost (% of claim value)	23.1
Reliability of supply and transparency of tariffs index (0–8)	4		Time (hours per year)	52	Quality of judicial processes index (0–18)	8.0
Registering property (rank)	54		Total tax and contribution rate (% of profit) Postfiling index (0–100)	35.3 95.50	Resolving insolvency (rank)	168
Score for registering property (0–100)	72.99		rostilling index (0=100)	93.30	Score for resolving insolvency (0–100)	0.00
Procedures (number)	3				Time (years)	no practice
Time (days)	77				Cost (% of estate)	no practice
Cost (% of property value)	5.0				Recovery rate (cents on the dollar)	0.0
Quality of land administration index (0–30)	23.5				Strength of insolvency framework index (0–16)	0.0
BOLIVIA			Latin America & Caribbean		GNI per capita (US\$)	3,130
Ease of doing business rank (1–190)	156		Ease of doing business score (0–100)	50.32	Population	11,051,600
✓ Starting a business (rank)	178		Getting credit (rank)	134	Trading across borders (rank)	96
Score for starting a business (0–100)	64.33		Score for getting credit (0–100)	35.00	Score for trading across borders (0–100)	71.59
Procedures (number)	14		Strength of legal rights index (0–12)	0	Time to export	, 1.55
Time (days)	43.5		Depth of credit information index (0-8)	7	Documentary compliance (hours)	144
Cost (% of income per capita)	46.0		Credit bureau coverage (% of adults)	52.9	Border compliance (hours)	48
Minimum capital (% of income per capita)	0.0		Credit registry coverage (% of adults)	17.6	Cost to export	
					Documentary compliance (US\$)	25
Dealing with construction permits (rank)	160		Protecting minority investors (rank)	149	Border compliance (US\$)	65
Score for dealing with construction permits (0–100) Procedures (number)	55.69 13		Score for protecting minority investors (0–100) Extent of disclosure index (0–10)	40.00	Time to import Documentary compliance (hours)	72
Time (days)	322		Extent of disclosure index (0–10) Extent of director liability index (0–10)	5	Border compliance (hours)	114
Cost (% of warehouse value)	1.3		Ease of shareholder suits index (0–10)	6	Cost to import	
Building quality control index (0-15)	7.0		Extent of shareholder rights index (0-10)	6	Documentary compliance (US\$)	30
			Extent of ownership and control index (0–10)	2	Border compliance (US\$)	315
Getting electricity (rank)	111		Extent of corporate transparency index (0–10)	4	Fuf with a sector of 12	445
Score for getting electricity (0–100) Procedures (number)	68.17		Paying taxes (rank)	100	Enforcing contracts (rank) Score for enforcing contracts (0–100)	113 54.65
Time (days)	8 42		Score for paying taxes (0–100)	186 21.62	Time (days)	54.65
			Payments (number per year)	42	Cost (% of claim value)	25.0
			,	1,025	Quality of judicial processes index (0–18)	5.5
Cost (% of income per capita) Reliability of supply and transparency of tariffs index (0–8)	691.3		Time (hours per year)	1,023	Quality of Judicial processes flues (0-10)	
Cost (% of income per capita)	691.3		Time (hours per year) Total tax and contribution rate (% of profit)	83.7	Quality of Judicial processes fluex (0–16)	
Cost (% of income per capita) Reliability of supply and transparency of tariffs index (0–8) Registering property (rank)	691.3 6				Resolving insolvency (rank)	102
Cost (% of income per capita) Reliability of supply and transparency of tariffs index (0–8) Registering property (rank) Score for registering property (0–100)	691.3 6 148 49.90		Total tax and contribution rate (% of profit)	83.7	Resolving insolvency (rank) Score for resolving insolvency (0–100)	102 42.26
Cost (% of income per capita) Reliability of supply and transparency of tariffs index (0–8) Registering property (rank) Score for registering property (0–100) Procedures (number)	691.3 6 148 49.90 7		Total tax and contribution rate (% of profit)	83.7	Resolving insolvency (rank) Score for resolving insolvency (0–100) Time (years)	102 42.26 1.8
Cost (% of income per capita) Reliability of supply and transparency of tariffs index (0–8) Registering property (rank) Score for registering property (0–100) Procedures (number) Time (days)	691.3 6 148 49.90 7 90		Total tax and contribution rate (% of profit)	83.7	Resolving insolvency (rank) Score for resolving insolvency (0–100) Time (years) Cost (% of estate)	102 42.26 1.8 14.5
Cost (% of income per capita) Reliability of supply and transparency of tariffs index (0–8) Registering property (rank) Score for registering property (0–100) Procedures (number)	691.3 6 148 49.90 7		Total tax and contribution rate (% of profit)	83.7	Resolving insolvency (rank) Score for resolving insolvency (0–100) Time (years)	102 42.26 1.8

✗ Change making it more difficult to do business

	BOSNIA AND HERZEGOVINA		Europe & Central Asia	Reform making it ea	GNI per capita (US\$)	4,940
	Ease of doing business rank (1–190)	89	Ease of doing business score (0–100)	63.82	Population	3,507,017
	Starting a business (rank)	183	Getting credit (rank)	60	Trading across borders (rank)	37
	Score for starting a business (0–100) Procedures (number)	59.57 13	Score for getting credit (0–100) Strength of legal rights index (0–12)	65.00 7	Score for trading across borders (0–100) Time to export	91.87
	Time (days)	81	Depth of credit information index (0-8)	6	Documentary compliance (hours)	4
	Cost (% of income per capita)	14.9	Credit bureau coverage (% of adults)	12.9	Border compliance (hours)	5
	Minimum capital (% of income per capita)	11.1	Credit registry coverage (% of adults)	43.7	Cost to export Documentary compliance (US\$)	92
	Dealing with construction permits (rank)	167	Protecting minority investors (rank)	72	Border compliance (US\$)	106
	Score for dealing with construction permits (0–100) Procedures (number)	53.22 16	Score for protecting minority investors (0–100) Extent of disclosure index (0–10)	58.33	Time to import	8
	Time (days)	193	Extent of disclosure index (0–10) Extent of director liability index (0–10)	6	Documentary compliance (hours) Border compliance (hours)	6
	Cost (% of warehouse value)	16.3	Ease of shareholder suits index (0-10)	5	Cost to import	
	Building quality control index (0–15)	13.0	Extent of shareholder rights index (0–10) Extent of ownership and control index (0–10)	8 6	Documentary compliance (US\$) Border compliance (US\$)	97 109
	Getting electricity (rank)	130	Extent of comporate transparency index (0–10)	7	Border compliance (03\$)	109
	Score for getting electricity (0–100)	60.26			Enforcing contracts (rank)	75
	Procedures (number) Time (days)	8 125	Paying taxes (rank) Score for paying taxes (0–100)	139 60.43	Score for enforcing contracts (0–100) Time (days)	59.67 595
	Cost (% of income per capita)	332.6	Payments (number per year)	33	Cost (% of claim value)	36.0
	Reliability of supply and transparency of tariffs index (0–8)	6	Time (hours per year)	411	Quality of judicial processes index (0–18)	10.5
	Registering property (rank)	99	Total tax and contribution rate (% of profit) Postfiling index (0–100)	23.7 47.68	Resolving insolvency (rank)	37
	Score for registering property (0–100)	61.99	rostning mack to 100)	47.00	Score for resolving insolvency (0–100)	67.83
	Procedures (number)	7			Time (years)	3.3
	Time (days)	24			Cost (% of estate)	9.0
	Cost (% of property value) Quality of land administration index (0–30)	5.2 13.0			Recovery rate (cents on the dollar) Strength of insolvency framework index (0–16)	38.9 15.0
	· · · · · · · · · · · · · · · · · · ·	15.0	Cula Cabanan Africa		, , , , , , , , , , , , , , , , , , , ,	6,820
Н	BOTSWANA Ease of doing business rank (1–190)	86	Sub-Saharan Africa Ease of doing business score (0–100)	65.40	GNI per capita (US\$) Population	2,291,661
					•	
	Starting a business (rank) Score for starting a business (0–100)	157 76.22	Getting credit (rank) Score for getting credit (0–100)	55.00	Trading across borders (rank) Score for trading across borders (0–100)	55 86.65
	Procedures (number)	9	Strength of legal rights index (0–12)	5	Time to export	00.05
	Time (days)	48	Depth of credit information index (0–8)	6	Documentary compliance (hours)	18
	Cost (% of income per capita) Minimum capital (% of income per capita)	0.6 0.0	Credit bureau coverage (% of adults) Credit registry coverage (% of adults)	53.6 0.0	Border compliance (hours) Cost to export	5
	willimum capital (// or income per capita)	0.0	Credit registry coverage (/o or addits)	0.0	Documentary compliance (US\$)	179
~	Dealing with construction permits (rank)	31	Protecting minority investors (rank)	83	Border compliance (US\$)	317
	Score for dealing with construction permits (0–100)	76.58	Score for protecting minority investors (0–100)	56.67	Time to import	2
	Procedures (number) Time (days)	15 102	Extent of disclosure index (0–10) Extent of director liability index (0–10)	7 8	Documentary compliance (hours) Border compliance (hours)	3 4
	Cost (% of warehouse value)	0.4	Ease of shareholder suits index (0-10)	3	Cost to import	
	Building quality control index (0–15)	10.5	Extent of shareholder rights index (0–10)	6	Documentary compliance (US\$)	67
	Getting electricity (rank)	133	Extent of ownership and control index (0–10) Extent of corporate transparency index (0–10)	3 7	Border compliance (US\$)	98
	Score for getting electricity (0–100)	59.43	Extent of corporate dansparency mack (o 10)	,	Enforcing contracts (rank)	134
	Procedures (number)	5	Paying taxes (rank)	51	Score for enforcing contracts (0–100)	49.99
	Time (days) Cost (% of income per capita)	77 266.5	Score for paying taxes (0–100) Payments (number per year)	80.01 34	Time (days) Cost (% of claim value)	660 39.8
	Reliability of supply and transparency of tariffs index (0–8)	0	Time (hours per year)	120	Quality of judicial processes index (0–18)	7.0
			Total tax and contribution rate (% of profit)	25.1		
	Registering property (rank) Score for registering property (0–100)	80 65.43	Postfiling index (0–100)	82.70	Resolving insolvency (rank) Score for resolving insolvency (0–100)	47.99
	Procedures (number)	4			Time (years)	1.7
	Time (days)	27			Cost (% of estate)	18.0
	Cost (% of property value) Quality of land administration index (0–30)	5.1 10.0			Recovery rate (cents on the dollar) Strength of insolvency framework index (0–16)	65.9 4.0
		10.0				
	BRAZIL Ease of doing business rank (1–190)	109	Latin America & Caribbean Ease of doing business score (0–100)	60.01	GNI per capita (US\$) Population	8,580 209,288,278
	(· · · · · · · · · · · · · · · · · ·		3 (
-	Starting a business (rank) Score for starting a business (0–100)	140 80.23	✓ Getting credit (rank) Score for getting credit (0−100)	99 50.00	Trading across borders (rank) Score for trading across borders (0–100)	106 69.85
	Procedures (number)	10.6	Strength of legal rights index (0-12)	2	Time to export	33.03
	Time (days)	20.5	Depth of credit information index (0–8)	8	Documentary compliance (hours)	12
	Cost (% of income per capita) Minimum capital (% of income per capita)	5.0 0.0	Credit bureau coverage (% of adults) Credit registry coverage (% of adults)	80.5 78.7	Border compliance (hours) Cost to export	49
	willimum capital (// or income per capita)	0.0	Credit registry coverage (/o or addits)	70.7	Documentary compliance (US\$)	226.4
	Dealing with construction permits (rank)	175	Protecting minority investors (rank)	48	Border compliance (US\$)	862
	Score for dealing with construction permits (0–100) Procedures (number)	49.86 19.2	Score for protecting minority investors (0–100) Extent of disclosure index (0–10)	65.00 5	Time to import Documentary compliance (hours)	24
	Time (days)	434	Extent of disclosure index (0–10) Extent of director liability index (0–10)	8	Border compliance (hours)	30
	Cost (% of warehouse value)	0.7	Ease of shareholder suits index (0-10)	4	Cost to import	
	Building quality control index (0–15)	9.0	Extent of shareholder rights index (0–10) Extent of ownership and control index (0–10)	7 6	Documentary compliance (US\$) Border compliance (US\$)	106.9 375
,	Getting electricity (rank)	40	Extent of corporate transparency index (0–10)	9	porder compilance (034)	3/3
Ĭ	Score for getting electricity (0–100)	84.37			Enforcing contracts (rank)	48
	Procedures (number)	4 64.4	Paying taxes (rank)	184	Score for enforcing contracts (0–100)	66.00
	Time (days) Cost (% of income per capita)	64.4 52.5	Score for paying taxes (0–100) Payments (number per year)	34.40 10	Time (days) Cost (% of claim value)	731 22.0
	Reliability of supply and transparency of tariffs index (0–8)	6	Time (hours per year)	1,958	Quality of judicial processes index (0–18)	13.1
	Paristarina managha (call)	127	Total tax and contribution rate (% of profit)	65.1	Desching inschange (m.1)	77
×	Registering property (rank) Score for registering property (0–100)	137 51.94	Postfiling index (0–100)	7.80	Resolving insolvency (rank) Score for resolving insolvency (0–100)	77 48.48
	Procedures (number)	13.6			Time (years)	40.40
	Time (days)	31.4			Cost (% of estate)	12.0
	Cost (% of property value) Quality of land administration index (0–30)	3.6 13.8			Recovery rate (cents on the dollar) Strength of insolvency framework index (0–16)	14.6 13.0
					Salanger of insolvency numbers work index (0-10)	

BRUNEI DARUSSALAM Ease of doing business rank (1–190)	55	East Asia & Pacific Ease of doing business score (0–100)	72.03	GNI per capita (US\$) Population	29,600 428,697
✓ Starting a business (rank)	16	✓ Getting credit (rank)	1	Trading across borders (rank)	149
Score for starting a business (0–100)	94.92	Score for getting credit (0–100)	100.00	Score for trading across borders (0–100)	58.70
Procedures (number)	3.5	Strength of legal rights index (0-12)	12	Time to export	
Time (days)	5.5	Depth of credit information index (0–8)	8	Documentary compliance (hours)	155
Cost (% of income per capita)	1.2	Credit bureau coverage (% of adults)	0.0	Border compliance (hours)	117
Minimum capital (% of income per capita)	0.0	Credit registry coverage (% of adults)	75.2	Cost to export	00
Dealing with construction normits (rank)	55	Drotocting minority investors (rank)	48	Documentary compliance (US\$)	90 340
Dealing with construction permits (rank) Score for dealing with construction permits (0–100)	73.49	Protecting minority investors (rank) Score for protecting minority investors (0–100)	65.00	Border compliance (US\$) Time to import	340
Procedures (number)	20	Extent of disclosure index (0–10)	4	Documentary compliance (hours)	132
Time (days)	83	Extent of director liability index (0–10)	8	Border compliance (hours)	48
Cost (% of warehouse value)	1.9	Ease of shareholder suits index (0–10)	8	Cost to import	
Building quality control index (0-15)	12.0	Extent of shareholder rights index (0-10)	7	Documentary compliance (US\$)	50
		Extent of ownership and control index (0-10)	4	Border compliance (US\$)	395
✓ Getting electricity (rank)	31	Extent of corporate transparency index (0–10)	8		
Score for getting electricity (0–100)	86.57			Enforcing contracts (rank)	67
Procedures (number)	5	Paying taxes (rank)	84	Score for enforcing contracts (0–100)	60.95
Time (days) Cost (% of income per capita)	35 40.1	Score for paying taxes (0–100) Payments (number per year)	74.03 5	Time (days) Cost (% of claim value)	540 36.6
Reliability of supply and transparency of tariffs index (0–8)	7	Time (hours per year)	52.5	Quality of judicial processes index (0–18)	10.5
iteliability of supply and transparency of tailins index (0-0)	,	Total tax and contribution rate (% of profit)	8.0	Quality of Judicial processes fildex (0-10)	10.5
Registering property (rank)	142	Postfiling index (0–100)	0.00	Resolving insolvency (rank)	64
Score for registering property (0–100)	51.48			Score for resolving insolvency (0–100)	55.11
Procedures (number)	7			Time (years)	2.5
Time (days)	298.5			Cost (% of estate)	3.5
Cost (% of property value)	0.6			Recovery rate (cents on the dollar)	47.2
Quality of land administration index (0-30)	18.0			Strength of insolvency framework index (0–16)	9.5
BULGARIA		Europe & Central Asia		GNI per capita (US\$)	7,760
Ease of doing business rank (1–190)	59	Ease of doing business score (0–100)	71.24	Population	7,075,991
Ease of doing business fank (1-150)	33		71.24	1 opulation	1,013,331
Starting a business (rank)	99	Getting credit (rank)	60	Trading across borders (rank)	21
Score for starting a business (0–100)	85.38	Score for getting credit (0–100)	65.00	Score for trading across borders (0–100)	97.41
Procedures (number)	7	Strength of legal rights index (0–12)	8	Time to export	
Time (days)	23	Depth of credit information index (0–8)	5	Documentary compliance (hours)	2
Cost (% of income per capita) Minimum capital (% of income per capita)	1.1 0.0	Credit bureau coverage (% of adults)	0.0	Border compliance (hours)	4
Minimum Capital (% of income per Capita)	0.0	Credit registry coverage (% of adults)	75.4	Cost to export Documentary compliance (US\$)	52
Dealing with construction permits (rank)	37	Protecting minority investors (rank)	33	Border compliance (US\$)	55
Score for dealing with construction permits (0–100)	75.46	Score for protecting minority investors (0–100)	68.33	Time to import	33
Procedures (number)	18	Extent of disclosure index (0–10)	10	Documentary compliance (hours)	1
Time (days)	97	Extent of director liability index (0–10)	2	Border compliance (hours)	1
Cost (% of warehouse value)	3.8	Ease of shareholder suits index (0-10)	8	Cost to import	
Building quality control index (0–15)	14.0	Extent of shareholder rights index (0–10)	8	Documentary compliance (US\$)	0
		Extent of ownership and control index (0–10)	4	Border compliance (US\$)	0
Getting electricity (rank)	147	Extent of corporate transparency index (0–10)	9		
Score for getting electricity (0–100)	54.93	Deview tower (reals)	92	Enforcing contracts (rank)	42
Procedures (number) Time (days)	6 262	Paying taxes (rank) Score for paying taxes (0—100)	72.00	Score for enforcing contracts (0–100) Time (days)	67.04 564
Cost (% of income per capita)	428.8	Payments (number per year)	14	Cost (% of claim value)	18.6
Reliability of supply and transparency of tariffs index (0–8)	6	Time (hours per year)	453	Quality of judicial processes index (0–18)	10.5
renability of supply and transparency of talling mack to by		Total tax and contribution rate (% of profit)	27.7	quality of Judicial processes mack to 107	.0.5
Registering property (rank)	67	Postfiling index (0–100)	71.02	Resolving insolvency (rank)	56
Score for registering property (0–100)	69.32			Score for resolving insolvency (0–100)	57.52
Procedures (number)	8			Time (years)	3.3
Time (days)	19			Cost (% of estate)	9.0
Cost (% of property value)	2.9			Recovery rate (cents on the dollar)	37.2
Quality of land administration index (0–30)	19.0			Strength of insolvency framework index (0–16)	12.0
BURKINA FASO		Sub-Saharan Africa		GNI per capita (US\$)	610
Ease of doing business rank (1–190)	151	Ease of doing business score (0–100)	51.57	Population	19,193,382
	70	C vil Pr (1)	444	- ! ! ! ! ! !	420
Starting a business (rank)	79	Getting credit (rank)	144 30.00	Trading across borders (rank)	120
Score for starting a business (0–100) Procedures (number)	88.19 3	Score for getting credit (0–100) Strength of legal rights index (0–12)	30.00	Score for trading across borders (0–100) Time to export	66.58
Time (days)	13	Depth of credit information index (0–12)	0	Documentary compliance (hours)	84
Cost (% of income per capita)	42.5	Credit bureau coverage (% of adults)	1.1	Border compliance (hours)	75
Minimum capital (% of income per capita)	6.6	Credit registry coverage (% of adults)	0.5	Cost to export	,,,
minimum capital (70 of meome per capita)	0.0	creativegistry coverage (70 or addits)	0.5	Documentary compliance (US\$)	86
Dealing with construction permits (rank)	58	Protecting minority investors (rank)	149	Border compliance (US\$)	261
Score for dealing with construction permits (0–100)	73.25	Score for protecting minority investors (0–100)	40.00	Time to import	
Procedures (number)	14	Extent of disclosure index (0-10)	7	Documentary compliance (hours)	96
Time (days)	121	Extent of director liability index (0–10)	1	Border compliance (hours)	102
Cost (% of warehouse value)	4.7	Ease of shareholder suits index (0–10)	5	Cost to import	40-
Building quality control index (0–15)	12.0	Extent of shareholder rights index (0–10)	4	Documentary compliance (US\$)	197
Gotting electricity (reals)	101	Extent of ownership and control index (0–10)	3	Border compliance (US\$)	265
Getting electricity (rank) Score for getting electricity (0–100)	181 29.42	Extent of corporate transparency index (0–10)	4	✓ Enforcing contracts (rank)	165
Procedures (number)	29.42	Paying taxes (rank)	153	Score for enforcing contracts (0–100)	41.05
Time (days)	169	Score for paying taxes (0–100)	55.89	Time (days)	446
Cost (% of income per capita)	9,353.5	Payments (number per year)	45	Cost (% of claim value)	81.7
Reliability of supply and transparency of tariffs index (0–8)	0	Time (hours per year)	270	Quality of judicial processes index (0–18)	7.5
		Total tax and contribution rate (% of profit)	41.3		
Registering property (rank)	145	Postfiling index (0–100)	49.31	Resolving insolvency (rank)	107
	50.47			Score for resolving insolvency (0–100)	40.90
Score for registering property (0–100)					
Score for registering property (0–100) Procedures (number)	4			Time (years)	4.0
Score for registering property (0–100) Procedures (number) Time (days)	4 67			Cost (% of estate)	21.0
Score for registering property (0–100) Procedures (number)	4				

✗ Change making it more difficult to do business

	BURUNDI		Sub-Saharan Africa		GNI per capita (US\$)	290
	Ease of doing business rank (1–190)	168	Ease of doing business score (0-100)	47.41	Population	10,864,245
-	Starting a business (rank)	17	Getting credit (rank)	178	Trading across borders (rank)	169
	Score for starting a business (0–100)	94.84	Score for getting credit (0–100)	10.00	Score for trading across borders (0–100)	47.34
	Procedures (number)	3	Strength of legal rights index (0–12)	2	Time to export	420
	Time (days) Cost (% of income per capita)	4 10.7	Depth of credit information index (0–8) Credit bureau coverage (% of adults)	0.0	Documentary compliance (hours) Border compliance (hours)	120 59
	Minimum capital (% of income per capita)	0.0	Credit bureau coverage (% of adults)	4.0	Cost to export	33
					Documentary compliance (US\$)	150
~	Dealing with construction permits (rank)	162	Protecting minority investors (rank)	132	Border compliance (US\$)	109
	Score for dealing with construction permits (0–100) Procedures (number)	55.14 15	Score for protecting minority investors (0–100) Extent of disclosure index (0–10)	43.33 8	Time to import Documentary compliance (hours)	180
	Time (days)	70	Extent of director liability index (0–10)	7	Border compliance (hours)	154
	Cost (% of warehouse value)	10.7	Ease of shareholder suits index (0-10)	2	Cost to import	
	Building quality control index (0–15)	4.0	Extent of shareholder rights index (0–10)	6	Documentary compliance (US\$)	1,025
	Getting electricity (rank)	183	Extent of ownership and control index (0–10) Extent of corporate transparency index (0–10)	1 2	Border compliance (US\$)	444
	Score for getting electricity (0–100)	26.45	Extent of corporate transparency index (0–10)	2	Enforcing contracts (rank)	158
	Procedures (number)	5	Paying taxes (rank)	138	Score for enforcing contracts (0–100)	42.97
	Time (days)	158	Score for paying taxes (0–100)	60.87	Time (days)	832
	Cost (% of income per capita) Reliability of supply and transparency of tariffs index (0–8)	13,108.3 0	Payments (number per year) Time (hours per year)	24 232	Cost (% of claim value) Quality of judicial processes index (0–18)	36.1 5.0
	reliability of supply and transparency of tariffs fluex (0–6)	U	Total tax and contribution rate (% of profit)	41.2	Quality of Judicial processes fluex (0–16)	5.0
	Registering property (rank)	97	Postfiling index (0–100)		Resolving insolvency (rank)	147
	Score for registering property (0–100)	62.58			Score for resolving insolvency (0–100)	30.61
	Procedures (number)	5			Time (years)	5.0
	Time (days)	23			Cost (% of estate)	30.0
	Cost (% of property value) Quality of land administration index (0–30)	3.1 4.5			Recovery rate (cents on the dollar) Strength of insolvency framework index (0–16)	7.5 8.5
	•	4.3			<u> </u>	
	CABO VERDE Ease of doing business rank (1–190)	131	Sub-Saharan Africa Ease of doing business score (0–100)	55.95	GNI per capita (US\$) Population	2,990 546,388
	Ease of doing business rank (1–190)	131	Ease of doing business score (0–100)	22.92	Population	540,388
	Starting a business (rank)	116	Getting credit (rank)	134	Trading across borders (rank)	114
	Score for starting a business (0–100)	83.51	Score for getting credit (0–100)	35.00	Score for trading across borders (0–100)	67.41
	Procedures (number) Time (days)	8 18	Strength of legal rights index (0–12) Depth of credit information index (0–8)	1 6	Time to export Documentary compliance (hours)	24
	Cost (% of income per capita)	14.4	Credit bureau coverage (% of adults)	0.0	Border compliance (hours)	72
	Minimum capital (% of income per capita)	0.0	Credit registry coverage (% of adults)	19.9	Cost to export	
					Documentary compliance (US\$)	125
	Dealing with construction permits (rank)	43	Protecting minority investors (rank)	165	Border compliance (US\$)	780
	Score for dealing with construction permits (0–100) Procedures (number)	75.01 16	Score for protecting minority investors (0–100) Extent of disclosure index (0–10)	36.67 1	Time to import Documentary compliance (hours)	24
	Time (days)	108	Extent of director liability index (0–10)	5	Border compliance (hours)	60
	Cost (% of warehouse value)	1.1	Ease of shareholder suits index (0-10)	6	Cost to import	
	Building quality control index (0–15)	11.0	Extent of shareholder rights index (0–10)	3	Documentary compliance (US\$)	125
	Getting electricity (rank)	155	Extent of ownership and control index (0–10) Extent of corporate transparency index (0–10)	5 2	Border compliance (US\$)	588
	Score for getting electricity (0–100)	53.50	Extent of corporate transparency index (0–10)	2	Enforcing contracts (rank)	45
	Procedures (number)	7	Paying taxes (rank)	77	Score for enforcing contracts (0–100)	66.69
	Time (days)	88	Score for paying taxes (0–100)	75.02	Time (days)	425
	Cost (% of income per capita) Reliability of supply and transparency of tariffs index (0–8)	1,127.4 2	Payments (number per year) Time (hours per year)	30 180	Cost (% of claim value) Quality of judicial processes index (0–18)	19.8 8.5
	reliability of supply and transparency of tariffs fluex (0–6)	2	Total tax and contribution rate (% of profit)	37.0	Quality of Judicial processes fildex (0–16)	0.0
	Registering property (rank)	70	Postfiling index (0–100)	80.65	Resolving insolvency (rank)	168
	Score for registering property (0–100)	66.65			Score for resolving insolvency (0–100)	0.00
	Procedures (number)	6			Time (years)	no practice
	Time (days) Cost (% of property value)	22 2.3			Cost (% of estate) Recovery rate (cents on the dollar)	no practice 0.0
	Quality of land administration index (0–30)	10.0			Strength of insolvency framework index (0–16)	0.0
	CAMBODIA		East Asia & Pacific		GNI per capita (US\$)	1,230
	Ease of doing business rank (1–190)	138	Ease of doing business score (0–100)	54.80	Population	16,005,373
	Charting a husiness (reals)	105	Catting and it (real)	22	Tradium agraes bandana (santa)	115
	Starting a business (rank) Score for starting a business (0–100)	185 52.80	Getting credit (rank) Score for getting credit (0–100)	80.00	Trading across borders (rank) Score for trading across borders (0–100)	67.28
	Procedures (number)	9	Strength of legal rights index (0–12)	10	Time to export	07.20
	Time (days)	99	Depth of credit information index (0-8)	6	Documentary compliance (hours)	132
	Cost (% of income per capita)	47.4	Credit bureau coverage (% of adults)	50.4	Border compliance (hours)	48
	Minimum capital (% of income per capita)	76.2	Credit registry coverage (% of adults)	0.0	Cost to export Documentary compliance (US\$)	100
	Dealing with construction permits (rank)	179	Protecting minority investors (rank)	110	Border compliance (US\$)	375
	Score for dealing with construction permits (0–100)	44.23	Score for protecting minority investors (0–100)	50.00	Time to import	
			Extent of disclosure index (0-10)		Documentary compliance (hours)	132
	Procedures (number)	20		6		
	Procedures (number) Time (days)	652	Extent of director liability index (0-10)	10	Border compliance (hours)	8
	Procedures (number) Time (days) Cost (% of warehouse value)	652 3.3	Extent of director liability index (0–10) Ease of shareholder suits index (0–10)	10 4	Border compliance (hours) Cost to import	
	Procedures (number) Time (days)	652	Extent of director liability index (0-10)	10	Border compliance (hours)	8 120 240
	Procedures (number) Time (days) Cost (% of warehouse value) Building quality control index (0–15) Getting electricity (rank)	652 3.3 8.0	Extent of director liability index (0–10) Ease of shareholder suits index (0–10) Extent of shareholder rights index (0–10)	10 4 1	Border compliance (hours) Cost to import Documentary compliance (US\$) Border compliance (US\$)	120 240
	Procedures (number) Time (days) Cost (% of warehouse value) Building quality control index (0–15) Getting electricity (rank) Score for getting electricity (0–100)	652 3.3 8.0 141 57.04	Extent of director liability index (0–10) Ease of shareholder suits index (0–10) Extent of shareholder rights index (0–10) Extent of ownership and control index (0–10) Extent of corporate transparency index (0–10)	10 4 1 3 6	Border compliance (hours) Cost to import Documentary compliance (US\$) Border compliance (US\$) Enforcing contracts (rank)	120 240 182
	Procedures (number) Time (days) Cost (% of warehouse value) Building quality control index (0–15) Getting electricity (rank) Score for getting electricity (0–100) Procedures (number)	652 3.3 8.0 141 57.04 4	Extent of director liability index (0–10) Ease of shareholder suits index (0–10) Extent of shareholder rights index (0–10) Extent of ownership and control index (0–10) Extent of corporate transparency index (0–10) Paying taxes (rank)	10 4 1 3 6	Border compliance (hours) Cost to import Documentary compliance (US\$) Border compliance (US\$) Enforcing contracts (rank) Score for enforcing contracts (0–100)	120 240 182 31.75
	Procedures (number) Time (days) Cost (% of warehouse value) Building quality control index (0–15) Getting electricity (rank) Score for getting electricity (0–100) Procedures (number) Time (days)	652 3.3 8.0 141 57.04 4 179	Extent of director liability index (0–10) Ease of shareholder suits index (0–10) Extent of shareholder rights index (0–10) Extent of ownership and control index (0–10) Extent of corporate transparency index (0–10) Paying taxes (rank) Score for paying taxes (0–100)	10 4 1 3 6	Border compliance (hours) Cost to import Documentary compliance (US\$) Border compliance (US\$) Enfocing contracts (rank) Score for enforcing contracts (0–100) Time (days)	120 240 182
	Procedures (number) Time (days) Cost (% of warehouse value) Building quality control index (0–15) Getting electricity (rank) Score for getting electricity (0–100) Procedures (number)	652 3.3 8.0 141 57.04 4	Extent of director liability index (0–10) Ease of shareholder suits index (0–10) Extent of shareholder rights index (0–10) Extent of ownership and control index (0–10) Extent of corporate transparency index (0–10) Paying taxes (rank) Score for paying taxes (0–100) Payments (number per year) Time (hours per year)	10 4 1 3 6 137 61.28 40 173	Border compliance (hours) Cost to import Documentary compliance (US\$) Border compliance (US\$) Enforcing contracts (rank) Score for enforcing contracts (0–100)	120 240 182 31.75 483
	Procedures (number) Time (days) Cost (% of warehouse value) Building quality control index (0–15) Getting electricity (rank) Score for getting electricity (0–100) Procedures (number) Time (days) Cost (% of income per capita) Reliability of supply and transparency of tariffs index (0–8)	652 3.3 8.0 141 57.04 4 179 1,837.4 3	Extent of director liability index (0–10) Ease of shareholder suits index (0–10) Extent of shareholder rights index (0–10) Extent of ownership and control index (0–10) Extent of corporate transparency index (0–10) Paying taxes (rank) Score for paying taxes (0–100) Payments (number per year) Time (hours per year) Total tax and contribution rate (% of profit)	10 4 1 3 6 137 61.28 40 173 21.7	Border compliance (hours) Cost to import Documentary compliance (US\$) Border compliance (US\$) Enforcing contracts (rank) Score for enforcing contracts (0–100) Time (days) Cost (% of claim value) Quality of judicial processes index (0–18)	120 240 182 31.75 483 103.4 4.5
	Procedures (number) Time (days) Cost (% of warehouse value) Building quality control index (0–15) Getting electricity (rank) Score for getting electricity (0–100) Procedures (number) Time (days) Cost (% of income per capita) Reliability of supply and transparency of tariffs index (0–8) Registering property (rank)	652 3.3 8.0 141 57.04 4 179 1,837.4 3	Extent of director liability index (0–10) Ease of shareholder suits index (0–10) Extent of shareholder rights index (0–10) Extent of ownership and control index (0–10) Extent of corporate transparency index (0–10) Paying taxes (rank) Score for paying taxes (0–100) Payments (number per year) Time (hours per year)	10 4 1 3 6 137 61.28 40 173	Border compliance (hours) Cost to import Documentary compliance (US\$) Border compliance (US\$) Enforcing contracts (rank) Score for enforcing contracts (0–100) Time (days) Cost (% of claim value) Quality of judicial processes index (0–18) Resolving insolvency (rank)	120 240 182 31.75 483 103.4 4.5
	Procedures (number) Time (days) Cost (% of warehouse value) Building quality control index (0–15) Getting electricity (rank) Score for getting electricity (0–100) Procedures (number) Time (days) Cost (% of income per capita) Reliability of supply and transparency of tariffs index (0–8) Registering property (rank) Score for registering property (0–100)	652 3.3 8.0 141 57.04 4 179 1,837.4 3	Extent of director liability index (0–10) Ease of shareholder suits index (0–10) Extent of shareholder rights index (0–10) Extent of ownership and control index (0–10) Extent of corporate transparency index (0–10) Paying taxes (rank) Score for paying taxes (0–100) Payments (number per year) Time (hours per year) Total tax and contribution rate (% of profit)	10 4 1 3 6 137 61.28 40 173 21.7	Border compliance (hours) Cost to import Documentary compliance (US\$) Border compliance (US\$) Enforcing contracts (rank) Score for enforcing contracts (0–100) Time (days) Cost (% of claim value) Quality of judicial processes index (0–18) Resolving insolvency (rank) Score for resolving insolvency (0–100)	120 240 182 31.75 483 103.4 4.5
	Procedures (number) Time (days) Cost (% of warehouse value) Building quality control index (0–15) Getting electricity (rank) Score for getting electricity (0–100) Procedures (number) Time (days) Cost (% of income per capita) Reliability of supply and transparency of tariffs index (0–8) Registering property (rank)	652 3.3 8.0 141 57.04 4 179 1,837.4 3	Extent of director liability index (0–10) Ease of shareholder suits index (0–10) Extent of shareholder rights index (0–10) Extent of ownership and control index (0–10) Extent of corporate transparency index (0–10) Paying taxes (rank) Score for paying taxes (0–100) Payments (number per year) Time (hours per year) Total tax and contribution rate (% of profit)	10 4 1 3 6 137 61.28 40 173 21.7	Border compliance (hours) Cost to import Documentary compliance (US\$) Border compliance (US\$) Enforcing contracts (rank) Score for enforcing contracts (0–100) Time (days) Cost (% of claim value) Quality of judicial processes index (0–18) Resolving insolvency (rank)	120 240 182 31.75 483 103.4 4.5
	Procedures (number) Time (days) Cost (% of warehouse value) Building quality control index (0–15) Getting electricity (rank) Score for getting electricity (0–100) Procedures (number) Time (days) Cost (% of income per capita) Registering property (rank) Score for registering property (rank) Score for registering property (0–100) Procedures (number)	652 3.3 8.0 141 57.04 4 179 1,837.4 3	Extent of director liability index (0–10) Ease of shareholder suits index (0–10) Extent of shareholder rights index (0–10) Extent of ownership and control index (0–10) Extent of corporate transparency index (0–10) Paying taxes (rank) Score for paying taxes (0–100) Payments (number per year) Time (hours per year) Total tax and contribution rate (% of profit)	10 4 1 3 6 137 61.28 40 173 21.7	Border compliance (hours) Cost to import Documentary compliance (US\$) Border compliance (US\$) Enforcing contracts (rank) Score for enforcing contracts (0–100) Time (days) Cost (% of claim value) Quality of judicial processes index (0–18) Resolving insolvency (rank) Score for resolving insolvency (0–100) Time (years)	120 240 182 31.75 483 103.4 4.5 79 48.43 6.0

✗ Change making it more difficult to do business

	CAMEROON		Sub-Saharan Africa	Reform making it ea	GNI per capita (US\$)	1,360
	Ease of doing business rank (1–190)	166	Ease of doing business score (0–100)	47.78	Population	24,053,727
V	Starting a business (rank)	92	Getting credit (rank)	73	Trading across borders (rank)	186
	Score for starting a business (0–100)	86.26	Score for getting credit (0–100)	60.00	Score for trading across borders (0–100)	15.99
	Procedures (number) Time (days)	5.5 13.5	Strength of legal rights index (0–12) Depth of credit information index (0–8)	6 6	Time to export Documentary compliance (hours)	66
	Cost (% of income per capita)	24.8	Credit bureau coverage (% of adults)	0.0	Border compliance (hours)	202
	Minimum capital (% of income per capita)	12.1	Credit registry coverage (% of adults)	11.1	Cost to export	
	Dealing with construction permits (rank)	132	Protecting minority investors (rank)	140	Documentary compliance (US\$) Border compliance (US\$)	306 983
	Score for dealing with construction permits (1–100)	62.04	Score for protecting minority investors (0–100)	41.67	Time to import	303
	Procedures (number)	15	Extent of disclosure index (0-10)	7	Documentary compliance (hours)	163
	Time (days) Cost (% of warehouse value)	135 13.4	Extent of director liability index (0–10) Ease of shareholder suits index (0–10)	1 6	Border compliance (hours) Cost to import	271
	Building quality control index (0–15)	13.4	Extent of shareholder rights index (0–10)	4	Documentary compliance (US\$)	849
			Extent of ownership and control index (0-10)	3	Border compliance (US\$)	1,407
	Getting electricity (rank)	129 61.04	Extent of corporate transparency index (0–10)	4	✓ Enforcing contracts (rank)	166
	Score for getting electricity (0–100) Procedures (number)	4	Paying taxes (rank)	182	Score for enforcing contracts (0–100)	39.91
	Time (days)	64	Score for paying taxes (0–100)	36.34	Time (days)	800
	Cost (% of income per capita)	1,552.7 0	Payments (number per year)	44 624	Cost (% of claim value)	46.6
	Reliability of supply and transparency of tariffs index (0–8)	U	Time (hours per year) Total tax and contribution rate (% of profit)	57.7	Quality of judicial processes index (0–18)	5.0
	Registering property (rank)	176	Postfiling index (0–100)	49.31	Resolving insolvency (rank)	127
	Score for registering property (0–100)	37.93			Score for resolving insolvency (0–100)	36.63
	Procedures (number)	5 81			Time (years)	2.8 33.5
	Time (days) Cost (% of property value)	18.7			Cost (% of estate) Recovery rate (cents on the dollar)	33.5 15.8
	Quality of land administration index (0–30)	7.0			Strength of insolvency framework index (0–16)	9.0
	CANADA		OECD high income		GNI per capita (US\$)	42,870
	Ease of doing business rank (1–190)	22	Ease of doing business score (0–100)	79.26	Population	36,708,083
	Starting a business (rank)	3	Getting credit (rank)	12	Trading across borders (rank)	50
	Score for starting a business (0–100)	98.23	Score for getting credit (0–100)	85.00	Score for trading across borders (0–100)	88.36
	Procedures (number) Time (days)	2	Strength of legal rights index (0–12) Depth of credit information index (0–8)	9	Time to export	1
	Cost (% of income per capita)	1.5 0.3	Credit bureau coverage (% of adults)	100.0	Documentary compliance (hours) Border compliance (hours)	1 2
	Minimum capital (% of income per capita)	0.0	Credit registry coverage (% of adults)	0.0	Cost to export	-
	5 P 44 (2 % ())	63			Documentary compliance (US\$)	156
	Dealing with construction permits (rank) Score for dealing with construction permits (0–100)	72.98	Protecting minority investors (rank) Score for protecting minority investors (0–100)	78.33	Border compliance (US\$) Time to import	167
	Procedures (number)	12	Extent of disclosure index (0–10)	8	Documentary compliance (hours)	1
	Time (days)	249	Extent of director liability index (0–10)	9	Border compliance (hours)	2
	Cost (% of warehouse value) Building quality control index (0–15)	1.8 14.0	Ease of shareholder suits index (0–10) Extent of shareholder rights index (0–10)	9 6	Cost to import Documentary compliance (US\$)	163
	building quality control index (0 15)	14.0	Extent of ownership and control index (0–10)	7	Border compliance (US\$)	172
	Getting electricity (rank)	121	Extent of corporate transparency index (0–10)	8		
	Score for getting electricity (0–100) Procedures (number)	63.78 7	Paying taxes (rank)	19	Enforcing contracts (rank) Score for enforcing contracts (0–100)	96 57.13
	Time (days)	137	Score for paying taxes (0–100)	88.05	Time (days)	910
	Cost (% of income per capita)	119.8	Payments (number per year)	8	Cost (% of claim value)	22.3
	Reliability of supply and transparency of tariffs index (0–8)	6	Time (hours per year) Total tax and contribution rate (% of profit)	131 20.5	Quality of judicial processes index (0–18)	11.0
	Registering property (rank)	34	Postfiling index (0–100)	73.23	Resolving insolvency (rank)	13
	Score for registering property (0–100)	79.31			Score for resolving insolvency (0–100)	81.46
	Procedures (number) Time (days)	5 4			Time (upare)	
	Cost (% of property value)				Time (years)	0.8
		2.9			Cost (% of estate)	7.0
	Quality of land administration index (0–30)	2.9 21.5				
	Quality of land administration index (0–30) CENTRAL AFRICAN REPUBLIC	21.5	Sub-Saharan Africa		Cost (% of estate) Recovery rate (cents on the dollar)	7.0 87.5 11.0 390
	Quality of land administration index (0–30)		Sub-Saharan Africa Ease of doing business score (0–100)	36.90	Cost (⁵ W of estate) Recovery rate (cents on the dollar) Strength of insolvency framework index (0–16)	7.0 87.5 11.0
✓	Quality of land administration index (0–30) CENTRAL AFRICAN REPUBLIC Ease of doing business rank (1–190) Starting a business (rank)	21.5 183	Ease of doing business score (0–100) Getting credit (rank)	144	Cost (% of estate) Recovery rate (cents on the dollar) Strength of insolvency framework index (0–16) GNI per capita (USS) Population Trading across borders (rank)	7.0 87.5 11.0 390 4,659,080
✓	Quality of land administration index (0–30) CENTRAL AFRICAN REPUBLIC Ease of doing business rank (1–190) Starting a business (rank) Score for starting a business (0–100)	21.5 183 181 60.90	Ease of doing business score (0–100) Getting credit (rank) Score for getting credit (0–100)	144 30.00	Cost (% of estate) Recovery rate (cents on the dollar) Strength of insolvency framework index (0–16) GNI per capita (USS) Population Trading across borders (rank) Score for trading across borders (0–100)	7.0 87.5 11.0 390 4,659,080
~	Quality of land administration index (0–30) CENTRAL AFRICAN REPUBLIC Ease of doing business rank (1–190) Starting a business (rank)	21.5 183 181 60.90 10	Ease of doing business score (0–100) Getting credit (rank) Score for getting credit (0–100) Strength of legal rights index (0–12)	144	Cost (% of estate) Recovery rate (cents on the dollar) Strength of insolvency framework index (0–16) GNI per capita (US\$) Population Trading across borders (rank) Score for trading across borders (0–100) Time to export	7.0 87.5 11.0 390 4,659,080 163 52.36
~	Quality of land administration index (0–30) CENTRAL AFRICAN REPUBLIC Ease of doing business rank (1–190) Starting a business (rank) Score for starting a business (0–100) Procedures (number) Time (days) Cost (% of income per capita)	21.5 183 181 60.90 10 22 143.4	Ease of doing business score (0–100) Getting credit (rank) Score for getting credit (0–100) Strength of legal rights index (0–12) Depth of credit information index (0–8) Credit bureau coverage (% of adults)	144 30.00 6 0 0.0	Cost (% of estate) Recovery rate (cents on the dollar) Strength of insolvency framework index (0–16) GNI per capita (USS) Population Trading across borders (rank) Score for trading across borders (0–100) Time to export Documentary compliance (hours) Border compliance (hours)	7.0 87.5 11.0 390 4,659,080
~	Quality of land administration index (0–30) CENTRAL AFRICAN REPUBLIC Ease of doing business rank (1–190) Starting a business (rank) Score for starting a business (0–100) Procedures (number) Time (days)	21.5 183 181 60.90 10 22	Ease of doing business score (0–100) Getting credit (rank) Score for getting credit (0–100) Strength of legal rights index (0–12) Depth of credit information index (0–8)	144 30.00 6 0	Cost (% of estate) Recovery rate (cents on the dollar) Strength of insolvency framework index (0–16) GNI per capita (USS) Population Trading across borders (rank) Score for trading across borders (0–100) Time to export Documentary compliance (hours) Border compliance (hours) Cost to export	7.0 87.5 11.0 390 4,659,080 163 52.36 48
~	Quality of land administration index (0–30) CENTRAL AFRICAN REPUBLIC Ease of doing business rank (1–190) Starting a business (rank) Score for starting a business (0–100) Procedures (number) Time (days) Cost (% of income per capita) Minimum capital (% of income per capita)	21.5 183 181 60.90 10 22 143.4 40.7	Ease of doing business score (0–100) Getting credit (rank) Score for getting credit (0–100) Strength of legal rights index (0–12) Depth of credit information index (0–8) Credit bureau coverage (% of adults) Credit registry coverage (% of adults)	144 30.00 6 0 0.0 4.6	Cost (% of estate) Recovery rate (cents on the dollar) Strength of insolvency framework index (0–16) GNI per capita (US\$) Population Trading across borders (rank) Score for trading across borders (0–100) Time to export Documentary compliance (hours) Border compliance (hours) Cost to export Documentary compliance (US\$)	7.0 87.5 11.0 390 4,659,080 163 52.36 48 141
■	Quality of land administration index (0–30) CENTRAL AFRICAN REPUBLIC Ease of doing business rank (1–190) Starting a business (rank) Score for starting a business (0–100) Procedures (number) Time (days) Cost (% of income per capita) Minimum capital (% of income per capita) Dealing with construction permits (rank) Score for dealing with construction permits (0–100)	21.5 183 181 60.90 10 22 143.4	Ease of doing business score (0–100) Getting credit (rank) Score for getting credit (0–100) Strength of legal rights index (0–12) Depth of credit information index (0–8) Credit bureau coverage (% of adults) Credit registry coverage (% of adults) Protecting minority investors (rank) Score for protecting minority investors (0–100)	144 30.00 6 0 0.0	Cost (% of estate) Recovery rate (cents on the dollar) Strength of insolvency framework index (0–16) GNI per capita (USS) Population Trading across borders (rank) Score for trading across borders (0–100) Time to export Documentary compliance (hours) Border compliance (hours) Cost to export	7.0 87.5 11.0 390 4,659,080 163 52.36 48
~	Quality of land administration index (0–30) CENTRAL AFRICAN REPUBLIC Ease of doing business rank (1–190) Starting a business (rank) Score for starting a business (0–100) Procedures (number) Time (days) Cost (% of income per capita) Minimum capital (% of income per capita) Dealing with construction permits (rank) Score for dealing with construction permits (0–100) Procedures (number)	21.5 183 181 60.90 10 22 143.4 40.7 181 40.75 16	Ease of doing business score (0–100) Getting credit (rank) Score for getting credit (0–100) Strength of legal rights index (0–12) Depth of credit information index (0–8) Credit bureau coverage (% of adults) Credit registry coverage (% of adults) Protecting minority investors (rank) Score for protecting minority investors (0–100) Extent of disclosure index (0–10)	144 30.00 6 0 0.0 4.6 149 40.00 7	Cost (% of estate) Recovery rate (cents on the dollar) Strength of insolvency framework index (0–16) GNI per capita (US\$) Population Trading across borders (rank) Score for trading across borders (0–100) Time to export Documentary compliance (hours) Border compliance (hours) Cost to export Documentary compliance (US\$) Border compliance (US\$) Time to import Documentary compliance (hours)	7.0 87.5 11.0 390 4,659,080 163 52.36 48 141 60 280
~	Quality of land administration index (0–30) CENTRAL AFRICAN REPUBLIC Ease of doing business rank (1–190) Starting a business (rank) Score for starting a business (0–100) Procedures (number) Time (days) Cost (% of income per capita) Minimum capital (% of income per capita) Dealing with construction permits (rank) Score for dealing with construction permits (0–100) Procedures (number) Time (days)	21.5 183 181 60.90 10 22 143.4 40.7 181 40.75 16 219	Ease of doing business score (0–100) Getting credit (rank) Score for getting credit (0–100) Strength of legal rights index (0–12) Depth of credit information index (0–8) Credit bureau coverage (% of adults) Credit registry coverage (% of adults) Protecting minority investors (rank) Score for protecting minority investors (0–100) Extent of disclosure index (0–10) Extent of director liability index (0–10)	144 30.00 6 0 0.0 4.6 149 40.00 7	Cost (% of estate) Recovery rate (cents on the dollar) Strength of insolvency framework index (0–16) GNI per capita (USS) Population Trading across borders (rank) Score for trading across borders (0–100) Time to export Documentary compliance (hours) Border compliance (hours) Cost to export Documentary compliance (USS) Border compliance (USS) Time to import Documentary compliance (hours) Border compliance (hours)	7.0 87.5 11.0 390 4,659,080 163 52.36 48 141 60 280
~	Quality of land administration index (0–30) CENTRAL AFRICAN REPUBLIC Ease of doing business rank (1–190) Starting a business (rank) Score for starting a business (0–100) Procedures (number) Time (days) Cost (% of income per capita) Minimum capital (% of income per capita) Dealing with construction permits (rank) Score for dealing with construction permits (0–100) Procedures (number)	21.5 183 181 60.90 10 22 143.4 40.7 181 40.75 16	Ease of doing business score (0–100) Getting credit (rank) Score for getting credit (0–100) Strength of legal rights index (0–12) Depth of credit information index (0–8) Credit bureau coverage (% of adults) Credit registry coverage (% of adults) Protecting minority investors (rank) Score for protecting minority investors (0–100) Extent of disclosure index (0–10) Ease of shareholder suits index (0–10) Extent of shareholder rights index (0–10) Extent of shareholder rights index (0–10)	144 30.00 6 0 0.0 4.6 149 40.00 7 1 5 4	Cost (% of estate) Recovery rate (cents on the dollar) Strength of insolvency framework index (0–16) GNI per capita (US\$) Population Trading across borders (rank) Score for trading across borders (0–100) Time to export Documentary compliance (hours) Border compliance (hours) Cost to export Documentary compliance (US\$) Border compliance (US\$) Time to import Documentary compliance (hours) Border compliance (hours) Cost to import Documentary compliance (hours) Cost to import Documentary compliance (bours)	7.0 87.5 11.0 390 4,659,080 163 52.36 48 141 60 280
~	Quality of land administration index (0–30) CENTRAL AFRICAN REPUBLIC Ease of doing business rank (1–190) Starting a business (rank) Score for starting a business (0–100) Procedures (number) Time (days) Cost (% of income per capita) Minimum capital (% of income per capita) Dealing with construction permits (rank) Score for dealing with construction permits (0–100) Procedures (number) Time (days) Cost (% of warehouse value) Building quality control index (0–15)	21.5 183 181 60.90 10 22 143.4 40.7 181 40.75 6.0	Ease of doing business score (0–100) Getting credit (rank) Score for getting credit (0–100) Strength of legal rights index (0–12) Depth of credit information index (0–8) Credit bureau coverage (% of adults) Credit registry coverage (% of adults) Protecting minority investors (rank) Score for protecting minority investors (0–100) Extent of disclosure index (0–10) Extent of director liability index (0–10) Extent of shareholder suits index (0–10) Extent of shareholder rights index (0–10) Extent of swareholder rights index (0–10) Extent of swareholder rights index (0–10)	144 30.00 6 0 0.0 4.6 149 40.00 7 1 5 4 3	Cost (% of estate) Recovery rate (cents on the dollar) Strength of insolvency framework index (0–16) GNI per capita (USS) Population Trading across borders (rank) Score for trading across borders (0–100) Time to export Documentary compliance (hours) Border compliance (hours) Cost to export Documentary compliance (US\$) Border compliance (US\$) Time to import Documentary compliance (hours) Border compliance (hours) Cost to import	7.0 87.5 11.0 390 4,659,080 163 52.36 48 141 60 280
~	Quality of land administration index (0–30) CENTRAL AFRICAN REPUBLIC Ease of doing business rank (1–190) Starting a business (rank) Score for starting a business (0–100) Procedures (number) Time (days) Cost (% of income per capita) Minimum capital (% of income per capita) Dealing with construction permits (rank) Score for dealing with construction permits (0–100) Procedures (number) Time (days) Cost (% of warehouse value) Building quality control index (0–15) Getting electricity (rank)	21.5 183 181 60.90 10 22 143.4 40.7 181 40.75 16 219 15.5 6.0	Ease of doing business score (0–100) Getting credit (rank) Score for getting credit (0–100) Strength of legal rights index (0–12) Depth of credit information index (0–8) Credit bureau coverage (% of adults) Credit registry coverage (% of adults) Protecting minority investors (rank) Score for protecting minority investors (0–100) Extent of disclosure index (0–10) Ease of shareholder suits index (0–10) Extent of shareholder rights index (0–10) Extent of shareholder rights index (0–10)	144 30.00 6 0 0.0 4.6 149 40.00 7 1 5 4	Cost (% of estate) Recovery rate (cents on the dollar) Strength of insolvency framework index (0–16) GNI per capita (USS) Population Trading across borders (rank) Score for trading across borders (0–100) Time to export Documentary compliance (hours) Border compliance (hours) Cost to export Documentary compliance (USS) Time to import Documentary compliance (hours) Border compliance (hours) Cost to import Documentary compliance (hours) Border compliance (hours) Cost to import Documentary compliance (USS) Border compliance (USS) Border compliance (USS)	7.0 87.5 11.0 390 4,659,080 163 52.36 48 141 60 280 120 122 500 709
~	Quality of land administration index (0–30) CENTRAL AFRICAN REPUBLIC Ease of doing business rank (1–190) Starting a business (rank) Score for starting a business (0–100) Procedures (number) Time (days) Cost (% of income per capita) Minimum capital (% of income per capita) Dealing with construction permits (rank) Score for dealing with construction permits (0–100) Procedures (number) Time (days) Cost (% of warehouse value) Building quality control index (0–15)	21.5 183 181 60.90 10 22 143.4 40.7 181 40.75 16 219 15.5 6.0	Ease of doing business score (0–100) Getting credit (rank) Score for getting credit (0–100) Strength of legal rights index (0–12) Depth of credit information index (0–8) Credit bureau coverage (% of adults) Credit registry coverage (% of adults) Protecting minority investors (rank) Score for protecting minority investors (0–100) Extent of disclosure index (0–10) Extent of director liability index (0–10) Extent of shareholder suits index (0–10) Extent of shareholder rights index (0–10) Extent of swareholder rights index (0–10) Extent of swareholder rights index (0–10)	144 30.00 6 0 0.0 4.6 149 40.00 7 1 5 4 3	Cost (% of estate) Recovery rate (cents on the dollar) Strength of insolvency framework index (0–16) GNI per capita (US\$) Population Trading across borders (rank) Score for trading across borders (0–100) Time to export Documentary compliance (hours) Border compliance (hours) Cost to export Documentary compliance (US\$) Border compliance (US\$) Time to import Documentary compliance (hours) Border compliance (hours) Cost to import Documentary compliance (hours) Cost to import Documentary compliance (bours)	7.0 87.5 11.0 390 4,659,080 163 52.36 48 141 60 280 120 122 500
~	Quality of land administration index (0–30) CENTRAL AFRICAN REPUBLIC Ease of doing business rank (1–190) Starting a business (rank) Score for starting a business (0–100) Procedures (number) Time (days) Cost (% of income per capita) Minimum capital (% of income per capita) Dealing with construction permits (rank) Score for dealing with construction permits (0–100) Procedures (number) Time (days) Cost (% of warehouse value) Building quality control index (0–15) Getting electricity (rank) Score for getting electricity (0–100) Procedures (number) Time (days)	21.5 183 181 60.90 10 22 143.4 40.7 181 40.75 16 219 15.5 6.0 184 24.64 7 98	Ease of doing business score (0–100) Getting credit (rank) Score for getting credit (0–100) Strength of legal rights index (0–12) Depth of credit information index (0–8) Credit bureau coverage (% of adults) Credit registry coverage (% of adults) Protecting minority investors (rank) Score for protecting minority investors (0–100) Extent of disclosure index (0–10) Extent of director liability index (0–10) Extent of shareholder suits index (0–10) Extent of ownership and control index (0–10) Extent of covership and control index (0–10) Extent of corporate transparency index (0–10) Paying taxes (rank) Score for paying taxes (0–100)	144 30.00 6 0 0.0 4.6 149 40.00 7 1 5 4 3 4	Cost (% of estate) Recovery rate (cents on the dollar) Strength of insolvency framework index (0–16) GNI per capita (USS) Population Trading across borders (rank) Score for trading across borders (0–100) Time to export Documentary compliance (hours) Border compliance (hours) Cost to export Documentary compliance (USS) Border compliance (USS) Time to import Documentary compliance (hours) Border compliance (hours) Cost to import Documentary compliance (USS) Border compliance (hours) Cost to import Documentary compliance (USS) Border compliance (USS) Enforcing contracts (rank) Score for enforcing contracts (0–100) Time (days)	7.0 87.5 11.0 390 4,659,080 163 52.36 48 141 60 280 120 122 500 709
~	Quality of land administration index (0–30) CENTRAL AFRICAN REPUBLIC Ease of doing business rank (1–190) Starting a business ((ank) Score for starting a business (0–100) Procedures (number) Time (days) Cost (% of income per capita) Minimum capital (% of income per capita) Dealing with construction permits (rank) Score for dealing with construction permits (0–100) Procedures (number) Time (days) Cost (% of warehouse value) Building quality control index (0–15) Getting electricity (rank) Score for getting electricity (0–100) Procedures (number) Time (days) Cost (% of income per capita)	21.5 183 181 60.90 10 22 143.4 40.75 16 219 15.5 6.0 184 24.64 7 98 11,557.5	Ease of doing business score (0–100) Getting credit (rank) Score for getting credit (0–100) Strength of legal rights index (0–12) Depth of credit information index (0–8) Credit bureau coverage (% of adults) Credit registry coverage (% of adults) Protecting minority investors (rank) Score for protecting minority investors (0–100) Extent of disclosure index (0–10) Extent of director liability index (0–10) Extent of shareholder suits index (0–10) Extent of shareholder rights index (0–10) Extent of corporate transparency index (0–10) Extent of corporate transparency index (0–10) Paying taxes (rank) Score for paying taxes (0–100) Payments (number per year)	144 30.00 6 0 0.0 4.6 149 40.00 7 1 5 4 3 4 187 18.89 56	Cost (% of estate) Recovery rate (cents on the dollar) Strength of insolvency framework index (0–16) GNI per capita (USS) Population Trading across borders (rank) Score for trading across borders (0–100) Time to export Documentary compliance (hours) Border compliance (hours) Cost to export Documentary compliance (USS) Border compliance (USS) Time to import Documentary compliance (hours) Border compliance (hours) Cost to import Documentary compliance (USS) Border compliance (USS) Border compliance (USS) Enforcing contracts (rank) Score for enforcing contracts (0–100) Time (days) Cost (% of daim value)	7.0 87.5 11.0 390 4,659,080 163 52.36 48 141 60 280 120 122 500 709 183 31.39 660 82.0
~	Quality of land administration index (0–30) CENTRAL AFRICAN REPUBLIC Ease of doing business rank (1–190) Starting a business (rank) Score for starting a business (0–100) Procedures (number) Time (days) Cost (% of income per capita) Minimum capital (% of income per capita) Dealing with construction permits (rank) Score for dealing with construction permits (0–100) Procedures (number) Time (days) Cost (% of warehouse value) Building quality control index (0–15) Getting electricity (rank) Score for getting electricity (0–100) Procedures (number) Time (days)	21.5 183 181 60.90 10 22 143.4 40.7 181 40.75 16 219 15.5 6.0 184 24.64 7 98	Ease of doing business score (0–100) Getting credit (rank) Score for getting credit (0–100) Strength of legal rights index (0–12) Depth of credit information index (0–8) Credit bureau coverage (% of adults) Credit registry coverage (% of adults) Protecting minority investors (rank) Score for protecting minority investors (0–100) Extent of disclosure index (0–10) Extent of director liability index (0–10) Extent of shareholder suits index (0–10) Extent of ownership and control index (0–10) Extent of covership and control index (0–10) Extent of corporate transparency index (0–10) Paying taxes (rank) Score for paying taxes (0–100)	144 30.00 6 0 0.0 4.6 149 40.00 7 1 5 4 3 4	Cost (% of estate) Recovery rate (cents on the dollar) Strength of insolvency framework index (0–16) GNI per capita (USS) Population Trading across borders (rank) Score for trading across borders (0–100) Time to export Documentary compliance (hours) Border compliance (hours) Cost to export Documentary compliance (USS) Border compliance (USS) Time to import Documentary compliance (hours) Border compliance (hours) Cost to import Documentary compliance (USS) Border compliance (hours) Cost to import Documentary compliance (USS) Border compliance (USS) Enforcing contracts (rank) Score for enforcing contracts (0–100) Time (days)	7.0 87.5 11.0 390 4,659,080 163 52.36 48 141 60 280 120 122 500 709
~	Quality of land administration index (0–30) CENTRAL AFRICAN REPUBLIC Ease of doing business rank (1–190) Starting a business (rank) Score for starting a business (0–100) Procedures (number) Time (days) Cost (% of income per capita) Minimum capital (% of income per capita) Dealing with construction permits (rank) Score for dealing with construction permits (0–100) Procedures (number) Time (days) Cost (% of warehouse value) Building quality control index (0–15) Getting electricity (rank) Score for getting electricity (0–100) Procedures (number) Time (days) Cost (% of income per capita) Reliability of supply and transparency of tariffs index (0–8) Registering property (rank)	21.5 183 181 60.90 10 22 143.4 40.75 16 219 15.5 6.0 184 24.64 7 98 11,557.5 0	Ease of doing business score (0–100) Getting credit (rank) Score for getting credit (0–100) Strength of legal rights index (0–12) Depth of credit information index (0–8) Credit bureau coverage (% of adults) Credit registry coverage (% of adults) Protecting minority investors (rank) Score for protecting minority investors (0–100) Extent of disclosure index (0–10) Extent of disclosure index (0–10) Extent of shareholder suits index (0–10) Extent of shareholder suits index (0–10) Extent of corporate transparency index (0–10) Paying taxes (rank) Score for paying taxes (0–100) Payments (number per year) Time (hours per year)	144 30.00 6 0 0.0 4.6 149 40.00 7 1 5 4 3 4 187 18.89 56 483	Cost (% of estate) Recovery rate (cents on the dollar) Strength of insolvency framework index (0–16) GNI per capita (USS) Population Trading across borders (rank) Score for trading across borders (0–100) Time to export Documentary compliance (hours) Border compliance (hours) Cost to export Documentary compliance (US\$) Border compliance (US\$) Time to import Documentary compliance (hours) Border compliance (hours) Cost to import Documentary compliance (hours) Border compliance (hours) Cost to import Documentary compliance (US\$) Border compliance (US\$) Border compliance (US\$) Cost (of import Documentary compliance (US\$) Border compliance (US\$)	7.0 87.5 11.0 390 4,659,080 163 52.36 48 141 60 280 120 122 500 709 183 31.39 660 82.0 5.5
~	Quality of land administration index (0–30) CENTRAL AFRICAN REPUBLIC Ease of doing business rank (1–190) Starting a business (rank) Score for starting a business (0–100) Procedures (number) Time (days) Cost (% of income per capita) Minimum capital (% of income per capita) Dealing with construction permits (rank) Score for dealing with construction permits (0–100) Procedures (number) Time (days) Cost (% of warehouse value) Building quality control index (0–15) Getting electricity (rank) Score for getting electricity (0–100) Procedures (number) Time (days) Cost (% of income per capita) Reliability of supply and transparency of tariffs index (0–8) Registering property (rank) Score for registering property (0–100)	21.5 183 181 60.90 10 22 143.4 40.7 181 40.75 16 219 15.5 6.0 184 24.64 7 9 11,557.5 0	Ease of doing business score (0–100) Getting credit (rank) Score for getting credit (0–100) Strength of legal rights index (0–12) Depth of credit information index (0–8) Credit bureau coverage (% of adults) Credit registry coverage (% of adults) Protecting minority investors (rank) Score for protecting minority investors (0–100) Extent of disclosure index (0–10) Extent of director liability index (0–10) Extent of shareholder suits index (0–10) Extent of ownership and control index (0–10) Extent of corporate transparency index (0–10) Extent of corporate transparency index (0–10) Paying taxes (rank) Score for paying taxes (0–100) Payments (number per year) Time (hours per year) Total tax and contribution rate (% of profit)	144 30.00 6 0 0.0 4.6 149 40.00 7 1 5 4 3 4 187 18.89 56 483 73.3	Cost (% of estate) Recovery rate (cents on the dollar) Strength of insolvency framework index (0–16) GNI per capita (US\$) Population Trading across borders (rank) Score for trading across borders (0–100) Time to export Documentary compliance (hours) Border compliance (hours) Cost to export Documentary compliance (US\$) Border compliance (US\$) Time to import Documentary compliance (hours) Border compliance (hours) Cost to import Documentary compliance (hours) Border compliance (US\$) Border compliance (US\$) Border compliance (US\$) Sorte to import Documentary compliance (US\$) Border compliance (US\$) Score for enforcing contracts (0–100) Time (days) Cost (% of claim value) Quality of judicial processes index (0–18) Resolving insolvency (rank) Score for resolving insolvency (0–100)	7.0 87.5 11.0 390 4,659,080 163 52,36 48 141 60 280 122 500 709 183 31,39 660 82,0 5.5
	Quality of land administration index (0–30) CENTRAL AFRICAN REPUBLIC Ease of doing business rank (1–190) Starting a business (rank) Score for starting a business (0–100) Procedures (number) Time (days) Cost (% of income per capita) Minimum capital (% of income per capita) Dealing with construction permits (rank) Score for dealing with construction permits (0–100) Procedures (number) Time (days) Cost (% of warehouse value) Building quality control index (0–15) Getting electricity (rank) Score for getting electricity (0–100) Procedures (number) Time (days) Cost (% of income per capita) Reliability of supply and transparency of tariffs index (0–8) Registering property (rank)	21.5 183 181 60.90 10 22 143.4 40.75 16 219 15.5 6.0 184 24.64 7 98 11,557.5 0	Ease of doing business score (0–100) Getting credit (rank) Score for getting credit (0–100) Strength of legal rights index (0–12) Depth of credit information index (0–8) Credit bureau coverage (% of adults) Credit registry coverage (% of adults) Protecting minority investors (rank) Score for protecting minority investors (0–100) Extent of disclosure index (0–10) Extent of director liability index (0–10) Extent of shareholder suits index (0–10) Extent of ownership and control index (0–10) Extent of corporate transparency index (0–10) Extent of corporate transparency index (0–10) Paying taxes (rank) Score for paying taxes (0–100) Payments (number per year) Time (hours per year) Total tax and contribution rate (% of profit)	144 30.00 6 0 0.0 4.6 149 40.00 7 1 5 4 3 4 187 18.89 56 483 73.3	Cost (% of estate) Recovery rate (cents on the dollar) Strength of insolvency framework index (0–16) GNI per capita (USS) Population Trading across borders (rank) Score for trading across borders (0–100) Time to export Documentary compliance (hours) Border compliance (hours) Cost to export Documentary compliance (US\$) Border compliance (US\$) Time to import Documentary compliance (hours) Border compliance (hours) Cost to import Documentary compliance (hours) Border compliance (hours) Cost to import Documentary compliance (US\$) Border compliance (US\$) Border compliance (US\$) Cost (of import Documentary compliance (US\$) Border compliance (US\$)	7.0 87.5 11.0 390 4,659,080 163 52.36 48 141 60 280 120 122 500 709 183 31.39 660 82.0 5.5
	Quality of land administration index (0–30) CENTRAL AFRICAN REPUBLIC Ease of doing business rank (1–190) Starting a business (rank) Score for starting a business (0–100) Procedures (number) Time (days) Cost (% of income per capita) Minimum capital (% of income per capita) Dealing with construction permits (rank) Score for dealing with construction permits (0–100) Procedures (number) Time (days) Cost (% of warehouse value) Building quality control index (0–15) Getting electricity (rank) Score for getting electricity (0–100) Procedures (number) Time (days) Cost (% of income per capita) Reliability of supply and transparency of tariffs index (0–8) Registering property (rank) Score for registering property (0–100) Procedures (number)	21.5 183 181 60.90 10 22 143.4 40.7 181 40.75 16 219 15.5 6.0 184 24.64 7 98 11,557.5 0 172 41.94 5	Ease of doing business score (0–100) Getting credit (rank) Score for getting credit (0–100) Strength of legal rights index (0–12) Depth of credit information index (0–8) Credit bureau coverage (% of adults) Credit registry coverage (% of adults) Protecting minority investors (rank) Score for protecting minority investors (0–100) Extent of disclosure index (0–10) Extent of director liability index (0–10) Extent of shareholder suits index (0–10) Extent of ownership and control index (0–10) Extent of corporate transparency index (0–10) Extent of corporate transparency index (0–10) Paying taxes (rank) Score for paying taxes (0–100) Payments (number per year) Time (hours per year) Total tax and contribution rate (% of profit)	144 30.00 6 0 0.0 4.6 149 40.00 7 1 5 4 3 4 187 18.89 56 483 73.3	Cost (% of estate) Recovery rate (cents on the dollar) Strength of insolvency framework index (0–16) GNI per capita (USS) Population Trading across borders (rank) Score for trading across borders (0–100) Time to export Documentary compliance (hours) Border compliance (hours) Cost to export Documentary compliance (USS) Bine to import Documentary compliance (hours) Border compliance (USS) Time to import Documentary compliance (hours) Cost to import Documentary compliance (USS) Border compliance (USS) V Enforcing contracts (rank) Score for enforcing contracts (0–100) Time (days) Cost (% of claim value) Quality of judicial processes index (0–18) Resolving insolvency (rank) Score for resolving insolvency (0–100) Time (years)	7.0 87.5 11.0 390 4,659,080 163 52.36 48 141 60 280 120 122 500 709 183 31.39 660 82.0 5.5

Note: Most indicator sets refer to a case scenario in the largest business city of an economy, though for 11 economies the data are a population-weighted average for the two largest business cities. For some indicators a result of "no practice" may be recorded for an economy; see the data notes for more details. In starting a business, procedures (number), time (days) and cost (% of income per capita) are calculated as the average of both men and women. For the postfiling index, a result of "not applicable" may be recorded for an economy.

✗ Change making it more difficult to do business

CHAD		Sub-Saharan Africa		GNI per capita (US\$)	630
Ease of doing business rank (1–190)	181	Ease of doing business score (0–100)	39.36	Population	14,899,994
✓ Starting a business (rank)	186	Getting credit (rank)	144	Trading across borders (rank)	172
Score for starting a business (0–100)	52.09	Score for getting credit (0–100)	30.00	Score for trading across borders (0–100)	40.12
Procedures (number)	8	Strength of legal rights index (0–12)	6	Time to export	
Time (days) Cost (% of income per capita)	58 172.3	Depth of credit information index (0–8)	0 0.0	Documentary compliance (hours) Border compliance (hours)	87 106
Minimum capital (% of income per capita)	26.0	Credit bureau coverage (% of adults) Credit registry coverage (% of adults)	2.6	Cost to export	100
William capital (70 of income per capita)	20.0	create registry coverage (70 or addis)	2.0	Documentary compliance (US\$)	188
Dealing with construction permits (rank)	153	Protecting minority investors (rank)	161	Border compliance (US\$)	319
Score for dealing with construction permits (0–100)	56.72	Score for protecting minority investors (0–100)	38.33	Time to import	472
Procedures (number) Time (days)	13 226	Extent of disclosure index (0–10) Extent of director liability index (0–10)	7 1	Documentary compliance (hours) Border compliance (hours)	172 242
Cost (% of warehouse value)	12.0	Ease of shareholder suits index (0–10)	4	Cost to import	242
Building quality control index (0–15)	11.5	Extent of shareholder rights index (0–10)	4	Documentary compliance (US\$)	500
		Extent of ownership and control index (0-10)	3	Border compliance (US\$)	669
Getting electricity (rank)	177	Extent of corporate transparency index (0–10)	4	4 Forfamilian and the formula	152
Score for getting electricity (0–100) Procedures (number)	32.17 6	Paying taxes (rank)	188	✓ Enforcing contracts (rank) Score for enforcing contracts (0−100)	153 45.51
Time (days)	67	Score for paying taxes (0–100)	17.92	Time (days)	743
Cost (% of income per capita)	9,916.3	Payments (number per year)	54	Cost (% of claim value)	45.7
Reliability of supply and transparency of tariffs index (0–8)	0	Time (hours per year)	766	Quality of judicial processes index (0–18)	7.0
Desistavina avenuette (cont.)	124	Total tax and contribution rate (% of profit)	63.5	Desching insching a (von)	154
Registering property (rank)	134 52.56	Postfiling index (0–100)	13.07	Resolving insolvency (rank) Score for resolving insolvency (0–100)	154 28.13
Score for registering property (0–100) Procedures (number)	52.56			Time (years)	4.0
Time (days)	44			Cost (% of estate)	60.0
Cost (% of property value)	8.1			Recovery rate (cents on the dollar)	0.0
Quality of land administration index (0-30)	8.0			Strength of insolvency framework index (0–16)	9.0
CHILE		OECD high income		GNI per capita (US\$)	13,610
Ease of doing business rank (1–190)	56	Ease of doing business score (0–100)	71.81	Population	18,054,726
✓ Starting a business (rank)	72	Getting credit (rank)	85	Trading across borders (rank)	71
Score for starting a business (0–100)	89.08	Score for getting credit (0–100)	55.00	Score for trading across borders (0–100)	80.56
Procedures (number)	7	Strength of legal rights index (0–12)	4	Time to export	
Time (days)	6	Depth of credit information index (0–8)	7	Documentary compliance (hours)	24
Cost (% of income per capita)	5.7	Credit bureau coverage (% of adults)	32.4	Border compliance (hours)	60
Minimum capital (% of income per capita)	0.0	Credit registry coverage (% of adults)	50.2	Cost to export Documentary compliance (US\$)	50
Dealing with construction permits (rank)	33	Protecting minority investors (rank)	64	Border compliance (US\$)	290
Score for dealing with construction permits (0–100)	75.90	Score for protecting minority investors (0–100)	60.00	Time to import	
Procedures (number)	12	Extent of disclosure index (0-10)	8	Documentary compliance (hours)	36
Time (days)	195	Extent of director liability index (0–10)	6	Border compliance (hours)	54
Cost (% of warehouse value) Building quality control index (0—15)	1.3 13.0	Ease of shareholder suits index (0–10) Extent of shareholder rights index (0–10)	7 9	Cost to import Documentary compliance (US\$)	50
building quality control index (0-15)	13.0	Extent of smaleholder rights index (0–10) Extent of ownership and control index (0–10)	4	Border compliance (US\$)	290
Getting electricity (rank)	36	Extent of corporate transparency index (0–10)	2	(/	
Score for getting electricity (0–100)	85.67			Enforcing contracts (rank)	49
Procedures (number)	5	Paying taxes (rank)	76	Score for enforcing contracts (0–100)	65.79
Time (days) Cost (% of income per capita)	43 48.9	Score for paying taxes (0–100) Payments (number per year)	75.28 7	Time (days) Cost (% of claim value)	480 25.6
Reliability of supply and transparency of tariffs index (0–8)	7	Time (hours per year)	296	Quality of judicial processes index (0–18)	10.0
		Total tax and contribution rate (% of profit)	34.0		
Registering property (rank)	61	Postfiling index (0–100)	57.03	Resolving insolvency (rank)	51
Score for registering property (0–100) Procedures (number)	70.90 6			Score for resolving insolvency (0–100) Time (years)	59.90 2.0
Time (days)	28.5			Cost (% of estate)	14.5
Cost (% of property value)	1.2			Recovery rate (cents on the dollar)	41.6
Quality of land administration index (0-30)	14.0			Strength of insolvency framework index (0–16)	12.0
CHINA		East Asia & Pacific		GNI per capita (US\$)	8,690
Ease of doing business rank (1–190)	46	Ease of doing business score (0–100)			
✓ Starting a business (rank)		` ,	73.64	Population	1,386,395,000
July a business (mink)	28	Getting credit (rank)		· ·	
Score for starting a business (0–100)	28 93.52	Getting credit (rank) Score for getting credit (0–100)		Population ✓ Trading across borders (rank) Score for trading across borders (0–100)	1,386,395,000 65 82.59
Score for starting a business (0–100) Procedures (number)		Score for getting credit (0–100) Strength of legal rights index (0–12)	73 60.00 4	Trading across borders (rank) Score for trading across borders (0–100) Time to export	65
Procedures (number) Time (days)	93.52 4 8.6	Score for getting credit (0–100) Strength of legal rights index (0–12) Depth of credit information index (0–8)	73 60.00 4 8	Trading across borders (rank) Score for trading across borders (0–100) Time to export Documentary compliance (hours)	65 82.59 8.6
Procedures (number) Time (days) Cost (% of income per capita)	93.52 4 8.6 0.4	Score for getting credit (0–100) Strength of legal rights index (0–12) Depth of credit information index (0–8) Credit bureau coverage (% of adults)	73 60.00 4 8 0.0	✓ Trading across borders (rank) Score for trading across borders (0–100) Time to export Documentary compliance (hours) Border compliance (hours)	65 82.59
Procedures (number) Time (days)	93.52 4 8.6	Score for getting credit (0–100) Strength of legal rights index (0–12) Depth of credit information index (0–8)	73 60.00 4 8	✓ Trading across borders (rank) Score for trading across borders (0–100) Time to export Documentary compliance (hours) Border compliance (hours) Cost to export	82.59 8.6 25.9
Procedures (number) Time (days) Cost (% of income per capita)	93.52 4 8.6 0.4	Score for getting credit (0–100) Strength of legal rights index (0–12) Depth of credit information index (0–8) Credit bureau coverage (% of adults)	73 60.00 4 8 0.0	✓ Trading across borders (rank) Score for trading across borders (0–100) Time to export Documentary compliance (hours) Border compliance (hours)	65 82.59 8.6
Procedures (number) Time (days) Cost (% of income per capita) Minimum capital (% of income per capita)	93.52 4 8.6 0.4 0.0	Score for getting credit (0–100) Strength of legal rights index (0–12) Depth of credit information index (0–8) Credit bureau coverage (% of adults) Credit registry coverage (% of adults) Protecting minority investors (rank) Score for protecting minority investors (0–100)	73 60.00 4 8 0.0 98.1	✓ Trading across borders (rank) Score for trading across borders (0–100) Time to export Documentary compliance (hours) Border compliance (hours) Cost to export Documentary compliance (US\$) Border compliance (US\$) Time to import	82.59 8.6 25.9
Procedures (number) Time (days) Cost (% of income per capita) Minimum capital (% of income per capita) Dealing with construction permits (rank) Score for dealing with construction permits (0–100) Procedures (number)	93.52 4 8.6 0.4 0.0 121 65.16 20.4	Score for getting credit (0–100) Strength of legal rights index (0–12) Depth of credit information index (0–8) Credit bureau coverage (% of adults) Credit registry coverage (% of adults) Protecting minority investors (rank) Score for protecting minority investors (0–100) Extent of disclosure index (0–10)	73 60.00 4 8 0.0 98.1 64 60.00	Trading across borders (rank) Score for trading across borders (0–100) Time to export Documentary compliance (hours) Border compliance (hours) Cost to export Documentary compliance (US\$) Border compliance (US\$) Time to import Documentary compliance (hours)	8.6 82.59 8.6 25.9 73.6 314
Procedures (number) Time (days) Cost (% of income per capita) Minimum capital (% of income per capita) Dealing with construction permits (rank) Score for dealing with construction permits (0–100) Procedures (number) Time (days)	93.52 4 8.6 0.4 0.0 121 65.16 20.4 155.1	Score for getting credit (0–100) Strength of legal rights index (0–12) Depth of credit information index (0–8) Credit bureau coverage (% of adults) Credit registry coverage (% of adults) Protecting minority investors (rank) Score for protecting minority investors (0–100) Extent of disclosure index (0–10) Extent of director liability index (0–10)	73 60.00 4 8 0.0 98.1 64 60.00	Trading across borders (rank) Score for trading across borders (0–100) Time to export Documentary compliance (hours) Border compliance (hours) Cost to export Documentary compliance (US\$) Border compliance (US\$) Time to import Documentary compliance (hours) Border compliance (hours)	82.59 8.6 25.9 73.6 314
Procedures (number) Time (days) Cost (% of income per capita) Minimum capital (% of income per capita) Pealing with construction permits (rank) Score for dealing with construction permits (0–100) Procedures (number) Time (days) Cost (% of warehouse value)	93.52 4 8.6 0.4 0.0 121 65.16 20.4 155.1 2.9	Score for getting credit (0–100) Strength of legal rights index (0–12) Depth of credit information index (0–8) Credit bureau coverage (% of adults) Credit registry coverage (% of adults) Protecting minority investors (rank) Score for protecting minority investors (0–100) Extent of disclosure index (0–10) Extent of director liability index (0–10) Ease of shareholder suits index (0–10)	73 60.00 4 8 0.0 98.1 64 60.00 10	✓ Trading across borders (rank) Score for trading across borders (0–100) Time to export Documentary compliance (hours) Border compliance (hours) Cost to export Documentary compliance (US\$) Border compliance (US\$) Time to import Documentary compliance (hours) Border compliance (hours) Cost to import	8.6 82.59 8.6 25.9 73.6 314 24 48
Procedures (number) Time (days) Cost (% of income per capita) Minimum capital (% of income per capita) Dealing with construction permits (rank) Score for dealing with construction permits (0–100) Procedures (number) Time (days)	93.52 4 8.6 0.4 0.0 121 65.16 20.4 155.1	Score for getting credit (0–100) Strength of legal rights index (0–12) Depth of credit information index (0–8) Credit bureau coverage (% of adults) Credit registry coverage (% of adults) Protecting minority investors (rank) Score for protecting minority investors (0–100) Extent of disclosure index (0–10) Extent of director liability index (0–10)	73 60.00 4 8 0.0 98.1 64 60.00	Trading across borders (rank) Score for trading across borders (0–100) Time to export Documentary compliance (hours) Border compliance (hours) Cost to export Documentary compliance (US\$) Border compliance (US\$) Time to import Documentary compliance (hours) Border compliance (hours)	8.6 82.59 8.6 25.9 73.6 314
Procedures (number) Time (days) Cost (% of income per capita) Minimum capital (% of income per capita) Pealing with construction permits (rank) Score for dealing with construction permits (0–100) Procedures (number) Time (days) Cost (% of warehouse value) Building quality control index (0–15) Getting electricity (rank)	93.52 4 8.6 0.4 0.0 121 65.16 20.4 155.1 2.9 11.1	Score for getting credit (0–100) Strength of legal rights index (0–12) Depth of credit information index (0–8) Credit bureau coverage (% of adults) Credit registry coverage (% of adults) Protecting minority investors (rank) Score for protecting minority investors (0–100) Extent of disclosure index (0–10) Extent of director liability index (0–10) Ease of shareholder suits index (0–10) Extent of shareholder rights index (0–10)	73 60.00 4 8 0.0 98.1 64 60.00 10 1 5 7	✓ Trading across borders (rank) Score for trading across borders (0–100) Time to export Documentary compliance (hours) Border compliance (hours) Cost to export Documentary compliance (US\$) Border compliance (US\$) Time to import Documentary compliance (hours) Border compliance (hours) Cost to import Documentary compliance (US\$) Border compliance (US\$) Border compliance (US\$)	8.6 82.59 8.6 25.9 73.6 314 24 48 122.3 326
Procedures (number) Time (days) Cost (% of income per capita) Minimum capital (% of income per capita) Dealing with construction permits (rank) Score for dealing with construction permits (0–100) Procedures (number) Time (days) Cost (% of warehouse value) Building quality control index (0–15) Getting electricity (rank) Score for getting electricity (0–100)	93.52 4 8.6 0.4 0.0 121 65.16 20.4 155.1 2.9 11.1	Score for getting credit (0–100) Strength of legal rights index (0–12) Depth of credit information index (0–8) Credit bureau coverage (% of adults) Credit registry coverage (% of adults) Protecting minority investors (rank) Score for protecting minority investors (0–100) Extent of disclosure index (0–10) Extent of director liability index (0–10) Ease of shareholder suits index (0–10) Extent of shareholder rights index (0–10) Extent of ownership and control index (0–10) Extent of corporate transparency index (0–10)	73 60.00 4 8 0.0 98.1 64 60.00 10 1 5 7 4	✓ Trading across borders (rank) Score for trading across borders (0–100) Time to export Documentary compliance (hours) Border compliance (hours) Cost to export Documentary compliance (US\$) Border compliance (US\$) Time to import Documentary compliance (hours) Border compliance (hours) Cost to import Documentary compliance (US\$) Border compliance (US\$) Border compliance (US\$)	8.6 82.59 8.6 25.9 73.6 314 24 48 122.3 326
Procedures (number) Time (days) Cost (% of income per capita) Minimum capital (% of income per capita) Dealing with construction permits (rank) Score for dealing with construction permits (0–100) Procedures (number) Time (days) Cost (% of warehouse value) Building quality control index (0–15) Getting electricity (rank) Score for getting electricity (0–100) Procedures (number)	93.52 4 8.6 0.4 0.0 121 65.16 20.4 155.1 2.9 11.1 14 92.01 3	Score for getting credit (0–100) Strength of legal rights index (0–12) Depth of credit information index (0–8) Credit bureau coverage (% of adults) Credit registry coverage (% of adults) Protecting minority investors (rank) Score for protecting minority investors (0–100) Extent of disclosure index (0–10) Extent of disclosure index (0–10) Extent of shareholder suits index (0–10) Extent of shareholder rights index (0–10) Extent of ownership and control index (0–10) Extent of corporate transparency index (0–10) V Paying taxes (rank)	73 60.00 4 8 0.0 98.1 64 60.00 10 1 5 7 4 9	Trading across borders (rank) Score for trading across borders (0–100) Time to export Documentary compliance (hours) Border compliance (hours) Cost to export Documentary compliance (US\$) Border compliance (US\$) Time to import Documentary compliance (hours) Border compliance (hours) Cost to import Documentary compliance (US\$) Border compliance (US\$) Border compliance (US\$) Border compliance (US\$) Score for enforcing contracts (0–100)	8.6 82.59 8.6 25.9 73.6 314 24 48 122.3 326
Procedures (number) Time (days) Cost (% of income per capita) Minimum capital (% of income per capita) Pealing with construction permits (rank) Score for dealing with construction permits (0–100) Procedures (number) Time (days) Cost (% of warehouse value) Building quality control index (0–15) Getting electricity (rank) Score for getting electricity (0–100) Procedures (number) Time (days)	93.52 4 8.6 0.4 0.0 121 65.16 20.4 155.1 2.9 11.1	Score for getting credit (0–100) Strength of legal rights index (0–12) Depth of credit information index (0–8) Credit bureau coverage (% of adults) Credit registry coverage (% of adults) Protecting minority investors (rank) Score for protecting minority investors (0–100) Extent of disclosure index (0–10) Extent of director liability index (0–10) Extent of shareholder suits index (0–10) Extent of ownership and control index (0–10) Extent of covmership and control index (0–10) Extent of corporate transparency index (0–10) Paying taxes (rank) Score for paying taxes (0–100)	73 60.00 4 8 0.0 98.1 64 60.00 10 1 5 7 4	✓ Trading across borders (rank) Score for trading across borders (0–100) Time to export Documentary compliance (hours) Border compliance (hours) Cost to export Documentary compliance (US\$) Border compliance (US\$) Time to import Documentary compliance (hours) Border compliance (hours) Cost to import Documentary compliance (US\$) Border compliance (US\$) Time (days)	8.6 82.59 8.6 25.9 73.6 314 24 48 122.3 326 6 78.97 496.3
Procedures (number) Time (days) Cost (% of income per capita) Minimum capital (% of income per capita) Dealing with construction permits (rank) Score for dealing with construction permits (0–100) Procedures (number) Time (days) Cost (% of warehouse value) Building quality control index (0–15) Getting electricity (rank) Score for getting electricity (0–100) Procedures (number)	93.52 4 8.6 0.4 0.0 121 65.16 20.4 155.1 2.9 11.1 14 92.01 3 34	Score for getting credit (0–100) Strength of legal rights index (0–12) Depth of credit information index (0–8) Credit bureau coverage (% of adults) Credit registry coverage (% of adults) Protecting minority investors (rank) Score for protecting minority investors (0–100) Extent of disclosure index (0–10) Extent of disclosure index (0–10) Extent of shareholder suits index (0–10) Extent of shareholder rights index (0–10) Extent of ownership and control index (0–10) Extent of corporate transparency index (0–10) V Paying taxes (rank)	73 60.00 4 8 0.0 98.1 64 60.00 10 1 5 7 4 9	Trading across borders (rank) Score for trading across borders (0–100) Time to export Documentary compliance (hours) Border compliance (hours) Cost to export Documentary compliance (US\$) Border compliance (US\$) Time to import Documentary compliance (hours) Border compliance (hours) Cost to import Documentary compliance (US\$) Border compliance (US\$) Border compliance (US\$) Border compliance (US\$) Score for enforcing contracts (0–100)	8.6 82.59 8.6 25.9 73.6 314 24 48 122.3 326
Procedures (number) Time (days) Cost (% of income per capita) Minimum capital (% of income per capita) Pealing with construction permits (rank) Score for dealing with construction permits (0–100) Procedures (number) Time (days) Cost (% of warehouse value) Building quality control index (0–15) Getting electricity (rank) Score for getting electricity (0–100) Procedures (number) Time (days) Cost (% of income per capita) Reliability of supply and transparency of tariffs index (0–8)	93.52 4 8.6 0.4 0.0 121 65.16 20.4 155.1 2.9 11.1 14 92.01 3 34 0.0 6	Score for getting credit (0–100) Strength of legal rights index (0–12) Depth of credit information index (0–8) Credit bureau coverage (% of adults) Credit registry coverage (% of adults) Protecting minority investors (rank) Score for protecting minority investors (0–100) Extent of disclosure index (0–10) Extent of director liability index (0–10) Extent of shareholder suits index (0–10) Extent of ownership and control index (0–10) Extent of corporate transparency index (0–10) V Paying taxes (rank) Score for paying taxes (0–100) Payments (number per year) Time (hours per year) Total tax and contribution rate (% of profit)	73 60.00 4 8 0.0 98.1 64 60.00 10 1 5 7 4 9	✓ Trading across borders (rank) Score for trading across borders (0–100) Time to export Documentary compliance (hours) Border compliance (hours) Cost to export Documentary compliance (US\$) Border compliance (US\$) Time to import Documentary compliance (hours) Border compliance (hours) Cost to import Documentary compliance (US\$) Border compliance (US\$) Border compliance (US\$) Border compliance (US\$) Cost to import Documentary compliance (US\$) Border compliance (US\$) Cost for enforcing contracts (nank) Score for enforcing contracts (0–100) Time (days) Cost (% of claim value) Quality of judicial processes index (0–18)	8.6 82.59 8.6 25.9 73.6 314 24 48 122.3 326 6 78.97 496.3 16.2 15.5
Procedures (number) Time (days) Cost (% of income per capita) Minimum capital (% of income per capita) Pealing with construction permits (rank) Score for dealing with construction permits (0–100) Procedures (number) Time (days) Cost (% of warehouse value) Building quality control index (0–15) Getting electricity (rank) Score for getting electricity (0–100) Procedures (number) Time (days) Cost (% of income per capita) Reliability of supply and transparency of tariffs index (0–8) Registering property (rank)	93.52 4 8.6 0.4 0.0 121 65.16 20.4 155.1 2.9 11.1 14 92.01 3 34 0.0 6	Score for getting credit (0–100) Strength of legal rights index (0–12) Depth of credit information index (0–8) Credit bureau coverage (% of adults) Credit registry coverage (% of adults) Protecting minority investors (rank) Score for protecting minority investors (0–100) Extent of disclosure index (0–10) Extent of disclosure index (0–10) Extent of shareholder suits index (0–10) Extent of shareholder suits index (0–10) Extent of ownership and control index (0–10) Extent of corporate transparency index (0–10) Paying taxes (rank) Score for paying taxes (0–100) Payments (number per year) Time (hours per year)	73 60.00 4 8 0.0 98.1 64 60.00 10 1 5 7 4 9	✓ Trading across borders (rank) Score for trading across borders (0–100) Time to export Documentary compliance (hours) Border compliance (hours) Cost to export Documentary compliance (US\$) Border compliance (US\$) Time to import Documentary compliance (hours) Border compliance (hours) Cost to import Documentary compliance (US\$) Border compliance (US\$) Border compliance (US\$) Border compliance (US\$) Cost of import Documentary compliance (US\$) Border compliance (US\$) Cost (% of claim value) Quality of judicial processes index (0–18) Resolving insolvency (rank)	8.6 82.59 8.6 25.9 73.6 314 24 48 122.3 326 6 78.97 496.3 16.2 15.5
Procedures (number) Time (days) Cost (% of income per capita) Minimum capital (% of income per capita) **Dealing with construction permits (rank) Score for dealing with construction permits (0–100) Procedures (number) Time (days) Cost (% of warehouse value) Building quality control index (0–15) **Getting electricity (rank) Score for getting electricity (0–100) Procedures (number) Time (days) Cost (% of income per capita) Reliability of supply and transparency of tariffs index (0–8) **Registering property (rank) Score for registering property (0–100)	93.52 4 8.6 0.4 0.0 121 65.16 20.4 155.1 2.9 11.1 14 92.01 3 34 0.0 6	Score for getting credit (0–100) Strength of legal rights index (0–12) Depth of credit information index (0–8) Credit bureau coverage (% of adults) Credit registry coverage (% of adults) Protecting minority investors (rank) Score for protecting minority investors (0–100) Extent of disclosure index (0–10) Extent of director liability index (0–10) Extent of shareholder suits index (0–10) Extent of ownership and control index (0–10) Extent of corporate transparency index (0–10) V Paying taxes (rank) Score for paying taxes (0–100) Payments (number per year) Time (hours per year) Total tax and contribution rate (% of profit)	73 60.00 4 8 0.0 98.1 64 60.00 10 1 5 7 4 9	✓ Trading across borders (rank) Score for trading across borders (0–100) Time to export Documentary compliance (hours) Border compliance (hours) Cost to export Documentary compliance (US\$) Border compliance (US\$) Time to import Documentary compliance (hours) Border compliance (hours) Cost to import Documentary compliance (US\$) Border compliance (US\$) Border compliance (US\$) Enforcing contracts (rank) Score for enforcing contracts (0–100) Time (days) Cost (% of claim value) Quality of judicial processes index (0–18) Resolving insolvency (rank) Score for resolving insolvency (0–100)	8.6 82.59 8.6 25.9 73.6 314 24 48 122.3 326 6 78.97 496.3 16.2 15.5
Procedures (number) Time (days) Cost (% of income per capita) Minimum capital (% of income per capita) Pealing with construction permits (rank) Score for dealing with construction permits (0–100) Procedures (number) Time (days) Cost (% of warehouse value) Building quality control index (0–15) Getting electricity (rank) Score for getting electricity (0–100) Procedures (number) Time (days) Cost (% of income per capita) Reliability of supply and transparency of tariffs index (0–8) Registering property (rank)	93.52 4 8.6 0.4 0.0 121 65.16 20.4 155.1 2.9 11.1 14 92.01 3 34 0.0 6	Score for getting credit (0–100) Strength of legal rights index (0–12) Depth of credit information index (0–8) Credit bureau coverage (% of adults) Credit registry coverage (% of adults) Protecting minority investors (rank) Score for protecting minority investors (0–100) Extent of disclosure index (0–10) Extent of director liability index (0–10) Extent of shareholder suits index (0–10) Extent of ownership and control index (0–10) Extent of corporate transparency index (0–10) V Paying taxes (rank) Score for paying taxes (0–100) Payments (number per year) Time (hours per year) Total tax and contribution rate (% of profit)	73 60.00 4 8 0.0 98.1 64 60.00 10 1 5 7 4 9	✓ Trading across borders (rank) Score for trading across borders (0–100) Time to export Documentary compliance (hours) Border compliance (hours) Cost to export Documentary compliance (US\$) Border compliance (US\$) Time to import Documentary compliance (hours) Border compliance (hours) Cost to import Documentary compliance (US\$) Border compliance (US\$) Border compliance (US\$) Border compliance (US\$) Cost of import Documentary compliance (US\$) Border compliance (US\$) Cost (% of claim value) Quality of judicial processes index (0–18) Resolving insolvency (rank)	8.6 82.59 8.6 25.9 73.6 314 24 48 122.3 326 6 78.97 496.3 16.2 15.5
Procedures (number) Time (days) Cost (% of income per capita) Minimum capital (% of income per capita) Pealing with construction permits (rank) Score for dealing with construction permits (0–100) Procedures (number) Time (days) Cost (% of warehouse value) Building quality control index (0–15) Getting electricity (rank) Score for getting electricity (0–100) Procedures (number) Time (days) Cost (% of income per capita) Reliability of supply and transparency of tariffs index (0–8) Registering property (rank) Score for registering property (0–100) Procedures (number)	93.52 4 8.6 0.4 0.0 121 65.16 20.4 155.1 2.9 11.1 14 92.01 3 34 0.0 6	Score for getting credit (0–100) Strength of legal rights index (0–12) Depth of credit information index (0–8) Credit bureau coverage (% of adults) Credit registry coverage (% of adults) Protecting minority investors (rank) Score for protecting minority investors (0–100) Extent of disclosure index (0–10) Extent of director liability index (0–10) Extent of shareholder suits index (0–10) Extent of ownership and control index (0–10) Extent of corporate transparency index (0–10) V Paying taxes (rank) Score for paying taxes (0–100) Payments (number per year) Time (hours per year) Total tax and contribution rate (% of profit)	73 60.00 4 8 0.0 98.1 64 60.00 10 1 5 7 4 9	✓ Trading across borders (rank) Score for trading across borders (0–100) Time to export Documentary compliance (hours) Border compliance (hours) Cost to export Documentary compliance (US\$) Border compliance (US\$) Time to import Documentary compliance (hours) Border compliance (hours) Cost to import Documentary compliance (US\$) Border compliance (US\$) Border compliance (US\$) Enforcing contracts (rank) Score for enforcing contracts (0–100) Time (days) Cost (% of daim value) Quality of judicial processes index (0–18) Resolving insolvency (rank) Score for resolving insolvency (0–100) Time (years)	8.6 82.59 8.6 25.9 73.6 314 24 48 122.3 326 6 78.97 496.3 16.2 15.5

Ease of doing business rank (1–190)	65	Latin America & Caribbean Ease of doing business score (0–100)	69.24	GNI per capita (US\$) Population	5,830 49,065,615
				•	
Starting a business (rank) Score for starting a business (0–100)	100 85.31	Getting credit (rank) Score for getting credit (0–100)	95.00	Trading across borders (rank) Score for trading across borders (0–100)	133 61.83
Procedures (number)	8	Strength of legal rights index (0–12)	12	Time to export	01.05
Time (days)	11	Depth of credit information index (0-8)	7	Documentary compliance (hours)	60
Cost (% of income per capita)	14.0	Credit bureau coverage (% of adults)	78.4	Border compliance (hours)	112
Minimum capital (% of income per capita)	0.0	Credit registry coverage (% of adults)	0.0	Cost to export	
Dealing with construction normite (rank)	89	Protecting minority investors (rank)	10	Documentary compliance (US\$)	90
Dealing with construction permits (rank) Score for dealing with construction permits (0–100)	68.77	Protecting minority investors (rank) Score for protecting minority investors (0–100)	75.00	Border compliance (US\$) Time to import	630
Procedures (number)	13	Extent of disclosure index (0–10)	75.00	Documentary compliance (hours)	64
Time (days)	132	Extent of director liability index (0–10)	7	Border compliance (hours)	112
Cost (% of warehouse value)	7.1	Ease of shareholder suits index (0-10)	8	Cost to import	
Building quality control index (0-15)	11.0	Extent of shareholder rights index (0–10)	6	Documentary compliance (US\$)	50
	0.0	Extent of ownership and control index (0–10)	9	Border compliance (US\$)	545
Getting electricity (rank)	80	Extent of corporate transparency index (0–10)	6	Fufausium santus eta (mula)	177
Score for getting electricity (0–100) Procedures (number)	75.77 5	Paying taxes (rank)	146	Enforcing contracts (rank) Score for enforcing contracts (0–100)	177 34.29
Time (days)	92	Score for paying taxes (0–100)	57.85	Time (days)	1,288
Cost (% of income per capita)	519.0	Payments (number per year)	11	Cost (% of claim value)	45.8
Reliability of supply and transparency of tariffs index (0-8)	6	Time (hours per year)	255.5	Quality of judicial processes index (0-18)	9.0
		Total tax and contribution rate (% of profit)	71.9		
Registering property (rank)	59	Postfiling index (0–100)	48.17	Resolving insolvency (rank)	40
Score for registering property (0–100)	71.22			Score for resolving insolvency (0–100)	67.40
Procedures (number)	7			Time (years)	1.7
Time (days)	15			Cost (% of estate)	8.5
Cost (% of property value)	2.0			Recovery rate (cents on the dollar)	67.2
Quality of land administration index (0–30)	16.5			Strength of insolvency framework index (0–16)	10.0
COMOROS		Sub-Saharan Africa		GNI per capita (US\$)	760
Ease of doing business rank (1–190)	164	Ease of doing business score (0–100)	48.66	Population	813,912
Charting a harringer (real)	164	Catting and the (real)	124	Trading caree handers (real)	110
Starting a business (rank) Score for starting a business (0–100)	72.25	Getting credit (rank) Score for getting credit (0–100)	124 40.00	Trading across borders (rank) Score for trading across borders (0–100)	118 66.87
Procedures (number)	9	Strength of legal rights index (0–12)	40.00	Time to export	00.67
Time (days)	16	Depth of credit information index (0–8)	2	Documentary compliance (hours)	50
Cost (% of income per capita)	82.5	Credit bureau coverage (% of adults)	0.0	Border compliance (hours)	51
Minimum capital (% of income per capita)	28.5	Credit registry coverage (% of adults)	13.0	Cost to export	
				Documentary compliance (US\$)	124
Dealing with construction permits (rank)	85	Protecting minority investors (rank)	149	Border compliance (US\$)	651
Score for dealing with construction permits (0–100)	69.22	Score for protecting minority investors (0–100)	40.00	Time to import	
Procedures (number)	10	Extent of disclosure index (0–10)	7	Documentary compliance (hours)	26
Time (days)	108	Extent of director liability index (0–10)	1	Border compliance (hours)	70
Cost (% of warehouse value) Building quality control index (0–15)	1.2 4.0	Ease of shareholder suits index (0–10) Extent of shareholder rights index (0–10)	5 4	Cost to import Documentary compliance (US\$)	93
Building quality control index (0–13)	4.0	Extent of smareholder rights index (0–10) Extent of ownership and control index (0–10)	3	Border compliance (US\$)	765
Getting electricity (rank)	139	Extent of corporate transparency index (0–10)	4	border compilative (054)	703
Score for getting electricity (0–100)	57.72	Extent of corporate dansparency mack to 10,		✓ Enforcing contracts (rank)	179
Procedures (number)	3	Paying taxes (rank)	168	Score for enforcing contracts (0–100)	32.97
Time (days)	120	Score for paying taxes (0–100)	49.86	Time (days)	506
Cost (% of income per capita)	2,005.2	Payments (number per year)	33	Cost (% of claim value)	89.4
Reliability of supply and transparency of tariffs index (0–8)	0	Time (hours per year)	100	Quality of judicial processes index (0–18)	5.5
Posistaving property (rapk)	11/	Total tax and contribution rate (% of profit)	219.6	Posolving insolvensy (rapk)	168
Registering property (rank) Score for registering property (0–100)	114 57.70	Postfiling index (0–100)	57.33	Resolving insolvency (rank)	
Procedures (number)	4				0.00
	-			Score for resolving insolvency (0–100) Time (years)	0.00
nine tudVSI	30			Time (years)	no practice
Time (days) Cost (% of property value)	30 8.0			Time (years) Cost (% of estate)	
Cost (% of property value) Quality of land administration index (0–30)				Time (years)	no practice no practice
Cost (% of property value) Quality of land administration index (0–30)	8.0	Cub Saharan Africa		Time (years) Cost (% of estate) Recovery rate (cents on the dollar) Strength of insolvency framework index (0–16)	no practice no practice 0.0 0.0
Cost (% of property value) Quality of land administration index (0–30) CONGO, DEM. REP.	8.0 7.0	Sub-Saharan Africa	36.85	Time (years) Cost (% of estate) Recovery rate (cents on the dollar) Strength of insolvency framework index (0–16) GNI per capita (US\$)	no practice no practice 0.0 0.0
Cost (% of property value) Quality of land administration index (0–30)	8.0	Sub-Saharan Africa Ease of doing business score (0–100)	36.85	Time (years) Cost (% of estate) Recovery rate (cents on the dollar) Strength of insolvency framework index (0–16)	no practice no practice 0.0 0.0
Cost (% of property value) Quality of land administration index (0–30) CONGO, DEM. REP. Ease of doing business rank (1–190) Starting a business (rank)	8.0 7.0 184	Ease of doing business score (0–100) Getting credit (rank)	144	Time (years) Cost (% of estate) Recovery rate (cents on the dollar) Strength of insolvency framework index (0–16) GNI per capita (US\$) Population Trading across borders (rank)	no practice no practice 0.0 0.0 450 81,339,988
Cost (% of property value) Quality of land administration index (0–30) CONGO, DEM. REP. Ease of doing business rank (1–190) Starting a business (rank) Score for starting a business (0–100)	8.0 7.0 184 62 90.24	Ease of doing business score (0–100) Getting credit (rank) Score for getting credit (0–100)	144 30.00	Time (years) Cost (% of estate) Recovery rate (cents on the dollar) Strength of insolvency framework index (0–16) GNI per capita (USS) Population V Trading across borders (rank) Score for trading across borders (0–100)	no practice no practice 0.0 0.0 450 81,339,988
Cost (% of property value) Quality of land administration index (0–30) CONGO, DEM. REP. Ease of doing business rank (1–190) Starting a business (rank) Score for starting a business (0–100) Procedures (number)	8.0 7.0 184 62 90.24 4	Ease of doing business score (0–100) Getting credit (rank) Score for getting credit (0–100) Strength of legal rights index (0–12)	144 30.00 6	Time (years) Cost (% of estate) Recovery rate (cents on the dollar) Strength of insolvency framework index (0–16) GNI per capita (USS) Population Trading across borders (rank) Score for trading across borders (0–100) Time to export	no practice no practice 0.0 0.0 450 81,339,988 188 3.45
Cost (% of property value) Quality of land administration index (0–30) CONGO, DEM. REP. Ease of doing business rank (1–190) Starting a business (rank) Score for starting a business (0–100) Procedures (number) Time (days)	8.0 7.0 184 62 90.24 4 7	Ease of doing business score (0–100) Getting credit (rank) Score for getting credit (0–100) Strength of legal rights index (0–12) Depth of credit information index (0–8)	144 30.00 6 0	Time (years) Cost (% of estate) Recovery rate (cents on the dollar) Strength of insolvency framework index (0–16) GNI per capita (USS) Population Trading across borders (rank) Score for trading across borders (0–100) Time to export Documentary compliance (hours)	no practice no practice 0.0 0.0 450 81,339,988 188 3.45
Cost (% of property value) Quality of land administration index (0–30) CONGO, DEM. REP. Ease of doing business rank (1–190) Starting a business (rank) Score for starting a business (0–100) Procedures (number) Time (days) Cost (% of income per capita)	8.0 7.0 184 62 90.24 4 7 26.7	Ease of doing business score (0–100) Getting credit (rank) Score for getting credit (0–100) Strength of legal rights index (0–12) Depth of credit information index (0–8) Credit bureau coverage (% of adults)	144 30.00 6 0	Time (years) Cost (% of estate) Recovery rate (cents on the dollar) Strength of insolvency framework index (0−16) GNI per capita (US\$) Population ✓ Trading across borders (rank) Score for trading across borders (0−100) Time to export Documentary compliance (hours) Border compliance (hours)	no practice no practice 0.0 0.0 450 81,339,988 188 3.45
Cost (% of property value) Quality of land administration index (0–30) CONGO, DEM. REP. Ease of doing business rank (1–190) Starting a business (rank) Score for starting a business (0–100) Procedures (number) Time (days)	8.0 7.0 184 62 90.24 4 7	Ease of doing business score (0–100) Getting credit (rank) Score for getting credit (0–100) Strength of legal rights index (0–12) Depth of credit information index (0–8)	144 30.00 6 0	Time (years) Cost (% of estate) Recovery rate (cents on the dollar) Strength of insolvency framework index (0–16) GNI per capita (USS) Population Trading across borders (rank) Score for trading across borders (0–100) Time to export Documentary compliance (hours) Border compliance (hours) Cost to export	no practice no practice 0.0 450 81,339,988 188 3.45 192 296
Cost (% of property value) Quality of land administration index (0–30) CONGO, DEM. REP. Ease of doing business rank (1–190) Starting a business (rank) Score for starting a business (0–100) Procedures (number) Time (days) Cost (% of income per capita) Minimum capital (% of income per capita)	8.0 7.0 184 62 90.24 4 7 26.7	Ease of doing business score (0–100) Getting credit (rank) Score for getting credit (0–100) Strength of legal rights index (0–12) Depth of credit information index (0–8) Credit bureau coverage (% of adults) Credit registry coverage (% of adults)	144 30.00 6 0	Time (years) Cost (% of estate) Recovery rate (cents on the dollar) Strength of insolvency framework index (0−16) GNI per capita (US\$) Population ✓ Trading across borders (rank) Score for trading across borders (0−100) Time to export Documentary compliance (hours) Border compliance (hours) Cost to export Documentary compliance (vist) Cost to export Documentary compliance (US\$)	no practice no practice 0.0 0.0 450 81,339,988 188 3.45 192 296
Cost (% of property value) Quality of land administration index (0–30) CONGO, DEM. REP. Ease of doing business rank (1–190) Starting a business (rank) Score for starting a business (0–100) Procedures (number) Time (days) Cost (% of income per capita)	8.0 7.0 184 62 90.24 4 7 26.7 6.0	Ease of doing business score (0–100) Getting credit (rank) Score for getting credit (0–100) Strength of legal rights index (0–12) Depth of credit information index (0–8) Credit bureau coverage (% of adults)	144 30.00 6 0 0.0 0.7	Time (years) Cost (% of estate) Recovery rate (cents on the dollar) Strength of insolvency framework index (0–16) GNI per capita (USS) Population Trading across borders (rank) Score for trading across borders (0–100) Time to export Documentary compliance (hours) Border compliance (hours) Cost to export	no practice no practice 0.0 450 81,339,988 188 3.45 192 296
Cost (% of property value) Quality of land administration index (0–30) CONGO, DEM. REP. Ease of doing business rank (1–190) Starting a business (rank) Score for starting a business (0–100) Procedures (number) Time (days) Cost (% of income per capita) Minimum capital (% of income per capita) Dealing with construction permits (rank)	8.0 7.0 184 62 90.24 4 7 26.7 6.0 165 53.67 13	Ease of doing business score (0–100) Getting credit (rank) Score for getting credit (0–100) Strength of legal rights index (0–12) Depth of credit information index (0–8) Credit bureau coverage (% of adults) Credit registry coverage (% of adults) Protecting minority investors (rank) Score for protecting minority investors (0–100) Extent of disclosure index (0–10)	144 30.00 6 0 0.0 0.7	Time (years) Cost (% of estate) Recovery rate (cents on the dollar) Strength of insolvency framework index (0−16) GNI per capita (US\$) Population ✓ Trading across borders (rank) Score for trading across borders (0−100) Time to export Documentary compliance (hours) Border compliance (hours) Cost to export Documentary compliance (US\$) Border compliance (US\$) Time to import Documentary compliance (hours)	no practice no practice 0.0 0.0 450 81,339,988 188 3.45 192 296
Cost (% of property value) Quality of land administration index (0–30) CONGO, DEM. REP. Ease of doing business rank (1–190) Starting a business (rank) Score for starting a business (0–100) Procedures (number) Time (days) Cost (% of income per capita) Minimum capital (% of income per capita) Dealing with construction permits (rank) Score for dealing with construction permits (0–100) Procedures (number) Time (days)	8.0 7.0 184 62 90.24 4 7 26.7 6.0 165 53.67 13	Ease of doing business score (0–100) Getting credit (rank) Score for getting credit (0–100) Strength of legal rights index (0–12) Depth of credit information index (0–8) Credit bureau coverage (% of adults) Credit registry coverage (% of adults) Protecting minority investors (rank) Score for protecting minority investors (0–100) Extent of disclosure index (0–10) Extent of director liability index (0–10)	144 30.00 6 0 0.0 0.7 165 36.67 7	Time (years) Cost (% of estate) Recovery rate (cents on the dollar) Strength of insolvency framework index (0–16) GNI per capita (US\$) Population * Trading across borders (rank) Score for trading across borders (0–100) Time to export Documentary compliance (hours) Border compliance (hours) Cost to export Documentary compliance (US\$) Border compliance (US\$) Time to import Documentary compliance (US\$) Border compliance (Hours) Border compliance (Hours) Border compliance (Hours)	no practice no practice 0.0 450 81,339,988 3.45 192 296 500 2,223
Cost (% of property value) Quality of land administration index (0–30) CONGO, DEMI. REP. Ease of doing business rank (1–190) Starting a business (rank) Score for starting a business (0–100) Procedures (number) Time (days) Cost (% of income per capita) Minimum capital (% of income per capita) Dealing with construction permits (rank) Score for dealing with construction permits (0–100) Procedures (number) Time (days) Cost (% of warehouse value)	8.0 7.0 184 62 90.24 4 7 26.7 6.0 165 53.67 13 122 15.8	Ease of doing business score (0–100) Getting credit (rank) Score for getting credit (0–100) Strength of legal rights index (0–12) Depth of credit information index (0–8) Credit bureau coverage (% of adults) Credit registry coverage (% of adults) Protecting minority investors (rank) Score for protecting minority investors (0–100) Extent of disclosure index (0–10) Extent of director liability index (0–10) Ease of shareholder suits index (0–10)	144 30.00 6 0 0.0 0.7 165 36.67 7 1 1	Time (years) Cost (% of estate) Recovery rate (cents on the dollar) Strength of insolvency framework index (0−16) GNI per capita (US\$) Population ✓ Trading across borders (rank) Score for trading across borders (0−100) Time to export Documentary compliance (hours) Border compliance (hours) Cost to export Documentary compliance (US\$) Border compliance (US\$) Time to import Documentary compliance (hours) Border compliance (hours) Cost to import Cost to import	no practice no practice 0.0 0.0 450 81,339,988 188 3.45 192 296 500 2,223 174 336
Cost (% of property value) Quality of land administration index (0–30) CONGO, DEM. REP. Ease of doing business rank (1–190) Starting a business (rank) Score for starting a business (0–100) Procedures (number) Time (days) Cost (% of income per capita) Minimum capital (% of income per capita) Dealing with construction permits (rank) Score for dealing with construction permits (0–100) Procedures (number) Time (days)	8.0 7.0 184 62 90.24 4 7 26.7 6.0 165 53.67 13	Ease of doing business score (0–100) Getting credit (rank) Score for getting credit (0–100) Strength of legal rights index (0–12) Depth of credit information index (0–8) Credit bureau coverage (% of adults) Credit registry coverage (% of adults) Protecting minority investors (rank) Score for protecting minority investors (0–100) Extent of disclosure index (0–10) Extent of director liability index (0–10) Ease of shareholder suits index (0–10) Extent of shareholder rights index (0–10)	144 30.00 6 0 0.0 0.7 165 36.67 7 1 3	Time (years) Cost (% of estate) Recovery rate (cents on the dollar) Strength of insolvency framework index (0−16) GNI per capita (US\$) Population ✓ Trading across borders (rank) Score for trading across borders (0−100) Time to export Documentary compliance (hours) Border compliance (hours) Cost to export Documentary compliance (US\$) Border compliance (US\$) Time to import Documentary compliance (hours) Border compliance (hours) Cost to import Documentary compliance (hours) Cost to import Documentary compliance (hours) Cost to import Documentary compliance (US\$)	no practice no practice 0.0 0.0 450 81,339,988 188 3.45 192 296 500 2,223 174 336
Cost (% of property value) Quality of land administration index (0–30) CONGO, DEM. REP. Ease of doing business rank (1–190) Starting a business ((ank)) Score for starting a business (0–100) Procedures (number) Time (days) Cost (% of income per capita) Minimum capital (% of income per capita) Dealing with construction permits (rank) Score for dealing with construction permits (0–100) Procedures (number) Time (days) Cost (% of warehouse value) Building quality control index (0–15)	8.0 7.0 184 62 90.24 4 7 26.7 6.0 165 53.67 13 122 15.8 8.0	Ease of doing business score (0–100) Getting credit (rank) Score for getting credit (0–100) Strength of legal rights index (0–12) Depth of credit information index (0–8) Credit bureau coverage (% of adults) Credit registry coverage (% of adults) Protecting minority investors (rank) Score for protecting minority investors (0–100) Extent of disclosure index (0–10) Extent of director liability index (0–10) Extent of shareholder suits index (0–10) Extent of shareholder rights index (0–10) Extent of ownership and control index (0–10)	144 30.00 6 0 0.0 0.7 165 36.67 7 1 1 3 4	Time (years) Cost (% of estate) Recovery rate (cents on the dollar) Strength of insolvency framework index (0−16) GNI per capita (US\$) Population ✓ Trading across borders (rank) Score for trading across borders (0−100) Time to export Documentary compliance (hours) Border compliance (hours) Cost to export Documentary compliance (US\$) Border compliance (US\$) Time to import Documentary compliance (hours) Border compliance (hours) Cost to import Cost to import	no practice no practice 0.0 0.0 450 81,339,988 188 3.45 192 296 500 2,223 174 336
Cost (% of property value) Quality of land administration index (0–30) CONGO, DEMI. REP. Ease of doing business rank (1–190) Starting a business (rank) Score for starting a business (0–100) Procedures (number) Time (days) Cost (% of income per capita) Minimum capital (% of income per capita) Dealing with construction permits (rank) Score for dealing with construction permits (0–100) Procedures (number) Time (days) Cost (% of warehouse value) Building quality control index (0–15) Getting electricity (rank)	8.0 7.0 184 62 90.24 4 7 26.7 6.0 165 53.67 13 122 15.8 8.0	Ease of doing business score (0–100) Getting credit (rank) Score for getting credit (0–100) Strength of legal rights index (0–12) Depth of credit information index (0–8) Credit bureau coverage (% of adults) Credit registry coverage (% of adults) Protecting minority investors (rank) Score for protecting minority investors (0–100) Extent of disclosure index (0–10) Extent of director liability index (0–10) Ease of shareholder suits index (0–10) Extent of shareholder rights index (0–10)	144 30.00 6 0 0.0 0.7 165 36.67 7 1 3	Time (years) Cost (% of estate) Recovery rate (cents on the dollar) Strength of insolvency framework index (0–16) GNI per capita (US\$) Population * Trading across borders (rank) Score for trading across borders (0–100) Time to export Documentary compliance (hours) Border compliance (hours) Cost to export Documentary compliance (US\$) Border compliance (US\$) Time to import Documentary compliance (hours) Border compliance (hours)	no practice no practice 0.0 0.0 450 81,339,988 188 3.45 192 296 500 2,223 174 336 765 3,039
Cost (% of property value) Quality of land administration index (0–30) CONGO, DEM. REP. Ease of doing business rank (1–190) Starting a business (rank) Score for starting a business (0–100) Procedures (number) Time (days) Cost (% of income per capita) Minimum capital (% of income per capita) Dealing with construction permits (rank) Score for dealing with construction permits (0–100) Procedures (number) Time (days) Cost (% of warehouse value) Building quality control index (0–15) Getting electricity (rank) Score for getting electricity (0–100)	8.0 7.0 184 62 90.24 4 7 26.7 6.0 165 53.67 13 122 15.8 8.0	Ease of doing business score (0–100) Getting credit (rank) Score for getting credit (0–100) Strength of legal rights index (0–12) Depth of credit information index (0–8) Credit bureau coverage (% of adults) Credit registry coverage (% of adults) Protecting minority investors (rank) Score for protecting minority investors (0–100) Extent of disclosure index (0–10) Extent of director liability index (0–10) Ease of shareholder suits index (0–10) Extent of shareholder rights index (0–10) Extent of ownership and control index (0–10) Extent of corporate transparency index (0–10)	144 30.00 6 0 0.0 0.7 165 36.67 7 1 3 4 3	Time (years) Cost (% of estate) Recovery rate (cents on the dollar) Strength of insolvency framework index (0–16) GNI per capita (US\$) Population ✓ Trading across borders (rank) Score for trading across borders (0–100) Time to export Documentary compliance (hours) Border compliance (hours) Cost to export Documentary compliance (US\$) Border compliance (US\$) Time to import Documentary compliance (hours) Cost to otoport Documentary compliance (hours) Border compliance (hours) Cost to import Documentary compliance (hours) Border compliance (US\$) Border compliance (US\$) Border compliance (US\$)	no practice no practice 0.00 0.00 450 81,339,988 188 3.45 192 296 500 2,223 174 336 765 3,039
Cost (% of property value) Quality of land administration index (0–30) CONGO, DEMI. REP. Ease of doing business rank (1–190) Starting a business (rank) Score for starting a business (0–100) Procedures (number) Time (days) Cost (% of income per capita) Minimum capital (% of income per capita) Dealing with construction permits (rank) Score for dealing with construction permits (0–100) Procedures (number) Time (days) Cost (% of warehouse value) Building quality control index (0–15) Getting electricity (rank)	8.0 7.0 184 62 90.24 4 7 26.7 6.0 165 53.67 13 122 15.8 8.0	Ease of doing business score (0–100) Getting credit (rank) Score for getting credit (0–100) Strength of legal rights index (0–12) Depth of credit information index (0–8) Credit bureau coverage (% of adults) Credit registry coverage (% of adults) Protecting minority investors (rank) Score for protecting minority investors (0–100) Extent of disclosure index (0–10) Extent of director liability index (0–10) Extent of shareholder suits index (0–10) Extent of shareholder rights index (0–10) Extent of ownership and control index (0–10)	144 30.00 6 0 0.0 0.7 165 36.67 7 1 1 3 4	Time (years) Cost (% of estate) Recovery rate (cents on the dollar) Strength of insolvency framework index (0–16) GNI per capita (US\$) Population * Trading across borders (rank) Score for trading across borders (0–100) Time to export Documentary compliance (hours) Border compliance (hours) Cost to export Documentary compliance (US\$) Border compliance (US\$) Time to import Documentary compliance (hours) Border compliance (hours)	no practice no practice 0.0 0.0 450 81,339,988 188 3.45 192 296 500 2,223 174 336 765 3,039
Cost (% of property value) Quality of land administration index (0–30) CONGO, DEMI. REP. Ease of doing business (rank) Score for starting a business (0–100) Procedures (number) Time (days) Cost (% of income per capita) Minimum capital (% of income per capita) Dealing with construction permits (rank) Score for dealing with construction permits (0–100) Procedures (number) Time (days) Cost (% of warehouse value) Building quality control index (0–15) Getting electricity (rank) Score for getting electricity (0–100) Procedures (number) Time (days) Cost (% of income per capita)	8.0 7.0 184 62 90.24 4 7 26.7 6.0 165 53.67 13 122 15.8 8.0	Ease of doing business score (0–100) Getting credit (rank) Score for getting credit (0–100) Strength of legal rights index (0–12) Depth of credit information index (0–8) Credit bureau coverage (% of adults) Credit registry coverage (% of adults) Protecting minority investors (rank) Score for protecting minority investors (0–100) Extent of disclosure index (0–10) Extent of director liability index (0–10) Extent of shareholder suits index (0–10) Extent of shareholder rights index (0–10) Extent of ownership and control index (0–10) Extent of corporate transparency index (0–10) Paying taxes (rank) Score for paying taxes (0–100) Payments (number per year)	144 30.00 6 0 0.0 0.7 165 36.67 7 1 3 4 3 3 4 3 39.40	Time (years) Cost (% of estate) Recovery rate (cents on the dollar) Strength of insolvency framework index (0–16) GNI per capita (US\$) Population ✓ Trading across borders (rank) Score for trading across borders (0–100) Time to export Documentary compliance (hours) Border compliance (hours) Cost to export Documentary compliance (US\$) Border compliance (US\$) Time to import Documentary compliance (hours) Cost to import Documentary compliance (hours) Border compliance (hours) Cost to import Documentary compliance (US\$) Border compliance (US\$) V Enforcing contracts (rank) Score for enforcing contracts (0–100) Time (days) Cost (% of claim value)	no practice no practice no practice no practice no practice 0.00 0.00 450 81,339,988 3.45 192 296 500 2,223 174 336 765 3,039 178 33.28 610 80.6
Cost (% of property value) Quality of land administration index (0–30) CONGO, DEMI. REP. Ease of doing business rank (1–190) Starting a business (rank) Score for starting a business (0–100) Procedures (number) Time (days) Cost (% of income per capita) Minimum capital (% of income per capita) Pealing with construction permits (rank) Score for dealing with construction permits (0–100) Procedures (number) Time (days) Cost (% of warehouse value) Building quality control index (0–15) Getting electricity (rank) Score for getting electricity (0–100) Procedures (number) Time (days)	8.0 7.0 184 62 90.24 4 7 6.0 165 53.67 13 122 15.8 8.0 174 34.67 6 44	Ease of doing business score (0–100) Getting credit (rank) Score for getting credit (0–100) Strength of legal rights index (0–12) Depth of credit information index (0–8) Credit bureau coverage (% of adults) Credit registry coverage (% of adults) Protecting minority investors (rank) Score for protecting minority investors (0–100) Extent of disclosure index (0–10) Extent of disclosure index (0–10) Extent of shareholder suits index (0–10) Extent of shareholder suits index (0–10) Extent of ownership and control index (0–10) Extent of corporate transparency index (0–10) Paying taxes (rank) Score for paying taxes (0–100) Payments (number per year) Time (hours per year)	144 30.00 6 0 0.0 0.7 165 36.67 7 1 3 4 3 4 3 4 180 39.40 52 346	Time (years) Cost (% of estate) Recovery rate (cents on the dollar) Strength of insolvency framework index (0–16) GNI per capita (US\$) Population Trading across borders (rank) Score for trading across borders (0–100) Time to export Documentary compliance (hours) Border compliance (hours) Cost to export Documentary compliance (US\$) Border compliance (US\$) Time to import Documentary compliance (hours) Border compliance (hours) Cost to import Documentary compliance (hours) Border compliance (hours) Forter compliance (US\$) Border compliance (US\$)	no practice no practice no practice no practice 0.00 0.00 450 81,339,988 188 3.45 192 296 500 2,223 174 336 765 3,039 178 33.28 610
Cost (% of property value) Quality of land administration index (0–30) CONGO, DEMI. REP. Ease of doing business rank (1–190) Starting a business (rank) Score for starting a business (0–100) Procedures (number) Time (days) Cost (% of income per capita) Minimum capital (% of income per capita) Dealing with construction permits (rank) Score for dealing with construction permits (0–100) Procedures (number) Time (days) Cost (% of warehouse value) Building quality control index (0–15) Getting electricity (rank) Score for getting electricity (0–100) Procedures (number) Time (days) Cost (% of income per capita) Reliability of supply and transparency of tariffs index (0–8)	8.0 7.0 184 90.24 4 7 26.7 6.0 165 53.67 13 122 15.8 8.0 174 34.67 6 4 4 14,195.0	Ease of doing business score (0–100) Getting credit (rank) Score for getting credit (0–100) Strength of legal rights index (0–12) Depth of credit information index (0–8) Credit bureau coverage (% of adults) Credit registry coverage (% of adults) Protecting minority investors (rank) Score for protecting minority investors (0–100) Extent of disclosure index (0–10) Extent of director liability index (0–10) Extent of shareholder suits index (0–10) Extent of ownership and control index (0–10) Extent of corporate transparency index (0–10) Paying taxes (rank) Score for paying taxes (0–100) Payments (number per year) Time (hours per year) Total tax and contribution rate (% of profit)	144 30.00 6 0 0.0 0.7 165 36.67 7 1 3 4 3 3 4 180 39.40 52 346 54.6	Time (years) Cost (% of estate) Recovery rate (cents on the dollar) Strength of insolvency framework index (0–16) GNI per capita (USS) Population * Trading across borders (rank) Score for trading across borders (0–100) Time to export Documentary compliance (hours) Border compliance (hours) Cost to export Documentary compliance (US\$) Border compliance (US\$) Time to import Documentary compliance (hours) Cost to import Documentary compliance (bours) Cost to import Documentary compliance (US\$) Border compliance (US\$) **Enforcing contracts (rank) Score for enforcing contracts (0–100) Time (days) Cost (% of claim value) Quality of judicial processes index (0–18)	no practice no practice no practice no practice 0.00 0.00 450 81,339,988 188 3.45 192 296 500 2,223 174 336 765 3,039 178 33.28 610 80.6 5.5
Cost (% of property value) Quality of land administration index (0–30) CONGO, DEMI. REP. Ease of doing business (rank) Score for starting a business (0–100) Procedures (number) Time (days) Cost (% of income per capita) Minimum capital (% of income per capita) Dealing with construction permits (rank) Score for dealing with construction permits (0–100) Procedures (number) Time (days) Cost (% of warehouse value) Building quality control index (0–15) Getting electricity (rank) Score for getting electricity (0–100) Procedures (number) Time (days) Cost (% of income per capita) Reliability of supply and transparency of tariffs index (0–8) Registering property (rank)	8.0 7.0 184 62 90.24 4 7 26.7 6.0 165 53.67 13 122 15.8 8.0 174 34.67 6 4 4 14,195.0 0	Ease of doing business score (0–100) Getting credit (rank) Score for getting credit (0–100) Strength of legal rights index (0–12) Depth of credit information index (0–8) Credit bureau coverage (% of adults) Credit registry coverage (% of adults) Protecting minority investors (rank) Score for protecting minority investors (0–100) Extent of disclosure index (0–10) Extent of disclosure index (0–10) Extent of shareholder suits index (0–10) Extent of shareholder suits index (0–10) Extent of ownership and control index (0–10) Extent of corporate transparency index (0–10) Paying taxes (rank) Score for paying taxes (0–100) Payments (number per year) Time (hours per year)	144 30.00 6 0 0.0 0.7 165 36.67 7 1 3 4 3 4 3 4 180 39.40 52 346	Time (years) Cost (% of estate) Recovery rate (cents on the dollar) Strength of insolvency framework index (0–16) GNI per capita (USS) Population * Trading across borders (rank) Score for trading across borders (0–100) Time to export Documentary compliance (hours) Border compliance (hours) Cost to export Documentary compliance (USS) Border compliance (USS) Time to import Documentary compliance (hours) Cost to import Documentary compliance (hours) Cost to import Documentary compliance (USS) Border compliance (USS) Border compliance (USS) * Enforcing contracts (rank) Score for enforcing contracts (0–100) Time (days) Cost (% of claim value) Quality of judicial processes index (0–18) Resolving insolvency (rank)	no practice no
Cost (% of property value) Quality of land administration index (0–30) CONGO, DEM. REP. Ease of doing business rank (1–190) Starting a business (rank) Score for starting a business (0–100) Procedures (number) Time (days) Cost (% of income per capita) Minimum capital (% of income per capita) Dealing with construction permits (rank) Score for dealing with construction permits (0–100) Procedures (number) Time (days) Cost (% of warehouse value) Building quality control index (0–15) Getting electricity (rank) Score for getting electricity (0–100) Procedures (number) Time (days) Cost (% of income per capita) Reliability of supply and transparency of tariffs index (0–8) Registering property (rank) Score for registering property (0–100)	8.0 7.0 184 62 90.24 4 7 26.7 6.0 165 53.67 13 122 15.8 8.0 174 34.67 6 4 14,195.0 0	Ease of doing business score (0–100) Getting credit (rank) Score for getting credit (0–100) Strength of legal rights index (0–12) Depth of credit information index (0–8) Credit bureau coverage (% of adults) Credit registry coverage (% of adults) Protecting minority investors (rank) Score for protecting minority investors (0–100) Extent of disclosure index (0–10) Extent of director liability index (0–10) Extent of shareholder suits index (0–10) Extent of ownership and control index (0–10) Extent of corporate transparency index (0–10) Paying taxes (rank) Score for paying taxes (0–100) Payments (number per year) Time (hours per year) Total tax and contribution rate (% of profit)	144 30.00 6 0 0.0 0.7 165 36.67 7 1 3 4 3 3 4 180 39.40 52 346 54.6	Time (years) Cost (% of estate) Recovery rate (cents on the dollar) Strength of insolvency framework index (0−16) GNI per capita (US\$) Population ✓ Trading across borders (rank) Score for trading across borders (0−100) Time to export Documentary compliance (hours) Border compliance (hours) Cost to export Documentary compliance (US\$) Border compliance (US\$) Time to import Documentary compliance (hours) Border compliance (hours) Cost to export Documentary compliance (hours) Border compliance (hours) Cost to import Documentary compliance (US\$) Border compliance (US\$) ✓ Enforcing contracts (rank) Score for enforcing contracts (0−100) Time (days) Cost (% of claim value) Quality of judicial processes index (0−18) Resolving insolvency (rank) Score for resolving insolvency (0−100)	no practice no
Cost (% of property value) Quality of land administration index (0–30) CONIGO, DEMI. REP. Ease of doing business rank (1–190) Starting a business (rank) Score for starting a business (0–100) Procedures (number) Time (days) Cost (% of income per capita) Minimum capital (% of income per capita) Dealing with construction permits (rank) Score for dealing with construction permits (0–100) Procedures (number) Time (days) Cost (% of warehouse value) Building quality control index (0–15) Getting electricity (rank) Score for getting electricity (0–100) Procedures (number) Time (days) Cost (% of income per capita) Reliability of supply and transparency of tariffs index (0–8) Registering property (rank) Score for registering property (0–100) Procedures (number)	8.0 7.0 184 90.24 4 7 26.7 6.0 165 53.67 13 122 15.8 8.0 174 34.67 6 44 14,195.0 0	Ease of doing business score (0–100) Getting credit (rank) Score for getting credit (0–100) Strength of legal rights index (0–12) Depth of credit information index (0–8) Credit bureau coverage (% of adults) Credit registry coverage (% of adults) Protecting minority investors (rank) Score for protecting minority investors (0–100) Extent of disclosure index (0–10) Extent of director liability index (0–10) Extent of shareholder suits index (0–10) Extent of ownership and control index (0–10) Extent of corporate transparency index (0–10) Paying taxes (rank) Score for paying taxes (0–100) Payments (number per year) Time (hours per year) Total tax and contribution rate (% of profit)	144 30.00 6 0 0.0 0.7 165 36.67 7 1 3 4 3 3 4 180 39.40 52 346 54.6	Time (years) Cost (% of estate) Recovery rate (cents on the dollar) Strength of insolvency framework index (0–16) GNI per capita (USS) Population * Trading across borders (rank) Score for trading across borders (0–100) Time to export Documentary compliance (hours) Border compliance (hours) Cost to export Documentary compliance (USS) Border compliance (USS) Time to import Documentary compliance (hours) Cost to import Documentary compliance (USS) Border compliance (USS) ** Enforcing contracts (rank) Score for enforcing contracts (0–100) Time (days) Cost (% of claim value) Quality of judicial processes index (0–18) **Resolving insolvency (rank) Score for resolving insolvency (0–100) Time (years)	no practice no practice no practice no practice no practice
Cost (% of property value) Quality of land administration index (0–30) CONGO, DEM. REP. Ease of doing business rank (1–190) Starting a business (rank) Score for starting a business (0–100) Procedures (number) Time (days) Cost (% of income per capita) Minimum capital (% of income per capita) Dealing with construction permits (rank) Score for dealing with construction permits (0–100) Procedures (number) Time (days) Cost (% of warehouse value) Building quality control index (0–15) Getting electricity (rank) Score for getting electricity (0–100) Procedures (number) Time (days) Cost (% of income per capita) Reliability of supply and transparency of tariffs index (0–8) Registering property (rank) Score for registering property (0–100)	8.0 7.0 184 62 90.24 4 7 26.7 6.0 165 53.67 13 122 15.8 8.0 174 34.67 6 4 14,195.0 0	Ease of doing business score (0–100) Getting credit (rank) Score for getting credit (0–100) Strength of legal rights index (0–12) Depth of credit information index (0–8) Credit bureau coverage (% of adults) Credit registry coverage (% of adults) Protecting minority investors (rank) Score for protecting minority investors (0–100) Extent of disclosure index (0–10) Extent of director liability index (0–10) Extent of shareholder suits index (0–10) Extent of ownership and control index (0–10) Extent of corporate transparency index (0–10) Paying taxes (rank) Score for paying taxes (0–100) Payments (number per year) Time (hours per year) Total tax and contribution rate (% of profit)	144 30.00 6 0 0.0 0.7 165 36.67 7 1 3 4 3 3 4 180 39.40 52 346 54.6	Time (years) Cost (% of estate) Recovery rate (cents on the dollar) Strength of insolvency framework index (0−16) GNI per capita (US\$) Population ✓ Trading across borders (rank) Score for trading across borders (0−100) Time to export Documentary compliance (hours) Border compliance (hours) Cost to export Documentary compliance (US\$) Border compliance (US\$) Time to import Documentary compliance (hours) Border compliance (hours) Cost to export Documentary compliance (hours) Border compliance (hours) Cost to import Documentary compliance (US\$) Border compliance (US\$) ✓ Enforcing contracts (rank) Score for enforcing contracts (0−100) Time (days) Cost (% of claim value) Quality of judicial processes index (0−18) Resolving insolvency (rank) Score for resolving insolvency (0−100)	no practice no

✗ Change making it more difficult to do business

CONGO, REP.		Sub-Saharan Africa	Neionii making it ea	GNI per capita (US\$)	1,360
Ease of doing business rank (1–190)	180	Ease of doing business score (0–100)	39.83	Population	5,260,750
Starting a business (rank)	179	Getting credit (rank)	134	Trading across borders (rank)	184
Score for starting a business (0–100)	64.10	Score for getting credit (0–100)	35.00	Score for trading across borders (0–100)	19.68
Procedures (number) Time (days)	10.5 49.5	Strength of legal rights index (0–12) Depth of credit information index (0–8)	6 1	Time to export Documentary compliance (hours)	120
Cost (% of income per capita)	75.5	Credit bureau coverage (% of adults)	0.0	Border compliance (hours)	276
Minimum capital (% of income per capita)	2.9	Credit registry coverage (% of adults)	12.4	Cost to export	465
Dealing with construction permits (rank)	127	Protecting minority investors (rank)	149	Documentary compliance (US\$) Border compliance (US\$)	165 1,975
Score for dealing with construction permits (0–100)	64.04	Score for protecting minority investors (0-100)	40.00	Time to import	
Procedures (number) Time (days)	12 164	Extent of disclosure index (0–10) Extent of director liability index (0–10)	7 1	Documentary compliance (hours) Border compliance (hours)	208 397
Cost (% of warehouse value)	7.9	Ease of shareholder suits index (0–10)	5	Cost to import	397
Building quality control index (0-15)	9.5	Extent of shareholder rights index (0-10)	4	Documentary compliance (US\$)	310
Getting electricity (rank)	182	Extent of ownership and control index (0–10) Extent of corporate transparency index (0–10)	3 4	Border compliance (US\$)	1,581
Score for getting electricity (0–100)	29.00	Extent of corporate transparency index (0-10)		Enforcing contracts (rank)	155
Procedures (number)	6	Paying taxes (rank)	185	Score for enforcing contracts (0–100)	43.99
Time (days) Cost (% of income per capita)	134 6,769.0	Score for paying taxes (0–100) Payments (number per year)	26.79 50	Time (days) Cost (% of claim value)	560 53.2
Reliability of supply and transparency of tariffs index (0–8)		Time (hours per year)	602	Quality of judicial processes index (0–18)	5.0
Paristania a accepta (coll)	177	Total tax and contribution rate (% of profit)	54.3	Production for the super (see 1)	122
Registering property (rank) Score for registering property (0–100)	177 37.87	Postfiling index (0–100)	12.29	Resolving insolvency (rank) Score for resolving insolvency (0–100)	122 37.81
Procedures (number)	6			Time (years)	3.3
Time (days)	55			Cost (% of estate)	25.0
Cost (% of property value)	13.9			Recovery rate (cents on the dollar)	18.0
Quality of land administration index (0–30)	3.5			Strength of insolvency framework index (0–16)	9.0
COSTA RICA Ease of doing business rank (1–190)	67	Latin America & Caribbean Ease of doing business score (0–100)	68.89	GNI per capita (US\$) Population	11,040 4,905,769
				·	
X Starting a business (rank) Score for starting a business (0–100)	79.92	Getting credit (rank) Score for getting credit (0–100)	12 85.00	Trading across borders (rank) Score for trading across borders (0–100)	73 79.32
Procedures (number)	10	Strength of legal rights index (0–12)	10	Time to export	79.32
Time (days)	23	Depth of credit information index (0-8)	7	Documentary compliance (hours)	24
Cost (% of income per capita)	9.5	Credit bureau coverage (% of adults)	87.9	Border compliance (hours)	20
Minimum capital (% of income per capita)	0.0	Credit registry coverage (% of adults)	34.5	Cost to export Documentary compliance (US\$)	80
Dealing with construction permits (rank)	74	Protecting minority investors (rank)	122	Border compliance (US\$)	375
Score for dealing with construction permits (0–100)	71.05	Score for protecting minority investors (0-100)		Time to import	
Procedures (number) Time (days)	17 135	Extent of disclosure index (0–10) Extent of director liability index (0–10)	5 5	Documentary compliance (hours) Border compliance (hours)	26 80
Cost (% of warehouse value)	1.9	Ease of shareholder suits index (0–10)	8	Cost to import	00
Building quality control index (0-15)	11.0	Extent of shareholder rights index (0–10)	4	Documentary compliance (US\$)	75
Getting electricity (rank)	38	Extent of ownership and control index (0–10) Extent of corporate transparency index (0–10)	4	Border compliance (US\$)	420
Score for getting electricity (0–100)	85.10	Extent of corporate transparency index (0-10)	3	Enforcing contracts (rank)	121
Procedures (number)	5	Paying taxes (rank)	57	Score for enforcing contracts (0–100)	53.33
Time (days) Cost (% of income per capita)	45 164.6	Score for paying taxes (0–100) Payments (number per year)	77.99 10	Time (days) Cost (% of claim value)	852 24.3
Reliability of supply and transparency of tariffs index (0–8)		Time (hours per year)	151	Quality of judicial processes index (0–18)	8.5
		Total tax and contribution rate (% of profit)	58.3		
Registering property (rank) Score for registering property (0–100)	47 74.36	Postfiling index (0–100)	87.15	Resolving insolvency (rank) Score for resolving insolvency (0–100)	134 34.53
Procedures (number)	74.30			Time (years)	3.0
Time (days)	11			Cost (% of estate)	14.5
Cost (% of property value) Quality of land administration index (0–30)	3.4 17.5			Recovery rate (cents on the dollar) Strength of insolvency framework index (0–16)	29.3 6.0
	17.3				
CÔTE D'IVOIRE Ease of doing business rank (1–190)	122	Sub-Saharan Africa Ease of doing business score (0–100)	58.00	GNI per capita (US\$) Population	1,540 24.294.750
, , , , , , , , , , , , , , , , , , ,				.,	
✓ Starting a business (rank) Score for starting a business (0–100)	26 93.70	✓ Getting credit (rank) Score for getting credit (0–100)	70.00	Trading across borders (rank) Score for trading across borders (0–100)	162 52.44
Procedures (number)	4	Strength of legal rights index (0–12)	6	Time to export	
Time (days)	6	Depth of credit information index (0–8)	8	Documentary compliance (hours)	84
Cost (% of income per capita) Minimum capital (% of income per capita)	2.7 2.7	Credit bureau coverage (% of adults) Credit registry coverage (% of adults)	9.6 0.3	Border compliance (hours) Cost to export	239
	2.7	creatingistry coverage (70 or addis)	0.5	Documentary compliance (US\$)	136
✓ Dealing with construction permits (rank)	142	Protecting minority investors (rank)	149	Border compliance (US\$)	423
Score for dealing with construction permits (0–100) Procedures (number)	59.37 21	Score for protecting minority investors (0–100) Extent of disclosure index (0–10)	40.00 7	Time to import Documentary compliance (hours)	89
Time (days)	162	Extent of disclosure mack (0 10) Extent of director liability index (0–10)	1	Border compliance (hours)	125
Cost (% of warehouse value)	5.2	Ease of shareholder suits index (0–10)	5	Cost to import	
Building quality control index (0–15)	10.0	Extent of shareholder rights index (0–10) Extent of ownership and control index (0–10)	4	Documentary compliance (US\$) Border compliance (US\$)	267 456
Getting electricity (rank)	143	Extent of ownership and control index (0 10) Extent of corporate transparency index (0—10)	4	Border compilance (054)	430
Score for getting electricity (0–100)	56.23			Enforcing contracts (rank)	106
Procedures (number) Time (days)	8 53	✓ Paying taxes (rank) Score for paying taxes (0–100)	175 46.49	Score for enforcing contracts (0–100) Time (days)	55.74 525
Cost (% of income per capita)	2,147.3	Payments (number per year)	40.49	Cost (% of claim value)	41.7
Reliability of supply and transparency of tariffs index (0–8)	4	Time (hours per year)	205	Quality of judicial processes index (0–18)	8.5
Pogistoring property (real)	112	Total tax and contribution rate (% of profit)	50.1	Posolving insolveney (real)	90
Registering property (rank) Score for registering property (0–100)	112 58.03	Postfiling index (0–100)	44.90	Resolving insolvency (rank) Score for resolving insolvency (0–100)	80 48.00
Procedures (number)	6			Time (years)	2.2
Time (days)	30			Cost (% of estate)	18.0
Cost (% of property value) Quality of land administration index (0–30)	7.1 10.5			Recovery rate (cents on the dollar) Strength of insolvency framework index (0–16)	36.9 9.0
Quality of failu autilifistration fluex (0–50)	10.5				

	CROATIA			Europe & Central Asia	iteloriii illakilig it eas	GNI per capita (US\$)	12,430
	Ease of doing business rank (1–190)	58		Ease of doing business score (0–100)	71.40	Population	4,125,700
	Starting a business (rank)	123		Getting credit (rank)	85	Trading across borders (rank)	1
	Score for starting a business (0–100)	82.62		Score for getting credit (0–100)	55.00	Score for trading across borders (0–100)	100.00
	Procedures (number)	8		Strength of legal rights index (0–12)	5	Time to export	
	Time (days) Cost (% of income per capita)	22.5 6.6		Depth of credit information index (0–8) Credit bureau coverage (% of adults)	6 100.0	Documentary compliance (hours) Border compliance (hours)	0
	Minimum capital (% of income per capita)	11.6		Credit registry coverage (% of adults)	0.0	Cost to export	0
						Documentary compliance (US\$)	0
	Dealing with construction permits (rank)	159		Protecting minority investors (rank)	38	Border compliance (US\$)	0
	Score for dealing with construction permits (0–100) Procedures (number)	55.70 22		Score for protecting minority investors (0–100) Extent of disclosure index (0–10)	66.67 5	Time to import Documentary compliance (hours)	1
	Time (days)	146		Extent of director liability index (0–10)	6	Border compliance (hours)	0
	Cost (% of warehouse value)	10.9		Ease of shareholder suits index (0–10)	6	Cost to import	
	Building quality control index (0–15)	12.0		Extent of shareholder rights index (0–10) Extent of ownership and control index (0–10)	8 8	Documentary compliance (US\$) Border compliance (US\$)	0
	Getting electricity (rank)	61		Extent of corporate transparency index (0–10)	7	border compliance (034)	0
	Score for getting electricity (0–100)	80.50		5	20	Enforcing contracts (rank)	25
	Procedures (number) Time (days)	4 65		Paying taxes (rank) Score for paying taxes (0–100)	72.68	Score for enforcing contracts (0–100) Time (days)	70.60 650
	Cost (% of income per capita)	276.6		Payments (number per year)	34	Cost (% of claim value)	15.2
	Reliability of supply and transparency of tariffs index (0–8)	5		Time (hours per year)	206	Quality of judicial processes index (0–18)	13.0
	Registering property (rank)	51		Total tax and contribution rate (% of profit) Postfiling index (0–100)	20.5 66.66	Resolving insolvency (rank)	59
~	Score for registering property (0–100)	74.07		rostning index (0–100)	00.00	Score for resolving insolvency (0–100)	56.20
	Procedures (number)	5				Time (years)	3.1
	Time (days)	47				Cost (% of estate)	14.5
	Cost (% of property value)	4.0				Recovery rate (cents on the dollar)	34.8
	Quality of land administration index (0–30)	23.5				Strength of insolvency framework index (0–16)	12.0
	CYPRUS	57		Europe & Central Asia	74.74	GNI per capita (US\$)	23,719
	Ease of doing business rank (1–190)			Ease of doing business score (0–100)	71.71	Population	1,179,551
	Starting a business (rank)	52		Getting credit (rank)	73	Trading across borders (rank)	49
	Score for starting a business (0–100) Procedures (number)	91.24 5		Score for getting credit (0–100) Strength of legal rights index (0–12)	60.00 7	Score for trading across borders (0–100) Time to export	88.44
	Time (days)	6		Depth of credit information index (0–8)	5	Documentary compliance (hours)	2
	Cost (% of income per capita)	11.9		Credit bureau coverage (% of adults)	73.1	Border compliance (hours)	18
	Minimum capital (% of income per capita)	0.0		Credit registry coverage (% of adults)	0.0	Cost to export	Ε0.
	Dealing with construction permits (rank)	126	,	Protecting minority investors (rank)	38	Documentary compliance (US\$) Border compliance (US\$)	50 300
	Score for dealing with construction permits (0–100)	64.08	Ť	Score for protecting minority investors (0–100)	66.67	Time to import	300
	Procedures (number)	8		Extent of disclosure index (0–10)	9	Documentary compliance (hours)	2
	Time (days) Cost (% of warehouse value)	507 1.0		Extent of director liability index (0–10) Ease of shareholder suits index (0–10)	4 7	Border compliance (hours) Cost to import	15
	Building quality control index (0–15)	11.0		Extent of shareholder rights index (0–10)	7	Documentary compliance (US\$)	50
				Extent of ownership and control index (0-10)	6	Border compliance (US\$)	335
	Getting electricity (rank)	70		Extent of corporate transparency index (0–10)	7	Fufavaina anturate (val)	120
	Score for getting electricity (0–100) Procedures (number)	78.35 5	/	Paying taxes (rank)	47	Enforcing contracts (rank) Score for enforcing contracts (0–100)	138 48.59
	Time (days)	137		Score for paying taxes (0–100)	80.78	Time (days)	1,100
	Cost (% of income per capita)	124.2		Payments (number per year)	27	Cost (% of claim value)	16.4
	Reliability of supply and transparency of tariffs index (0–8)	8		Time (hours per year) Total tax and contribution rate (% of profit)	122.5 22.2	Quality of judicial processes index (0–18)	8.0
	Registering property (rank)	94		Postfiling index (0–100)	74.47	Resolving insolvency (rank)	26
	Score for registering property (0–100)	63.46				Score for resolving insolvency (0–100)	75.45
	Procedures (number) Time (days)	7 9				Time (years) Cost (% of estate)	1.5 14.5
	Cost (% of property value)	10.3				Recovery rate (cents on the dollar)	73.4
	Quality of land administration index (0–30)	23.0				Strength of insolvency framework index (0–16)	11.5
	CZECH REPUBLIC			OECD high income		GNI per capita (US\$)	18,160
	Ease of doing business rank (1–190)	35		Ease of doing business score (0–100)	76.10	Population	10,591,323
	Starting a business (rank)	115		Getting credit (rank)	44	Trading across borders (rank)	1
	Score for starting a business (0–100)	83.56		Score for getting credit (0–100)	70.00	Score for trading across borders (0–100)	100.00
	Procedures (number)	8		Strength of legal rights index (0–12)	7	Time to export	
	Time (days) Cost (% of income per capita)	24.5 1.0		Depth of credit information index (0–8) Credit bureau coverage (% of adults)	7 80.5	Documentary compliance (hours) Border compliance (hours)	1
	Minimum capital (% of income per capita)	0.0		Credit registry coverage (% of adults)	7.2	Cost to export	Ŭ
						Documentary compliance (US\$)	0
	Dealing with construction permits (rank) Score for dealing with construction permits (0–100)	156 56.20		Protecting minority investors (rank) Score for protecting minority investors (0–100)	72 58.33	Border compliance (US\$) Time to import	0
	Procedures (number)	21		Extent of disclosure index (0–10)	2	Documentary compliance (hours)	1
	Time (days)	246		Extent of director liability index (0-10)	6	Border compliance (hours)	0
	Cost (% of warehouse value)	0.2		Ease of shareholder suits index (0–10)	9	Cost to import	0
	Building quality control index (0–15)	8.0		Extent of shareholder rights index (0–10) Extent of ownership and control index (0–10)	6 7	Documentary compliance (US\$) Border compliance (US\$)	0
	Getting electricity (rank)	10		Extent of corporate transparency index (0–10)	5		
	Score for getting electricity (0–100)	95.36		Devine Acres (no. 1)	45	Enforcing contracts (rank)	99
	Procedures (number) Time (days)	3 60		Paying taxes (rank) Score for paying taxes (0–100)	45 81.42	Score for enforcing contracts (0–100) Time (days)	56.38 678
	Cost (% of income per capita)	24.1		Payments (number per year)	8	Cost (% of claim value)	33.8
	Reliability of supply and transparency of tariffs index (0–8)	8		Time (hours per year)	230	Quality of judicial processes index (0–18)	9.5
	Posistaving property (rapid)	22		Total tax and contribution rate (% of profit)	46.1	Posolving insolvency /	
	Registering property (rank) Score for registering property (0–100)	33 79.74		Postfiling index (0–100)	90.75	Resolving insolvency (rank) Score for resolving insolvency (0–100)	15 80.05
	Procedures (number)	4				Time (years)	2.1
	Time (days)	27.5				Cost (% of estate)	17.0
	Cost (% of property value) Quality of land administration index (0–30)	4.0 25.0				Recovery rate (cents on the dollar) Strength of insolvency framework index (0–16)	67.4 14.0
	Quanty of faile definitional fill fluck (0' 50)	23.0				stranger of insolvency numework index (0 -10)	17.0

✗ Change making it more difficult to do business

E [[] [] [] [] [] [] [] [] []		OECD high income		GNI per capita (US\$)	55,220
Ease of doing business rank (1–190)	3	Ease of doing business score (0–100)	84.64	Population	5,769,603
Starting a business (rank)	42	Getting credit (rank)	44	Trading across borders (rank)	1
Score for starting a business (0–100)	92.52	Score for getting credit (0–100)	70.00	Score for trading across borders (0–100)	100.00
Procedures (number) Time (days)	5 3.5	Strength of legal rights index (0–12) Depth of credit information index (0–8)	8 6	Time to export Documentary compliance (hours)	1
Cost (% of income per capita)	0.2	Credit bureau coverage (% of adults)	7.4	Border compliance (hours)	0
Minimum capital (% of income per capita)	13.2	Credit registry coverage (% of adults)	0.0	Cost to export	
Dealing with construction normatic (seek)	4	Durate stime unin quite increateur (reals)	20	Documentary compliance (US\$)	0
Score for dealing with construction permits (rank)	86.94	Protecting minority investors (rank) Score for protecting minority investors (0–100)	38 66.67	Border compliance (US\$) Time to import	0
Procedures (number)	7	Extent of disclosure index (0–10)	7	Documentary compliance (hours)	1
Time (days)	64	Extent of director liability index (0-10)	5	Border compliance (hours)	0
Cost (% of warehouse value)	1.3	Ease of shareholder suits index (0–10)	8	Cost to import	0
Building quality control index (0–15)	11.0	Extent of shareholder rights index (0–10) Extent of ownership and control index (0–10)	6 5	Documentary compliance (US\$) Border compliance (US\$)	0
Getting electricity (rank)	21	Extent of comporate transparency index (0–10)	9	Border compliance (03\$)	0
Score for getting electricity (0–100)	90.22			✓ Enforcing contracts (rank)	14
Procedures (number)	4	Paying taxes (rank)	9	Score for enforcing contracts (0–100)	73.92
Time (days) Cost (% of income per capita)	38 103.4	Score for paying taxes (0–100) Payments (number per year)	91.14 10	Time (days) Cost (% of claim value)	485 23.3
Reliability of supply and transparency of tariffs index (0–8)	7	Time (hours per year)	132	Quality of judicial processes index (0–18)	14.0
		Total tax and contribution rate (% of profit)	23.8	ζ,, μ (- ·,	
Registering property (rank)	11	Postfiling index (0–100)	89.06	Resolving insolvency (rank)	6
Score for registering property (0–100)	89.88			Score for resolving insolvency (0–100)	85.13
Procedures (number)	3			Time (years)	1.0
Time (days) Cost (% of property value)	4 0.6			Cost (% of estate) Recovery rate (cents on the dollar)	4.0 88.5
Quality of land administration index (0–30)	24.5			Strength of insolvency framework index (0–16)	12.0
DJIBOUTI		Middle East & North Africa		GNI per capita (US\$)	1,880
Ease of doing business rank (1–190)	99	Ease of doing business score (0–100)	62.02	Population	956,985
Starting a business (rank)	96	✓ Getting credit (rank)	161	Trading serves borders (rank)	145
Starting a business (rank) Score for starting a business (0–100)	96 85.73	Score for getting credit (0–100)	25.00	Trading across borders (rank) Score for trading across borders (0–100)	59.37
Procedures (number)	5	Strength of legal rights index (0–12)	5	Time to export	33.37
Time (days)	13	Depth of credit information index (0-8)	0	Documentary compliance (hours)	60
Cost (% of income per capita)	41.9	Credit bureau coverage (% of adults)	0.0	Border compliance (hours)	72
Minimum capital (% of income per capita)	0.0	Credit registry coverage (% of adults)	0.4	Cost to export	0.5
Dealing with construction permits (rank)	101	✓ Protecting minority investors (rank)	2	Documentary compliance (US\$) Border compliance (US\$)	95 605
Score for dealing with construction permits (0–100)	67.87	Score for protecting minority investors (0–100)	81.67	Time to import	003
Procedures (number)	17	Extent of disclosure index (0-10)	8	Documentary compliance (hours)	50
Time (days)	148	Extent of director liability index (0–10)	8	Border compliance (hours)	118
Cost (% of warehouse value) Building quality control index (0–15)	5.1 12.0	Ease of shareholder suits index (0–10) Extent of shareholder rights index (0–10)	10 7	Cost to import Documentary compliance (US\$)	100
Building quality control index (0–15)	12.0	Extent of shareholder rights index (0–10) Extent of ownership and control index (0–10)	9	Border compliance (US\$)	1,055
Getting electricity (rank)	119	Extent of corporate transparency index (0–10)	7	border compilance (054)	1,055
Score for getting electricity (0–100)	64.23			✓ Enforcing contracts (rank)	140
Procedures (number)	4	Paying taxes (rank)	108	Score for enforcing contracts (0–100)	48.43
Time (days) Cost (% of income per capita)	52 941.8	Score for paying taxes (0–100) Payments (number per year)	68.91 35	Time (days) Cost (% of claim value)	695 34.0
Reliability of supply and transparency of tariffs index (0–8)	0	Time (hours per year)	76	Quality of judicial processes index (0–18)	5.5
		Total tax and contribution rate (% of profit)	37.7		
Registering property (rank)	110	Postfiling index (0–100)	49.57	Resolving insolvency (rank)	48
Score for registering property (0–100) Procedures (number)	58.17 6			Score for resolving insolvency (0–100)	
					60.85
	74			Time (years)	2.3
Time (days) Cost (% of property value)	24 5.7				
				Time (years) Cost (% of estate)	2.3 11.0
Cost (% of property value)	5.7	Latin America & Caribbean		Time (years) Cost (% of estate) Recovery rate (cents on the dollar)	2.3 11.0 37.6
Cost (% of property value) Quality of land administration index (0–30)	5.7	Latin America & Caribbean Ease of doing business score (0–100)	61.07	Time (years) Cost (% of estate) Recovery rate (cents on the dollar) Strength of insolvency framework index (0–16)	2.3 11.0 37.6 13.0
Cost (% of property value) Quality of land administration index (0–30) DOMINICA	5.7 7.0		61.07	Time (years) Cost (% of estate) Recovery rate (cents on the dollar) Strength of insolvency framework index (0–16) GNI per capita (US\$)	2.3 11.0 37.6 13.0 6,990
Cost (% of property value) Quality of land administration index (0–30) DOMINICA Ease of doing business rank (1–190) Starting a business (rank) Score for starting a business (0–100)	5.7 7.0 103 69 89.39	Ease of doing business score (0–100) Getting credit (rank) Score for getting credit (0–100)	144 30.00	Time (years) Cost (% of estate) Recovery rate (cents on the dollar) Strength of insolvency framework index (0–16) GNI per capita (USS) Population Trading across borders (rank) Score for trading across borders (0–100)	2.3 11.0 37.6 13.0 6,990 73,925
Cost (% of property value) Quality of land administration index (0–30) DOMINICA Ease of doing business rank (1–190) Starting a business (rank) Score for starting a business (0–100) Procedures (number)	5.7 7.0 103 69 89.39 5	Ease of doing business score (0–100) Getting credit (rank) Score for getting credit (0–100) Strength of legal rights index (0–12)	144 30.00 6	Time (years) Cost (% of estate) Recovery rate (cents on the dollar) Strength of insolvency framework index (0–16) GNI per capita (USS) Population Trading across borders (rank) Score for trading across borders (0–100) Time to export	2.3 11.0 37.6 13.0 6,990 73,925
Cost (% of property value) Quality of land administration index (0–30) DOMINICA Ease of doing business rank (1–190) Starting a business (rank) Score for starting a business (0–100) Procedures (number) Time (days)	5.7 7.0 103 69 89.39 5 12	Ease of doing business score (0–100) Getting credit (rank) Score for getting credit (0–100) Strength of legal rights index (0–12) Depth of credit information index (0–8)	144 30.00 6 0	Time (years) Cost (% of estate) Recovery rate (cents on the dollar) Strength of insolvency framework index (0–16) GNI per capita (US\$) Population Trading across borders (rank) Score for trading across borders (0–100) Time to export Documentary compliance (hours)	2.3 11.0 37.6 13.0 6,990 73,925 89 74.26
Cost (% of property value) Quality of land administration index (0–30) DOMINICA Ease of doing business rank (1–190) Starting a business (rank) Score for starting a business (0–100) Procedures (number) Time (days) Cost (% of income per capita)	5.7 7.0 103 69 89.39 5 12 14.7	Ease of doing business score (0–100) Getting credit (rank) Score for getting credit (0–100) Strength of legal rights index (0–12) Depth of credit information index (0–8) Credit bureau coverage (% of adults)	144 30.00 6 0 0.0	Time (years) Cost (% of estate) Recovery rate (cents on the dollar) Strength of insolvency framework index (0–16) GNI per capita (USS) Population Trading across borders (rank) Score for trading across borders (0–100) Time to export Documentary compliance (hours) Border compliance (hours)	2.3 11.0 37.6 13.0 6,990 73,925
Cost (% of property value) Quality of land administration index (0–30) DOMINICA Ease of doing business rank (1–190) Starting a business (rank) Score for starting a business (0–100) Procedures (number) Time (days)	5.7 7.0 103 69 89.39 5 12 14.7 0.0	Ease of doing business score (0–100) Getting credit (rank) Score for getting credit (0–100) Strength of legal rights index (0–12) Depth of credit information index (0–8)	144 30.00 6 0 0.0	Time (years) Cost (% of estate) Recovery rate (cents on the dollar) Strength of insolvency framework index (0–16) GNI per capita (USS) Population Trading across borders (rank) Score for trading across borders (0–100) Time to export Documentary compliance (hours) Border compliance (hours) Cost to export Documentary compliance (USS)	2.3 11.0 37.6 13.0 6,990 73,925 89 74.26
Cost (% of property value) Quality of land administration index (0–30) DOMINICA Ease of doing business rank (1–190) Starting a business (rank) Score for starting a business (0–100) Procedures (number) Time (days) Cost (% of income per capita) Minimum capital (% of income per capita) Dealing with construction permits (rank)	5.7 7.0 103 69 89.39 5 12 14.7 0.0	Ease of doing business score (0–100) Getting credit (rank) Score for getting credit (0–100) Strength of legal rights index (0–12) Depth of credit information index (0–8) Credit bureau coverage (% of adults) Credit registry coverage (% of adults) Protecting minority investors (rank)	144 30.00 6 0 0.0 0.0	Time (years) Cost (% of estate) Recovery rate (cents on the dollar) Strength of insolvency framework index (0–16) GNI per capita (US\$) Population Trading across borders (rank) Score for trading across borders (0–100) Time to export Documentary compliance (hours) Border compliance (hours) Cost to export Documentary compliance (US\$) Border compliance (US\$)	2.3 11.0 37.6 13.0 6.990 73,925 89 74.26
Cost (% of property value) Quality of land administration index (0–30) DOMINICA Ease of doing business rank (1–190) Starting a business (rank) Score for starting a business (0–100) Procedures (number) Time (days) Cost (% of income per capita) Minimum capital (% of income per capita) Dealing with construction permits (rank) Score for dealing with construction permits (0–100)	5.7 7.0 103 69 89.39 5 12 14.7 0.0	Ease of doing business score (0–100) Getting credit (rank) Score for getting credit (0–100) Strength of legal rights index (0–12) Depth of credit information index (0–8) Credit bureau coverage (% of adults) Credit registry coverage (% of adults) Protecting minority investors (rank) Score for protecting minority investors (0–100)	144 30.00 6 0 0.0 0.0 99 51.67	Time (years) Cost (% of estate) Recovery rate (cents on the dollar) Strength of insolvency framework index (0–16) GNI per capita (USS) Population Trading across borders (rank) Score for trading across borders (0–100) Time to export Documentary compliance (hours) Cost to export Documentary compliance (USS) Border compliance (USS) Border compliance (USS)	2.3 11.0 37.6 13.0 6,990 73,925 89 74.26 12 36
Cost (% of property value) Quality of land administration index (0–30) DOMINICA Ease of doing business rank (1–190) Starting a business (rank) Score for starting a business (0–100) Procedures (number) Time (days) Cost (% of income per capita) Minimum capital (% of income per capita) Dealing with construction permits (rank) Score for dealing with construction permits (0–100) Procedures (number)	5.7 7.0 103 69 89.39 5 12 14.7 0.0	Ease of doing business score (0–100) Getting credit (rank) Score for getting credit (0–100) Strength of legal rights index (0–12) Depth of credit information index (0–8) Credit bureau coverage (% of adults) Credit registry coverage (% of adults) Protecting minority investors (rank) Score for protecting minority investors (0–100) Extent of disclosure index (0–10)	144 30.00 6 0 0.0 0.0 99 51.67	Time (years) Cost (% of estate) Recovery rate (cents on the dollar) Strength of insolvency framework index (0–16) GNI per capita (US\$) Population Trading across borders (rank) Score for trading across borders (0–100) Time to export Documentary compliance (hours) Border compliance (hours) Cost to export Documentary compliance (US\$) Border compliance (US\$) Time to import Documentary compliance (hours)	2.3 11.0 37.6 13.0 6,990 73,925 89 74.26 12 36 50 625
Cost (% of property value) Quality of land administration index (0–30) DOMINICA Ease of doing business rank (1–190) Starting a business (rank) Score for starting a business (0–100) Procedures (number) Time (days) Cost (% of income per capita) Minimum capital (% of income per capita) Dealing with construction permits (rank) Score for dealing with construction permits (0–100)	5.7 7.0 103 69 89.39 5 12 14.7 0.0	Ease of doing business score (0–100) Getting credit (rank) Score for getting credit (0–100) Strength of legal rights index (0–12) Depth of credit information index (0–8) Credit bureau coverage (% of adults) Credit registry coverage (% of adults) Protecting minority investors (rank) Score for protecting minority investors (0–100)	144 30.00 6 0 0.0 0.0 99 51.67	Time (years) Cost (% of estate) Recovery rate (cents on the dollar) Strength of insolvency framework index (0–16) GNI per capita (USS) Population Trading across borders (rank) Score for trading across borders (0–100) Time to export Documentary compliance (hours) Cost to export Documentary compliance (USS) Border compliance (USS) Border compliance (USS)	2.3 11.0 37.6 13.0 6,990 73,925 89 74.26 12 36
Cost (% of property value) Quality of land administration index (0–30) DOMINICA Ease of doing business rank (1–190) Starting a business (rank) Score for starting a business (0–100) Procedures (number) Time (days) Cost (% of income per capita) Minimum capital (% of income per capita) Dealing with construction permits (rank) Score for dealing with construction permits (0–100) Procedures (number) Time (days)	5.7 7.0 103 69 89.39 5 12 14.7 0.0 82 70.09 11 191	Ease of doing business score (0–100) Getting credit (rank) Score for getting credit (0–100) Strength of legal rights index (0–12) Depth of credit information index (0–8) Credit bureau coverage (% of adults) Credit registry coverage (% of adults) Protecting minority investors (rank) Score for protecting minority investors (0–100) Extent of disclosure index (0–10) Ease of shareholder suits index (0–10) Extent of shareholder rights index (0–10) Extent of shareholder rights index (0–10)	144 30.00 6 0 0.0 0.0 99 51.67 4 8 8	Time (years) Cost (% of estate) Recovery rate (cents on the dollar) Strength of insolvency framework index (0–16) GNI per capita (US\$) Population Trading across borders (rank) Score for trading across borders (0–100) Time to export Documentary compliance (hours) Border compliance (hours) Cost to export Documentary compliance (US\$) Border compliance (US\$) Time to import Documentary compliance (hours) Border compliance (hours) Cost to import Documentary compliance (hours) Cost to import Documentary compliance (DS\$)	2.3 11.0 37.6 13.0 6,990 73,925 89 74.26 12 36 50 625
Cost (% of property value) Quality of land administration index (0–30) DOMINICA Ease of doing business rank (1–190) Starting a business (rank) Score for starting a business (0–100) Procedures (number) Time (days) Cost (% of income per capita) Minimum capital (% of income per capita) Dealing with construction permits (rank) Score for dealing with construction permits (0–100) Procedures (number) Time (days) Cost (% of warehouse value) Building quality control index (0–15)	5.7 7.0 103 69 89.39 5 12 14.7 0.0 82 70.09 11 191 0.3 8.0	Ease of doing business score (0–100) Getting credit (rank) Score for getting credit (0–100) Strength of legal rights index (0–12) Depth of credit information index (0–8) Credit bureau coverage (% of adults) Credit registry coverage (% of adults) Protecting minority investors (rank) Score for protecting minority investors (0–100) Extent of disclosure index (0–10) Extent of director liability index (0–10) Extent of shareholder suits index (0–10) Extent of shareholder rights index (0–10) Extent of ownership and control index (0–10)	144 30.00 6 0 0.0 0.0 99 51.67 4 8 8 8 4	Time (years) Cost (% of estate) Recovery rate (cents on the dollar) Strength of insolvency framework index (0–16) GNI per capita (USS) Population Trading across borders (rank) Score for trading across borders (0–100) Time to export Documentary compliance (hours) Border compliance (hours) Cost to export Documentary compliance (USS) Time to import Documentary compliance (USS) Time to import Documentary compliance (hours) Sorder compliance (hours) Cost to import Cost to import	2.3 11.0 37.6 13.0 6,990 73,925 89 74.26 12 36 50 625 24
Cost (% of property value) Quality of land administration index (0–30) DOMINICA Ease of doing business rank (1–190) Starting a business (rank) Score for starting a business (0–100) Procedures (number) Time (days) Cost (% of income per capita) Minimum capital (% of income per capita) Dealing with construction permits (rank) Score for dealing with construction permits (0–100) Procedures (number) Time (days) Cost (% of warehouse value) Building quality control index (0–15) Getting electricity (rank)	5.7 7.0 103 69 89.39 5 12.7 0.0 82 70.09 11 191 0.3 8.0	Ease of doing business score (0–100) Getting credit (rank) Score for getting credit (0–100) Strength of legal rights index (0–12) Depth of credit information index (0–8) Credit bureau coverage (% of adults) Credit registry coverage (% of adults) Protecting minority investors (rank) Score for protecting minority investors (0–100) Extent of disclosure index (0–10) Ease of shareholder suits index (0–10) Extent of shareholder rights index (0–10) Extent of shareholder rights index (0–10)	144 30.00 6 0 0.0 0.0 99 51.67 4 8 8	Time (years) Cost (% of estate) Recovery rate (cents on the dollar) Strength of insolvency framework index (0–16) GNI per capita (US\$) Population Trading across borders (rank) Score for trading across borders (0–100) Time to export Documentary compliance (hours) Border compliance (hours) Cost to export Documentary compliance (US\$) Border compliance (US\$) Time to import Documentary compliance (hours) Border compliance (hours) Cost to import Documentary compliance (hours) Border compliance (hours) Cost to import Documentary compliance (US\$) Border compliance (US\$)	2.3 11.0 37.6 13.0 6,990 73,925 89 74.26 12 36 50 625 24 39 50 906
Cost (% of property value) Quality of land administration index (0–30) DOMINICA Ease of doing business rank (1–190) Starting a business (rank) Score for starting a business (0–100) Procedures (number) Time (days) Cost (% of income per capita) Minimum capital (% of income per capita) Dealing with construction permits (rank) Score for dealing with construction permits (0–100) Procedures (number) Time (days) Cost (% of warehouse value) Building quality control index (0–15)	5.7 7.0 103 69 89.39 5 12 14.7 0.0 82 70.09 11 191 0.3 8.0	Ease of doing business score (0–100) Getting credit (rank) Score for getting credit (0–100) Strength of legal rights index (0–12) Depth of credit information index (0–8) Credit bureau coverage (% of adults) Credit registry coverage (% of adults) Protecting minority investors (rank) Score for protecting minority investors (0–100) Extent of disclosure index (0–10) Extent of director liability index (0–10) Extent of shareholder suits index (0–10) Extent of shareholder rights index (0–10) Extent of ownership and control index (0–10)	144 30.00 6 0 0.0 0.0 99 51.67 4 8 8 8 4	Time (years) Cost (% of estate) Recovery rate (cents on the dollar) Strength of insolvency framework index (0–16) GNI per capita (US\$) Population Trading across borders (rank) Score for trading across borders (0–100) Time to export Documentary compliance (hours) Border compliance (hours) Cost to export Documentary compliance (US\$) Border compliance (US\$) Time to import Documentary compliance (hours) Border compliance (hours) Cost to import Documentary compliance (hours) Cost to import Documentary compliance (DS\$)	2.3 11.0 37.6 13.0 6,990 73,925 89 74.26 12 36 50 625
Cost (% of property value) Quality of land administration index (0–30) DOMINICA Ease of doing business rank (1–190) Starting a business (rank) Score for starting a business (0–100) Procedures (number) Time (days) Cost (% of income per capita) Minimum capital (% of income per capita) Dealing with construction permits (rank) Score for dealing with construction permits (0–100) Procedures (number) Time (days) Cost (% of warehouse value) Building quality control index (0–15) Getting electricity (rank) Score for getting electricity (0–100) Procedures (number) Time (days)	5.7 7.0 103 69 89.39 5 12 14.7 0.0 82 70.09 11 191 0.3 8.0 50 82.51 5	Ease of doing business score (0–100) Getting credit (rank) Score for getting credit (0–100) Strength of legal rights index (0–12) Depth of credit information index (0–8) Credit bureau coverage (% of adults) Credit registry coverage (% of adults) Protecting minority investors (rank) Score for protecting minority investors (0–100) Extent of disclosure index (0–10) Extent of director liability index (0–10) Extent of shareholder suits index (0–10) Extent of shareholder rights index (0–10) Extent of compension and control index (0–10) Extent of corporate transparency index (0–10) Paying taxes (rank) Score for paying taxes (0–100)	144 30.00 6 0 0.0 0.0 99 51.67 4 8 8 4 4 4 3	Time (years) Cost (% of estate) Recovery rate (cents on the dollar) Strength of insolvency framework index (0–16) GNI per capita (US\$) Population Trading across borders (rank) Score for trading across borders (0–100) Time to export Documentary compliance (hours) Border compliance (hours) Cost to export Documentary compliance (US\$) Border compliance (US\$) Time to import Documentary compliance (hours) Cost to import Documentary compliance (hours) Border compliance (hours) Cost to import Documentary compliance (US\$) Border compliance (US\$) Border compliance (US\$) Border compliance (US\$) Score for enforcing contracts (rank) Score for enforcing contracts (0–100) Time (days)	2.3 11.0 37.6 13.0 6,990 73,925 89 74.26 12 36 50 625 24 39 50 906 83 59.17 681
Cost (% of property value) Quality of land administration index (0–30) DOMINICA Ease of doing business rank (1–190) Starting a business (rank) Score for starting a business (0–100) Procedures (number) Time (days) Cost (% of income per capita) Minimum capital (% of income per capita) Dealing with construction permits (rank) Score for dealing with construction permits (0–100) Procedures (number) Time (days) Cost (% of warehouse value) Building quality control index (0–15) Getting electricity (rank) Score for getting electricity (0–100) Procedures (number) Time (days) Cost (% of income per capita)	5.7 7.0 103 69 89.39 5 12 14.7 0.0 82 70.09 11 191 0.3 8.0 50 82.51 5 61 439.5	Ease of doing business score (0–100) Getting credit (rank) Score for getting credit (0–100) Strength of legal rights index (0–12) Depth of credit information index (0–8) Credit bureau coverage (% of adults) Credit registry coverage (% of adults) Protecting minority investors (rank) Score for protecting minority investors (0–100) Extent of disclosure index (0–10) Extent of director liability index (0–10) Extent of shareholder sults index (0–10) Extent of ownership and control index (0–10) Extent of corporate transparency index (0–10) Paying taxes (rank) Score for paying taxes (0–100) Payments (number per year)	144 30.00 6 0 0.0 0.0 99 51.67 4 8 8 4 4 3 75.65 37	Time (years) Cost (% of estate) Recovery rate (cents on the dollar) Strength of insolvency framework index (0–16) GNI per capita (US\$) Population Trading across borders (rank) Score for trading across borders (0–100) Time to export Documentary compliance (hours) Border compliance (hours) Cost to export Documentary compliance (US\$) Border compliance (US\$) Time to import Documentary compliance (hours) Cost to import Documentary compliance (hours) Border compliance (hours) Cost to import Documentary compliance (US\$) Border compliance (US\$) Border compliance (US\$) Border compliance (US\$) Cost to import Documentary compliance (US\$) Time (days) Cost (% of daim value)	2.3 11.0 37.6 13.0 6,990 73,925 89 74.26 12 36 50 625 24 39 50 906 83 59,17 681 36.0
Cost (% of property value) Quality of land administration index (0–30) DOMINICA Ease of doing business rank (1–190) Starting a business (rank) Score for starting a business (0–100) Procedures (number) Time (days) Cost (% of income per capita) Minimum capital (% of income per capita) Dealing with construction permits (rank) Score for dealing with construction permits (0–100) Procedures (number) Time (days) Cost (% of warehouse value) Building quality control index (0–15) Getting electricity (rank) Score for getting electricity (0–100) Procedures (number) Time (days)	5.7 7.0 103 69 89.39 5 12 14.7 0.0 82 70.09 11 191 0.3 8.0 50 82.51 5	Ease of doing business score (0–100) Getting credit (rank) Score for getting credit (0–100) Strength of legal rights index (0–12) Depth of credit information index (0–8) Credit bureau coverage (% of adults) Credit registry coverage (% of adults) Protecting minority investors (rank) Score for protecting minority investors (0–100) Extent of disclosure index (0–10) Extent of disclosure index (0–10) Extent of dishareholder suits index (0–10) Extent of shareholder rights index (0–10) Extent of ownership and control index (0–10) Extent of corporate transparency index (0–10) Paying taxes (rank) Score for paying taxes (0–100) Payments (number per year) Time (hours per year)	144 30.00 6 0 0.0 0.0 99 51.67 4 8 8 4 4 4 3	Time (years) Cost (% of estate) Recovery rate (cents on the dollar) Strength of insolvency framework index (0–16) GNI per capita (US\$) Population Trading across borders (rank) Score for trading across borders (0–100) Time to export Documentary compliance (hours) Border compliance (hours) Cost to export Documentary compliance (US\$) Border compliance (US\$) Time to import Documentary compliance (hours) Cost to import Documentary compliance (hours) Border compliance (hours) Cost to import Documentary compliance (US\$) Border compliance (US\$) Border compliance (US\$) Border compliance (US\$) Score for enforcing contracts (rank) Score for enforcing contracts (0–100) Time (days)	2.3 11.0 37.6 13.0 6,990 73,925 89 74.26 12 36 50 625 24 39 50 906 83 59.17 681
Cost (% of property value) Quality of land administration index (0–30) DOMINICA Ease of doing business rank (1–190) Starting a business (rank) Score for starting a business (0–100) Procedures (number) Time (days) Cost (% of income per capita) Minimum capital (% of income per capita) Dealing with construction permits (rank) Score for dealing with construction permits (0–100) Procedures (number) Time (days) Cost (% of warehouse value) Building quality control index (0–15) Getting electricity (rank) Score for getting electricity (0–100) Procedures (number) Time (days) Cost (% of income per capita) Reliability of supply and transparency of tariffs index (0–8)	5.7 7.0 103 69 89.39 5 12 14.7 0.0 82 70.09 11 191 0.3 8.0 50 82.51 5 61 439.5 7	Cetting credit (rank) Score for getting credit (0–100) Strength of legal rights index (0–12) Depth of credit information index (0–8) Credit bureau coverage (% of adults) Credit registry coverage (% of adults) Protecting minority investors (rank) Score for protecting minority investors (0–100) Extent of disclosure index (0–10) Extent of director liability index (0–10) Extent of shareholder suits index (0–10) Extent of ownership and control index (0–10) Extent of corporate transparency index (0–10) Extent of corporate transparency index (0–10) Paying taxes (rank) Score for paying taxes (0–100) Payments (number per year) Time (hours per year) Time (hours per year) Total tax and contribution rate (% of profit)	144 30.00 6 0 0.0 0.0 99 51.67 4 8 8 4 4 3 75,75.65 37 117 32.6	Time (years) Cost (% of estate) Recovery rate (cents on the dollar) Strength of insolvency framework index (0–16) GNI per capita (US\$) Population Trading across borders (rank) Score for trading across borders (0–100) Time to export Documentary compliance (hours) Border compliance (hours) Cost to export Documentary compliance (US\$) Border compliance (US\$) Time to import Documentary compliance (hours) Cost to import Documentary compliance (hours) Border compliance (hours) Cost to import Documentary compliance (US\$) Border compliance (US\$) Border compliance (US\$) Score for enforcing contracts (0–100) Time (days) Cost (% of claim value) Quality of judicial processes index (0–18)	2.3 11.0 37.6 13.0 6,990 73,925 89 74.26 12 36 50 625 24 39 50 906 83 59.17 681 36.0 11.5
Cost (% of property value) Quality of land administration index (0–30) DOMINICA Ease of doing business rank (1–190) Starting a business (rank) Score for starting a business (0–100) Procedures (number) Time (days) Cost (% of income per capita) Minimum capital (% of income per capita) Dealing with construction permits (rank) Score for dealing with construction permits (0–100) Procedures (number) Time (days) Cost (% of warehouse value) Building quality control index (0–15) Getting electricity (rank) Score for getting electricity (0–100) Procedures (number) Time (days) Cost (% of income per capita)	5.7 7.0 103 69 89.39 5 12 14.7 0.0 82 70.09 11 191 0.3 8.0 50 82.51 5 61 439.5	Ease of doing business score (0–100) Getting credit (rank) Score for getting credit (0–100) Strength of legal rights index (0–12) Depth of credit information index (0–8) Credit bureau coverage (% of adults) Credit registry coverage (% of adults) Protecting minority investors (rank) Score for protecting minority investors (0–100) Extent of disclosure index (0–10) Extent of disclosure index (0–10) Extent of dishareholder suits index (0–10) Extent of shareholder rights index (0–10) Extent of ownership and control index (0–10) Extent of corporate transparency index (0–10) Paying taxes (rank) Score for paying taxes (0–100) Payments (number per year) Time (hours per year)	144 30.00 6 0 0.0 0.0 99 51.67 4 8 8 4 4 4 3	Time (years) Cost (% of estate) Recovery rate (cents on the dollar) Strength of insolvency framework index (0–16) GNI per capita (US\$) Population Trading across borders (rank) Score for trading across borders (0–100) Time to export Documentary compliance (hours) Border compliance (hours) Cost to export Documentary compliance (US\$) Border compliance (US\$) Time to import Documentary compliance (hours) Cost to import Documentary compliance (hours) Border compliance (hours) Cost to import Documentary compliance (US\$) Border compliance (US\$) Border compliance (US\$) Border compliance (US\$) Cost to import Documentary compliance (US\$) Time (days) Cost (% of daim value)	2.3 11.0 37.6 13.0 6,990 73,925 89 74.26 12 36 50 625 24 39 50 906 83 59,17 681 36.0
Cost (% of property value) Quality of land administration index (0–30) DOMINICA Ease of doing business rank (1–190) Starting a business (rank) Score for starting a business (0–100) Procedures (number) Time (days) Cost (% of income per capita) Minimum capital (% of income per capita) Dealing with construction permits (rank) Score for dealing with construction permits (0–100) Procedures (number) Time (days) Cost (% of warehouse value) Building quality control index (0–15) Getting electricity (rank) Score for getting electricity (0–100) Procedures (number) Time (days) Cost (% of income per capita) Reliability of supply and transparency of tariffs index (0–8) Registering property (rank) Score for registering property (0–100) Procedures (number)	5.7 7.0 103 69 89.39 5 12 14.7 0.0 82 70.09 11 191 0.3 8.0 50 82.51 61 439.5 7	Cetting credit (rank) Score for getting credit (0–100) Strength of legal rights index (0–12) Depth of credit information index (0–8) Credit bureau coverage (% of adults) Credit registry coverage (% of adults) Protecting minority investors (rank) Score for protecting minority investors (0–100) Extent of disclosure index (0–10) Extent of director liability index (0–10) Extent of shareholder suits index (0–10) Extent of ownership and control index (0–10) Extent of corporate transparency index (0–10) Extent of corporate transparency index (0–10) Paying taxes (rank) Score for paying taxes (0–100) Payments (number per year) Time (hours per year) Time (hours per year) Total tax and contribution rate (% of profit)	144 30.00 6 0 0.0 0.0 99 51.67 4 8 8 4 4 3 75,75.65 37 117 32.6	Time (years) Cost (% of estate) Recovery rate (cents on the dollar) Strength of insolvency framework index (0–16) GNI per capita (US\$) Population Trading across borders (rank) Score for trading across borders (0–100) Time to export Documentary compliance (hours) Border compliance (hours) Cost to export Documentary compliance (US\$) Border compliance (US\$) Time to import Documentary compliance (hours) Border compliance (hours) Cost to import Documentary compliance (US\$) Border compliance (hours) Cost to import Documentary compliance (US\$) Border compliance (US\$) Enforcing contracts (rank) Score for enforcing contracts (0–100) Time (days) Cost (% of daim value) Quality of judicial processes index (0–18) Resolving insolvency (rank) Score for resolving insolvency (0–100) Time (years)	2.3 11.0 37.6 13.0 6,990 73,925 89 74.26 12 36 50 625 24 39 50 906 83 59,17 681 36.0 11.5 134 34.53
Cost (% of property value) Quality of land administration index (0–30) DOMINICA Ease of doing business rank (1–190) Starting a business (rank) Score for starting a business (0–100) Procedures (number) Time (days) Cost (% of income per capita) Minimum capital (% of income per capita) Dealing with construction permits (rank) Score for dealing with construction permits (0–100) Procedures (number) Time (days) Cost (% of warehouse value) Building quality control index (0–15) Getting electricity (rank) Score for getting electricity (0–100) Procedures (number) Time (days) Cost (% of income per capita) Reliability of supply and transparency of tariffs index (0–8) Registering property (rank) Score for registering property (0–100)	5.7 7.0 103 69 89.39 5 12 14.7 0.0 82 70.09 11 191 0.3 8.0 50 82.51 5 61 439.5 7	Cetting credit (rank) Score for getting credit (0–100) Strength of legal rights index (0–12) Depth of credit information index (0–8) Credit bureau coverage (% of adults) Credit registry coverage (% of adults) Protecting minority investors (rank) Score for protecting minority investors (0–100) Extent of disclosure index (0–10) Extent of director liability index (0–10) Extent of shareholder suits index (0–10) Extent of ownership and control index (0–10) Extent of corporate transparency index (0–10) Extent of corporate transparency index (0–10) Paying taxes (rank) Score for paying taxes (0–100) Payments (number per year) Time (hours per year) Time (hours per year) Total tax and contribution rate (% of profit)	144 30.00 6 0 0.0 0.0 99 51.67 4 8 8 4 4 3 75,75.65 37 117 32.6	Time (years) Cost (% of estate) Recovery rate (cents on the dollar) Strength of insolvency framework index (0–16) GNI per capita (US\$) Population Trading across borders (rank) Score for trading across borders (0–100) Time to export Documentary compliance (hours) Border compliance (hours) Cost to export Documentary compliance (US\$) Border compliance (US\$) Time to import Documentary compliance (hours) Border compliance (hours) Cost to import Documentary compliance (US\$) Border compliance (US\$) Border compliance (US\$) Border compliance (US\$) Cost to import Documentary compliance (US\$) Border compliance (US\$) Border compliance (US\$) Enforcing contracts (rank) Score for enforcing contracts (0–100) Time (days) Cost (% of daim value) Quality of judicial processes index (0–18) Resolving insolvency (rank) Score for resolving insolvency (0–100)	2.3 11.0 37.6 13.0 6,990 73,925 89 74.26 12 36 50 625 24 39 50 906 83 59.17 681 36.0 11.5

✗ Change making it more difficult to do business

DOMINICAN REPUBLIC			Latin America & Caribbean	leform making it ea	GNI per capita (US\$)	6,630
Ease of doing business rank (1–190)	102		Ease of doing business score (0–100)	61.12	Population	10,766,998
Starting a business (rank)	117		Getting credit (rank)	112	Trading across borders (rank)	63
Score for starting a business (0–100)	83.44		Score for getting credit (0–100)	45.00	Score for trading across borders (0–100)	83.51
Procedures (number)	7		Strength of legal rights index (0–12)	1	Time to export	40
Time (days) Cost (% of income per capita)	16.5 14.1		Depth of credit information index (0–8) Credit bureau coverage (% of adults)	8 100.0	Documentary compliance (hours) Border compliance (hours)	10 16
Minimum capital (% of income per capita)	31.3		Credit registry coverage (% of adults)	26.3	Cost to export	10
					Documentary compliance (US\$)	15
Dealing with construction permits (rank)	80	~	Protecting minority investors (rank)	83	Border compliance (US\$)	488
Score for dealing with construction permits (0–100) Procedures (number)	70.42 15		Score for protecting minority investors (0–100) Extent of disclosure index (0–10)	56.67 5	Time to import Documentary compliance (hours)	14
Time (days)	206		Extent of director liability index (0–10)	4	Border compliance (hours)	24
Cost (% of warehouse value)	2.6		Ease of shareholder suits index (0–10)	8	Cost to import	
Building quality control index (0–15)	13.0		Extent of shareholder rights index (0–10) Extent of ownership and control index (0–10)	7 5	Documentary compliance (US\$) Border compliance (US\$)	40 579
Getting electricity (rank)	116		Extent of comporate transparency index (0–10)	5	Border compilance (03\$)	3/9
Score for getting electricity (0–100)	64.65				Enforcing contracts (rank)	149
Procedures (number)	7		Paying taxes (rank)	148	Score for enforcing contracts (0–100)	46.86
Time (days) Cost (% of income per capita)	67 276.7		Score for paying taxes (0–100) Payments (number per year)	57.44 7	Time (days) Cost (% of claim value)	590 40.9
Reliability of supply and transparency of tariffs index (0–8)	4		Time (hours per year)	317	Quality of judicial processes index (0–18)	4.5
			Total tax and contribution rate (% of profit)	48.8		
Registering property (rank)	77		Postfiling index (0–100)	10.71	Resolving insolvency (rank)	124
Score for registering property (0–100) Procedures (number)	65.73 6				Score for resolving insolvency (0–100) Time (years)	37.54 3.5
Time (days)	45				Cost (% of estate)	38.0
Cost (% of property value)	3.4				Recovery rate (cents on the dollar)	8.8
Quality of land administration index (0–30)	14.5				Strength of insolvency framework index (0–16)	10.5
ECUADOR			Latin America & Caribbean		GNI per capita (US\$)	5,890
Ease of doing business rank (1–190)	123		Ease of doing business score (0–100)	57.94	Population	16,624,858
Starting a business (rank)	168		Getting credit (rank)	112	Trading across borders (rank)	109
Score for starting a business (0–100)	70.58		Score for getting credit (0–100)	45.00	Score for trading across borders (0–100)	68.65
Procedures (number)	11		Strength of legal rights index (0–12) Depth of credit information index (0–8)	1 8	Time to export	24
Time (days) Cost (% of income per capita)	48.5 21.2		Credit bureau coverage (% of adults)	73.3	Documentary compliance (hours) Border compliance (hours)	24 96
Minimum capital (% of income per capita)	0.0		Credit registry coverage (% of adults)	0.0	Cost to export	30
					Documentary compliance (US\$)	140
Dealing with construction permits (rank)	113		Protecting minority investors (rank)	125	Border compliance (US\$)	560
Score for dealing with construction permits (0–100) Procedures (number)	66.38 17		Score for protecting minority investors (0–100) Extent of disclosure index (0–10)	46.67 2	Time to import Documentary compliance (hours)	120
Time (days)	132		Extent of disclosure index (0 10)	5	Border compliance (hours)	24
Cost (% of warehouse value)	1.9		Ease of shareholder suits index (0–10)	6	Cost to import	
Building quality control index (0–15)	8.0		Extent of shareholder rights index (0–10)	9	Documentary compliance (US\$)	75
Getting electricity (rank)	94		Extent of ownership and control index (0–10) Extent of corporate transparency index (0–10)	3	Border compliance (US\$)	250
Score for getting electricity (0–100)	72.22		Extent of corporate dansparency mack (or 10)	3	Enforcing contracts (rank)	79
Procedures (number)	7	~	Paying taxes (rank)	143	Score for enforcing contracts (0–100)	59.38
Time (days)	74		Score for paying taxes (0–100)	59.38 8	Time (days)	523 27.2
Cost (% of income per capita) Reliability of supply and transparency of tariffs index (0–8)	614.7 7		Payments (number per year) Time (hours per year)	664	Cost (% of claim value) Quality of judicial processes index (0–18)	7.5
reliability of supply and transparency of tarins index (o o)	,		Total tax and contribution rate (% of profit)	32.3	quality of judicial processes mack (o 10)	7.5
Registering property (rank)	75		Postfiling index (0–100)	49.54	Resolving insolvency (rank)	158
Score for registering property (0–100) Procedures (number)	65.79 8				Score for resolving insolvency (0–100)	25.36 5.3
Time (days)	38				Time (years) Cost (% of estate)	18.0
Cost (% of property value)	2.1				Recovery rate (cents on the dollar)	18.1
Quality of land administration index (0-30)	16.0				Strength of insolvency framework index (0–16)	5.0
EGYPT, ARAB REP.			Middle East & North Africa		GNI per capita (US\$)	3,010
Ease of doing business rank (1–190)	120		Ease of doing business score (0–100)	58.56	Population	97,553,151
✓ Starting a business (rank)	109	~	Getting credit (rank)	60	Trading across borders (rank)	171
Score for starting a business (0–100)	84.11		Score for getting credit (0–100)	65.00	Score for trading across borders (0–100)	42.23
Procedures (number) Time (days)	6.5 11.5		Strength of legal rights index (0–12) Depth of credit information index (0–8)	5 8	Time to export Documentary compliance (hours)	88
Cost (% of income per capita)	40.3		Credit bureau coverage (% of adults)	27.3	Border compliance (hours)	48
Minimum capital (% of income per capita)	0.0		Credit registry coverage (% of adults)	8.4	Cost to export	
					Documentary compliance (US\$)	100
Score for dealing with construction permits (0–100)	71.77	~	Protecting minority investors (rank) Score for protecting minority investors (0–100)	72 58.33	Border compliance (US\$) Time to import	258
Procedures (number)	19		Extent of disclosure index (0–100)	30.33	Documentary compliance (hours)	265
Time (days)	173		Extent of director liability index (0–10)	3	Border compliance (hours)	240
Cost (% of warehouse value)	1.6		Ease of shareholder suits index (0–10)	3	Cost to import	
Building quality control index (0–15)	14.0		Extent of shareholder rights index (0–10)	5 7	Documentary compliance (US\$) Border compliance (US\$)	1,000
Getting electricity (rank)	96		Extent of ownership and control index (0–10) Extent of corporate transparency index (0–10)	9	border compilance (03\$)	554
Score for getting electricity (0–100)	71.41				Enforcing contracts (rank)	160
Procedures (number)	5	~	Paying taxes (rank)	159	Score for enforcing contracts (0–100)	42.75
Time (days)	53 269.5		Score for paying taxes (0–100) Payments (number per year)	52.73 29	Time (days) Cost (% of claim value)	1,010 26.2
Cost (% of income per capita)	209.3		Time (hours per year)	392	Quality of judicial processes index (0–18)	20.2 5.5
Cost (% of income per capita) Reliability of supply and transparency of tariffs index (0–8)	3				, . ,	3.3
Cost (% of income per capita) Reliability of supply and transparency of tariffs index (0–8)			Total tax and contribution rate (% of profit)	46.4		
Reliability of supply and transparency of tariffs index (0–8) Registering property (rank)	125		Total tax and contribution rate (% of profit) Postfiling index (0–100)		Resolving insolvency (rank)	101
Reliability of supply and transparency of tariffs index (0–8) Registering property (rank) Score for registering property (0–100)	125 55.00				Score for resolving insolvency (0–100)	42.27
Reliability of supply and transparency of tariffs index (0–8) Registering property (rank)	125					
Reliability of supply and transparency of tariffs index (0–8) Registering property (rank) Score for registering property (0–100) Procedures (number)	125 55.00 9				Score for resolving insolvency (0–100) Time (years)	42.27 2.5

✗ Change making it more difficult to do business

	EL SALVADOR		Latin America & Caribbean	etorm making it ea:	GNI per capita (US\$)	3,560
	Ease of doing business rank (1–190)	85	Ease of doing business score (0–100)	65.41	Population	6,377,853
	Starting a business (rank)	147	Getting credit (rank)	22		44
	Score for starting a business (0–100) Procedures (number)	78.41 9	Score for getting credit (0–100) Strength of legal rights index (0–12)	80.00	Score for trading across borders (0–100) Time to export	89.76
	Time (days)	16.5	Depth of credit information index (0–12)	7	Documentary compliance (hours)	9
	Cost (% of income per capita)	45.1	Credit bureau coverage (% of adults)	33.6	Border compliance (hours)	24
	Minimum capital (% of income per capita)	2.7	Credit registry coverage (% of adults)	29.8	Cost to export Documentary compliance (US\$)	50
V	Dealing with construction permits (rank)	173	Protecting minority investors (rank)	161	Border compliance (US\$)	128
	Score for dealing with construction permits (0–100)	51.82	Score for protecting minority investors (0–100)	38.33	Time to import	42
	Procedures (number) Time (days)	17 314	Extent of disclosure index (0–10) Extent of director liability index (0–10)	3 0	Documentary compliance (hours) Border compliance (hours)	13 36
	Cost (% of warehouse value)	5.7	Ease of shareholder suits index (0-10)	7	Cost to import	30
	Building quality control index (0–15)	10.0	Extent of shareholder rights index (0–10)	6	Documentary compliance (US\$)	67
	Getting electricity (rank)	97	Extent of ownership and control index (0–10) Extent of corporate transparency index (0–10)	1 6	Border compliance (US\$)	128
	Score for getting electricity (0–100)	71.24			Enforcing contracts (rank)	109
	Procedures (number)	7	Paying taxes (rank)	62	Score for enforcing contracts (0–100)	55.30
	Time (days) Cost (% of income per capita)	56 553.4	Score for paying taxes (0–100) Payments (number per year)	77.30 7	Time (days) Cost (% of claim value)	816 19.2
	Reliability of supply and transparency of tariffs index (0–8)	6	Time (hours per year)	180	Quality of judicial processes index (0–18)	8.0
	Pagistaving property (rapk)	73	Total tax and contribution rate (% of profit) Postfiling index (0–100)	35.6 49.54	Posolving insolvency (rank)	89
	Registering property (rank) Score for registering property (0–100)	66.32	rostilling index (0–100)	49.54	Resolving insolvency (rank) Score for resolving insolvency (0–100)	45.63
	Procedures (number)	6			Time (years)	3.5
	Time (days)	31			Cost (% of estate)	12.0
	Cost (% of property value) Quality of land administration index (0–30)	3.8 14.0			Recovery rate (cents on the dollar) Strength of insolvency framework index (0–16)	32.5 9.0
	. ,	14.0	Sock Salaman Africa			
	EQUATORIAL GUINEA Ease of doing business rank (1–190)	177	Sub-Saharan Africa Ease of doing business score (0–100)	41.94	GNI per capita (US\$) Population	7,060 1,267,689
	Starting a business (rank)	184	Getting credit (rank)	124	Trading across borders (rank)	175
	Score for starting a business (0–100)	55.74	Score for getting credit (0–100)	40.00	Score for trading across borders (0–100)	32.05
	Procedures (number)	16	Strength of legal rights index (0–12)	6	Time to export	
	Time (days)	33	Depth of credit information index (0–8)	2	Documentary compliance (hours)	154
	Cost (% of income per capita) Minimum capital (% of income per capita)	101.2 22.3	Credit bureau coverage (% of adults) Credit registry coverage (% of adults)	0.0 8.7	Border compliance (hours) Cost to export	132
					Documentary compliance (US\$)	85
	Dealing with construction permits (rank)	163	Protecting minority investors (rank)	149	Border compliance (US\$)	760
	Score for dealing with construction permits (0–100) Procedures (number)	55.01 13	Score for protecting minority investors (0–100) Extent of disclosure index (0–10)	40.00 7	Time to import Documentary compliance (hours)	240
	Time (days)	144	Extent of director liability index (0-10)	1	Border compliance (hours)	240
	Cost (% of warehouse value)	4.1	Ease of shareholder suits index (0–10)	5	Cost to import	70
	Building quality control index (0–15)	1.0	Extent of shareholder rights index (0–10) Extent of ownership and control index (0–10)	4	Documentary compliance (US\$) Border compliance (US\$)	70 985
	Getting electricity (rank)	150	Extent of corporate transparency index (0–10)	4	Border compliance (654)	
	Score for getting electricity (0–100)	54.41	Devines towns (seeds)	170	Enforcing contracts (rank)	101
	Procedures (number) Time (days)	5 106	Paying taxes (rank) Score for paying taxes (0—100)	179 41.54	Score for enforcing contracts (0–100) Time (days)	56.17 475
	Cost (% of income per capita)	872.2	Payments (number per year)	46	Cost (% of claim value)	19.5
	Reliability of supply and transparency of tariffs index (0–8)	0	Time (hours per year)	492	Quality of judicial processes index (0–18)	3.5
	Registering property (rank)	164	Total tax and contribution rate (% of profit) Postfiling index (0–100)	79.4 93.12	Resolving insolvency (rank)	168
	Score for registering property (0–100)	44.45	3 ,		Score for resolving insolvency (0–100)	0.00
	Procedures (number)	6 23			Time (years)	no practice no practice
	Time (days) Cost (% of property value)	12.5			Cost (% of estate) Recovery rate (cents on the dollar)	0.0
	Quality of land administration index (0–30)	4.0			Strength of insolvency framework index (0–16)	0.0
	ERITREA		Sub-Saharan Africa		GNI per capita (US\$)	937
	Ease of doing business rank (1–190)	189	Ease of doing business score (0–100)	23.07	Population	5,918,919
	Starting a business (rank)	187	Getting credit (rank)	186	Trading across borders (rank)	189
	Score for starting a business (0–100) Procedures (number)	51.91 13	Score for getting credit (0–100) Strength of legal rights index (0–12)	0.00	Score for trading across borders (0–100) Time to export	0.00
	Time (days)	84	Depth of credit information index (0–8)	0	Documentary compliance (hours)	no practice
	Cost (% of income per capita)	23.7	Credit bureau coverage (% of adults)	0.0	Border compliance (hours)	no practice
	Minimum capital (% of income per capita)	104.0	Credit registry coverage (% of adults)	0.0	Cost to export Documentary compliance (US\$)	no practice
	Dealing with construction permits (rank)	186	Protecting minority investors (rank)	174	Border compliance (US\$)	no practice
	Score for dealing with construction permits (0–100)	0.00	Score for protecting minority investors (0–100)	31.67	Time to import	
	Procedures (number) Time (days)	no practice no practice	Extent of disclosure index (0–10) Extent of director liability index (0–10)	3 0	Documentary compliance (hours) Border compliance (hours)	no practice no practice
	Cost (% of warehouse value)	no practice	Ease of shareholder suits index (0—10)	5	Cost to import	по ргасисе
	Building quality control index (0–15)	no practice	Extent of shareholder rights index (0–10)	5	Documentary compliance (US\$)	no practice
	Getting electricity (rank)	187	Extent of ownership and control index (0–10) Extent of corporate transparency index (0–10)	3	Border compliance (US\$)	no practice
	Score for getting electricity (0–100)	0.00	Extent of corporate dansparency findex (0-10)	ر	Enforcing contracts (rank)	103
	Procedures (number)	no practice	Paying taxes (rank)	152	Score for enforcing contracts (0–100)	55.93
	Time (days) Cost (% of income per capita)	no practice no practice	Score for paying taxes (0–100) Payments (number per year)	55.90 30	Time (days) Cost (% of claim value)	490 16.6
	Reliability of supply and transparency of tariffs index (0–8)	no practice no practice	Time (hours per year)	216	Quality of judicial processes index (0–18)	3.0
			Total tax and contribution rate (% of profit)	83.7		
	Registering property (rank) Score for registering property (0–100)	180 35.30	Postfiling index (0–100)	93.12	Resolving insolvency (rank) Score for resolving insolvency (0–100)	168 0.00
	Procedures (number)	35.30			Time (years)	no practice
	Time (days)	78			Cost (% of estate)	no practice
	Cost (% of property value) Quality of land administration index (0–30)	9.0 6.5			Recovery rate (cents on the dollar) Strength of insolvency framework index (0–16)	0.0 0.0
	Quality of fatia autilitistiation muck (0-30)	0.5			Substitute to the order of the state of the	0.0

ESTONIA Ease of doing business rank (1–1	90)	16	OECD high income Ease of doing business score (0–100)	80.50	GNI per capita (US\$) Population	18,190 1,315,480
Starting a business (rank)		15	Getting credit (rank)	44	Trading across borders (rank)	17
Score for starting a business (0–100)	g	95.25	Score for getting credit (0–100)	70.00	Score for trading across borders (0–100)	99.92
Procedures (number)		3	Strength of legal rights index (0–12)	7	Time to export	
Time (days)		3.5	Depth of credit information index (0–8)	7	Documentary compliance (hours)	1
Cost (% of income per capita) Minimum capital (% of income per capital)	anita)	1.1 14.6	Credit bureau coverage (% of adults) Credit registry coverage (% of adults)	26.9 0.0	Border compliance (hours) Cost to export	2
willing capital (76 of income per ci	μριτα)	14.0	Credit registry coverage (70 or addres)	0.0	Documentary compliance (US\$)	0
Dealing with construction permi	ts (rank)	14	Protecting minority investors (rank)	83	Border compliance (US\$)	0
Score for dealing with construction pe	rmits (0–100) 8	32.53	Score for protecting minority investors (0–100)	56.67	Time to import	
Procedures (number)		10	Extent of disclosure index (0–10)	8	Documentary compliance (hours)	1
Time (days) Cost (% of warehouse value)		103 0.2	Extent of director liability index (0–10) Ease of shareholder suits index (0–10)	3 6	Border compliance (hours) Cost to import	0
Building quality control index (0–15)		11.0	Extent of shareholder rights index (0–10)	8	Documentary compliance (US\$)	0
banang quanty control mack (o 13)			Extent of ownership and control index (0–10)	3	Border compliance (US\$)	Ö
Getting electricity (rank)		46	Extent of corporate transparency index (0-10)	6		
Score for getting electricity (0–100)	8	33.26			Enforcing contracts (rank)	13
Procedures (number)		5	Paying taxes (rank)	14	Score for enforcing contracts (0–100)	74.34
Time (days) Cost (% of income per capita)	1	91 154.2	Score for paying taxes (0–100) Payments (number per year)	89.56 8	Time (days) Cost (% of claim value)	455 21.9
Reliability of supply and transparency o		8	Time (hours per year)	50	Quality of judicial processes index (0–18)	13.5
		-	Total tax and contribution rate (% of profit)	48.7	() , p ()	
Registering property (rank)		6	Postfiling index (0–100)	99.38	Resolving insolvency (rank)	47
Score for registering property (0-100) 9	91.02			Score for resolving insolvency (0–100)	62.51
Procedures (number)		3			Time (years)	3.0
Time (days)		17.5			Cost (% of estate)	9.0
Cost (% of property value)	0. 20)	0.5			Recovery rate (cents on the dollar)	40.7
Quality of land administration index (U-3U)	27.5			Strength of insolvency framework index (0–16)	13.0
ESWATINI			Sub-Saharan Africa		GNI per capita (US\$)	2,960
Ease of doing business rank (1–1	90)	117	Ease of doing business score (0–100)	58.95	Population	1,367,254
Starting a business (rank)		159	Getting credit (rank)	85	Trading across borders (rank)	32
Score for starting a business (0–100)	7	74.55	Score for getting credit (0–100)	55.00	Score for trading across borders (0–100)	92.92
Procedures (number)		12	Strength of legal rights index (0–12)	4	Time to export	
Time (days)		30	Depth of credit information index (0-8)	7	Documentary compliance (hours)	2
Cost (% of income per capita)		14.8	Credit bureau coverage (% of adults)	43.0	Border compliance (hours)	2
Minimum capital (% of income per ca	apita)	0.2	Credit registry coverage (% of adults)	0.0	Cost to export	7.5
Dealing with construction norm	te (rank)	107	Protecting minority investors (reals)	140	Documentary compliance (US\$)	76 134
Dealing with construction permi Score for dealing with construction pe		56.81	Protecting minority investors (rank) Score for protecting minority investors (0–100)	41.67	Border compliance (US\$) Time to import	134
Procedures (number)	11111125 (0—100)	14	Extent of disclosure index (0–10)	2	Documentary compliance (hours)	4
Time (days)		116	Extent of director liability index (0–10)	5	Border compliance (hours)	3
Cost (% of warehouse value)		3.5	Ease of shareholder suits index (0-10)	6	Cost to import	
Building quality control index (0–15)		7.0	Extent of shareholder rights index (0–10)	6	Documentary compliance (US\$)	76
Coming a landside (cont.)		162	Extent of ownership and control index (0–10)	3	Border compliance (US\$)	134
Getting electricity (rank) Score for getting electricity (0–100)	,	163 47.44	Extent of corporate transparency index (0–10)	3	Enforcing contracts (rank)	172
Procedures (number)	4	6	Paying taxes (rank)	63	Score for enforcing contracts (0–100)	36.72
Time (days)		137	Score for paying taxes (0–100)	77.09	Time (days)	956
Cost (% of income per capita)	6	589.2	Payments (number per year)	33	Cost (% of claim value)	56.1
Reliability of supply and transparency o	f tariffs index (0–8)	0	Time (hours per year)	122	Quality of judicial processes index (0–18)	7.5
D		407	Total tax and contribution rate (% of profit)	35.7	5 11 1 1 (1)	440
Registering property (rank) Score for registering property (0–100	\	107 58.65	Postfiling index (0–100)	83.15	Resolving insolvency (rank) Score for resolving insolvency (0–100)	119 38.72
Procedures (number)) 3	9			Time (years)	2.0
Time (days)		21			Cost (% of estate)	14.5
Cost (% of property value)		7.1			Recovery rate (cents on the dollar)	37.1
Quality of land administration index (0-30)	17.5			Strength of insolvency framework index (0–16)	6.0
ETHIOPIA			Sub-Saharan Africa		GNI per capita (US\$)	740
Ease of doing business rank (1–1	90)	159	Ease of doing business score (0–100)	49.06	Population	104,957,438
(Charting a basing as (mall)		167	Cattle on and the formula	175	T	154
Starting a business (rank) Score for starting a business (0–100)	7	167 70.79	Getting credit (rank) Score for getting credit (0–100)	175 15.00	Trading across borders (rank) Score for trading across borders (0–100)	154 56.00
Procedures (number)	,	11	Strength of legal rights index (0–12)	3	Time to export	30.00
Time (days)		32	Depth of credit information index (0–8)	0	Documentary compliance (hours)	76
Cost (% of income per capita)		52.7	Credit bureau coverage (% of adults)	0.0	Border compliance (hours)	51
Minimum capital (% of income per ca	apita)	0.0	Credit registry coverage (% of adults)	0.4	Cost to export	
5 P 14 A	. (1)	460		470	Documentary compliance (US\$)	175
Dealing with construction permi		168	Protecting minority investors (rank) Score for protecting minority investors (0–100)	178	Border compliance (US\$)	172
Score for dealing with construction	iiiii (0-100)	52.84 13	Extent of disclosure index (0–10)	28.33	Time to import Documentary compliance (hours)	194
Score for dealing with construction pe Procedures (number)		134	Extent of disclosure index (0—10) Extent of director liability index (0—10)	0	Border compliance (hours)	72
Procedures (number)			Ease of shareholder suits index (0–10)		Cost to import	
Procedures (number) Time (days) Cost (% of warehouse value)		14.4		2	Cost to import	
Procedures (number) Time (days)			Extent of shareholder rights index (0–10)	5	Documentary compliance (US\$)	750
Procedures (number) Time (days) Cost (% of warehouse value) Building quality control index (0–15)		14.4 7.0	Extent of shareholder rights index (0–10) Extent of ownership and control index (0–10)	5 3		750 120
Procedures (number) Time (days) Cost (% of warehouse value) Building quality control index (0–15) Getting electricity (rank)		14.4 7.0	Extent of shareholder rights index (0–10)	5	Documentary compliance (US\$) Border compliance (US\$)	120
Procedures (number) Time (days) Cost (% of warehouse value) Building quality control index (0–15) Getting electricity (rank) Score for getting electricity (0–100)	5	14.4 7.0 131 59.71	Extent of shareholder rights index (0–10) Extent of ownership and control index (0–10) Extent of corporate transparency index (0–10)	5 3 4	Documentary compliance (US\$) Border compliance (US\$) * Enforcing contracts (rank)	120 60
Procedures (number) Time (days) Cost (% of warehouse value) Building quality control index (0–15) Getting electricity (rank) Score for getting electricity (0–100) Procedures (number)	5	14.4 7.0 131 59.71 4	Extent of shareholder rights index (0–10) Extent of ownership and control index (0–10) Extent of corporate transparency index (0–10) Paying taxes (rank)	5 3 4	Documentary compliance (US\$) Border compliance (US\$) * Enforcing contracts (rank) Score for enforcing contracts (0–100)	120 60 62.77
Procedures (number) Time (days) Cost (% of warehouse value) Building quality control index (0–15) Getting electricity (rank) Score for getting electricity (0–100)		14.4 7.0 131 59.71	Extent of shareholder rights index (0–10) Extent of ownership and control index (0–10) Extent of corporate transparency index (0–10)	5 3 4	Documentary compliance (US\$) Border compliance (US\$) * Enforcing contracts (rank)	120 60
Procedures (number) Time (days) Cost (% of warehouse value) Building quality control index (0–15) Getting electricity (rank) Score for getting electricity (0–100) Procedures (number) Time (days)	8	14.4 7.0 131 59.71 4 95	Extent of shareholder rights index (0–10) Extent of ownership and control index (0–10) Extent of corporate transparency index (0–10) Paying taxes (rank) Score for paying taxes (0–100) Payments (number per year) Time (hours per year)	130 63.26 29 300	Documentary compliance (US\$) Border compliance (US\$) / Enforcing contracts (rank) Score for enforcing contracts (0–100) Time (days)	60 62.77 530
Procedures (number) Time (days) Cost (% of warehouse value) Building quality control index (0–15) Getting electricity (rank) Score for getting electricity (0–100) Procedures (number) Time (days) Cost (% of income per capita) Reliability of supply and transparency of	8	14.4 7.0 131 59.71 4 95 391.8 0	Extent of shareholder rights index (0–10) Extent of ownership and control index (0–10) Extent of corporate transparency index (0–10) Paying taxes (rank) Score for paying taxes (0–100) Payments (number per year) Time (hours per year) Total tax and contribution rate (% of profit)	5 3 4 130 63.26 29 300 37.7	Documentary compliance (US\$) Border compliance (US\$) Finforcing contracts (rank) Score for enforcing contracts (0–100) Time (days) Cost (% of claim value) Quality of judicial processes index (0–18)	60 62.77 530 15.2 7.0
Procedures (number) Time (days) Cost (% of warehouse value) Building quality control index (0–15) Getting electricity (rank) Score for getting electricity (0–100) Procedures (number) Time (days) Cost (% of income per capita) Reliability of supply and transparency o Registering property (rank)	8 f tariffs index (0–8)	14.4 7.0 131 59.71 4 95 391.8 0	Extent of shareholder rights index (0–10) Extent of ownership and control index (0–10) Extent of corporate transparency index (0–10) Paying taxes (rank) Score for paying taxes (0–100) Payments (number per year) Time (hours per year)	130 63.26 29 300	Documentary compliance (US\$) Border compliance (US\$) Finforcing contracts (rank) Score for enforcing contracts (0–100) Time (days) Cost (% of claim value) Quality of judicial processes index (0–18) Resolving insolvency (rank)	120 60 62.77 530 15.2 7.0
Procedures (number) Time (days) Cost (% of warehouse value) Building quality control index (0–15) Getting electricity (rank) Score for getting electricity (0–100) Procedures (number) Time (days) Cost (% of income per capita) Reliability of supply and transparency o Registering property (rank) Score for registering property (0–100	8 f tariffs index (0–8)	14.4 7.0 131 59.71 4 95 391.8 0	Extent of shareholder rights index (0–10) Extent of ownership and control index (0–10) Extent of corporate transparency index (0–10) Paying taxes (rank) Score for paying taxes (0–100) Payments (number per year) Time (hours per year) Total tax and contribution rate (% of profit)	5 3 4 130 63.26 29 300 37.7	Documentary compliance (US\$) Border compliance (US\$) / Enforcing contracts (rank) Score for enforcing contracts (0–100) Time (days) Cost (% of claim value) Quality of judicial processes index (0–18) Resolving insolvency (rank) Score for resolving insolvency (0–100)	120 60 62.77 530 15.2 7.0 148 30.53
Procedures (number) Time (days) Cost (% of warehouse value) Building quality control index (0–15) Getting electricity (rank) Score for getting electricity (0–100) Procedures (number) Time (days) Cost (% of income per capita) Reliability of supply and transparency or Registering property (rank) Score for registering property (0–100) Procedures (number)	8 f tariffs index (0–8)	14.4 7.0 131 59.71 4 95 391.8 0	Extent of shareholder rights index (0–10) Extent of ownership and control index (0–10) Extent of corporate transparency index (0–10) Paying taxes (rank) Score for paying taxes (0–100) Payments (number per year) Time (hours per year) Total tax and contribution rate (% of profit)	5 3 4 130 63.26 29 300 37.7	Documentary compliance (US\$) Border compliance (US\$) Finforcing contracts (rank) Score for enforcing contracts (0–100) Time (days) Cost (% of claim value) Quality of judicial processes index (0–18) Resolving insolvency (rank) Score for resolving insolvency (0–100) Time (years)	120 60 62.77 530 15.2 7.0 148 30.53 3.0
Procedures (number) Time (days) Cost (% of warehouse value) Building quality control index (0–15) Getting electricity (rank) Score for getting electricity (0–100) Procedures (number) Time (days) Cost (% of income per capita) Reliability of supply and transparency o Registering property (rank) Score for registering property (0–100	8 f tariffs index (0–8)	14.4 7.0 131 59.71 4 95 391.8 0	Extent of shareholder rights index (0–10) Extent of ownership and control index (0–10) Extent of corporate transparency index (0–10) Paying taxes (rank) Score for paying taxes (0–100) Payments (number per year) Time (hours per year) Total tax and contribution rate (% of profit)	5 3 4 130 63.26 29 300 37.7	Documentary compliance (US\$) Border compliance (US\$) / Enforcing contracts (rank) Score for enforcing contracts (0–100) Time (days) Cost (% of claim value) Quality of judicial processes index (0–18) Resolving insolvency (rank) Score for resolving insolvency (0–100)	120 60 62.77 530 15.2 7.0 148 30.53

✗ Change making it more difficult to do business

FUI		East Asia & Pacific	eroriii illakiilg it ee	sier to do business	4,970
Ease of doing business rank (1–190)	101	Ease of doing business score (0–100)	61.15	Population	905,502
Starting a business (rank)	161	Getting credit (rank)	161	Trading across borders (rank)	79
Score for starting a business (0–100)	73.39	Score for getting credit (0–100)	25.00	Score for trading across borders (0–100)	77.57
Procedures (number)	11	Strength of legal rights index (0–12)	5	Time to export	F.C.
Time (days) Cost (% of income per capita)	40 15.9	Depth of credit information index (0–8) Credit bureau coverage (% of adults)	0.0	Documentary compliance (hours) Border compliance (hours)	56 56
Minimum capital (% of income per capita)	0.0	Credit registry coverage (% of adults)	0.0	Cost to export	30
				Documentary compliance (US\$)	76
Dealing with construction permits (rank)	102	Protecting minority investors (rank)	99	Border compliance (US\$)	317
Score for dealing with construction permits (0–100) Procedures (number)	67.72 15	Score for protecting minority investors (0–100) Extent of disclosure index (0–10)	51.67 2	Time to import Documentary compliance (hours)	34
Time (days)	141	Extent of director liability index (0–10)	8	Border compliance (hours)	42
Cost (% of warehouse value)	0.5	Ease of shareholder suits index (0-10)	7	Cost to import	
Building quality control index (0–15)	7.0	Extent of shareholder rights index (0–10)	5	Documentary compliance (US\$)	58
Getting electricity (rank)	93	Extent of ownership and control index (0–10) Extent of corporate transparency index (0–10)	4 5	Border compliance (US\$)	320
Score for getting electricity (0–100)	72.45	Extent of corporate transparency index (o 10)	3	Enforcing contracts (rank)	97
Procedures (number)	4	Paying taxes (rank)	98	Score for enforcing contracts (0–100)	57.05
Time (days)	81	Score for paying taxes (0–100)	71.02	Time (days)	397
Cost (% of income per capita)	1,307.7	Payments (number per year)	38	Cost (% of claim value)	42.6
Reliability of supply and transparency of tariffs index (0–8)	4	Time (hours per year) Total tax and contribution rate (% of profit)	247 32.2	Quality of judicial processes index (0–18)	7.5
Registering property (rank)	57	Postfiling index (0–100)	81.62	Resolving insolvency (rank)	96
Score for registering property (0–100)	71.86	······g ··· (- ·)		Score for resolving insolvency (0–100)	43.77
Procedures (number)	4			Time (years)	1.8
Time (days)	69			Cost (% of estate)	10.0
Cost (% of property value)	3.0			Recovery rate (cents on the dollar)	46.5
Quality of land administration index (0–30)	19.5			Strength of insolvency framework index (0–16)	6.0
FINLAND		OECD high income		GNI per capita (US\$)	44,580
Ease of doing business rank (1–190)	17	Ease of doing business score (0-100)	80.35	Population	5,511,303
Starting a business (rank)	43	Getting credit (rank)	60	Trading across borders (rank)	34
Score for starting a business (0–100)	92.43	Score for getting credit (0–100)	65.00	Score for trading across borders (0–100)	92.44
Procedures (number)	3 17	Strength of legal rights index (0–12)	7	Time to export Documentary compliance (hours)	2
Time (days) Cost (% of income per capita)	0.8	Depth of credit information index (0–8) Credit bureau coverage (% of adults)	6 21.4	Border compliance (hours)	2 36
Minimum capital (% of income per capita)	6.1	Credit registry coverage (% of adults)	0.0	Cost to export	30
				Documentary compliance (US\$)	70
Dealing with construction permits (rank)	34	Protecting minority investors (rank)	72	Border compliance (US\$)	213
Score for dealing with construction permits (0–100)	75.79	Score for protecting minority investors (0–100)	58.33	Time to import	
Procedures (number) Time (days)	17 65	Extent of disclosure index (0–10) Extent of director liability index (0–10)	6 4	Documentary compliance (hours) Border compliance (hours)	1 2
Cost (% of warehouse value)	0.9	Ease of shareholder suits index (0–10)	8	Cost to import	-
Building quality control index (0-15)	10.0	Extent of shareholder rights index (0-10)	6	Documentary compliance (US\$)	0
		Extent of ownership and control index (0–10)	2	Border compliance (US\$)	0
Getting electricity (rank) Score for getting electricity (0–100)	25 88.98	Extent of corporate transparency index (0–10)	9	Enforcing contracts (rank)	46
Procedures (number)		✓ Paying taxes (rank)	11	Enforcing contracts (rank) Score for enforcing contracts (0–100)	66.40
Time (days)	42	Score for paying taxes (0–100)	90.64	Time (days)	485
Cost (% of income per capita)	25.9	Payments (number per year)	8	Cost (% of claim value)	16.2
Reliability of supply and transparency of tariffs index (0–8)	8	Time (hours per year)	90	Quality of judicial processes index (0–18)	8.5
Registering property (rank)	28	Total tax and contribution rate (% of profit) Postfiling index (0–100)	37.3 93.09	Resolving insolvency (rank)	2
Score for registering property (0–100)	80.73	rostning mack to rooy	33.03	Score for resolving insolvency (0–100)	92.81
Procedures (number)	3			Time (years)	0.9
Time (days)	47			Cost (% of estate)	3.5
Cost (% of property value)	4.0			Recovery rate (cents on the dollar)	88.3
Quality of land administration index (0–30)	26.5			Strength of insolvency framework index (0–16)	14.5
FRANCE	22	OECD high income		GNI per capita (US\$)	37,970
Ease of doing business rank (1–190)	32	Ease of doing business score (0–100)	77.29	Population	67,118,648
Starting a business (rank)	30	Getting credit (rank)	99	Trading across borders (rank)	1
Score for starting a business (0–100)	93.27	Score for getting credit (0–100)	50.00	Score for trading across borders (0–100)	100.00
Procedures (number) Time (days)	5 3.5	Strength of legal rights index (0–12) Depth of credit information index (0–8)	4 6	Time to export Documentary compliance (hours)	1
Cost (% of income per capita)	0.7	Credit bureau coverage (% of adults)	0.0	Border compliance (hours)	0
Minimum capital (% of income per capita)	0.0	Credit registry coverage (% of adults)	47.1	Cost to export	_
				Documentary compliance (US\$)	0
Dealing with construction permits (rank)	19	Protecting minority investors (rank)	38	Border compliance (US\$)	0
Score for dealing with construction permits (0–100) Procedures (number)	79.30 9	Score for protecting minority investors (0–100) Extent of disclosure index (0–10)	66.67 8	Time to import Documentary compliance (hours)	1
Time (days)	183	Extent of disclosure fildex (0 10) Extent of director liability index (0–10)	3	Border compliance (hours)	0
Cost (% of warehouse value)	3.0	Ease of shareholder suits index (0-10)	6	Cost to import	
Building quality control index (0–15)	14.0	Extent of shareholder rights index (0–10)	5	Documentary compliance (US\$)	0
Gotting electricity (reals)	14	Extent of ownership and control index (0–10)	8	Border compliance (US\$)	0
Getting electricity (rank) Score for getting electricity (0–100)	92.01	Extent of corporate transparency index (0–10)	10	Enforcing contracts (rank)	12
Procedures (number)	4	✓ Paying taxes (rank)	55	Score for enforcing contracts (0–100)	74.89
Time (days)	53	Score for paying taxes (0–100)	79.31	Time (days)	395
Cost (% of income per capita)	5.8	Payments (number per year)	9	Cost (% of claim value)	17.4
Reliability of supply and transparency of tariffs index (0–8)	8	Time (hours per year) Total tax and contribution rate (% of profit)	139 60.4	Quality of judicial processes index (0–18)	12.0
Registering property (rank)	96	Postfiling index (0—100)	92.40	Resolving insolvency (rank)	28
	63.33		32.40	Score for resolving insolvency (0–100)	74.08
Score for registering property (0–100)	05.55				
Procedures (number)	8			Time (years)	1.9
Procedures (number) Time (days)	8 42			Cost (% of estate)	9.0
Procedures (number)	8				

	GABON		Sub-Saharan Africa	Neioni making it ea	GNI per capita (US\$)	6,610
	Ease of doing business rank (1–190)	169	Ease of doing business score (0–100)	45.58	Population	2,025,137
~	Starting a business (rank)	124	Getting credit (rank)	124	Trading across borders (rank)	170
	Score for starting a business (0–100) Procedures (number)	82.59 7	Score for getting credit (0–100) Strength of legal rights index (0–12)	40.00 6	Score for trading across borders (0–100) Time to export	43.94
	Time (days)	31	Depth of credit information index (0-8)	2	Documentary compliance (hours)	60
	Cost (% of income per capita)	6.1	Credit bureau coverage (% of adults)	0.0	Border compliance (hours)	96
	Minimum capital (% of income per capita)	2.5	Credit registry coverage (% of adults)	29.0	Cost to export Documentary compliance (US\$)	200
V	Dealing with construction permits (rank)	144	Protecting minority investors (rank)	161	Border compliance (US\$)	1,633
	Score for dealing with construction permits (0–100) Procedures (number)	59.23 14	Score for protecting minority investors (0–100) Extent of disclosure index (0–10)	38.33 7	Time to import	120
	Time (days)	276	Extent of disclosure findex (0–10) Extent of director liability index (0–10)	1	Documentary compliance (hours) Border compliance (hours)	84
	Cost (% of warehouse value)	1.0	Ease of shareholder suits index (0–10)	4	Cost to import	
	Building quality control index (0–15)	7.5	Extent of shareholder rights index (0–10) Extent of ownership and control index (0–10)	4	Documentary compliance (US\$) Border compliance (US\$)	170 1,320
,	Getting electricity (rank)	161	Extent of ownership and control index (0–10) Extent of corporate transparency index (0–10)	4	Border compliance (03\$)	1,520
Ť	Score for getting electricity (0–100)	49.58			✓ Enforcing contracts (rank)	180
	Procedures (number) Time (days)	7 148	X Paying taxes (rank) Score for paying taxes (0–100)	183 35.92	Score for enforcing contracts (0–100) Time (days)	32.84 1,160
	Cost (% of income per capita)	1,294.9	Payments (number per year)	50	Cost (% of claim value)	34.3
	Reliability of supply and transparency of tariffs index (0-8)	. 3	Time (hours per year)	632	Quality of judicial processes index (0–18)	4.0
	Posistaving property (reals)	178	Total tax and contribution rate (% of profit) Postfiling index (0—100)	47.1 42.47	Resolving insolvency (rank)	129
-	Registering property (rank) Score for registering property (0–100)	37.09	rostilling index (0–100)	42.47	Score for resolving insolvency (0–100)	36.29
	Procedures (number)	6			Time (years)	5.0
	Time (days)	102			Cost (% of estate)	14.5
	Cost (% of property value)	11.5 4.5			Recovery rate (cents on the dollar) Strength of insolvency framework index (0–16)	15.2 9.0
	Quality of land administration index (0–30)	4.3			, , , , , , , , , , , , , , , , , , , ,	
	GAMBIA, THE Ease of doing business rank (1–190)	149	Sub-Saharan Africa Ease of doing business score (0–100)	51.72	GNI per capita (US\$) Population	450 2,100,568
			` ′		·	
	Starting a business (rank)	169	Getting credit (rank)	134 35.00	Trading across borders (rank) Score for trading across borders (0–100)	113
	Score for starting a business (0–100) Procedures (number)	69.91 7	Score for getting credit (0–100) Strength of legal rights index (0–12)	35.00 7	Time to export	67.81
	Time (days)	25	Depth of credit information index (0–8)	0	Documentary compliance (hours)	48
	Cost (% of income per capita)	120.9	Credit bureau coverage (% of adults)	0.0	Border compliance (hours)	109
	Minimum capital (% of income per capita)	0.0	Credit registry coverage (% of adults)	0.0	Cost to export Documentary compliance (US\$)	133
	Dealing with construction permits (rank)	123	Protecting minority investors (rank)	165	Border compliance (US\$)	381
	Score for dealing with construction permits (0–100)	64.51	Score for protecting minority investors (0–100)	36.67	Time to import	
	Procedures (number)	12 144	Extent of disclosure index (0–10)	2 5	Documentary compliance (hours)	32 87
	Time (days) Cost (% of warehouse value)	2.0	Extent of director liability index (0–10) Ease of shareholder suits index (0–10)	5	Border compliance (hours) Cost to import	0/
	Building quality control index (0-15)	4.5	Extent of shareholder rights index (0-10)	4	Documentary compliance (US\$)	152
	Catting alastuicity (souly)	100	Extent of ownership and control index (0–10)	1 5	Border compliance (US\$)	326
	Getting electricity (rank) Score for getting electricity (0–100)	160 50.12	Extent of corporate transparency index (0–10)	5	Enforcing contracts (rank)	117
	Procedures (number)	5	Paying taxes (rank)	169	Score for enforcing contracts (0–100)	53.91
	Time (days)	78	Score for paying taxes (0–100)	49.34	Time (days)	407
	Cost (% of income per capita) Reliability of supply and transparency of tariffs index (0–8)	3,248.9 0	Payments (number per year) Time (hours per year)	49 326	Cost (% of claim value) Quality of judicial processes index (0–18)	37.9 5.0
	remaining of supply and damsparency of talks mack (or of		Total tax and contribution rate (% of profit)	51.3	quality of judicial processes mach (o 10)	5.0
	Registering property (rank)	132	Postfiling index (0–100)	53.46	Resolving insolvency (rank)	128
	Score for registering property (0–100) Procedures (number)	53.29 5			Score for resolving insolvency (0—100) Time (years)	36.59 2.0
	Time (days)	66			Cost (% of estate)	14.5
	Cost (% of property value)	7.6			Recovery rate (cents on the dollar)	27.3
	Quality of land administration index (0–30)	8.5			Strength of insolvency framework index (0–16)	7.0
	GEORGIA Ease of doing business rank (1–190)	6	Europe & Central Asia Ease of doing business score (0–100)	83.28	GNI per capita (US\$) Population	3,790 3,717,100
	(,		,,,,,,,, .		.,	-,,
~	Starting a business (rank) Score for starting a business (0–100)	99.34	Getting credit (rank) Score for getting credit (0–100)	12 85.00	Trading across borders (rank) Score for trading across borders (0–100)	90.03
	Procedures (number)	1	Strength of legal rights index (0–12)	9	Time to export	30.03
	Time (days)	2	Depth of credit information index (0–8)	8	Documentary compliance (hours)	2
	Cost (% of income per capita) Minimum capital (% of income per capita)	2.2 0.0	Credit bureau coverage (% of adults) Credit registry coverage (% of adults)	100.0 0.0	Border compliance (hours) Cost to export	6
	Willimum capital (// or income per capita)	0.0	Credit registry coverage (// or addits/	0.0	Documentary compliance (US\$)	0
	Dealing with construction permits (rank)	27	Protecting minority investors (rank)	2	Border compliance (US\$)	112
	Score for dealing with construction permits (0–100) Procedures (number)	77.61	Score for protecting minority investors (0–100) Extent of disclosure index (0–10)	81.67 9	Time to import Documentary compliance (hours)	2
	Time (days)	11 63	Extent of disclosure findex (0–10) Extent of director liability index (0–10)	6	Border compliance (hours)	15
	Cost (% of warehouse value)	0.3	Ease of shareholder suits index (0-10)	9	Cost to import	
	Building quality control index (0–15)	7.0	Extent of shareholder rights index (0–10)	7	Documentary compliance (US\$)	189
	Getting electricity (rank)	39	Extent of ownership and control index (0–10) Extent of corporate transparency index (0–10)	9 9	Border compliance (US\$)	396
	Score for getting electricity (0–100)	84.38			✓ Enforcing contracts (rank)	8
	Procedures (number)	3	Paying taxes (rank)	16	Score for enforcing contracts (0–100)	76.90
	Time (days) Cost (% of income per capita)	71 157.4	Score for paying taxes (0–100) Payments (number per year)	89.03 5	Time (days) Cost (% of claim value)	285 25.0
	Reliability of supply and transparency of tariffs index (0–8)	5	Time (hours per year)	220	Quality of judicial processes index (0–18)	13.0
	Projection and the control of the co		Total tax and contribution rate (% of profit)	9.9	Production for the second (1)	
	Registering property (rank) Score for registering property (0–100)	92.86	Postfiling index (0–100)	85.89	Resolving insolvency (rank) Score for resolving insolvency (0–100)	56.03
	Procedures (number)	1			Time (years)	2.0
	Time (days)	1			Cost (% of estate)	10.0
	Cost (% of property value) Quality of land administration index (0–30)	0.0 21.5			Recovery rate (cents on the dollar) Strength of insolvency framework index (0–16)	40.2 11.0
					Sa singar or insorrency numerouth index (U=10)	11.0

✗ Change making it more difficult to do business

Setting a buttones with (1-150) 2.6 Setting a buttones with (1-150) 5.15 Setting a buttones (1-100) 5.15 Setting a buttones	GERMANY		✓ Re OECD high income	form making it eas	ier to do business	icult to do business 43,490
Some Standay abstracts 1-100 1-17 1-		24		78.90		
Production foundation 1	Starting a business (rank)	114	Getting credit (rank)	44	Trading across borders (rank)	40
Employ Control Contr						91.77
Coord for forman per capital 100 2004 constitutive (per capital 100						1
Description Contemporary completion 1916 19	Cost (% of income per capita)	6.7	Credit bureau coverage (% of adults)	100.0	Border compliance (hours)	36
Design with construction permits (ant)	Minimum capital (% of income per capita)	31.0	Credit registry coverage (% of adults)	2.0		45
Process Security 19	Dealing with construction permits (rank)	24	Protecting minority investors (rank)	72		
Enter of Accept to John 19 5 5 5 5 5 5 5 5 5	Score for dealing with construction permits (0–100)	78.16	Score for protecting minority investors (0–100)	58.33	Time to import	
Coor See forwardness value 12 25 25 25 25 25 25 25						
Electrical particity (rem)						· ·
Setter of processor general processor proces	Building quality control index (0–15)	9.5				
Some for grating electricity (1-10) 99.79 Purples taxes (build 100 1	Getting electricity (rank)	5			Border compliance (US\$)	0
Serie for paymy target part parts part parts p	Score for getting electricity (0–100)					
Coat (ref. of hourse per capital) who throughout per lamb in the Oil 9 8 8 8 8 8 14.4 14.5						
Relativity of supply and improprenty facely 5 (1905) Some for implicating property (inchical property (inchi						
Registring property (ann) 578 Prozeding index (0-100) 57.7 Resolving incoversory (ann) 3.12 Filter (property color) 5.02 Filter (property color)			Time (hours per year)			
Score for registring property (1-10) 5-20	Registering property (rank)	78			Resolving insolvency (rank)	1
Procedure (number) 6			rostning index (o roo)	37.07		
Cost (for ignopety whele)					Time (years)	
GHANA Sub-sharm Africa Sub						
Starting a business rank (1-190)						
Starting a business rank (1-190)			Sub-Saharan Africa			
Score for farating a business (0-100)		114		59.22		
Procedures (number) 8 Strength of legal rights index (0-12) 6 Documentary compliance (hours) 89 Cost (%) of income per capita) 1.5 Deptite of cells information index (0-8) 2.2 Bodet compliance (hours) 1.5	Starting a business (rank)	108	Getting credit (rank)	73	Trading across borders (rank)	156
Time (days)						54.84
Cost (% of income per capita) 15.5 Credit bureau coverage (% of adults) 22.4 Cost (income per capita) 1.6 Credit bureau coverage (% of adults) 0.0 Cost to expert						80
Dealing with construction permits (rank) 115 50ce for dealing with construction permits (rank) 115 50ce for dealing with construction permits (rank) 115 50ce for for dealing with construction permits (rank) 116 50ce for protecting minority invectors (rank) 170			Credit bureau coverage (% of adults)			
Dealing with construction permits (-ind) 115 50xce for dealing with construction permits (-ind) 116	Minimum capital (% of income per capita)	1.4	Credit registry coverage (% of adults)	0.0		455
Score for faeling with construction permits (0-100) 66.16 Score for protecting minority invectors (0-101) 7.	Dealing with construction permits (rank)	115	Protecting minority investors (rank)	gg		
Time (days)						450
Cost (% of varienouse value)						
Building quality control index (0-15) 11.0 Extert of shareholder rights index (0-10) 6 Documentary compliance (USS) 474						80
Extent of corporate transparency index (0-10) 3 2 2 2 2 2 2 2 2 2			Extent of shareholder rights index (0-10)	6	Documentary compliance (US\$)	
Score for getting electricity (0-100)	Cotting plactwicity (rank)	96			Border compliance (US\$)	553
Time (days)			Extent of corporate transparency index (0-10)	3	Enforcing contracts (rank)	116
Cost (% of income per capital) Payments furmber per year) 31 Cost (% of claim value) 23.0						
Registering property (cank) 123						
Registering property (rank) 123 Postfiling index (0−100) 49,54 Resolving insolvency (rank) 160 50cro for registering property (0−100) 55,54 Procedures (number) 6 Time (days) 47 Cost (% of property value) 6.1 Quality of land administration index (0−30) 8.0 Cost (% of property value) 6.1 Recovery rate (cents on the dollar) 23.1 Strength of insolvency (namework index (0−16) 4.0 Recovery rate (cents on the dollar) 23.1 Strength of insolvency (namework index (0−16) 4.0 Recovery rate (cents on the dollar) 23.1 Strength of insolvency (namework index (0−16) 4.0 Recovery rate (cents on the dollar) 23.1 Recovery rate (cents on the dollar) 23.2 Recovery rate (cents on the dollar) 23.2 Recovery rate (cents on the dollar) 23.2						
Score for resistering property (0-100) 55.54 Time (days) 6.1 Cost (% of property value) 6.1 Cost (% of varehouse value) 6.1 Cost (% of of varehouse value)	Pagistaving property (rapk)	122			Posolving insolvency (rook)	160
Time (days Cost (% of property value) 6.1 Cost (% of property value) 6.1 Recovey rate (cents on the dollar) 23.1 Cost (% of property value) 6.1 Strength of insolvency framework index (0−16) 4.0			rostilling index (0–100)	49.54		
Cost (% of property value)	Procedures (number)	6				1.9
Quality of land administration index (0–30) 8.0 Strength of insolvency framework index (0–16) 4.0						
Ease of doing business rank (1-190) 72 Ease of doing business score (0-100) 68.08 Population 10,760,421						
Ease of doing business rank (1-190) 72 Ease of doing business score (0-100) 68.08 Population 10,760,421	GREECE		OECD high income		GNI per capita (US\$)	18,090
Score for starting a business (0-100) 92.39 Score for getting credit (0-100) 50.00 Score for trading across borders (0-100) 93.72		72		68.08		10,760,421
Procedures (number) ITIME (days) 12.5 Depth of credit information index (0-12) Oct (% of income per capita) 1.5 Credit bursau coverage (% of adults) Cost (% of income per capita) 1.5 Credit bursau coverage (% of adults) Octor (% of income per capita) 0.0 Credit registry coverage (% of adults) Octor (% of income per capita) Octor (% of dealing with construction permits (rank) Octor (% of dealing with construction permits (0-100) Octor (0-10) Octor						
Time (days) 12.5 Depth of credit information index (0−8) 7 Documentary compliance (hours) 1 Cost (% of income per capita) 1.5 Credit bureau coverage (% of adults) 72.5 Border compliance (hours) 24 Minimum capital (% of income per capita) 0.0 Credit registry coverage (% of adults) 72.5 Border compliance (hours) 24 Documentary compliance (US\$) 30 Credit registry coverage (% of adults) 8.0 Credit registry coverage (% of adults) 8.0 Credit registry coverage (% of adults) 9.0 Credit registry cover						93.72
Cost (% of income per capita)						1
Documentary compliance (US\$) 30 Score for dealing with construction permits (rank) 5.29 Score for dealing with construction permits (0-100) 75.29 Procedures (number) 1.7 If Extent of disclosure index (0-10) 7 Building quality control index (0-15) 1.3.0 Extent of director liability index (0-10) 7 Building quality control index (0-15) 1.3.0 Extent of shareholder suits index (0-10) 7 Score for getting electricity (rank) 7 Procedures (number) 7 Score for getting electricity (0-100) 75.97 Procedures (number) 7 Procedures (number) 7 Irime (days) 7 Registering property (rank) 8 Reliability of supply and transparency of tariffs index (0-8) 7 Irime (hours per year) 193 Procedures (number) 153 Score for registering property (rank) 154 Score for registering property (rank) 155 Score for registering property (rank) 154 Score for registering property (rank) 155 Score for registering property (rank) 154 Score for registering property (rank) 155 Score for registering property (rank) 154 Score for registering property (rank) 155 Score for registering property (rank) 156 Score for registering property (rank) 157 Resolving insolvency (rank) 158 Score for resolving insolvency (rank)	Cost (% of income per capita)	1.5	Credit bureau coverage (% of adults)		Border compliance (hours)	
Protecting with construction permits (rank) 39 Score for dealing with construction permits (0-100) 75.29 Score for protecting minority investors (0-100) 63.33 Time to import	Minimum capital (% of income per capita)	0.0	Credit registry coverage (% of adults)	0.0		20
Procedures (number) 17 Extent of disclosure index (0-10) 7 Documentary compliance (hours) 1 Cost (% of warehouse value) 1.9 Ease of shareholder subts index (0-10) 5 Cost to import 1 Documentary compliance (hours) 1 Documentary comp	✓ Dealing with construction permits (rank)	39	Protecting minority investors (rank)	51		
Time (days)						
Cost (% of warehouse value) Building quality control index (0–15) Building quality control index (0–15) Building quality control index (0–15) Extent of shareholder rights index (0–10) Extent of shareholder rights index (0–10) Extent of ownership and control index (0–10) Father of ownership and control index (0–10) Border compliance (US\$) Documentary compliance (US\$) Border compliance (US\$) Border compliance (US\$) Documentary compliance (US\$) Border compliance (US\$) Border compliance (US\$) Documentary compliance (US\$) Border compl						
Extent of ownership and control index (0-10) 7 8 8 8 8 8 8 8 8 8			Ease of shareholder suits index (0-10)			'
Getting electricity (rank)79 Score for getting electricity (0−100)Extent of corporate transparency index (0−10)8Enforcing contracts (rank)132 Score for enforcing contracts (rank)132 Score for enforcing contracts (0−100)50.19 	Building quality control index (0–15)	13.0				
Score for getting electricity (0−100) 75.97 Paying taxes (rank) 65 Score for enforcing contracts (rank) 132 Procedures (number) 55 Score for paying taxes (0−100) 76.89 Time (days) 1,580 Cost (% of income per capita) 69.9 Payments (number per year) 8 Cost (% of claim value) 14.4 Reliability of supply and transparency of tariffs index (0−8) 7 Time (hours per year) 193 Quality of judicial processes index (0−18) 12.0 X Registering property (rank) 153 Postfiling index (0−100) 75.70 Resolving insolvency (rank) 62 Score for registering property (0−100) 47.59 Postfiling index (0−100) 75.70 Resolving insolvency (cank) 55.39 Time (days) 20 Cost (% of estate) 9.0 3.5 Cost (% of property value) 4.8 Recovery rate (cents on the dollar) 33.2	Getting electricity (rank)	79			burder compilance (03\$)	U
Time (days) 55 Score for paying taxes (0–100) 76.89 Time (days) 1,580 Cost (% of income per capita) 69.9 Payments (number per year) 8 Cost (% of claim value) 14.4 Reliability of supply and transparency of tariffs index (0–8) 7 Time (hours per year) 193 Quality of judicial processes index (0–18) 12.0 Valiety of procedures (number) 75.70 Resolving insolvency (rank) 62 Score for registering property (0–100) 47.59 Procedures (number) 11 Time (days) 20 Cost (% of property value) 4.8 Recovery rate (cents on the dollar) 33.2	Score for getting electricity (0–100)	75.97				
Cost (% of income per capita) Reliability of supply and transparency of tariffs index (0–8) Reliability of supply and transparency of tariffs index (0–8) Reliability of supply and transparency of tariffs index (0–8) Total tax and contribution rate (% of profit) Total tax and contribution rate (% of profit) Score for registering property (0–100) Procedures (number) Time (days) Cost (% of property value) Payments (number per year) Time (hours per year) Total tax and contribution rate (% of profit) Total tax and contributio						
Reliability of supply and transparency of tariffs index (0–8) 7 Time (hours per year) 193 Quality of judicial processes index (0–18) 12.0 Total tax and contribution rate (% of profit) 51.9 X Registering property (rank) 153 Postfiling index (0–100) 75.0 Resolving insolvency (rank) 62 Score for registering property (0–100) 47.59 Procedures (number) 11 Time (days) 20 Cost (% of property value) 4.8 Cost (% of property value) 4.8 Recovery rate (cents on the dollar) 33.2		69.9	Payments (number per year)	8	Cost (% of claim value)	14.4
xRegistering property (rank)153Postfiling index (0-100)75.70Resolving insolvency (rank)62Score for registering property (0-100)47.59Score for resolving insolvency (0-100)55.39Procedures (number)11Time (days)3.5Time (days)20Cost (% of estate)9.0Cost (% of property value)4.8Recovery rate (cents on the dollar)33.2			Time (hours per year)			
Score for registering property (0–100) 47.59 Score for resolving insolvency (0–100) 55.39 Procedures (number) 11 Time (years) 3.5 Time (days) 20 Cost (% of estate) 9.0 Cost (% of property value) 4.8 Recovery rate (cents on the dollar) 33.2	Registering property (rank)	153			Resolving insolvency (rank)	62
Time (days) 20 Cost (% of estate) 9.0 Cost (% of property value) 4.8 Recovery rate (cents on the dollar) 33.2	Score for registering property (0–100)	47.59	· · · · · · · · · · · · · · · · · · ·		Score for resolving insolvency (0–100)	55.39
Cost (% of property value) 4.8 Recovery rate (cents on the dollar) 33.2						

tarting a business (rank) core for starting a business (0–100) cocedures (number) me (days)	147	Latin America & Caribbean Ease of doing business score (0–100)	52.71	GNI per capita (US\$) Population	9,650 107,825
core for starting a business (0–100) ocedures (number) me (days)				•	·
ocedures (number) me (days)	85 87.26	✓ Getting credit (rank) Score for getting credit (0–100)	144 30.00	Trading across borders (rank) Score for trading across borders (0–100)	135 61.52
	6	Strength of legal rights index (0–12)	6	Time to export	01.52
	15	Depth of credit information index (0-8)	0	Documentary compliance (hours)	13
ost (% of income per capita)	14.0	Credit bureau coverage (% of adults)	0.0	Border compliance (hours)	101
inimum capital (% of income per capita)	0.0	Credit registry coverage (% of adults)	0.0	Cost to export	40
ealing with construction permits (rank)	130	Protecting minority investors (rank)	132	Documentary compliance (US\$) Border compliance (US\$)	1,034
core for dealing with construction permits (0–100)	62.53	Score for protecting minority investors (0–100)	43.33	Time to import	1,054
ocedures (number)	15	Extent of disclosure index (0–10)	4	Documentary compliance (hours)	24
me (days)	146	Extent of director liability index (0-10)	8	Border compliance (hours)	37
ost (% of warehouse value)	1.7	Ease of shareholder suits index (0–10)	8	Cost to import	
uilding quality control index (0–15)	5.0	Extent of shareholder rights index (0–10)	3	Documentary compliance (US\$)	50
etting electricity (rank)	89	Extent of ownership and control index (0–10) Extent of corporate transparency index (0–10)	2	Border compliance (US\$)	1,256
core for getting electricity (0–100)	73.34	Extent of corporate transparency index (0=10)		Enforcing contracts (rank)	80
ocedures (number)	5	Paying taxes (rank)	142	Score for enforcing contracts (0–100)	59.33
me (days)	38	Score for paying taxes (0–100)	59.62	Time (days)	688
ost (% of income per capita)	169.4	Payments (number per year)	42	Cost (% of claim value)	32.6
eliability of supply and transparency of tariffs index (0–8)	3	Time (hours per year)	140	Quality of judicial processes index (0–18)	11.0
	146	Total tax and contribution rate (% of profit)	47.8	Describing in the second (see 1)	100
egistering property (rank)	146	Postfiling index (0–100)	48.85	Resolving insolvency (rank)	168
ore for registering property (0–100)	50.14			Score for resolving insolvency (0–100)	0.00
ocedures (number)	8			Time (years)	no practice
me (days)	32 7.4			Cost (% of estate) Recovery rate (cents on the dollar)	no practice 0.0
ost (% of property value) uality of land administration index (0–30)	7.4			Strength of insolvency framework index (0–16)	0.0
<u> </u>	7.0			<u> </u>	
SUATEMALA ase of doing business rank (1–190)	98	Latin America & Caribbean	62.17	GNI per capita (US\$)	4,060 16,913,503
ase of doing business rank (1–190)	98	Ease of doing business score (0–100)	62.17	Population	16,913,503
tarting a business (rank)	89	Getting credit (rank)	22	Trading across borders (rank)	83
ore for starting a business (0–100)	86.71	Score for getting credit (0–100)	80.00	Score for trading across borders (0–100)	77.15
ocedures (number)	6	Strength of legal rights index (0–12)	9	Time to export	
me (days)	15	Depth of credit information index (0–8)	7	Documentary compliance (hours)	48
ost (% of income per capita)	18.1	Credit bureau coverage (% of adults)	7.0	Border compliance (hours)	36
inimum capital (% of income per capita)	0.6	Credit registry coverage (% of adults)	24.2	Cost to export	100
ealing with construction permits (rank)	122	Protecting minority investors (rank)	174	Documentary compliance (US\$) Border compliance (US\$)	105 310
core for dealing with construction permits (0–100)	64.72	Score for protecting minority investors (0–100)	31.67	Time to import	310
ocedures (number)	11	Extent of disclosure index (0–10)	31.07	Documentary compliance (hours)	32
me (days)	230	Extent of director liability index (0–10)	2	Border compliance (hours)	72
ost (% of warehouse value)	6.3	Ease of shareholder suits index (0-10)	5	Cost to import	
uilding quality control index (0–15)	11.0	Extent of shareholder rights index (0–10)	5	Documentary compliance (US\$)	37
		Extent of ownership and control index (0–10)	1	Border compliance (US\$)	405
etting electricity (rank)	44	Extent of corporate transparency index (0–10)	3	5.6 · · · · · · · · · · · · · · · · · · ·	476
core for getting electricity (0–100) cocedures (number)	84.12 5	Paying taxes (rank)	102	Enforcing contracts (rank) Score for enforcing contracts (0–100)	176 34.55
me (days)	44	Score for paying taxes (0–100)	70.30	Time (days)	1,402
ost (% of income per capita)	515.4	Payments (number per year)	70.50	Cost (% of claim value)	26.5
eliability of supply and transparency of tariffs index (0–8)		Time (hours per year)	248	Quality of judicial processes index (0–18)	6.0
, , , , , , , , , , , , , , , , , , , ,		Total tax and contribution rate (% of profit)	35.2	. , , , , , , , , , , , , , , , , , , ,	
egistering property (rank)	86	Postfiling index (0–100)	33.04	Resolving insolvency (rank)	156
core for registering property (0–100)	64.90			Score for resolving insolvency (0–100)	27.59
ocedures (number)	7			Time (years)	3.0
me (days)	24			Cost (% of estate)	14.5
	3.7			Recovery rate (cents on the dollar) Strength of insolvency framework index (0—16)	28.0
ost (% of property value)	13.5				
uality of land administration index (0–30)				, , , , , , , , , , , , , , , , , , , ,	
uality of land administration index (0–30)		Sub-Saharan Africa		GNI per capita (US\$)	820
uality of land administration index (0–30)	152	Sub-Saharan Africa Ease of doing business score (0–100)	51.51	, , , , , , , , , , , , , , , , , , , ,	820
uality of land administration index (0–30)	152	Ease of doing business score (0-100)		GNI per capita (US\$)	820 12,717,176
uality of land administration index (0–30) UINEA ase of doing business rank (1–190)				GNI per capita (US\$) Population	820 12,717,176 167
uality of land administration index (0–30) UINIFA ase of doing business rank (1–190) tarting a business (rank)	111 83.90 6	Ease of doing business score (0–100) Getting credit (rank) Score for getting credit (0–100) Strength of legal rights index (0–12)	144 30.00 6	GNI per capita (USS) Population / Trading across borders (rank) Score for trading across borders (0–100) Time to export	820 12,717,176
BUINEA ase of doing business rank (1–190) tarting a business (rank) core for starting a business (0–100) ocedures (number) me (days)	83.90 6	Ease of doing business score (0–100) Getting credit (rank) Score for getting credit (0–100) Strength of legal rights index (0–12) Depth of credit information index (0–8)	144 30.00 6 0	GNI per capita (USS) Population Trading across borders (rank) Score for trading across borders (0–100) Time to export Documentary compliance (hours)	12,717,176 167 47.82
tuality of land administration index (0–30) IUINEA ase of doing business rank (1–190) tarting a business (rank) tore for starting a business (0–100) ocedures (number) me (days) st (% of income per capita)	111 83.90 6 15 38.2	Ease of doing business score (0–100) Getting credit (rank) Score for getting credit (0–100) Strength of legal rights index (0–12) Depth of credit information index (0–8) Credit bureau coverage (% of adults)	144 30.00 6 0 0.0	GNI per capita (USS) Population / Trading across borders (rank) Score for trading across borders (0–100) Time to export Documentary compliance (hours) Border compliance (hours)	12,717,176 167 47.82
BUINEA ase of doing business rank (1–190) tarting a business (rank) core for starting a business (0–100) ocedures (number) me (days)	83.90 6	Ease of doing business score (0–100) Getting credit (rank) Score for getting credit (0–100) Strength of legal rights index (0–12) Depth of credit information index (0–8)	144 30.00 6 0	GNI per capita (USS) Population / Trading across borders (rank) Score for trading across borders (0–100) Time to export Documentary compliance (hours) Border compliance (hours) Cost to export	820 12,717,176 163 47.82 139 72
BUINEA ase of doing business rank (1–190) tarting a business (rank) core for starting a business (0–100) ocedures (number) me (days) st (% of income per capita) inimum capital (% of income per capita)	111 83.90 6 15 38.2 5.4	Ease of doing business score (0–100) Getting credit (rank) Score for getting credit (0–100) Strength of legal rights index (0–12) Depth of credit information index (0–8) Credit bureau coverage (% of adults) Credit registry coverage (% of adults)	144 30.00 6 0 0.0 0.0	GNI per capita (USS) Population / Trading across borders (rank) Score for trading across borders (0–100) Time to export Documentary compliance (hours) Border compliance (hours) Cost to export Documentary compliance (USS)	820 12,717,176 167 47.82 139 72
Auting a business (a-100) core for starting a business (0-100) cocedures (number) me (days) ost (% of income per capita) inimum capital (% of income per capita) ealing with construction permits (rank)	111 83.90 6 15 38.2 5.4	Ease of doing business score (0–100) Getting credit (rank) Score for getting credit (0–100) Strength of legal rights index (0–12) Depth of credit information index (0–8) Credit bureau coverage (% of adults) Credit registry coverage (% of adults) Protecting minority investors (rank)	144 30.00 6 0 0.0 0.0	GNI per capita (USS) Population / Trading across borders (rank) Score for trading across borders (0–100) Time to export Documentary compliance (hours) Border compliance (hours) Cost to export Documentary compliance (US\$) Border compliance (US\$)	820 12,717,176 167 47.82 139 72
iuality of land administration index (0–30) IUINEA ase of doing business rank (1–190) tarting a business (rank) tore for starting a business (0–100) ocedures (number) me (days) sst (% of income per capita) inimum capital (% of income per capita) ealing with construction permits (rank) ore for dealing with construction permits (0–100)	111 83.90 6 15 38.2 5.4 50 74.04	Ease of doing business score (0–100) Getting credit (rank) Score for getting credit (0–100) Strength of legal rights index (0–12) Depth of credit information index (0–8) Credit bureau coverage (% of adults) Credit registry coverage (% of adults) Protecting minority investors (rank) Score for protecting minority investors (0–100)	144 30.00 6 0 0.0 0.0	GNI per capita (USS) Population / Trading across borders (rank) Score for trading across borders (0–100) Time to export Documentary compliance (hours) Border compliance (hours) Cost to export Documentary compliance (US\$) Border compliance (US\$) Time to import	82(12,717,176 166 47.82 139 77 128 778
IUINEA ase of doing business rank (1–190) tarting a business (rank) core for starting a business (0–100) ocedures (number) me (days) st (% of income per capita) inimum capital (% of income per capita) ealing with construction permits (rank) ocedures (number)	111 83.90 6 15 38.2 5.4	Ease of doing business score (0–100) Getting credit (rank) Score for getting credit (0–100) Strength of legal rights index (0–12) Depth of credit information index (0–8) Credit bureau coverage (% of adults) Credit registry coverage (% of adults) Protecting minority investors (rank)	144 30.00 6 0 0.0 0.0 149 40.00	GNI per capita (USS) Population / Trading across borders (rank) Score for trading across borders (0–100) Time to export Documentary compliance (hours) Border compliance (hours) Cost to export Documentary compliance (US\$) Border compliance (US\$) Time to import Documentary compliance (hours)	82(12,717,176 163 47.83 139 72 126 778
iuality of land administration index (0–30) IUINEA ase of doing business rank (1–190) tarting a business (rank) tore for starting a business (0–100) ocedures (number) me (days) sst (% of income per capita) inimum capital (% of income per capita) ealing with construction permits (rank) ore for dealing with construction permits (0–100)	111 83.90 6 15 38.2 5.4 50 74.04 15	Ease of doing business score (0–100) Getting credit (rank) Score for getting credit (0–100) Strength of legal rights index (0–12) Depth of credit information index (0–8) Credit bureau coverage (% of adults) Credit registry coverage (% of adults) Protecting minority investors (rank) Score for protecting minority investors (0–100) Extent of disclosure index (0–10)	144 30.00 6 0 0.0 0.0 149 40.00	GNI per capita (USS) Population / Trading across borders (rank) Score for trading across borders (0–100) Time to export Documentary compliance (hours) Border compliance (hours) Cost to export Documentary compliance (US\$) Border compliance (US\$) Time to import	82(12,717,176 163 47.83 139 72 126 778
Auting a business rank (1–190) tarting a business (rank) core for starting a business (0–100) occedures (number) me (days) st (% of income per capita) inimum capital (% of income per capita) ealing with construction permits (rank) core for dealing with construction permits (0–100) occedures (number) me (days)	111 83.90 6 15 38.2 5.4 50 74.04 15	Ease of doing business score (0–100) Getting credit (rank) Score for getting credit (0–100) Strength of legal rights index (0–12) Depth of credit information index (0–8) Credit bureau coverage (% of adults) Credit registry coverage (% of adults) Protecting minority investors (rank) Score for protecting minority investors (0–100) Extent of disclosure index (0–10) Extent of director liability index (0–10) Ease of shareholder suits index (0–10) Extent of shareholder rights index (0–10)	144 30.00 6 0 0.0 0.0 149 40.00 7 1 5 4	GNI per capita (USS) Population / Trading across borders (rank) Score for trading across borders (0–100) Time to export Documentary compliance (hours) Border compliance (hours) Cost to export Documentary compliance (US\$) Border compliance (US\$) Time to import Documentary compliance (hours) Border compliance (hours) Cost to import Documentary compliance (hours) Cost to import Documentary compliance (US\$)	82(12,717,176 16; 47.8; 139 7; 128 778 156 75
Auting a business rank (1–190) tarting a business (rank) core for starting a business (0–100) ocedures (number) me (days) sts (% of income per capita) ininum capital (% of income per capita) ealing with construction permits (rank) ore for dealing with construction permits (0–100) ocedures (number) me (days) st (% of warehouse value) uilding quality control index (0–15)	111 83.90 6 15 38.2 5.4 50 74.04 15 151 1.6	Ease of doing business score (0–100) Getting credit (rank) Score for getting credit (0–100) Strength of legal rights index (0–12) Depth of credit information index (0–8) Credit bureau coverage (% of adults) Credit registry coverage (% of adults) Protecting minority investors (rank) Score for protecting minority investors (0–100) Extent of disclosure index (0–10) Extent of director liability index (0–10) Extent of shareholder suits index (0–10) Extent of shareholder rights index (0–10) Extent of swareholder rights index (0–10) Extent of swareholder rights index (0–10)	144 30.00 6 0 0.0 0.0 149 40.00 7 1 5 4	GNI per capita (USS) Population / Trading across borders (rank) Score for trading across borders (0–100) Time to export Documentary compliance (hours) Border compliance (hours) Cost to export Documentary compliance (US\$) Border compliance (US\$) Time to import Documentary compliance (hours) Sorder compliance (hours) Cost to import Cost to import	82(12,717,176 16; 47.8; 139 7; 128 778 156 75
Auting a business (ank) core for starting a business (0–100) occedures (number) me (days) ost (% of income per capita) inimum capital (% of income per capita) ealing with construction permits (rank) core for dealing with construction permits (0–100) occedures (number) me (days) occedures (number) me (days) ost (% of warehouse value) uilding quality control index (0–15) etting electricity (rank)	111 83.90 6 15 38.2 5.4 50 74.04 15 151 1.6 12.0	Ease of doing business score (0–100) Getting credit (rank) Score for getting credit (0–100) Strength of legal rights index (0–12) Depth of credit information index (0–8) Credit bureau coverage (% of adults) Credit registry coverage (% of adults) Protecting minority investors (rank) Score for protecting minority investors (0–100) Extent of disclosure index (0–10) Extent of director liability index (0–10) Ease of shareholder suits index (0–10) Extent of shareholder rights index (0–10)	144 30.00 6 0 0.0 0.0 40.00 7 1 1 5 4 3 4	GNI per capita (USS) Population / Trading across borders (rank) Score for trading across borders (0–100) Time to export Documentary compliance (hours) Border compliance (hours) Cost to export Documentary compliance (US\$) Border compliance (US\$) Time to import Documentary compliance (hours) Border compliance (hours) Cost to import Documentary compliance (hours) Border compliance (hours) Border compliance (hours) Border compliance (US\$) Border compliance (US\$)	82(12,717,176 16: 47.82 133 77: 128 778 156 79
isulity of land administration index (0–30) ISUINEA ase of doing business rank (1–190) tarting a business (rank) ore for starting a business (0–100) ocedures (number) me (days) st (% of income per capita) inimum capital (% of income per capita) ealing with construction permits (rank) ore for dealing with construction permits (0–100) ocedures (number) me (days) st (% of warehouse value) silding quality control index (0–15) etting electricity (rank) ore for getting electricity (0–100)	111 83.90 6 15 38.2 5.4 50 74.04 15 151 1.6 12.0	Ease of doing business score (0–100) Getting credit (rank) Score for getting credit (0–100) Strength of legal rights index (0–12) Depth of credit information index (0–8) Credit bureau coverage (% of adults) Credit registry coverage (% of adults) Protecting minority investors (rank) Score for protecting minority investors (0–100) Extent of disclosure index (0–10) Extent of director liability index (0–10) Extent of shareholder suits index (0–10) Extent of ownership and control index (0–10) Extent of corporate transparency index (0–10)	144 30.00 6 0.0 0.0 0.0 149 40.00 7 1 5 4 3	GNI per capita (USS) Population / Trading across borders (rank) Score for trading across borders (0–100) Time to export Documentary compliance (hours) Cost to export Documentary compliance (US\$) Border compliance (US\$) Border compliance (US\$) Time to import Documentary compliance (hours) Border compliance (hours) Cost to import Documentary compliance (hours) Border compliance (hours) Cost to import Documentary compliance (US\$) Border compliance (US\$) Border compliance (US\$)	82(12,717,176 16; 47.8; 139 77; 128 778 156 79 180 809
Auting a business (ank) core for starting a business (bull to the continuous continuous (bull to the continuous continuous (bull to the continuous continuous (bull to the con	111 83.90 6 15 38.2 5.4 50 74.04 15 151 1.6 12.0	Ease of doing business score (0–100) Getting credit (rank) Score for getting credit (0–100) Strength of legal rights index (0–12) Depth of credit information index (0–8) Credit bureau coverage (% of adults) Credit registry coverage (% of adults) Protecting minority investors (rank) Score for protecting minority investors (0–100) Extent of disclosure index (0–10) Extent of director liability index (0–10) Extent of shareholder suits index (0–10) Extent of shareholder rights index (0–10) Extent of compenship and control index (0–10) Extent of corporate transparency index (0–10) Paying taxes (rank)	144 30.00 6 0 0.0 0.0 149 40.00 7 1 5 4 3 4	GNI per capita (USS) Population Trading across borders (rank) Score for trading across borders (0–100) Time to export Documentary compliance (hours) Border compliance (hours) Cost to export Documentary compliance (US\$) Border compliance (US\$) Time to import Documentary compliance (hours) Border compliance (hours) Cost to import Documentary compliance (US\$) Border compliance (US\$) Border compliance (US\$) Sorder compliance (US\$)	82(12,717,176 16: 47.8: 133 77: 124 778 156,79 188,809
Auting a business (ank) core for starting a business (b-100) coedures (number) me (days) ost (% of income per capita) inimum capital (% of income per capita) ealing with construction permits (rank) core for dealing with construction permits (b-100) core for dealing with construction permits (b-100) core for dealing with construction permits (b-100) me (days) ost (% of warehouse value) aliding quality control index (b-15) etting electricity (rank) core for getting electricity (b-100) coredures (number) me (days)	111 83.90 6 15 38.2 5.4 50 74.04 15 151 1.6 12.0 146 55.54 4	Ease of doing business score (0–100) Getting credit (rank) Score for getting credit (0–100) Strength of legal rights index (0–12) Depth of credit information index (0–8) Credit bureau coverage (% of adults) Credit registry coverage (% of adults) Protecting minority investors (rank) Score for protecting minority investors (0–100) Extent of disclosure index (0–10) Extent of director liability index (0–10) Extent of shareholder suits index (0–10) Extent of ownership and control index (0–10) Extent of convership and control index (0–10) Extent of corporate transparency index (0–10) Paying taxes (rank) Score for paying taxes (0–100)	144 30.00 6 0 0.0 0.0 149 40.00 7 1 5 4 3 4	GNI per capita (USS) Population / Trading across borders (rank) Score for trading across borders (0–100) Time to export Documentary compliance (hours) Border compliance (hours) Cost to export Documentary compliance (US\$) Border compliance (US\$) Time to import Documentary compliance (hours) Border compliance (hours) Cost to import Documentary compliance (hours) Border compliance (hours) Cost to import Documentary compliance (US\$) Border compliance (US\$) Score for enforcing contracts (rank) Score for enforcing contracts (0–100) Time (days)	82(12,717,170 16: 47.8; 13: 77: 12: 77: 15: 80: 118: 80: 118: 53.8; 31:
iulity of land administration index (0–30) iulinea ase of doing business rank (1–190) tarting a business (rank) ore for starting a business (0–100) ocedures (number) me (days) st (% of income per capita) inimum capital (% of income per capita) ealing with construction permits (rank) ore for dealing with construction permits (0–100) ocedures (number) me (days) st (% of warehouse value) silding quality control index (0–15) etting electricity (rank) ore for getting electricity (0–100) ocedures (number) me (days) st (% of income per capita)	111 83.90 6 15 38.2 5.4 50 74.04 15 151 1.6 12.0 146 55.54 4 69 3,160.3	Ease of doing business score (0–100) Getting credit (rank) Score for getting credit (0–100) Strength of legal rights index (0–12) Depth of credit information index (0–8) Credit bureau coverage (% of adults) Credit registry coverage (% of adults) Protecting minority investors (rank) Score for protecting minority investors (0–100) Extent of disclosure index (0–10) Extent of director liability index (0–10) Extent of shareholder suits index (0–10) Extent of ownership and control index (0–10) Extent of corporate transparency index (0–10) Paying taxes (rank) Score for paying taxes (0–100) Payments (number per year)	144 30.00 6 0.0 0.0 0.0 149 40.00 7 1 5 4 3 4 181 38.93 33	GNI per capita (USS) Population Trading across borders (rank) Score for trading across borders (0–100) Time to export Documentary compliance (hours) Cost to export Documentary compliance (US\$) Border compliance (US\$) Time to import Documentary compliance (hours) Border compliance (hours) Cost to import Documentary compliance (hours) Border compliance (hours) Border compliance (US\$) Border compliance (US\$) Border compliance (US\$) Border compliance (US\$) Time (days) Cost (% of claim value)	820 12,717,176 167 47.82 139 772 128 778 156 79 188 809 118 53.83 311 45.0
Auting a business (ank) core for starting a business (b-100) coedures (number) me (days) ost (% of income per capita) inimum capital (% of income per capita) ealing with construction permits (rank) core for dealing with construction permits (b-100) core for dealing with construction permits (b-100) core for dealing with construction permits (b-100) me (days) ost (% of warehouse value) aliding quality control index (b-15) etting electricity (rank) core for getting electricity (b-100) coredures (number) me (days)	111 83.90 6 15 38.2 5.4 50 74.04 15 151 1.6 12.0 146 55.54 4 69 3,160.3	Ease of doing business score (0–100) Getting credit (rank) Score for getting credit (0–100) Strength of legal rights index (0–12) Depth of credit information index (0–8) Credit bureau coverage (% of adults) Credit registry coverage (% of adults) Protecting minority investors (rank) Score for protecting minority investors (0–100) Extent of disclosure index (0–10) Extent of director liability index (0–10) Extent of director liability index (0–10) Extent of ownership and control index (0–10) Extent of coverath and control index (0–10) Extent of corporate transparency index (0–10) Paying taxes (rank) Score for paying taxes (0–100) Payments (number per year) Time (hours per year)	144 30.00 6 0 0.0 0.0 149 40.00 7 1 5 4 3 4	GNI per capita (USS) Population / Trading across borders (rank) Score for trading across borders (0–100) Time to export Documentary compliance (hours) Border compliance (hours) Cost to export Documentary compliance (US\$) Border compliance (US\$) Time to import Documentary compliance (hours) Border compliance (hours) Cost to import Documentary compliance (hours) Border compliance (hours) Cost to import Documentary compliance (US\$) Border compliance (US\$) Score for enforcing contracts (rank) Score for enforcing contracts (0–100) Time (days)	820 12,717,176 167 47.82 139 72 128 778 156 79 180 809 118 53.87 311 45.0
iulity of land administration index (0–30) iulinea ase of doing business rank (1–190) tarting a business (rank) ore for starting a business (0–100) ocedures (number) me (days) st (% of income per capita) inimum capital (% of income per capita) ealing with construction permits (rank) ore for dealing with construction permits (0–100) ocedures (number) me (days) st (% of warehouse value) silding quality control index (0–15) etting electricity (rank) ore for getting electricity (0–100) ocedures (number) me (days) st (% of income per capita)	111 83.90 6 15 38.2 5.4 50 74.04 15 151 1.6 12.0 146 55.54 4 69 3,160.3	Ease of doing business score (0–100) Getting credit (rank) Score for getting credit (0–100) Strength of legal rights index (0–12) Depth of credit information index (0–8) Credit bureau coverage (% of adults) Credit registry coverage (% of adults) Protecting minority investors (rank) Score for protecting minority investors (0–100) Extent of disclosure index (0–10) Extent of director liability index (0–10) Extent of shareholder suits index (0–10) Extent of ownership and control index (0–10) Extent of corporate transparency index (0–10) Paying taxes (rank) Score for paying taxes (0–100) Payments (number per year)	144 30.00 6 0 0.0 0.0 149 40.00 7 1 5 4 3 4 181 38.93 33 400	GNI per capita (USS) Population Trading across borders (rank) Score for trading across borders (0–100) Time to export Documentary compliance (hours) Cost to export Documentary compliance (US\$) Border compliance (US\$) Time to import Documentary compliance (hours) Border compliance (hours) Cost to import Documentary compliance (hours) Border compliance (hours) Border compliance (US\$) Border compliance (US\$) Border compliance (US\$) Border compliance (US\$) Time (days) Cost (% of claim value)	820 12,717,176 167 47.82 139 72 128 778 156 79 180 809 118 53.87 311 45.0
uality of land administration index (0–30) BUINEA ase of doing business rank (1–190) tarting a business (rank) core for starting a business (0–100) ocedures (number) me (days) st (% of income per capita) inimum capital (% of income per capita) ealing with construction permits (rank) ore for dealing with construction permits (0–100) ocedures (number) me (days) st (% of warehouse value) uilding quality control index (0–15) etting electricity (rank) ore for getting electricity (0–100) ocedures (number) me (days) st (% of income per capita) eliability of supply and transparency of tariffs index (0–8)	111 83.90 6 15 38.2 5.4 50 74.04 15 151 1.6 12.0 146 55.54 4 69 3,160.3	Ease of doing business score (0–100) Getting credit (rank) Score for getting credit (0–100) Strength of legal rights index (0–12) Depth of credit information index (0–8) Credit bureau coverage (% of adults) Protecting minority investors (rank) Score for protecting minority investors (0–100) Extent of disclosure index (0–10) Extent of director liability index (0–10) Extent of shareholder suits index (0–10) Extent of shareholder rights index (0–10) Extent of swareholder rights index (0–10) Extent of swareholder rights index (0–10) Extent of corporate transparency index (0–10) Paying taxes (rank) Score for paying taxes (0–100) Payments (number per year) Time (hours per year) Time (hours per year) Total tax and contribution rate (% of profit)	144 30.00 6 0 0.0 0.0 149 40.00 7 1 5 4 3 3 4	GNI per capita (USS) Population / Trading across borders (rank) Score for trading across borders (0–100) Time to export Documentary compliance (hours) Border compliance (hours) Cost to export Documentary compliance (US\$) Border compliance (US\$) Time to import Documentary compliance (hours) Cost to import Documentary compliance (hours) Border compliance (Hours) Cost to import Documentary compliance (US\$) Border compliance (US\$) Forting compliance (US\$) Cost to import Documentary compliance (US\$) Border compliance (US\$) Cost (of to import Documentary compliance (US\$) Cost (% of claim value) Quality of judicial processes index (0–18)	820 12,717,176 167 47.82 139 72 128 778 156 79 180 809 118 53.87 311 45.0 5.0
Auting a business (ank) core for starting a business (ank) core for starting a business (business (busines	111 83.90 6 15 38.2 5.4 50 74.04 15 151 1.6 12.0 146 55.54 4 69 3,160.3 0	Ease of doing business score (0–100) Getting credit (rank) Score for getting credit (0–100) Strength of legal rights index (0–12) Depth of credit information index (0–8) Credit bureau coverage (% of adults) Protecting minority investors (rank) Score for protecting minority investors (0–100) Extent of disclosure index (0–10) Extent of director liability index (0–10) Extent of shareholder suits index (0–10) Extent of shareholder rights index (0–10) Extent of swareholder rights index (0–10) Extent of swareholder rights index (0–10) Extent of corporate transparency index (0–10) Paying taxes (rank) Score for paying taxes (0–100) Payments (number per year) Time (hours per year) Time (hours per year) Total tax and contribution rate (% of profit)	144 30.00 6 0 0.0 0.0 149 40.00 7 1 5 4 3 3 4	GNI per capita (USS) Population / Trading across borders (rank) Score for trading across borders (0–100) Time to export Documentary compliance (hours) Border compliance (hours) Cost to export Documentary compliance (US\$) Border compliance (US\$) Time to import Documentary compliance (hours) Cost to import Documentary compliance (hours) Border compliance (US\$) Border compliance (US\$) Border compliance (US\$) Fort o import Documentary compliance (US\$) Border compliance (US\$) Cost to import Documentary compliance (US\$) Border compliance (US\$) Score for enforcing contracts (0–100) Time (days) Cost (% of claim value) Quality of judicial processes index (0–18) Resolving insolvency (rank) Score for resolving insolvency (0–100) Time (years)	820 12,717,176 167 47.82 139 72 128 778 156 79 180 809 118 53.87 311 45.0 5.0
uality of land administration index (0–30) UINEA ase of doing business rank (1–190) tarting a business (rank) core for starting a business (0–100) ocedures (number) me (days) st (% of income per capita) inimum capital (% of income per capita) ealing with construction permits (rank) ocedures (number) me (days) sto (% of warehouse value) ailding quality control index (0–15) etting electricity (rank) core for gestting electricity (0–100) ocedures (number) me (days) sto (% of income per capita) eliability of supply and transparency of tariffs index (0–8) egistering property (rank) core for registering property (0–100)	111 83.90 6 15 38.2 5.4 50 74.04 15 151 1.6 12.0 146 55.54 4 69 3,160.3 0	Ease of doing business score (0–100) Getting credit (rank) Score for getting credit (0–100) Strength of legal rights index (0–12) Depth of credit information index (0–8) Credit bureau coverage (% of adults) Protecting minority investors (rank) Score for protecting minority investors (0–100) Extent of disclosure index (0–10) Extent of director liability index (0–10) Extent of shareholder suits index (0–10) Extent of shareholder rights index (0–10) Extent of swareholder rights index (0–10) Extent of swareholder rights index (0–10) Extent of corporate transparency index (0–10) Paying taxes (rank) Score for paying taxes (0–100) Payments (number per year) Time (hours per year) Time (hours per year) Total tax and contribution rate (% of profit)	144 30.00 6 0 0.0 0.0 149 40.00 7 1 5 4 3 3 4	GNI per capita (USS) Population Trading across borders (rank) Score for trading across borders (0–100) Time to export Documentary compliance (hours) Border compliance (hours) Cost to export Documentary compliance (US\$) Border compliance (US\$) Time to import Documentary compliance (hours) Border compliance (hours) Cost to import Documentary compliance (hours) Border compliance (US\$) Border compliance (US\$) Border compliance (US\$) Finforcing contracts (rank) Score for enforcing contracts (0–100) Time (days) Cost (% of claim value) Quality of judicial processes index (0–18) Resolving insolvency (rank) Score for resolving insolvency (0–100)	4.0 820 12,717,176 167 47.82 139 72 128 778 156 79 180 809 118 53.87 311 45.0 5.0 106 39.10 3.8 8.0 20.4

✗ Change making it more difficult to do business

Acting a planetary and (1-10%) 136 See of delega binations store (9-10%) 4-24% Negulation 1-10%	GUINEA-BISSAU		Sub-Saharan Africa	orm making it ea	sier to do business X Change making it more diffi GNI per capita (US\$)	cult to do business 660
Proceeding Internating Security Company Compan		175		42.85		
Proceedings of processing of processing of the	Starting a business (rank)	158	Getting credit (rank)	144	Trading across borders (rank)	144
Tens departs 1.5 Control per cipalis 1.5 Control						59.60
Carl (See Image propriet) 19.0 Confine transport (See Industry 19.0						60
Decining with construction permits (sind)	Cost (% of income per capita)	91.0	Credit bureau coverage (% of adults)		Border compliance (hours)	
Deading with construction permiss (mit) 140 240	Minimum capital (% of income per capita)	6.0	Credit registry coverage (% of adults)	0.2		160
Secret for defining with more unknown permistric 10 0	Dealing with construction permits (rank)	178	Protecting minority investors (rank)	140		
Early Care 1	Score for dealing with construction permits (0–100)		Score for protecting minority investors (0–100)		Time to import	
Control of numbers or value 24 5 5 5 5 5 5 5 5 5						
Electrical protection 1988						04
Seatest of program in participating projects (Seatest) Seatest) Seatest participating projects (Seatest) Seatest participating participating projects (Seatest) Seatest participating participating participating projects (Seatest) Seatest participating participat	Building quality control index (0–15)	6.5				
Paper Parentaries Cumin Paper	Getting electricity (rank)	180			Border compliance (US\$)	550
Scree for prograph (parts) 1,718 275	Score for getting electricity (0–100)					169
Cost (% of income per capital place and inc						
Package Pack						
Registricing property (rank) 128 Second from special growery (-100) 5.5 5.			Time (hours per year)	218		
Score for replaced processing (0-100) 5.1.50 Froeders (control of estate) Cost (% of	Deviate view and a set of seal of	120			Bashing inschange (seels)	100
Procedure (number)			Postfiling Index (U=100)	45.34		
Time (dogs)						
Commonwealth Comm	Time (days)	48			Cost (% of estate)	no practice
Ease of doing business rank (1-150) 134 Ease of doing business area (1-150) 55.57 Population 777,879 7	Cost (% of property value)					
Starting a business rank (1-190)		3.0			,	
Starting a business (annih Score fire starting a business (0-10) 8-5.61		134		55.57		
Score for starting a business (0-100) 55.61 Score for starting a business (0-100) 79.33 Procedures (uniform) 77 Streegth of legal rights index (0-12) 3 Time (days) 200 Cort (1 feed income per capita) 9.4 Credit broads coverage (% of abids) 60.5 Boutier compliance (bours) 72					•	
Procedures (number)						
Cont		7	Strength of legal rights index (0–12)	3	Time to export	25.02
Dealing with construction perception 0.0 Cedit registry coverage (% of adults) 0.0 Cest to export						
Documentary compliance (USS) 378						/2
Dealing with construction permits (reink) 54.55 55.55	William Capital (70 of income per capita)	0.0	Credit registry coverage (70 or addits)	0.0		78
Procedures (number)					Border compliance (US\$)	378
Time (days)						156
Electricity (rank)						
Setting electricity (rank) 165 5core for getting electricity (rank) 4.59 7cocdures (number) 4.59 7cocdures (number) 8.8 7cocdures (number)						
Score for petiting electricity (rank) 165 Score for petiting electricity (rank) 45.91 Procedures (number) 8 22 Score for paying taxes (rank) 159 Cost (% of income per capita) 421.0 Redishility of support (rank) 117 Score for registering property (rank) 145 Time (days) 45 Cost (% of property value) 4.6 Quality of land administration index (0-30) 7.0 Time (days) 182 Ease of doing business score (0-100) 38.52 Starting a business (rank) 38.50 Score for stanting a business (rank) 38.50 Score for dealing with construction permits (rank) 38.50 Sco	Building quality control index (0–15)	4.0				
Score for getting electricity (0-100) 4.5 7.5	Getting electricity (rank)	165			Border compilance (03\$)	203
Time (days)	Score for getting electricity (0–100)	45.91				
Payments frumber per year) 35 Cost (% of claim value) 27.0						
Registering property (anek)						
Registering property (ank) 117 Postfiling index (0-100) 54.24 Resolving insolvency (rank) 162 22.38 Procedures (number) 6		0	Time (hours per year)			7.5
Score for residening property (0-100) 57.48	Posistaving proporty (raply)	117			Posolving insolvency (rank)	162
Procedures (number)			rostilling index (0–100)	34.24		
Cost (% of property value) Quality of land administration index (0–30) 7.0 Latin America & Caribbean Ease of doing business rank (1–190) 182 Ease of doing business rank (1–190) 182 Ease of doing business (rank) Score for starting a business (rank) Procedures (number) 112 Starting a business (conk) 189 Procedures (number) 112 Strength of legal rights index (0–12) 1 Strength of legal rights index (0–12) 1 Strength of legal rights index (0–12) 1 Strength of legal rights index (0–12) 2 Time to export 1 Credit registry coverage (% of adults) 2 Credit tregistry coverage (% of adults) 3 Score for dealing with construction permits (cank) 1 Score for dealing with construction permits (cank) 2 Score for dealing with construction permits (cank) 2 Score for dealing with construction permits (cank) 3 Score for dealing with construction permits (cank) 3 Score for dealing with construction permits (cank) 4 Score for dealing with construction permits (cank) 5 Score for dealing with construction permits (cank) 5 Score for dealing with construction permits (cank) 6 With construction permits (cank) 7 Score for dealing with construction permits (cank) 8 Score for dealing with construction permits (Procedures (number)	6			Time (years)	3.0
HAITI						
HAITI Ease of doing business rank (1–190) 182 Ease of doing business rank (1–190) 182 Ease of doing business score (0–100) 38.52 Population 10,981,229 Starting a business (rank) 189						
Ease of doing business rank (1-190)		7.10	Latin America & Caribbean		,	
Score for starting a business (0–100) 33.80 Score for getting credit (0–100) 10.00 Score for trading across borders (0–100) 76.90 Procedures (number) 12 Strength of legal rights index (0–12) 2 Time to export Time (days) 97 Depth of credit information index (0–8) 0 Documentary compliance (hours) 22 Cost (% of income per capita) 20.3 Credit bureau coverage (% of adults) 3.5 Cost to export Dealing with construction permits (rank) 180 Score for protecting minority investors (rank) 188 Border compliance (US\$) 368 Score for dealing with construction permits (0–100) 44.15 Score for protecting minority investors (rank) 188 Score for protecting minority investors (rank) 188 Score for protecting minority investors (rank) 2 Documentary compliance (US\$) 368 Score for dealing with construction permits (0–100) 44.15 Extent of disclosure index (0–10) 2 Documentary compliance (US\$) 383 Cost (% of warehouse value) 20.9 Extent of director liability index (0–10) 3 Border compliance (hours) 28 Suiding quality control index (0–15) 5.0 Extent of shareholder rights index (0–10) 4 Cost to import Score for getting electricity (rank) 142 Extent of comporate transparency index (0–10) 0 Score for getting electricity (0–100) 56.64 Procedures (number) 4 Paying taxes (rank) 147 Score for protracts (rank) 124 Score for getting electricity (0–100) 5.2.49 Time (days) 60 Cost (% of income per capita) 8.124 Score for property (rank) 181 Score for registering property (rank) 181 Score for registering property (rank) 181 Cost (% of property (rank) 181 Cost (% of property (ank) 182 Cost (% of property (ank) 184 Cost (% of estate) Cost		182		38.52		
Score for starting a business (0–100) 33.80 Score for getting credit (0–100) 10.00 Score for trading across borders (0–100) 76.90 Procedures (number) 12 Strength of legal rights index (0–12) 2 Time to export Time (days) 97 Depth of credit information index (0–8) 0 Documentary compliance (hours) 22 Cost (% of income per capita) 20.3 Credit bureau coverage (% of adults) 3.5 Cost to export Dealing with construction permits (rank) 180 Score for protecting minority investors (rank) 188 Border compliance (US\$) 368 Score for dealing with construction permits (0–100) 44.15 Score for protecting minority investors (rank) 188 Score for protecting minority investors (rank) 188 Score for protecting minority investors (rank) 2 Documentary compliance (US\$) 368 Score for dealing with construction permits (0–100) 44.15 Extent of disclosure index (0–10) 2 Documentary compliance (US\$) 383 Cost (% of warehouse value) 20.9 Extent of director liability index (0–10) 3 Border compliance (hours) 28 Suiding quality control index (0–15) 5.0 Extent of shareholder rights index (0–10) 4 Cost to import Score for getting electricity (rank) 142 Extent of comporate transparency index (0–10) 0 Score for getting electricity (0–100) 56.64 Procedures (number) 4 Paying taxes (rank) 147 Score for protracts (rank) 124 Score for getting electricity (0–100) 5.2.49 Time (days) 60 Cost (% of income per capita) 8.124 Score for property (rank) 181 Score for registering property (rank) 181 Score for registering property (rank) 181 Cost (% of property (rank) 181 Cost (% of property (ank) 182 Cost (% of property (ank) 184 Cost (% of estate) Cost	Starting a husiness (rank)	189	✓ Getting credit (rank)	178	Trading across borders (rank)	86
Time (days) 97 Depth of credit information index (0-8) 0 Documentary compliance (hours) 22 Cost (% of income per capita) 200.3 Credit bureau coverage (% of adults) 0.0 Border compliance (hours) 28 Minimum capital (% of income per capita) 12.4 Credit registry coverage (% of adults) 3.5 Cost to export Documentary compliance (US\$) 48 Documentary compliance (US\$) 368 Score for dealing with construction permits (rank) 180 Score for dealing with construction permits (0-100) 44.15 Score for protecting minority investors (rank) 188 Border compliance (US\$) 368 Score for protecting minority investors (0-100) 2 Documentary compliance (US\$) 368 Score for protecting minority investors (0-100) 2 Documentary compliance (US\$) 368 Score for protecting minority investors (0-100) 3 Border compliance (hours) 28 Score for protecting minority investors (0-100) 3 Border compliance (hours) 28 Score for protecting minority investors (0-100) 3 Border compliance (hours) 28 Score for protecting minority investors (0-100) 3 Border compliance (hours) 3 Border compliance (hours) 3 Border compliance (hours) 3 Border compliance (hours) 4 Cost to import (0-10) 4 Cost to import (0-10) 5 Score for protecting minority investors (0-10) 3 Border compliance (hours) 5 Score for protecting minority investors (0-10) 3 Border compliance (hours) 5 Score for formitation (and (0-10) 1 Border compliance (hours) 5 Score for formitation (and (0-10) 1 Border compliance (hours) 5 Score for formitation (and (0-10) 1 Border compliance (hours) 5 Score for formitation (and (0-10) 1 Border compliance (hours) 5 Score for formitation (and (0-10) 1 Border compliance (hours) 5 Score for formitation (and (0-10) 1 Border compliance (hours) 5 Score for formitation (and (0-10) 1 Border compliance (hours) 5 Score for formitation (and (0-10) 1 Border compliance (hours) 5 Score for formitation (and (0-10) 1 Border compliance (hours) 5 Score for formitation (and (0-10) 1 Border compliance (hours) 5 Score for formitation (and (0-10) 1 Border compliance (hours) 6 Score for formita					Score for trading across borders (0–100)	
Cost (% of income per capita) Minimum capital (% of income per capita) 12.4 Credit bureau coverage (% of adults) Dealing with construction permits (rank) Score for dealing with construction permits (0–100) 44.15 Score for protecting minority investors (rank) 188 Border compliance (US\$) Documentary compliance (US\$) 368 Score for dealing with construction permits (0–100) 44.15 Score for protecting minority investors (0–100) 21.67 Time (days) 98 Extent of director liability index (0–10) 2 Documentary compliance (US\$) 368 Time (days) 98 Extent of director liability index (0–10) 2 Documentary compliance (hours) 3 Border compliance (US\$) 3 Border compliance (US\$) 3 Border compliance (hours) 2 Documentary compliance (hours) 8 Border compliance (hours) 2 Documentary compliance (hours) 3 Border compliance (hours) 4 Cost to import 4 Cost to import Border compliance (US\$) 5 Border compliance (hours) 5 Bord						22
Minimum capital (% of income per capita) 12.4 Credit registry coverage (% of adults) 3.5 Cost to export Documentary compliance (US\$) 48 Border compliance (US\$) 5 Score for dealing with construction permits (ank) 180 Score for dealing with construction permits (0–100) 44.15 Score for protecting minority investors (rank) 181 Score for protecting minority investors (0–100) 21.67 Time to import 182 Documentary compliance (hours) 28 Time (days) 8 Extent of director liability index (0–10) 8 Extent of shareholder suits index (0–10) 8 Extent of shareholder suits index (0–10) 9 Extent of shareholder rights index (0–10) 1 Score for getting electricity (rank) 142 Extent of shareholder rights index (0–10) 1 Score for getting electricity (0–100) 5 Cost (% of income per capita) 8 Cost (% of income per capita) 9 Cost (% of income per capita) 9 Cost (% of income per capita) 10 Cost (% of income per cap						
Potecting minority investors (rank) 180 Score for dealing with construction permits (rank) 44.15 Score for protecting minority investors (rank) 21.67 Time to import						20
Score for dealing with construction permits (0–100) 44.15 Procedures (number) 14 Extent of disclosure index (0–10) 2 Documentary compliance (hours) 28 Time (days) 98 Extent of director liability index (0–10) 3 Border compliance (hours) 83 Cost (% of warehouse value) 20.9 Ease of shareholder suits index (0–10) 4 Cost to import Building quality control index (0–15) 5.0 Extent of shareholder rights index (0–10) 1 Border compliance (US\$) 150 Extent of shareholder rights index (0–10) 1 Border compliance (US\$) 563 Getting electricity (rank) 142 Score for getting electricity (0–100) 56.26 Procedures (number) 4 Paying taxes (rank) 147 Score for enforcing contracts (0–100) 57.58 Time (days) 500 Cost (% of income per capita) 3,242.8 Reliability of supply and transparency of tariffs index (0–8) 0 Time (hours per year) 184 Score for registering property (rank) 181 Score for registering property (rank) 181 Score for registering property (0–100) 32.34 Procedures (number) 5 Time (days) 181 Score for registering property (0–100) 32.34 Procedures (number) 42.7 Postfiling index (0–100) 42.7 Cost (% of property value) 6.8						
Procedures (number)						368
Cost (% of warehouse value) Building quality control index (0-15) Some for getting electricity (rank) Score for getting electricity (0-100) Score for paying taxes (0-100) Score for for paying taxes (0-100) Score for for paying taxes (0-100) Score for for resolving insolvency (rank) Score for resolving insolvency (0-100) Detail in five (0-100) Cost (% of estate) Resolving insolvency (0-100) Cost (% of estate) Resolving insolvency (0-100) Cost (% of estate) Resolving insolvency (10-100) Resolving insolvency (10-100) Cost (% of estate) Resolving insolvency (10-100) Resolving insolvency (10-100) Resolving insolvency (10-100) Resolving insolvency (10-100) Resolvency (10-100) Resolvency (10-100) Resolvency (10-100) Resolvency (10-100) Resolvency (28
Building quality control index (0–15) 5.0 Extent of shareholder rights index (0–10) 3 Border compliance (US\$) 150 Extent of ownership and control index (0–10) 1 Border compliance (US\$) 563 Extent of shareholder rights index (0–10) 1 Border compliance (US\$) 563 Extent of ownership and control index (0–10) 0 0 Score for getting electricity (10–100) 56.26 Procedures (number) 4 Paying taxes (rank) 124 Registering property (arnk) 3,242.8 Payments (number per year) 47 Cost (% of income per capita) 42.7 Registering property (rank) 181 Score for registering property (vank) 181 Score for registering property (vank) 181 Score for registering property (0–100) 32.34 Procedures (number) 5 Total tax and contribution rate (% of profit) 42.7 Time (days) 48.77 Resolving insolvency (rank) 168 Score for registering property (0–100) 32.34 Procedures (number) 5 Time (days) 181 Score for registering property (0–100) 32.34 Procedures (number) 5 Total tax and contribution rate (% of profit) 42.7 Time (hours per year) 184 Postfiling index (0–100) 48.77 Fesolving insolvency (rank) 168 Score for resolving insolvency (o–100) 0.00 Time (years) no practice Cost (% of property value) 6.8	Time (days)	98	Extent of director liability index (0-10)	3	Border compliance (hours)	
Extent of ownership and control index (0-10) 1 Score for getting electricity (rank) 142 Procedures (number) 4 Time (days) 60 Registering property (rank) 181 Score for registering property (rank) 181 Score for registering property (rank) 181 Score for registering property (0-100) 32.34 Procedures (number) 4 Registering property (rank) 181 Score for registering property (0-100) 32.34 Procedures (number) 181 Score for registering property (0-100) 32.34 Procedures (number) 2.34 Payments (number per year) 47 Time (hours per year) 184 Score for registering property (0-100) 32.34 Procedures (number) 5 Time (days) 42.7 Postfiling index (0-100) 48.7 Registering property (0-100) 32.34 Procedures (number) 5 Time (days) 48.77 Registering property (0-100) 32.34 Procedures (number) 6.8						150
Score for getting electricity (0–100) 56.26 Procedures (number) 4 Procedures (number) 4 Registering property (rank) 181 Score for registering property (0–100) 32.34 Procedures (number) 4 Registering property (rank) 181 Score for registering property (0–100) 32.34 Procedures (number) 42.7 Registering property (rank) 181 Score for registering property (0–100) 32.34 Procedures (number) 42.7 Procedures (number) 42.7 Registering property (rank) 181 Score for registering property (0–100) 32.34 Procedures (number) 5 Time (days) 48.17 Score for registering property (0–100) 32.34 Procedures (number) 5 Time (days) (0–100) 32.34 Procedures (number) 5 Time (days) (0–100) 32.34 Procedures (number) 6.8	name quarty control mack to 10/			1		
Procedures (number) 4 Score for enforcing contracts (0–100) 52.49 Time (days) 60 Score for paying taxes (rank) 5.00 \$7.58 Time (days) 5.30 Cost (% of income per capita) 3,242.8 Payments (number per year) 47 Cost (% of claim value) 42.6 Reliability of supply and transparency of tariffs index (0–8) 0 Time (hours per year) 184 Quality of judicial processes index (0–18) 7.0 Registering property (rank) 181 Postfiling index (0–100) 48.17 Resolving insolvency (rank) 168 Score for registering property (0–100) 32.34 Procedures (number) 5 Time (days) 170 Time (days) 312 Cost (% of property value) 6.8 Recovery rate (cents on the dollar) 0.00			Extent of corporate transparency index (0–10)	0	Fufavaina acutus to (co.1)	43.4
Time (days) 60 Score for paying taxes (0–100) 57.58 Time (days) 530 Cost (% of income per capita) 3,242.8 Payments (number per year) 47 Cost (% of claim value) 42.6 Reliability of supply and transparency of tariffs index (0–8) 0 Time (hours per year) 184 Quality of judicial processes index (0–18) 7.0 Registering property (rank) 181 Postfiling index (0–100) 48.17 Resolving insolvency (rank) 168 Score for registering property (0–100) 32.34 Procedures (number) 5 Time (days) 312 Cost (% of property value) 6.8 Recovery rate (cents on the dollar) 0.00			Paving taxes (rank)	147		
Reliability of supply and transparency of tariffs index (0–8) 0 Time (hours per year) 184 A2.7 Registering property (rank) 181 Postfiling index (0–100) 42.7 Score for registering property (0–100) 32.34 Procedures (number) 5 Time (days) 170 (days) 6.8 Score for registering property value) 6.8 Score for registering property value) 184 Postfiling index (0–100) 48.17 Score for resolving insolvency (rank) 168 Score for resolving insolvency (0–100) 0.00 Procedures (number) 5 Time (days) (0–100) 170 (0–100) 17	Time (days)	60	Score for paying taxes (0–100)		Time (days)	
Registering property (rank) 181 Postfiling index (0–100) 48.17 Resolving insolvency (rank) 168 Score for registering property (0–100) 32.34 Procedures (number) 5 Time (days) 312 Cost (% of property value) 6.8						
Registering property (rank) 181 Postfiling index (0–100) 48.17 Resolving insolvency (rank) 168 Score for registering property (0–100) 32.34 Score for resolving insolvency (0–100) 0.00 Procedures (number) 5 Time (years) no practice Cost (% of property value) 6.8 Recovery rate (cents on the dollar) 0.0	кенавніту от suppiy and transparency of tariffs index (0—8)	0			Quality of Judicial processes index (0–18)	7.0
Score for registering property (0–100) 32.34 Score for resolving insolvency (0–100) 0.00 Procedures (number) 5 Time (years) no practice Time (days) 312 Cost (% of estate) no practice Cost (% of property value) 6.8 Recovery rate (cents on the dollar) 0.0	Registering property (rank)	181			Resolving insolvency (rank)	168
Time (days)312Cost (% of estate)no practiceCost (% of property value)6.8Recovery rate (cents on the dollar)0.0	Score for registering property (0–100)	32.34	-		Score for resolving insolvency (0–100)	0.00
Cost (% of property value) 6.8 Recovery rate (cents on the dollar) 0.0						

HONDURAS		Latin America & Caribbean		sier to do business X Change making it more diffi GNI per capita (US\$)	2,250
Ease of doing business rank (1–190)	121	Ease of doing business score (0–100)	58.22	Population	9,265,067
Starting a business (rank)	154	Getting credit (rank)	12	Trading across borders (rank)	123
Score for starting a business (0–100)	77.06	Score for getting credit (0–100)	85.00	Score for trading across borders (0–100)	65.85
Procedures (number) Time (days)	11 13	Strength of legal rights index (0–12) Depth of credit information index (0–8)	9 8	Time to export Documentary compliance (hours)	48
Cost (% of income per capita)	40.7	Credit bureau coverage (% of adults)	47.4	Border compliance (hours)	88
Minimum capital (% of income per capita)	0.0	Credit registry coverage (% of adults)	21.2	Cost to export	
Dealing with a section of the first land	110	Post stimum in site in section (see 1)	1.40	Documentary compliance (US\$)	80
Score for dealing with construction permits (rank)	116 66.10	Protecting minority investors (rank) Score for protecting minority investors (0–100)	140 41.67	Border compliance (US\$) Time to import	601
Procedures (number)	17	Extent of disclosure index (0–10)	3	Documentary compliance (hours)	72
Time (days)	94	Extent of director liability index (0–10)	8	Border compliance (hours)	96
Cost (% of warehouse value) Building quality control index (0—15)	6.9 10.0	Ease of shareholder suits index (0–10)	6 5	Cost to import	70
Building quality control index (0–15)	10.0	Extent of shareholder rights index (0–10) Extent of ownership and control index (0–10)	5 1	Documentary compliance (US\$) Border compliance (US\$)	483
Getting electricity (rank)	153	Extent of corporate transparency index (0–10)	2	border compliance (654)	103
Score for getting electricity (0–100)	53.78			Enforcing contracts (rank)	152
Procedures (number) Time (days)	7 39	Paying taxes (rank) Score for paying taxes (0–100)	164 51.74	Score for enforcing contracts (0–100) Time (days)	45.54 920
Cost (% of income per capita)	735.0	Payments (number per year)	48	Cost (% of claim value)	35.2
Reliability of supply and transparency of tariffs index (0-8)	0	Time (hours per year)	224	Quality of judicial processes index (0-18)	7.5
B	٥٢	Total tax and contribution rate (% of profit)	44.4	Production in the section of the last	1.42
Registering property (rank) Score for registering property (0–100)	95 63.43	Postfiling index (0–100)	35.14	Resolving insolvency (rank) Score for resolving insolvency (0–100)	143 32.09
Procedures (number)	6			Time (years)	3.8
Time (days)	29			Cost (% of estate)	14.5
Cost (% of property value)	5.7			Recovery rate (cents on the dollar)	19.0
Quality of land administration index (0–30)	14.0			Strength of insolvency framework index (0–16)	7.0
HONG KONG SAR, CHINA		East Asia & Pacific		GNI per capita (US\$)	46,310
Ease of doing business rank (1–190)	4	Ease of doing business score (0–100)	84.22	Population	7,391,700
Starting a business (rank)	5	Getting credit (rank)	32	Trading across borders (rank)	27
Score for starting a business (0–100)	98.15	Score for getting credit (0–100)	75.00	Score for trading across borders (0–100)	95.04
Procedures (number) Time (days)	2 1.5	Strength of legal rights index (0–12) Depth of credit information index (0–8)	8 7	Time to export Documentary compliance (hours)	1
Cost (% of income per capita)	1.1	Credit bureau coverage (% of adults)	100.0	Border compliance (hours)	1
Minimum capital (% of income per capita)	0.0	Credit registry coverage (% of adults)	0.0	Cost to export	
				Documentary compliance (US\$)	12
Score for dealing with construction permits (rank) Score for dealing with construction permits (0–100)	00.24	Protecting minority investors (rank) Score for protecting minority investors (0–100)	78.33	Border compliance (US\$) Time to import	0
Procedures (number)	88.24 11	Extent of disclosure index (0–10)	10	Documentary compliance (hours)	1
Time (days)	72	Extent of director liability index (0–10)	8	Border compliance (hours)	19
Cost (% of warehouse value)	0.6	Ease of shareholder suits index (0–10)	9	Cost to import	
Building quality control index (0–15)	14.0	Extent of shareholder rights index (0–10)	7	Documentary compliance (US\$)	57
✓ Getting electricity (rank)	3	Extent of ownership and control index (0-10) Extent of corporate transparency index (0-10)	5 8	Border compliance (US\$)	266
Score for getting electricity (0–100)	99.34	Extent of corporate dansparency mack (o 10)	Ü	Enforcing contracts (rank)	30
Procedures (number)	3	Paying taxes (rank)	1	Score for enforcing contracts (0–100)	69.13
Time (days)	24	Score for paying taxes (0–100)	99.71	Time (days)	385
Cost (% of income per capita) Reliability of supply and transparency of tariffs index (0–8)	1.3 8	Payments (number per year) Time (hours per year)	3 34.5	Cost (% of claim value) Quality of judicial processes index (0–18)	23.6 10.0
reliability of supply and transparency of tarms mack to 6/	· ·	Total tax and contribution rate (% of profit)	22.9	Quality of Judicial processes index (0 10)	10.0
Registering property (rank)	53	Postfiling index (0–100)	98.85	Resolving insolvency (rank)	44
Score for registering property (0–100)	73.55			Score for resolving insolvency (0–100)	65.69
Procedures (number) Time (days)	5 27.5			Time (years) Cost (% of estate)	0.8 5.0
Cost (% of property value)	7.7			Recovery rate (cents on the dollar)	87.2
Quality of land administration index (0–30)	27.5			Strength of insolvency framework index (0–16)	6.0
HUNGARY		OECD high income		GNI per capita (US\$)	12,870
Ease of doing business rank (1–190)	53	Ease of doing business score (0-100)	72.28	Population	9,781,127
Starting a business (rank)	82	Getting credit (rank)	32	Trading across borders (rank)	1
Score for starting a business (0–100)	87.89	Score for getting credit (0–100)	75.00	Score for trading across borders (0–100)	100.00
Procedures (number)	6	Strength of legal rights index (0–12)	9	Time to export	1
Time (days) Cost (% of income per capita)	7 4.9	Depth of credit information index (0–8) Credit bureau coverage (% of adults)	6 91.2	Documentary compliance (hours) Border compliance (hours)	0
Minimum capital (% of income per capita)	40.1	Credit balead coverage (% of adults) Credit registry coverage (% of adults)	0.0	Cost to export	Ü
				Documentary compliance (US\$)	0
Dealing with construction permits (rank)	110	Protecting minority investors (rank)	110	Border compliance (US\$)	0
Score for dealing with construction permits (0–100) Procedures (number)	66.71 22	Score for protecting minority investors (0–100) Extent of disclosure index (0–10)	50.00 2	Time to import Documentary compliance (hours)	1
Time (days)	192.5	Extent of disclosure index (0–10) Extent of director liability index (0–10)	4	Border compliance (hours)	0
Cost (% of warehouse value)	0.8	Ease of shareholder suits index (0-10)	6	Cost to import	
Building quality control index (0–15)	13.0	Extent of shareholder rights index (0–10)	6	Documentary compliance (US\$)	0
		Extent of ownership and control index (0-10) Extent of corporate transparency index (0-10)	5 7	Border compliance (US\$)	0
Getting electricity (rank)	122			Enforcing contracts (rank)	22
Getting electricity (rank) Score for getting electricity (0–100)	122 63.29			Lindicing contracts (lank)	LL
Score for getting electricity (0–100) Procedures (number)	63.29 5	Paying taxes (rank)	86	Score for enforcing contracts (0–100)	70.98
Score for getting electricity (0–100) Procedures (number) Time (days)	63.29 5 257	Score for paying taxes (0–100)	73.81	Score for enforcing contracts (0–100) Time (days)	70.98 605
Score for getting electricity (0–100) Procedures (number) Time (days) Cost (% of income per capita)	63.29 5 257 82.6	Score for paying taxes (0–100) Payments (number per year)	73.81 11	Score for enforcing contracts (0–100) Time (days) Cost (% of claim value)	70.98 605 15.0
Score for getting electricity (0–100) Procedures (number) Time (days)	63.29 5 257	Score for paying taxes (0–100)	73.81	Score for enforcing contracts (0–100) Time (days)	70.98 605
Score for getting electricity (0–100) Procedures (number) Time (days) Cost (% of income per capita) Reliability of supply and transparency of tariffs index (0–8) Registering property (rank)	63.29 5 257 82.6 7	Score for paying taxes (0–100) Payments (number per year) Time (hours per year)	73.81 11 277	Score for enforcing contracts (0–100) Time (days) Cost (% of claim value) Quality of judicial processes index (0–18) Resolving insolvency (rank)	70.98 605 15.0 12.5
Score for getting electricity (0–100) Procedures (number) Time (days) Cost (% of income per capita) Reliability of supply and transparency of tariffs index (0–8) Registering property (rank) Score for registering property (0–100)	63.29 5 257 82.6 7 30 80.09	Score for paying taxes (0–100) Payments (number per year) Time (hours per year) Total tax and contribution rate (% of profit)	73.81 11 277 40.3	Score for enforcing contracts (0–100) Time (days) Cost (% of claim value) Quality of judicial processes index (0–18) Resolving insolvency (rank) Score for resolving insolvency (0–100)	70.98 605 15.0 12.5 65 55.03
Score for getting electricity (0–100) Procedures (number) Time (days) Cost (% of income per capita) Reliability of supply and transparency of tariffs index (0–8) Registering property (rank) Score for registering property (0–100) Procedures (number)	63.29 5 257 82.6 7 30 80.09 4	Score for paying taxes (0–100) Payments (number per year) Time (hours per year) Total tax and contribution rate (% of profit)	73.81 11 277 40.3	Score for enforcing contracts (0–100) Time (days) Cost (% of claim value) Quality of judicial processes index (0–18) Resolving insolvency (rank) Score for resolving insolvency (0–100) Time (years)	70.98 605 15.0 12.5 65 55.03 2.0
Score for getting electricity (0–100) Procedures (number) Time (days) Cost (% of income per capita) Reliability of supply and transparency of tariffs index (0–8) Registering property (rank) Score for registering property (0–100)	63.29 5 257 82.6 7 30 80.09	Score for paying taxes (0–100) Payments (number per year) Time (hours per year) Total tax and contribution rate (% of profit)	73.81 11 277 40.3	Score for enforcing contracts (0–100) Time (days) Cost (% of claim value) Quality of judicial processes index (0–18) Resolving insolvency (rank) Score for resolving insolvency (0–100)	70.98 605 15.0 12.5 65 55.03
Score for getting electricity (0–100) Procedures (number) Time (days) Cost (% of income per capita) Reliability of supply and transparency of tariffs index (0–8) Registering property (rank) Score for registering property (0–100) Procedures (number) Time (days)	63.29 5 257 82.6 7 30 80.09 4 17.5	Score for paying taxes (0–100) Payments (number per year) Time (hours per year) Total tax and contribution rate (% of profit)	73.81 11 277 40.3	Score for enforcing contracts (0–100) Time (days) Cost (% of claim value) Quality of judicial processes index (0–18) Resolving insolvency (rank) Score for resolving insolvency (0–100) Time (years) Cost (% of estate)	70.98 605 15.0 12.5 65 55.03 2.0 14.5

✗ Change making it more difficult to do business

ICELAND		OECD high income	Reform making it eas	GNI per capita (US\$)	60,830
Ease of doing business rank (1–190)	21	Ease of doing business score (0–100)	79.35	Population	341,284
Starting a business (rank)	59	Getting credit (rank)	73	Trading across borders (rank)	53
Score for starting a business (0–100)	90.72	Score for getting credit (0–100)	60.00	Score for trading across borders (0–100)	86.71
Procedures (number)	5 11.5	Strength of legal rights index (0–12) Depth of credit information index (0–8)	5 7	Time to export Documentary compliance (hours)	2
Time (days) Cost (% of income per capita)	1.7	Credit bureau coverage (% of adults)	100.0	Border compliance (hours)	36
Minimum capital (% of income per capita)	6.7	Credit registry coverage (% of adults)	0.0	Cost to export	
Design with a section of the form	71	Post of a sign of the investor (see 1)	20	Documentary compliance (US\$)	40
Dealing with construction permits (rank) Score for dealing with construction permits (0–100)	71 71.64	Protecting minority investors (rank) Score for protecting minority investors (0–100)	30 70.00	Border compliance (US\$) Time to import	365
Procedures (number)	17	Extent of disclosure index (0–10)	70.00	Documentary compliance (hours)	3
Time (days)	84	Extent of director liability index (0-10)	5	Border compliance (hours)	24
Cost (% of warehouse value)	0.4 8.0	Ease of shareholder suits index (0–10)	8	Cost to import	0
Building quality control index (0–15)	8.0	Extent of shareholder rights index (0–10) Extent of ownership and control index (0–10)	7	Documentary compliance (US\$) Border compliance (US\$)	365
Getting electricity (rank)	13	Extent of corporate transparency index (0–10)			
Score for getting electricity (0–100)	92.24			Enforcing contracts (rank)	31
Procedures (number) Time (days)	4 22	Paying taxes (rank) Score for paying taxes (0–100)	33 84.64	Score for enforcing contracts (0–100) Time (days)	69.10 417
Cost (% of income per capita)	9.3	Payments (number per year)	21	Cost (% of claim value)	9.0
Reliability of supply and transparency of tariffs index (0-8)	7	Time (hours per year)	140	Quality of judicial processes index (0–18)	7.5
Deviatesian muonents (cont.)	15	Total tax and contribution rate (% of profit)	29.4	Baselvine inselvenes (reals)	12
Registering property (rank) Score for registering property (0–100)	15 86.61	Postfiling index (0–100)	87.20	Resolving insolvency (rank) Score for resolving insolvency (0–100)	12 81.85
Procedures (number)	3			Time (years)	1.0
Time (days)	3.5			Cost (% of estate)	3.5
Cost (% of property value)	3.6			Recovery rate (cents on the dollar)	85.3
Quality of land administration index (0–30)	26.5			Strength of insolvency framework index (0–16)	11.5
INDIA	77	South Asia	67.22	GNI per capita (US\$)	1,820
Ease of doing business rank (1–190)	77	Ease of doing business score (0–100)	67.23	Population	1,339,180,127
Starting a business (rank)		✓ Getting credit (rank)		Trading across borders (rank)	80
Score for starting a business (0–100) Procedures (number)	80.96 10	Score for getting credit (0–100) Strength of legal rights index (0–12)	80.00	Score for trading across borders (0–100) Time to export	77.46
Time (days)	16.5	Depth of credit information index (0–8)	7	Documentary compliance (hours)	14.5
Cost (% of income per capita)	14.4	Credit bureau coverage (% of adults)	55.9	Border compliance (hours)	66.2
Minimum capital (% of income per capita)	0.0	Credit registry coverage (% of adults)	0.0	Cost to export	
✓ Dealing with construction permits (rank)	52	Protecting minority investors (rank)	7	Documentary compliance (US\$) Border compliance (US\$)	77.7 251.6
Score for dealing with construction permits (0–100)	73.81	Score for protecting minority investors (0–100)		Time to import	231.0
Procedures (number)	17.9	Extent of disclosure index (0–10)	8	Documentary compliance (hours)	29.7
Time (days)	94.8	Extent of director liability index (0–10)	7	Border compliance (hours)	96.7
Cost (% of warehouse value) Building quality control index (0–15)	5.4 14.0	Ease of shareholder suits index (0–10) Extent of shareholder rights index (0–10)	7 10	Cost to import Documentary compliance (US\$)	100
Building quality control index (0-15)	14.0	Extent of shareholder rights index (0–10) Extent of ownership and control index (0–10)	8	Border compliance (US\$)	331
Getting electricity (rank)	24	Extent of corporate transparency index (0-10)	8		
Score for getting electricity (0–100)	89.15	Paving taxes (rank)	121	Enforcing contracts (rank)	163 41.19
Procedures (number) Time (days)	3.5 55	✓ Paying taxes (rank) Score for paying taxes (0–100)	121 65.36	Score for enforcing contracts (0–100) Time (days)	1,445
Cost (% of income per capita)	29.5	Payments (number per year)	11.9	Cost (% of claim value)	31.0
Reliability of supply and transparency of tariffs index (0–8)	6.5	Time (hours per year)	275.4	Quality of judicial processes index (0–18)	10.5
Registering property (rank)	166	Total tax and contribution rate (% of profit) Postfiling index (0–100)	52.1 49.31	Resolving insolvency (rank)	108
Score for registering property (0–100)	43.55	rostning mack (o roo)	45.51	Score for resolving insolvency (0–100)	40.84
Procedures (number)	9			Time (years)	4.3
Time (days) Cost (% of property value)	69.1 8.3			Cost (% of estate) Recovery rate (cents on the dollar)	9.0 26.5
Quality of land administration index (0–30)	8.7			Strength of insolvency framework index (0–16)	8.5
INDONESIA		East Asia & Pacific		GNI per capita (US\$)	3,540
Ease of doing business rank (1–190)	73	Ease of doing business score (0–100)	67.96	Population	263,991,379
✓ Starting a business (rank)	134	✓ Getting credit (rank)	44	Trading across borders (rank)	116
Score for starting a business (0–100)	81.22	Score for getting credit (0–100)	70.00	Score for trading across borders (0–100)	67.27
Procedures (number)	10	Strength of legal rights index (0-12)	6	Time to export	
Time (days)	19.6	Depth of credit information index (0–8)	8	Documentary compliance (hours)	61.3
Cost (% of income per capita) Minimum capital (% of income per capita)	6.1 0.0	Credit bureau coverage (% of adults) Credit registry coverage (% of adults)	38.1 58.2	Border compliance (hours) Cost to export	53.3
Willimidili Capital (76 of Income per Capita)	0.0	Credit registry coverage (70 or addits)	30.2	Documentary compliance (US\$)	138.8
Dealing with construction permits (rank)	112	Protecting minority investors (rank)	51	Border compliance (US\$)	253.7
Score for dealing with construction permits (0–100)		Constant for management of the contract of 100	63.33	Time to import	
	66.57	Score for protecting minority investors (0–100)			
Procedures (number)	66.57 17	Extent of disclosure index (0-10)	10	Documentary compliance (hours)	106.2
Time (days)	66.57 17 200.1	Extent of disclosure index (0–10) Extent of director liability index (0–10)	10 5	Border compliance (hours)	106.2 99.4
	66.57 17	Extent of disclosure index (Ó–10) Extent of director liability index (0–10) Ease of shareholder suits index (0–10) Extent of shareholder rights index (0–10)	10 5 2 7	Border compliance (hours) Cost to import Documentary compliance (US\$)	99.4 164.4
Time (days) Cost (% of warehouse value) Building quality control index (0–15)	66.57 17 200.1 4.4 13.0	Extent of disclosure index (0–10) Extent of director liability index (0–10) Ease of shareholder suits index (0–10) Extent of shareholder rights index (0–10) Extent of ownership and control index (0–10)	10 5 2 7 7	Border compliance (hours) Cost to import	99.4
Time (days) Cost (% of warehouse value) Building quality control index (0–15) Getting electricity (rank)	66.57 17 200.1 4.4 13.0	Extent of disclosure index (Ó–10) Extent of director liability index (0–10) Ease of shareholder suits index (0–10) Extent of shareholder rights index (0–10)	10 5 2 7	Border compliance (hours) Cost to import Documentary compliance (US\$) Border compliance (US\$)	99.4 164.4 382.6
Time (days) Cost (% of warehouse value) Building quality control index (0–15)	66.57 17 200.1 4.4 13.0	Extent of disclosure index (0–10) Extent of director liability index (0–10) Ease of shareholder suits index (0–10) Extent of shareholder rights index (0–10) Extent of ownership and control index (0–10)	10 5 2 7 7	Border compliance (hours) Cost to import Documentary compliance (US\$)	99.4 164.4
Time (days) Cost (% of warehouse value) Building quality control index (0–15) Getting electricity (rank) Score for getting electricity (0–100) Procedures (number) Time (days)	66.57 17 200.1 4.4 13.0 33 86.38 4 34	Extent of disclosure index (0–10) Extent of director liability index (0–10) Ease of shareholder suits index (0–10) Extent of shareholder rights index (0–10) Extent of ownership and control index (0–10) Extent of corporate transparency index (0–10) Paying taxes (rank) Score for paying taxes (0–100)	10 5 2 7 7 7 7	Border compliance (hours) Cost to import Documentary compliance (US\$) Border compliance (US\$) Enforcing contracts (rank) Score for enforcing contracts (0–100) Time (days)	99.4 164.4 382.6 146 47.23 403.2
Time (days) Cost (% of warehouse value) Building quality control index (0–15) Getting electricity (rank) Score for getting electricity (0–100) Procedures (number) Time (days) Cost (% of income per capita)	66.57 17 200.1 4.4 13.0 33 86.38 4 34 252.8	Extent of disclosure index (0–10) Extent of director liability index (0–10) Ease of shareholder suits index (0–10) Extent of shareholder rights index (0–10) Extent of ownership and control index (0–10) Extent of corporate transparency index (0–10) Paying taxes (rank) Score for paying taxes (0–100) Payments (number per year)	10 5 2 7 7 7 7 7 112 68.03 43	Border compliance (hours) Cost to import Documentary compliance (US\$) Border compliance (US\$) Enforcing contracts (rank) Score for enforcing contracts (0–100) Time (days) Cost (% of claim value)	99.4 164.4 382.6 146 47.23 403.2 70.3
Time (days) Cost (% of warehouse value) Building quality control index (0–15) Getting electricity (rank) Score for getting electricity (0–100) Procedures (number) Time (days)	66.57 17 200.1 4.4 13.0 33 86.38 4 34	Extent of disclosure index (0–10) Extent of director liability index (0–10) Ease of shareholder suits index (0–10) Extent of shareholder rights index (0–10) Extent of shareholder rights index (0–10) Extent of ownership and control index (0–10) Extent of corporate transparency index (0–10) Paying taxes (rank) Score for paying taxes (0–100) Payments (number per year) Time (hours per year)	10 5 2 7 7 7 7 7 112 68.03 43 207.5	Border compliance (hours) Cost to import Documentary compliance (US\$) Border compliance (US\$) Enforcing contracts (rank) Score for enforcing contracts (0–100) Time (days)	99.4 164.4 382.6 146 47.23 403.2
Time (days) Cost (% of warehouse value) Building quality control index (0–15) Getting electricity (rank) Score for getting electricity (0–100) Procedures (number) Time (days) Cost (% of income per capita) Reliability of supply and transparency of tariffs index (0–8) Registering property (rank)	66.57 17 200.1 4.4 13.0 33 86.38 4 34 252.8 5.8	Extent of disclosure index (0–10) Extent of director liability index (0–10) Ease of shareholder suits index (0–10) Extent of shareholder rights index (0–10) Extent of ownership and control index (0–10) Extent of corporate transparency index (0–10) Paying taxes (rank) Score for paying taxes (0–100) Payments (number per year)	10 5 2 7 7 7 7 7 112 68.03 43	Border compliance (hours) Cost to import Documentary compliance (US\$) Border compliance (US\$) Enforcing contracts (rank) Score for enforcing contracts (0–100) Time (days) Cost (% of claim value) Quality of judicial processes index (0–18) Resolving insolvency (rank)	99.4 164.4 382.6 146 47.23 403.2 70.3 7.9
Time (days) Cost (% of warehouse value) Building quality control index (0–15) Getting electricity (rank) Score for getting electricity (0–100) Procedures (number) Time (days) Cost (% of income per capita) Reliability of supply and transparency of tariffs index (0–8) Registering property (rank) Score for registering property (0–100)	66.57 17 200.1 4.4 13.0 33 86.38 4 34 252.8 5.8	Extent of disclosure index (0–10) Extent of director liability index (0–10) Ease of shareholder suits index (0–10) Extent of shareholder rights index (0–10) Extent of ownership and control index (0–10) Extent of corporate transparency index (0–10) Paying taxes (rank) Score for paying taxes (0–100) Payments (number per year) Time (hours per year) Total tax and contribution rate (% of profit)	10 5 2 7 7 7 7 112 68.03 43 207.5 30.1	Border compliance (hours) Cost to import Documentary compliance (US\$) Border compliance (US\$) Enforcing contracts (rank) Score for enforcing contracts (0–100) Time (days) Cost (% of claim value) Quality of judicial processes index (0–18) Resolving insolvency (rank) Score for resolving insolvency (0–100)	99.4 164.4 382.6 146 47.23 403.2 70.3 7.9
Time (days) Cost (% of warehouse value) Building quality control index (0–15) Getting electricity (rank) Score for getting electricity (0–100) Procedures (number) Time (days) Cost (% of income per capita) Reliability of supply and transparency of tariffs index (0–8) Registering property (rank) Score for registering property (0–100) Procedures (number)	66.57 17 200.1 4.4 13.0 33 86.38 4 34 252.8 5.8	Extent of disclosure index (0–10) Extent of director liability index (0–10) Ease of shareholder suits index (0–10) Extent of shareholder rights index (0–10) Extent of ownership and control index (0–10) Extent of corporate transparency index (0–10) Paying taxes (rank) Score for paying taxes (0–100) Payments (number per year) Time (hours per year) Total tax and contribution rate (% of profit)	10 5 2 7 7 7 7 112 68.03 43 207.5 30.1	Border compliance (hours) Cost to import Documentary compliance (US\$) Border compliance (US\$) Enforcing contracts (rank) Score for enforcing contracts (0–100) Time (days) Cost (% of claim value) Quality of judicial processes index (0–18) Resolving insolvency (rank) Score for resolving insolvency (0–100) Time (years)	99.4 164.4 382.6 146 47.23 403.2 70.3 7.9 36 67.89 1.1
Time (days) Cost (% of warehouse value) Building quality control index (0–15) Getting electricity (rank) Score for getting electricity (0–100) Procedures (number) Time (days) Cost (% of income per capita) Reliability of supply and transparency of tariffs index (0–8) Registering property (rank) Score for registering property (0–100)	66.57 17 200.1 4.4 13.0 33 86.38 4 34 252.8 5.8	Extent of disclosure index (0–10) Extent of director liability index (0–10) Ease of shareholder suits index (0–10) Extent of shareholder rights index (0–10) Extent of ownership and control index (0–10) Extent of corporate transparency index (0–10) Paying taxes (rank) Score for paying taxes (0–100) Payments (number per year) Time (hours per year) Total tax and contribution rate (% of profit)	10 5 2 7 7 7 7 112 68.03 43 207.5 30.1	Border compliance (hours) Cost to import Documentary compliance (US\$) Border compliance (US\$) Enforcing contracts (rank) Score for enforcing contracts (0–100) Time (days) Cost (% of claim value) Quality of judicial processes index (0–18) Resolving insolvency (rank) Score for resolving insolvency (0–100)	99.4 164.4 382.6 146 47.23 403.2 70.3 7.9

IRAN, ISLAMIC REP. Ease of doing business rank (1–190)	128	Middle East & North Africa Ease of doing business score (0–100)	56.98	GNI per capita (US\$) Population	5,400 81,162,788
` '				·	
Starting a business (rank) Score for starting a business (0–100)	173 67.79	Getting credit (rank) Score for getting credit (0–100)	99 50.00	✓ Trading across borders (rank) Score for trading across borders (0–100)	121 66.20
Procedures (number)	10.5	Strength of legal rights index (0–12)	2	Time to export	00.20
Time (days)	72.5	Depth of credit information index (0–8)	8	Documentary compliance (hours)	33
Cost (% of income per capita)	1.2	Credit bureau coverage (% of adults)	58.3	Border compliance (hours)	101
Minimum capital (% of income per capita)	0.0	Credit registry coverage (% of adults)	57.5	Cost to export	
Decline with construction normite (val)	86	Durate stime with a vita inscrete ver (souls)	173	Documentary compliance (US\$)	60
Dealing with construction permits (rank) Score for dealing with construction permits (0–100)	69.11	Protecting minority investors (rank) Score for protecting minority investors (0–100)		Border compliance (US\$) Time to import	415
Procedures (number)	16	Extent of disclosure index (0–10)	7	Documentary compliance (hours)	40
Time (days)	130	Extent of director liability index (0–10)	4	Border compliance (hours)	141
Cost (% of warehouse value)	6.6	Ease of shareholder suits index (0-10)	1	Cost to import	
Building quality control index (0–15)	12.5	Extent of shareholder rights index (0–10)	3	Documentary compliance (US\$)	90
	400	Extent of ownership and control index (0–10)	3	Border compliance (US\$)	660
Getting electricity (rank)	108	Extent of corporate transparency index (0–10)	2	Fufavoire contracts (vanls)	90
Score for getting electricity (0–100) Procedures (number)	68.86 6	✓ Paying taxes (rank)	149	Enforcing contracts (rank) Score for enforcing contracts (0–100)	89 58.21
Time (days)	77	Score for paying taxes (0–100)	56.78	Time (days)	505
Cost (% of income per capita)	923.1	Payments (number per year)	20	Cost (% of claim value)	19.3
Reliability of supply and transparency of tariffs index (0-8)	5	Time (hours per year)	216	Quality of judicial processes index (0-18)	5.0
		Total tax and contribution rate (% of profit)	44.7		
Registering property (rank)	90	Postfiling index (0–100)	7.96	Resolving insolvency (rank)	131
Score for registering property (0–100)	63.98			Score for resolving insolvency (0–100)	35.57
Procedures (number)	6			Time (years)	1.5
Time (days)	31			Cost (% of estate)	15.0
Cost (% of property value)	5.7			Recovery rate (cents on the dollar)	37.1
Quality of land administration index (0–30)	15.0			Strength of insolvency framework index (0–16)	5.0
IRAQ		Middle East & North Africa		GNI per capita (US\$)	4,770
Ease of doing business rank (1–190)	171	Ease of doing business score (0–100)	44.72	Population	38,274,618
Stauting a husiness (real)	155	Catting and the (man)	100	Trading ages bandens (reals)	101
Starting a business (rank) Score for starting a business (0–100)	155 76.55	Getting credit (rank) Score for getting credit (0–100)	186 0.00	Trading across borders (rank) Score for trading across borders (0–100)	181 25.33
Procedures (number)	8.5	Strength of legal rights index (0–12)	0.00	Time to export	23.33
Time (days)	26.5	Depth of credit information index (0–12)	0	Documentary compliance (hours)	504
Cost (% of income per capita)	38.8	Credit bureau coverage (% of adults)	0.0	Border compliance (hours)	85
Minimum capital (% of income per capita)	16.6	Credit registry coverage (% of adults)	1.1	Cost to export	
				Documentary compliance (US\$)	1,800
Dealing with construction permits (rank)	103	Protecting minority investors (rank)	125	Border compliance (US\$)	1,118
Score for dealing with construction permits (0–100)	67.64	Score for protecting minority investors (0–100)		Time to import	
Procedures (number)	11	Extent of disclosure index (0–10)	4	Documentary compliance (hours)	176
Time (days)	167	Extent of director liability index (0–10)	5	Border compliance (hours)	131
Cost (% of warehouse value) Building quality control index (0–15)	0.3 5.5	Ease of shareholder suits index (0–10) Extent of shareholder rights index (0–10)	5 8	Cost to import Documentary compliance (US\$)	500
building quality control index (0–13)	5.5	Extent of swinership and control index (0–10)	3	Border compliance (US\$)	644
Getting electricity (rank)	126	Extent of corporate transparency index (0–10)	3	border compliance (054)	044
Score for getting electricity (0–100)	61.73	Extent or corporate dansparency mack (o 10)	2	Enforcing contracts (rank)	143
Procedures (number)	5	Paying taxes (rank)	129	Score for enforcing contracts (0–100)	48.02
Time (days)	51	Score for paying taxes (0–100)	63.55	Time (days)	520
Cost (% of income per capita)	436.8	Payments (number per year)	15	Cost (% of claim value)	28.1
Reliability of supply and transparency of tariffs index (0–8)	0	Time (hours per year)	312	Quality of judicial processes index (0–18)	1.5
Posictoring property (reals)	110	Total tax and contribution rate (% of profit)	30.8	Posolving insolvency (reals)	168
Registering property (rank) Score for registering property (0–100)	113 57.74	Postfiling index (0–100)	21.43	Resolving insolvency (rank) Score for resolving insolvency (0–100)	0.00
Procedures (number)	57.74			Time (years)	no practice
Time (days)	51			Cost (% of estate)	no practice
Cost (% of property value)	7.0			Recovery rate (cents on the dollar)	0.0
Quality of land administration index (0-30)	10.5			Strength of insolvency framework index (0-16)	0.0
IRELAND		OECD high income		GNI per capita (US\$)	55,290
Ease of doing business rank (1–190)	23	Ease of doing business score (0–100)	78.91	Population	4.813.608
		, , , , , , , , , , , , , , , , , , ,		. o paracion	1,015,000
Starting a business (rank)		✓ Getting credit (rank)	44	Trading across borders (rank)	52
Score for starting a business (0–100)	95.91	Score for getting credit (0–100)	70.00	Score for trading across borders (0–100)	87.25
Procedures (number)	3	Strength of legal rights index (0–12)	7 7	Time to export	1
Time (days) Cost (% of income per capita)	5 0.1	Depth of credit information index (0–8) Credit bureau coverage (% of adults)	100.0	Documentary compliance (hours) Border compliance (hours)	24
Minimum capital (% of income per capita)	0.0	Credit bureau coverage (% of adults) Credit registry coverage (% of adults)	90.3	Cost to export	24
Willimidili Capital (/o of income per capita)	0.0	Credit registry coverage (76 or addits)	30.3	Documentary compliance (US\$)	75
Dealing with construction permits (rank)	28	Protecting minority investors (rank)	15	Border compliance (US\$)	305
		Score for protecting minority investors (0–100)	75.00	Time to import	
Score for dealing with construction permits (0–100)	77.49		9	Documentary compliance (hours)	1
Score for dealing with construction permits (0–100) Procedures (number)	10	Extent of disclosure index (0–10)			
Score for dealing with construction permits (0–100) Procedures (number) Time (days)	10 149.5	Extent of director liability index (0-10)	8	Border compliance (hours)	24
Score for dealing with construction permits (0–100) Procedures (number) Time (days) Cost (% of warehouse value)	10 149.5 4.2	Extent of director liability index (0–10) Ease of shareholder suits index (0–10)	8	Border compliance (hours) Cost to import	
Score for dealing with construction permits (0–100) Procedures (number) Time (days)	10 149.5	Extent of director liability index (0–10) Ease of shareholder suits index (0–10) Extent of shareholder rights index (0–10)	8 9 7	Border compliance (hours) Cost to import Documentary compliance (US\$)	75
Score for dealing with construction permits (0–100) Procedures (number) Time (days) Cost (% of warehouse value) Building quality control index (0–15)	10 149.5 4.2 13.0	Extent of director liability index (0–10) Ease of shareholder suits index (0–10) Extent of shareholder rights index (0–10) Extent of ownership and control index (0–10)	8	Border compliance (hours) Cost to import	
Score for dealing with construction permits (0–100) Procedures (number) Time (days) Cost (% of warehouse value) Building quality control index (0–15) Getting electricity (rank)	10 149.5 4.2 13.0	Extent of director liability index (0–10) Ease of shareholder suits index (0–10) Extent of shareholder rights index (0–10)	8 9 7 4	Border compliance (hours) Cost to import Documentary compliance (US\$)	75
Score for dealing with construction permits (0–100) Procedures (number) Time (days) Cost (% of warehouse value) Building quality control index (0–15)	10 149.5 4.2 13.0	Extent of director liability index (0–10) Ease of shareholder suits index (0–10) Extent of shareholder rights index (0–10) Extent of ownership and control index (0–10)	8 9 7 4	Border compliance (hours) Cost to import Documentary compliance (US\$) Border compliance (US\$)	75 253
Score for dealing with construction permits (0–100) Procedures (number) Time (days) Cost (% of warehouse value) Building quality control index (0–15) Getting electricity (rank) Score for getting electricity (0–100) Procedures (number) Time (days)	10 149.5 4.2 13.0 43 84.24 5 85	Extent of director liability index (0–10) Ease of shareholder suits index (0–10) Extent of shareholder rights index (0–10) Extent of ownership and control index (0–10) Extent of corporate transparency index (0–10) Paying taxes (rank) Score for paying taxes (0–100)	8 9 7 4 8	Border compliance (hours) Cost to import Documentary compliance (US\$) Border compliance (US\$) Enforcing contracts (rank) Score for enforcing contracts (0–100) Time (days)	75 253 102 56.03 650
Score for dealing with construction permits (0–100) Procedures (number) Time (days) Cost (% of warehouse value) Building quality control index (0–15) Getting electricity (rank) Score for getting electricity (0–100) Procedures (number) Time (days) Cost (% of income per capita)	10 149.5 4.2 13.0 43 84.24 5 85 48.3	Extent of director liability index (0–10) Ease of shareholder suits index (0–10) Extent of shareholder rights index (0–10) Extent of ownership and control index (0–10) Extent of corporate transparency index (0–10) Paying taxes (rank) Score for paying taxes (0–100) Payments (number per year)	8 9 7 4 8 8 94.46 9	Border compliance (hours) Cost to import Documentary compliance (US\$) Border compliance (US\$) Enforcing contracts (rank) Score for enforcing contracts (0–100) Time (days) Cost (% of claim value)	75 253 102 56.03 650 26.9
Score for dealing with construction permits (0–100) Procedures (number) Time (days) Cost (% of warehouse value) Building quality control index (0–15) Getting electricity (rank) Score for getting electricity (0–100) Procedures (number) Time (days)	10 149.5 4.2 13.0 43 84.24 5 85	Extent of director liability index (0–10) Ease of shareholder suits index (0–10) Extent of shareholder rights index (0–10) Extent of swareholder suits index (0–10) Extent of corporate transparency index (0–10) Paying taxes (rank) Score for paying taxes (0–100) Payments (number per year) Time (hours per year)	8 9 7 4 8 94.46 9 82	Border compliance (hours) Cost to import Documentary compliance (US\$) Border compliance (US\$) Enforcing contracts (rank) Score for enforcing contracts (0–100) Time (days)	75 253 102 56.03 650
Score for dealing with construction permits (0–100) Procedures (number) Time (days) Cost (% of warehouse value) Building quality control index (0–15) Getting electricity (rank) Score for getting electricity (0–100) Procedures (number) Time (days) Cost (% of income per capita) Reliability of supply and transparency of tariffs index (0–8)	10 149.5 4.2 13.0 43 84.24 5 85 48.3 8	Extent of director liability index (0–10) Ease of shareholder suits index (0–10) Extent of shareholder rights index (0–10) Extent of ownership and control index (0–10) Extent of corporate transparency index (0–10) Paying taxes (rank) Score for paying taxes (0–100) Payments (number per year) Time (hours per year) Total tax and contribution rate (% of profit)	8 9 7 4 8 8 94.46 9 82 26.0	Border compliance (hours) Cost to import Documentary compliance (US\$) Border compliance (US\$) Enforcing contracts (rank) Score for enforcing contracts (0–100) Time (days) Cost (% of daim value) Quality of judicial processes index (0–18)	75 253 102 56.03 650 26.9 7.5
Score for dealing with construction permits (0–100) Procedures (number) Time (days) Cost (% of warehouse value) Building quality control index (0–15) Getting electricity (rank) Score for getting electricity (0–100) Procedures (number) Time (days) Cost (% of income per capita) Reliability of supply and transparency of tariffs index (0–8) Registering property (rank)	10 149.5 4.2 13.0 43 84.24 5 85 48.3 8	Extent of director liability index (0–10) Ease of shareholder suits index (0–10) Extent of shareholder rights index (0–10) Extent of swareholder suits index (0–10) Extent of corporate transparency index (0–10) Paying taxes (rank) Score for paying taxes (0–100) Payments (number per year) Time (hours per year)	8 9 7 4 8 94.46 9 82	Border compliance (hours) Cost to import Documentary compliance (US\$) Border compliance (US\$) Enforcing contracts (rank) Score for enforcing contracts (0–100) Time (days) Cost (% of claim value) Quality of judicial processes index (0–18) Resolving insolvency (rank)	75 253 102 56.03 650 26.9 7.5
Score for dealing with construction permits (0–100) Procedures (number) Time (days) Cost (% of warehouse value) Building quality control index (0–15) Getting electricity (rank) Score for getting electricity (0–100) Procedures (number) Time (days) Cost (% of income per capita) Reliability of supply and transparency of tariffs index (0–8) Registering property (rank) Score for registering property (0–100)	10 149.5 4.2 13.0 43 84.24 5 85 48.3 8	Extent of director liability index (0–10) Ease of shareholder suits index (0–10) Extent of shareholder rights index (0–10) Extent of ownership and control index (0–10) Extent of corporate transparency index (0–10) Paying taxes (rank) Score for paying taxes (0–100) Payments (number per year) Time (hours per year) Total tax and contribution rate (% of profit)	8 9 7 4 8 8 94.46 9 82 26.0	Border compliance (hours) Cost to import Documentary compliance (US\$) Border compliance (US\$) Finforcing contracts (rank) Score for enforcing contracts (0–100) Time (days) Cost (% of daim value) Quality of judicial processes index (0–18) Resolving insolvency (rank) Score for resolving insolvency (0–100)	75 253 102 56.03 650 26.9 7.5
Score for dealing with construction permits (0–100) Procedures (number) Time (days) Cost (% of warehouse value) Building quality control index (0–15) Getting electricity (rank) Score for getting electricity (0–100) Procedures (number) Time (days) Cost (% of income per capita) Reliability of supply and transparency of tariffs index (0–8) Registering property (rank) Score for registering property (0–100) Procedures (number)	10 149.5 4.2 13.0 43 84.24 5 85 48.3 8	Extent of director liability index (0–10) Ease of shareholder suits index (0–10) Extent of shareholder rights index (0–10) Extent of ownership and control index (0–10) Extent of corporate transparency index (0–10) Paying taxes (rank) Score for paying taxes (0–100) Payments (number per year) Time (hours per year) Total tax and contribution rate (% of profit)	8 9 7 4 8 8 94.46 9 82 26.0	Border compliance (hours) Cost to import Documentary compliance (US\$) Border compliance (US\$) Enforcing contracts (rank) Score for enforcing contracts (0–100) Time (days) Cost (% of claim value) Quality of judicial processes index (0–18) Resolving insolvency (rank) Score for resolving insolvency (0–100) Time (years)	75 253 102 56.03 650 26.9 7.5 18 79.12
Score for dealing with construction permits (0–100) Procedures (number) Time (days) Cost (% of warehouse value) Building quality control index (0–15) Getting electricity (rank) Score for getting electricity (0–100) Procedures (number) Time (days) Cost (% of income per capita) Reliability of supply and transparency of tariffs index (0–8) Registering property (rank) Score for registering property (0–100)	10 149.5 4.2 13.0 43 84.24 5 85 48.3 8	Extent of director liability index (0–10) Ease of shareholder suits index (0–10) Extent of shareholder rights index (0–10) Extent of ownership and control index (0–10) Extent of corporate transparency index (0–10) Paying taxes (rank) Score for paying taxes (0–100) Payments (number per year) Time (hours per year) Total tax and contribution rate (% of profit)	8 9 7 4 8 8 94.46 9 82 26.0	Border compliance (hours) Cost to import Documentary compliance (US\$) Border compliance (US\$) Finforcing contracts (rank) Score for enforcing contracts (0–100) Time (days) Cost (% of daim value) Quality of judicial processes index (0–18) Resolving insolvency (rank) Score for resolving insolvency (0–100)	75 253 102 56.03 650 26.9 7.5

✗ Change making it more difficult to do business

ISRAEL		OECD high income	orm making it eas	sier to do business	cult to do business 37,270
Ease of doing business rank (1–190)	49	Ease of doing business score (0–100)	73.23	Population	8,712,400
Starting a business (rank)	45	Getting credit (rank)	60	Trading across borders (rank)	64
Score for starting a business (0–100) Procedures (number)	92.35 4	Score for getting credit (0–100) Strength of legal rights index (0–12)	65.00 6	Score for trading across borders (0–100) Time to export	82.85
Time (days)	12	Depth of credit information index (0-8)	7	Documentary compliance (hours)	13
Cost (% of income per capita) Minimum capital (% of income per capita)	2.8 0.0	Credit bureau coverage (% of adults) Credit registry coverage (% of adults)	70.3 0.0	Border compliance (hours) Cost to export	36
willilliam capital (% of income per capita)	0.0	Credit registry coverage (/o or addits)	0.0	Documentary compliance (US\$)	73
Dealing with construction permits (rank)	41	Protecting minority investors (rank)	23	Border compliance (US\$)	150
Score for dealing with construction permits (0–100) Procedures (number)	75.10 13	Score for protecting minority investors (0–100) Extent of disclosure index (0–10)	73.33 7	Time to import Documentary compliance (hours)	44
Time (days)	207	Extent of director liability index (0–10)	9	Border compliance (hours)	64
Cost (% of warehouse value) Building quality control index (0–15)	1.8 14.0	Ease of shareholder suits index (0–10) Extent of shareholder rights index (0–10)	9 7	Cost to import Documentary compliance (US\$)	70
		Extent of ownership and control index (0-10)	3	Border compliance (US\$)	307
Getting electricity (rank) Score for getting electricity (0–100)	78 76.24	Extent of corporate transparency index (0–10)	9	Enforcing contracts (rank)	90
Procedures (number)	5	Paying taxes (rank)	90	Score for enforcing contracts (0–100)	57.93
Time (days) Cost (% of income per capita)	102 13.9	Score for paying taxes (0–100) Payments (number per year)	72.56 28	Time (days) Cost (% of claim value)	975 25.3
Reliability of supply and transparency of tariffs index (0–8)	6	Time (hours per year)	239	Quality of judicial processes index (0–18)	13.0
Boxistoring property (rank)	89	Total tax and contribution rate (% of profit)	26.2 61.36	Possibing insolvency (rank)	29
Registering property (rank) Score for registering property (0–100)	64.19	Postfiling index (0–100)	01.30	Resolving insolvency (rank) Score for resolving insolvency (0–100)	72.73
Procedures (number)	6			Time (years)	2.0
Time (days) Cost (% of property value)	37 7.2			Cost (% of estate) Recovery rate (cents on the dollar)	23.0 62.5
Quality of land administration index (0–30)	19.0			Strength of insolvency framework index (0–16)	12.5
ITALY		OECD high income		GNI per capita (US\$)	31,020
Ease of doing business rank (1–190)	51	Ease of doing business score (0–100)	72.56	Population	60,551,416
Starting a business (rank)	67	Getting credit (rank)	112	Trading across borders (rank)	1
Score for starting a business (0–100) Procedures (number)	89.50 6	Score for getting credit (0–100) Strength of legal rights index (0–12)	45.00 2	Score for trading across borders (0–100) Time to export	100.00
Time (days)	6	Depth of credit information index (0–12)	7	Documentary compliance (hours)	1
Cost (% of income per capita)	14.1	Credit bureau coverage (% of adults)	100.0	Border compliance (hours)	0
Minimum capital (% of income per capita)	0.0	Credit registry coverage (% of adults)	30.5	Cost to export Documentary compliance (US\$)	0
Dealing with construction permits (rank)	104	Protecting minority investors (rank)	72	Border compliance (US\$)	0
Score for dealing with construction permits (0–100) Procedures (number)	67.39 12	Score for protecting minority investors (0–100) Extent of disclosure index (0–10)	58.33 7	Time to import Documentary compliance (hours)	1
Time (days)	227.5	Extent of director liability index (0-10)	4	Border compliance (hours)	0
Cost (% of warehouse value) Building quality control index (0–15)	3.5 11.0	Ease of shareholder suits index (0–10) Extent of shareholder rights index (0–10)	6 6	Cost to import Documentary compliance (US\$)	0
building quality control index (0–13)	11.0	Extent of smareholder rights index (0–10) Extent of ownership and control index (0–10)	4	Border compliance (US\$)	0
Getting electricity (rank)	37	Extent of corporate transparency index (0–10)	8		
Score for getting electricity (0–100) Procedures (number)	85.28 4	X Paying taxes (rank)	118	Enforcing contracts (rank) Score for enforcing contracts (0–100)	111 54.79
Time (days)	82	Score for paying taxes (0–100)	66.32	Time (days)	1,120
Cost (% of income per capita) Reliability of supply and transparency of tariffs index (0–8)	151.8 7	Payments (number per year) Time (hours per year)	14 238	Cost (% of claim value) Quality of judicial processes index (0–18)	23.1 13.0
		Total tax and contribution rate (% of profit)	53.1		
Registering property (rank) Score for registering property (0–100)	23 81.72	Postfiling index (0–100)	52.39	Resolving insolvency (rank) Score for resolving insolvency (0–100)	77.28
Procedures (number)	4			Time (years)	1.8
Time (days) Cost (% of property value)	16 4.4			Cost (% of estate) Recovery rate (cents on the dollar)	22.0 65.2
Quality of land administration index (0–30)	26.5			Strength of insolvency framework index (0–16)	13.5
JAMAICA		Latin America & Caribbean		GNI per capita (US\$)	4,750
Ease of doing business rank (1–190)	75	Ease of doing business score (0–100)	67.47	Population	2,890,299
Starting a business (rank)		✓ Getting credit (rank)	12	Trading across borders (rank)	134
Score for starting a business (0–100) Procedures (number)	97.35 2	Score for getting credit (0–100) Strength of legal rights index (0–12)	85.00 9	Score for trading across borders (0–100) Time to export	61.54
Time (days)	3	Depth of credit information index (0–8)	8	Documentary compliance (hours)	47
Cost (% of income per capita)	4.4	Credit bureau coverage (% of adults)	27.7	Border compliance (hours)	58
Minimum capital (% of income per capita)	0.0	Credit registry coverage (% of adults)	0.0	Cost to export Documentary compliance (US\$)	90
Dealing with construction permits (rank)	76	Protecting minority investors (rank)	89	Border compliance (US\$)	876
Score for dealing with construction permits (0–100) Procedures (number)	70.71 19	Score for protecting minority investors (0–100) Extent of disclosure index (0–10)	55.00 4	Time to import Documentary compliance (hours)	56
Time (days)	141.5	Extent of director liability index (0-10)	8	Border compliance (hours)	80
Cost (% of warehouse value) Building quality control index (0—15)	1.6 12.0	Ease of shareholder suits index (0–10) Extent of shareholder rights index (0–10)	5 6	Cost to import Documentary compliance (US\$)	90
		Extent of shareholder rights index (0 – 10) Extent of ownership and control index (0–10)	4	Border compliance (US\$)	906
Getting electricity (rank) Score for getting electricity (0–100)	115 64.96	Extent of corporate transparency index (0–10)	6	Enforcing contracts (rank)	127
Procedures (number)	7	Paying taxes (rank)	123	Score for enforcing contracts (0–100)	51.87
Time (days)	95	Score for paying taxes (0–100)	64.79	Time (days)	550
Cost (% of income per capita) Reliability of supply and transparency of tariffs index (0–8)	203.9 5	Payments (number per year) Time (hours per year)	11 272	Cost (% of claim value) Quality of judicial processes index (0–18)	50.2 8.5
		Total tax and contribution rate (% of profit)	35.1		
Registering property (rank) Score for registering property (0–100)	131 53.61	Postfiling index (0–100)	19.68	Resolving insolvency (rank) Score for resolving insolvency (0–100)	69.83
Procedures (number)	8			Time (years)	1.1
Time (days) Cost (% of property value)	19 9.8			Cost (% of estate) Recovery rate (cents on the dollar)	18.0 65.9
Quality of land administration index (0–30)	14.0			Strength of insolvency framework index (0–16)	11.0

Section Sect	IADAN			OECD high income	form making it ea	asier to do business X Change making it more diffi GNI per capita (US\$)	cult to do business 38,550
Source Scanning Journess (8-100)	JAPAN Ease of doing business rank (1–190)	39			75.65		
Productive foundation Section of Part Section Sect	Starting a business (rank)	93		Getting credit (rank)	85	Trading across borders (rank)	56
The clayed per claim of the company report						Score for trading across borders (0–100)	86.51
Coct (is if increase or capital) 7.5 Crief threes coverage (is of shalls) 100,000 122.5 Crief threes coverage (is of shalls) 100,000 122.5 Crief threes coverage (is of shalls) 100,000 122.5 Crief threes coverage (is of shalls) 122.5 Crief threes coverage (is of shalls) 122.5 Crief threes coverage (is of shalls) 122.5 Crief three coverage (is of shalls)							2.4
Montemp and fail will income per capital 4 20 Cont treport 5 5 5 5 5 5 5 5 5							
Dealing with construction permitted shall 146 14						Cost to export	
Section Section Content Cont	Dealine with a section of the feet of	4.4		Post attended to the total and the last	C 4		
Products funding 17							264.9
Cost (% of increduces valued 0.5 See of shareholder sublin rise (li) - 10 8 Cost to mipor 20 20 20 20 20 20 20 2							3.4
Building called cortion ince, (61-13) 1.0							39.6
Electric question							107
Seatest of purpose (sectioning 10 (section) 1988 1999 199	Building quality control index (0–15)	11.0					
Personal Countering	Getting electricity (rank)	22				Border compilance (054)	233.2
Time (days)							
Conf. (6 of roome per copin) 20							
Section Procedures (unched) Procedures							
Registroip property (analy)				Time (hours per year)	129.5		
Soor for registering property (0-100) 74.21	2	40				5 11 1 1 (1)	
Procedures (number) 6				Postfiling index (0–100)	/1.69		02.45
Time (clays) 13						, , , , , , , , , , , , , , , , , , , ,	
Cost (% of property value) Cost (% of pro							
Decay Case of doing business rank (1–150) 104 Save of doing business score (0–100) 5.088 Case of doing business core (0–100) 5.088 Case of doing business core (0–100) 7.48 Case of doing business core (0–100) 7.96.3 Case of setting a business (0–100) 7.96.3 Case of setti							
Sering a business rank (1–190)	Quality of land administration index (0–30)	24.8				Strength of insolvency framework index (0–16)	14.0
Starting a business (runk) 106 2							
Some for Starting a business (0-100)	Ease of doing business rank (1–190)	104		Ease of doing business score (0–100)	60.98	Population	9,702,353
Procedure (number) 7.5 Strength of legal rights index (0-12) 0 Time to export 1.5			~				
Time (days)							79.03
Cost (so in come per capital) 23.9 Credit burnau coverage (% of adults) 19.9 Solve compellate (burns) 3.8 Solve the complainance (USS) 10.0							6
Minimum capital (% of income per capita) 0.1 Credit registry coverage (% of adults) 4.8 Documentary compliance (US) 100							
Dealing with construction permits (renk) 139							33
Score for fealing with construction permits (0-100) 60.47						Documentary compliance (US\$)	
Procedures (number) 20 Extent of disclosure index (0-10) 4 Bocumentary compliance (hours) 75			~				131
Time (days)							cc
Cost (6 of varientouse value) 12.0 Ease of shareholder suits index (0-10) 3 Cost to import							
Score for getting electricity (rank)							
Score fine glectricity (ank) 50.0	Building quality control index (0-15)	11.0					
Score for getting electricity (0-100)	Cattle of Later (cont.)	63				Border compliance (US\$)	206
Procedures (number) 5				Extent of corporate transparency index (U=10)	8	Finforcing contracts (rank)	108
Time (days) 55 Score for paying taxes (0-100) 71.88 Time (days) 31.2 Reliability of supply and transparency of tariffs index (0-8) 6 Time (bours per year) 128.8 Registering property (grink) 72 Postfiling index (0-100) 34.69 Registering property (mink) 72 Postfiling index (0-100) 34.69 Recotures (number) 6 Total tax and contribution rate (% of profit) 34.69 Recotures (number) 6 Total tax and contribution rate (% of profit) 34.69 Recotures (number) 6 Time (days) 17 Score for registering property (qrink) 72 Postfiling index (0-100) 33.31 Recotures (number) 7 Recoture			V	Paying taxes (rank)	95		
Reliability of supply and transparency of tariffs index (0-8)		55		Score for paying taxes (0–100)	71.48		
Registering property (rank) 72 Store for registering property (0-100) 66.40 Postfling index (0-100) 9.50 Store for registering property (0-100) 66.40 Time (days) 67 Cost (% of property value) 9.0 Recovery rate (cents on the dollar) 27.3 Strength of insolvency (new (0-100) 3.03 Cost (% of property value) 9.0 Recovery rate (cents on the dollar) 27.3 Strength of insolvency framework index (0-16) 5.0 RAZAKHSTAN Europe & Central Asia Strength of insolvency framework index (0-16) 5.0 Recovery rate (cents on the dollar) 7.789 Resolving insolvency framework index (0-16) 5.0 RAZAKHSTAN Europe & Central Asia Getting credit (rank) 60 V Trading across borders (rank) 18.037,646 V Store for starting a business (rank) 36 Getting credit (rank) 60 V Trading across borders (rank) 10.2 Score for starting a business (number) 5 Strength of legal rights index (0-12) 6 Time (eapy) 7 Documentary compliance (hours) 128 Cost (% of income per capita) 0.0 Credit tregistry coverage (% of adults) 59.3 Border compliance (hours) 128 Cost (% of income per mits (anb) 5.77 Procedures (number) 18 Extent of dischosure index (0-10) 9 Documentary compliance (busis) 18 20 Cost (% of warehouse value) 2.0 Extent of dischosure index (0-10) 9 Documentary compliance (busis) 0.0 Central registry coverage (% of adults) 0.0 Cost to export Documentary compliance (busis) 0.0 Cost to export 0.0 Cost to							
Registering property (cank) 72	Reliability of supply and transparency of tariffs index (0–8)	6				Quality of judicial processes index (0–18)	8.0
Score for residering property (0-100) 66.40 Time (days) 3.0.31	Registering property (rank)	72				Resolving insolvency (rank)	150
Time (days)	Score for registering property (0–100)						
Cost (% of property value)							
Quality of land administration index (0-30) 22.5 Europe & Central Asia Europe & Central Asia GNI per capita (USS) 7,890							
Europe & Central Asia GNI per capita (US\$) 7,890							
Ease of doing business rank (1-190) 28 Ease of doing business score (0-100) 77.89 Population 18,037,646 ✓ Starting a business (rank) 36 Getting credit (rank) 60 ✓ Trading across borders (rank) 102 Score for starting a business (namber) 92.96 Score for getting credit (namber) 65.00 50.00 50.00 50.00 70.36 Procedures (number) 5 Strength of legal rights index (0-12) 6 7 mine to export trading across borders (rank) 128 Cost (% of income per capita) 0.3 Credit tureau coverage (% of adults) 59.3 Border compliance (hours) 128 Minimum capital (% of income per capita) 0.0 Credit persistry coverage (% of adults) 0.0 Cost to export Cost to export Documentary compliance (hours) 105 200 Dealing with construction permits (rank) 35 Protecting minority investors (rank) 1 8 8 order compliance (hours) 200 200 Score for dealing with construction permits (rank) 35 Protecting minority investors (rank) 1 8 order compliance (loss) 20		22.3		5 00 110		,	
✓ Starting a business (rank) 36 Score for starting a business (0-100) Getting credit (ank) 60 ✓ Tading across borders (rank) 102 Score for starting a business (0-100) 70.36 Procedures (number) 5 Strength of legal rights index (0-12) 6 Time (days) 7 Documentary compliance (hours) 128 Cost (% of income per capita) 0.3 Credit bureau coverage (% of adults) 59.3 Border compliance (hours) 105 Minimum capital (% of income per capita) 0.0 Credit registry coverage (% of adults) 0.0 Credit registry coverage (% of adults) 0.0 Credit export Cost to export Dealing with construction permits (rank) 35 Protecting minority investors (ank) 1 Border compliance (hours) 200 Procedures (number) 18 Extent of disclosure index (0-10) 9 Documentary compliance (hours) 470 Time (days) 101.5 Extent of director liability index (0-10) 9 Documentary compliance (hours) 20 Extent of of dealing with construction permits (ank) 10.5 Extent of director liability index (0-10) 9 Documentary compliance (buss) 470 Cost (% of warehouse value) 2.0 Ease of shareholder suits index (0-10) 9		28			77.89		
Score for starting a business (0–100) 92.96 Score for getting credit (0–100) 65.00 Score for trading across borders (0–100) 70.36				` '		•	
Procedures (number) 5 Strength of legal rights index (0-12) 6 Time to export							
Cost (% of income per capita) Minimum capital (% of income per capita) Dealing with construction permits (rank) Score for dealing with construction permits (but to state of discouser index (b-10) Forcedures (number) Inime (days) Getting electricity (rank) Forcedures (number) Getting electricity (ands) Forcedures (number) Forcedures (number) Registering property (rank) Score for registering property (ank) Score for registering property (before the fill of the fill							70.50
Minimum capital (% of income per capita) Dealing with construction permits (rank) Score for dealing with construction permits (0-100) T5.77 Score for protecting minority investors (rank) Procedures (number) Time (days) Building quality control index (0-15) Score for getting electricity (rank) Time (days) Tocodures (number) Total tax and contribution rate (% of profit) Total tax and contribution rate							
Dealing with construction permits (rank) Score for dealing with construction permits (rank) Score for dealing with construction permits (0-100) Procedures (number) Frocedures (number) Fr							105
Dealing with construction permits (rank) 35 Score for protecting minority investors (rank) 1 Score for dealing with construction permits (0-100) 75.77 Score for protecting minority investors (0-100) 85.00 Time to import	Minimum capital (% of income per capita)	0.0		Credit registry coverage (% of adults)	0.0		200
Score for dealing with construction permits (0–100) 75.77 Score for protecting minority investors (0–100) 85.00 Time to import	Dealing with construction permits (rank)	35		Protecting minority investors (rank)	1		
Time (days)					85.00		
Cost (% of warehouse value) 2.0 Ease of shareholder suits index (0−10) 9 Cost to import							
Building quality control index (0–15) 13.0 Extent of shareholder rights index (0–10) Extent of ownership and control index (0–10) Score for getting electricity (rank) 76 Procedures (number) Total tax and control tune (% of profit) Score for registering property (rank) 80 Registering property (number) 18 Residency funder (0–10) 19 Extent of ownership and control index (0–10) 80 Extent of ownership and control index (0–10) 9 Extent of overage (ust) 1 ine (days) 1 ine (days) 1 ine (ays) 2 ine (ays)							2
Extent of ownership and control index (0-10) 8 Border compliance (US\$) 0							0
Score for getting electricity (rank) 76.79 Procedures (number) 77 Paying taxes (rank) 56.75 Time (days) 77 Score for paying taxes (0-100) 79.28 Reliability of supply and transparency of tariffs index (0-8) 18 Time (hours per year) 182.75 Registering property (rank) 18 Postfiling index (0-100) 48.55 Score for registering property (0-100) 84.62 Postfiling index (0-100) 48.55 Resolving insolvency (rank) 3.75 Score for registering property (0-100) 84.62 Postfiling index (0-100) 48.55 Time (hours per year) 182 Cost (% of claim value) 18.75 Registering property (0-100) 84.62 Postfiling index (0-100) 48.55 Resolving insolvency (rank) 3.75 Score for registering property (0-100) 84.62 Postfiling index (0-100) 48.55 Time (hours per year) 1.55 Time (days) 3.5 Cost (% of postate) 15.50 Cost (% of property value) 0.1 Recovery rate (cents on the dollar) 38.95							
Procedures (number) 7						•	
Time (days) 77 Score for paying taxes (0–100) 79.28 Time (days) 370 Cost (% of income per capita) 43.2 Payments (number per year) 7 Cost (% of claim value) 22.0 Reliability of supply and transparency of tariffs index (0–8) 8 Time (hours per year) 182 Quality of judicial processes index (0–18) 16.0 Registering property (rank) 18 Postfiling index (0–100) 48.85 Resolving insolvency (rank) 37 Score for registering property (0–100) 84.62 Procedures (number) 3 Time (days) 3.5 Cost (% of property value) 0.1				Persing torres (real)	- 50		
Cost (% of income per capita) Reliability of supply and transparency of tariffs index (0–8) Registering property (rank) Score for registering property (0–100) Resolving insolvency (rank) Resolving insolvency (rank) Resolving insolvency (0–100) Resolvency (0–100) Resolvency (0–100) Resolving insolvency (0–100) Resolvency (0–100) Resolvency (0–100) Resolvency (0–100) Resolvency (0–100) Resolvency (0–100) Resol							
Reliability of supply and transparency of tariffs index (0–8) 8 Time (hours per year) 182 Quality of judicial processes index (0–18) 16.0 Total tax and contribution rate (% of profit) 29.4 Registering property (rank) 18 Postfiling index (0–100) 48.5 Score for registering property (0–100) 84.62 Forcedures (number) 3 Frince (days) 3.5 Cost (% of property value) 0.1 Recovery rate (cents on the dollar) 38.9							
Registering property (rank) 18 Postfiling index (0–100) 48.85 Resolving insolvency (rank) 37 Score for registering property (0–100) 84.62 Score for resolving insolvency (0–100) 67.83 Procedures (number) 3 Time (years) 1.5 Time (days) 3.5 Cost (% of estate) 15.0 Cost (% of property value) 0.1 Recovery rate (cents on the dollar) 38.9				Time (hours per year)	182		
Score for registering property (0–100) 84.62 Score for resolving insolvency (0–100) 67.83 Procedures (number) 3 Time (years) 1.5 Time (days) 3.5 Cost (% of estate) 15.0 Cost (% of property value) 0.1 Recovery rate (cents on the dollar) 38.9							
Procedures (number) 3 Time (years) 1.5 Time (days) 3.5 Cost (% of estate) 15.0 Cost (% of property value) 0.1 Recovery rate (cents on the dollar) 38.9				Postfiling index (0–100)	48.85		
Time (days) 3.5 Cost (% of estate) 15.0 Cost (% of property value) 0.1 Recovery rate (cents on the dollar) 38.9							
Cost (% of property value) 0.1 Recovery rate (cents on the dollar) 38.9							
Quality of land administration index (0–30) 17.0 Strength of insolvency framework index (0–16) 15.0	Cost (% of property value)	0.1				Recovery rate (cents on the dollar)	38.9
	Quality of land administration index (0–30)	17.0				Strength of insolvency framework index (0–16)	15.0

✗ Change making it more difficult to do business

	KENYA	64		Sub-Saharan Africa	Reform making it ea	GNI per capita (US\$)	1,440
	Ease of doing business rank (1–190)	61		Ease of doing business score (0–100)	70.31	Population	49,699,862
	Starting a business (rank)	126	~	Getting credit (rank)	8	Trading across borders (rank)	112
	Score for starting a business (0–100) Procedures (number)	82.41 7		Score for getting credit (0–100) Strength of legal rights index (0–12)	90.00 10	Score for trading across borders (0–100)	68.06
	Time (days)	23		Depth of credit information index (0–12)	8	Time to export Documentary compliance (hours)	19
	Cost (% of income per capita)	24.9		Credit bureau coverage (% of adults)	29.9	Border compliance (hours)	16
	Minimum capital (% of income per capita)	0.0		Credit registry coverage (% of adults)	0.0	Cost to export	
						Documentary compliance (US\$)	191
	Dealing with construction permits (rank)	128	~	Protecting minority investors (rank)	11	Border compliance (US\$)	143
	Score for dealing with construction permits (0–100) Procedures (number)	63.49 16		Score for protecting minority investors (0–100) Extent of disclosure index (0–10)	78.33 10	Time to import Documentary compliance (hours)	60
	Time (days)	159		Extent of disclosure fildex (0 10)	10	Border compliance (hours)	180
	Cost (% of warehouse value)	4.7		Ease of shareholder suits index (0–10)	9	Cost to import	
	Building quality control index (0-15)	9.0		Extent of shareholder rights index (0–10)	7	Documentary compliance (US\$)	115
		75		Extent of ownership and control index (0–10)	6	Border compliance (US\$)	833
	Getting electricity (rank) Score for getting electricity (0–100)	75 76.80		Extent of corporate transparency index (0–10)	5	Enforcing contracts (rank)	88
	Procedures (number)	70.00	V	Paying taxes (rank)	91	Score for enforcing contracts (0–100)	58.27
	Time (days)	97	Ť	Score for paying taxes (0–100)	72.37	Time (days)	465
	Cost (% of income per capita)	685.9		Payments (number per year)	25	Cost (% of claim value)	41.8
	Reliability of supply and transparency of tariffs index (0–8)	4		Time (hours per year)	179.5	Quality of judicial processes index (0–18)	9.0
	D • • • • • • • • • • • • • • • • • • •	422		Total tax and contribution rate (% of profit)	37.2		57
~	Registering property (rank)	122		Postfiling index (0–100)	62.03	3 7 1	57
	Score for registering property (0–100)	55.97				Score for resolving insolvency (0–100)	57.41
	Procedures (number) Time (days)	9 49				Time (years) Cost (% of estate)	4.5 22.0
	Cost (% of property value)	6.0				Recovery rate (cents on the dollar)	22.0 31.2
	Quality of land administration index (0–30)	16.0				Strength of insolvency framework index (0–16)	13.0
	•			Fort Asia & Posifia			
	KIRIBATI Ease of doing business rank (1–190)	158		East Asia & Pacific Ease of doing business score (0–100)	49.07	GNI per capita (US\$) Population	2,780 116,398
				` '		·	
	Starting a business (rank)	149		Getting credit (rank)	172	Trading across borders (rank)	131
	Score for starting a business (0–100)	78.20		Score for getting credit (0–100)	20.00	Score for trading across borders (0–100)	62.08
	Procedures (number) Time (days)	7 31		Strength of legal rights index (0–12) Depth of credit information index (0–8)	4 0	Time to export Documentary compliance (hours)	24
	Cost (% of income per capita)	36.1		Credit bureau coverage (% of adults)	0.0	Border compliance (hours)	72
	Minimum capital (% of income per capita)	12.9		Credit registry coverage (% of adults)	0.0	Cost to export	12
				,		Documentary compliance (US\$)	310
	Dealing with construction permits (rank)	117		Protecting minority investors (rank)	125	Border compliance (US\$)	420
	Score for dealing with construction permits (0–100)	65.73		Score for protecting minority investors (0–100)	46.67	Time to import	
	Procedures (number)	15		Extent of disclosure index (0–10)	6	Documentary compliance (hours)	48
	Time (days)	150 0.3		Extent of director liability index (0–10)	5 8	Border compliance (hours)	96
	Cost (% of warehouse value) Building quality control index (0–15)	6.0		Ease of shareholder suits index (0–10) Extent of shareholder rights index (0–10)	5	Cost to import Documentary compliance (US\$)	120
	building quality control index (0 15)	0.0		Extent of ownership and control index (0–10)	2	Border compliance (US\$)	685
	Getting electricity (rank)	170		Extent of corporate transparency index (0–10)	2	border compilance (054)	003
	Score for getting electricity (0–100)	44.05				Enforcing contracts (rank)	120
	Procedures (number)	6		Paying taxes (rank)	96	Score for enforcing contracts (0–100)	53.39
	Time (days)	97		Score for paying taxes (0–100)	71.42	Time (days)	660
	Cost (% of income per capita) Reliability of supply and transparency of tariffs index (0–8)	3,196.1 0		Payments (number per year) Time (hours per year)	11 168	Cost (% of claim value)	25.8 6.0
	reliability of supply and transparency of tanns index (0–6)	U		Total tax and contribution rate (% of profit)	32.7	Quality of judicial processes index (0–18)	0.0
	Registering property (rank)	149		Postfiling index (0–100)	26.68	Resolving insolvency (rank)	168
	Score for registering property (0–100)	49.13				Score for resolving insolvency (0–100)	0.00
	Procedures (number)	5				Time (years)	no practice
	Time (days)	513				Cost (% of estate)	no practice
	Cost (% of property value)	0.0				Recovery rate (cents on the dollar)	0.0
	Quality of land administration index (0–30)	9.0				Strength of insolvency framework index (0–16)	0.0
	KOREA, REP.			OECD high income		GNI per capita (US\$)	28,380
	Ease of doing business rank (1–190)	5		Ease of doing business score (0–100)	84.14	Population	51,466,201
	Starting a business (rank)	11		Getting credit (rank)	60	Trading across borders (rank)	33
	Score for starting a business (0–100)	95.83		Score for getting credit (0–100)	65.00	Score for trading across borders (0–100)	92.52
	Procedures (number)	2		Strength of legal rights index (0–12)	5	Time to export	
	Time (days)	4		Depth of credit information index (0–8)	8	Documentary compliance (hours)	1
	Cost (% of income per capita)	14.6		Credit bureau coverage (% of adults) Credit registry coverage (% of adults)	100.0	Border compliance (hours)	13
	Minimum capital (% of income per capita)	0.0		Credit registry coverage (% or adults)	65.7	Cost to export Documentary compliance (US\$)	11
	Dealing with construction permits (rank)	10		Protecting minority investors (rank)	23	Border compliance (US\$)	185
	Score for dealing with construction permits (0–100)	84.43		Score for protecting minority investors (0–100)	73.33	Time to import	
	Procedures (number)	10		Extent of disclosure index (0-10)	8	Documentary compliance (hours)	1
	Time (days)	27.5		Extent of director liability index (0–10)	6	Border compliance (hours)	6
	Cost (% of warehouse value)	4.4		Ease of shareholder suits index (0–10)	8	Cost to import	27
	Building quality control index (0–15)	12.0		Extent of shareholder rights index (0–10) Extent of ownership and control index (0–10)	7 6	Documentary compliance (US\$) Border compliance (US\$)	27 315
	Getting electricity (rank)	2		Extent of corporate transparency index (0—10)	9	border compilance (054)	213
	Score for getting electricity (0–100)	99.89			,	Enforcing contracts (rank)	2
	Procedures (number)	3		Paying taxes (rank)	24	Score for enforcing contracts (0–100)	84.15
	Time (days)	13		Score for paying taxes (0–100)	86.91	Time (days)	290
	Cost (% of income per capita)	35.2		Payments (number per year)	12	Cost (% of claim value)	12.7
	Reliability of supply and transparency of tariffs index (0–8)	8		Time (hours per year)	188	Quality of judicial processes index (0–18)	14.5
	Registering property (rank)	40		Total tax and contribution rate (% of profit) Postfiling index (0–100)	33.1 93.93	Resolving insolvency (rank)	11
		76.34		rosuming muex (0-100)	95.93	Score for resolving insolvency (0–100)	83.01
	Score for registering property (0–100)						
	Score for registering property (0–100) Procedures (number)	7				Time (years)	1.5
						Time (years) Cost (% of estate)	1.5 3.5
	Procedures (number)	7					

✗ Change making it more difficult to do business

ase of doing business rank (1–190)			Europe & Central Asia		GNI per capita (US\$)	3,890
(* 100)	44		Ease of doing business score (0–100)	74.15	Population	1,830,700
starting a business (rank)	13		Getting credit (rank)	12	✓ Trading across borders (rank)	51
core for starting a business (0–100)	95.68		Score for getting credit (0–100)	85.00	Score for trading across borders (0–100)	87.46
rocedures (number)	3		Strength of legal rights index (0–12)	11	Time to export	
ime (days)	5.5		Depth of credit information index (0–8)	6	Documentary compliance (hours)	38
Cost (% of income per capita)	1.0		Credit bureau coverage (% of adults)	0.0	Border compliance (hours)	21
Ainimum capital (% of income per capita)	0.0		Credit registry coverage (% of adults)	41.3	Cost to export Documentary compliance (US\$)	127
Dealing with construction permits (rank)	100		Protecting minority investors (rank)	95	Border compliance (US\$)	105
core for dealing with construction permits (0–100)	67.92		Score for protecting minority investors (0–100)	53.33	Time to import	102
Procedures (number)	12		Extent of disclosure index (0–10)	6	Documentary compliance (hours)	6
ime (days)	150		Extent of director liability index (0-10)	6	Border compliance (hours)	16
Cost (% of warehouse value)	4.9		Ease of shareholder suits index (0-10)	4	Cost to import	
Building quality control index (0–15)	9.0		Extent of shareholder rights index (0–10)	9	Documentary compliance (US\$)	42
			Extent of ownership and control index (0–10)	2	Border compliance (US\$)	128
Getting electricity (rank)	113		Extent of corporate transparency index (0–10)	5	5.6 · · · · · · · · · · · · · · · · · · ·	
core for getting electricity (0–100)	66.16 6	V	Paving taxes (rank)	44	Enforcing contracts (rank)	65.66
Procedures (number) Time (days)	36		Paying taxes (rank) Score for paying taxes (0–100)	81.92	Score for enforcing contracts (0—100) Time (days)	330
Cost (% of income per capita)	206.0		Payments (number per year)	10	Cost (% of claim value)	34.4
Reliability of supply and transparency of tariffs index (0–8)	2		Time (hours per year)	153.5	Quality of judicial processes index (0–18)	9.5
,			Total tax and contribution rate (% of profit)	15.2	(,,,,,,,	
Registering property (rank)	37		Postfiling index (0-100)	55.50	Resolving insolvency (rank)	50
core for registering property (0–100)	78.13				Score for resolving insolvency (0–100)	60.28
Procedures (number)	6				Time (years)	2.0
ime (days)	27				Cost (% of estate)	15.0
Cost (% of property value)	0.3				Recovery rate (cents on the dollar)	39.4
Quality of land administration index (0–30)	20.5				Strength of insolvency framework index (0–16)	12.5
KUWAIT			Middle East & North Africa		GNI per capita (US\$)	31,430
ase of doing business rank (1–190)	97		Ease of doing business score (0–100)	62.20	Population	4,136,528
itarting a business (rank)	133		Getting credit (rank)	134	Trading across borders (rank)	159
core for starting a business (0–100)	81.40		Score for getting credit (0–100)	35.00	Score for trading across borders (0–100)	54.24
Procedures (number)	7.5		Strength of legal rights index (0–12)	1	Time to export	34.24
ime (days)	35.5		Depth of credit information index (0–8)	6	Documentary compliance (hours)	72
Cost (% of income per capita)	2.0		Credit bureau coverage (% of adults)	30.7	Border compliance (hours)	96
Ninimum capital (% of income per capita)	0.0		Credit registry coverage (% of adults)	15.5	Cost to export	
					Documentary compliance (US\$)	191
Dealing with construction permits (rank)	131		Protecting minority investors (rank)	72	Border compliance (US\$)	602
core for dealing with construction permits (0–100)	62.35		Score for protecting minority investors (0–100)	58.33	Time to import	
rocedures (number)	23		Extent of disclosure index (0–10)	5	Documentary compliance (hours)	96
ime (days)	231		Extent of director liability index (0–10)	9 4	Border compliance (hours)	89
Cost (% of warehouse value)	1.2 13.0		Ease of shareholder suits index (0–10) Extent of shareholder rights index (0–10)	3	Cost to import Documentary compliance (US\$)	332
Building quality control index (0–15)	13.0		Extent of smareholder rights findex (0–10) Extent of ownership and control index (0–10)	6	Border compliance (US\$)	491
Getting electricity (rank)	95		Extent of corporate transparency index (0–10)	8	border compilance (033)	451
core for getting electricity (0–100)	71.78		Extent of corporate transparency mack to 107	Ü	Enforcing contracts (rank)	77
Procedures (number)	7		Paying taxes (rank)	7	Score for enforcing contracts (0–100)	59.58
ime (days)	65		Score for paying taxes (0–100)	92.48	Time (days)	566
Cost (% of income per capita)	63.8		Payments (number per year)	12	Cost (% of claim value)	18.6
Reliability of supply and transparency of tariffs index (0–8)	6		Time (hours per year)	98	Quality of judicial processes index (0–18)	6.5
	60		Total tax and contribution rate (% of profit)	13.0	5 1: : 1 (1)	445
Registering property (rank)	69		Postfiling index (0–100)	not applicable	Resolving insolvency (rank)	115
core for registering property (0–100) Procedures (number)	67.54 9				Score for resolving insolvency (0–100)	39.29
ime (days)	35					4 -
	33				Time (years)	4.2
	0.5				Cost (% of estate)	10.0
Cost (% of property value) Ouality of land administration index (0—30)	0.5 17.0				Cost (% of estate) Recovery rate (cents on the dollar)	10.0 32.4
Quality of land administration index (0–30)	0.5 17.0		Europo & Control Asia		Cost (% of estate) Recovery rate (cents on the dollar) Strength of insolvency framework index (0–16)	10.0 32.4 7.0
uality of land administration index (0–30)	17.0		Europe & Central Asia Face of doing business score (0–100)	68 22.	Cost (% of estate) Recovery rate (cents on the dollar) Strength of insolvency framework index (0–16) GNI per capita (US\$)	10.0 32.4 7.0 1,13 0
Avality of land administration index (0–30) EYRGYZ REPUBLIC ase of doing business rank (1–190)	17.0 70		Ease of doing business score (0-100)	68.33	Cost (% of estate) Recovery rate (cents on the dollar) Strength of insolvency framework index (0–16) GNI per capita (USS) Population	10.0 32.4 7.0 1,13 0 6,201,50 0
uality of land administration index (0–30) YRGYZ REPUBLIC ase of doing business rank (1–190) tarting a business (rank)	17.0 70 35		Ease of doing business score (0–100) Getting credit (rank)	32	Cost (% of estate) Recovery rate (cents on the dollar) Strength of insolvency framework index (0–16) GNI per capita (USS) Population / Trading across borders (rank)	10.0 32.4 7.0 1,13 0 6,201,50 0
syrgyz REPUBLIC ase of doing business rank (1–190) tarting a business (rank) core for starting a business (0–100)	17.0 70 35 92.97		Ease of doing business score (0–100) Getting credit (rank) Score for getting credit (0–100)	32 75.00	Cost (% of estate) Recovery rate (cents on the dollar) Strength of insolvency framework index (0–16) GNI per capita (USS) Population Trading across borders (rank) Score for trading across borders (0–100)	10.0 32.0 7.0 1,13 0 6,201,50 0
Availity of land administration index (0–30) (VRGYZ REPUBLIC iase of doing business rank (1–190) (starting a business (rank) core for starting a business (0–100) trocedures (number)	17.0 70 35 92.97 4		Ease of doing business score (0–100) Getting credit (rank) Score for getting credit (0–100) Strength of legal rights index (0–12)	32 75.00 9	Cost (% of estate) Recovery rate (cents on the dollar) Strength of insolvency framework index (0–16) GNI per capita (USS) Population Trading across borders (rank) Score for trading across borders (0–100) Time to export	10.0 32.4 7.1 1,130 6,201,500
VARGYZ REPUBLIC ase of doing business rank (1–190) tarting a business (rank) core for starting a business (0–100) rocedures (number) ime (days)	17.0 70 35 92.97 4 10		Ease of doing business score (0–100) Getting credit (rank) Score for getting credit (0–100) Strength of legal rights index (0–12) Depth of credit information index (0–8)	32 75.00 9 6	Cost (% of estate) Recovery rate (cents on the dollar) Strength of insolvency framework index (0–16) GNI per capita (USS) Population Trading across borders (rank) Score for trading across borders (0–100) Time to export Documentary compliance (hours)	10.0 32.4 7.0 1,130 6,201,500 70 80.7 4
YRGYZ REPUBLIC ase of doing business rank (1–190) tarting a business (rank) core for starting a business (0–100) rocedures (number) ime (days) ost (% of income per capita)	70 35 92.97 4 10 1.9		Ease of doing business score (0–100) Getting credit (rank) Score for getting credit (0–100) Strength of legal rights index (0–12) Depth of credit information index (0–8) Credit bureau coverage (% of adults)	75.00 9 6 37.9	Cost (% of estate) Recovery rate (cents on the dollar) Strength of insolvency framework index (0–16) GNI per capita (USS) Population Trading across borders (rank) Score for trading across borders (0–100) Time to export Documentary compliance (hours) Border compliance (hours)	10.1 32.2 7.1 1,13 0 6,201,50 0 70 80.7
YRGYZ REPUBLIC ase of doing business rank (1–190) tarting a business (rank) core for starting a business (0–100) rocedures (number) ime (days) ost (% of income per capita)	17.0 70 35 92.97 4 10		Ease of doing business score (0–100) Getting credit (rank) Score for getting credit (0–100) Strength of legal rights index (0–12) Depth of credit information index (0–8)	32 75.00 9 6	Cost (% of estate) Recovery rate (cents on the dollar) Strength of insolvency framework index (0–16) GNI per capita (USS) Population ** Trading across borders (rank) Score for trading across borders (0–100) Time to export Documentary compliance (hours) Border compliance (hours) Cost to export	10.0 32.4 7.0 1,13 (6,201,50 (70 80.7 4
VRGYZ REPUBLIC ase of doing business rank (1–190) tarting a business (rank) core for starting a business (0–100) rocedures (number) ime (days) ost (% of income per capita) linimum capital (% of income per capita)	70 35 92.97 4 10 1.9 0.0		Ease of doing business score (0–100) Getting credit (rank) Score for getting credit (0–100) Strength of legal rights index (0–12) Depth of credit information index (0–8) Credit bureau coverage (% of adults) Credit registry coverage (% of adults)	75.00 9 6 37.9	Cost (% of estate) Recovery rate (cents on the dollar) Strength of insolvency framework index (0–16) GNI per capita (USS) Population Trading across borders (rank) Score for trading across borders (0–100) Time to export Documentary compliance (hours) Border compliance (hours) Cost to export Documentary compliance (USS)	10.1 32.4 7.1 1,13(6,201,50(7,80.7) 2
Availty of land administration index (0–30) EXPROYZ REPUBLIC Case of doing business rank (1–190) Attarting a business (rank) Core for starting a business (0–100) Trocedures (number) Time (days) Tots (% of income per capita) Alinimum capital (% of income per capita) Dealing with construction permits (rank)	70 35 92.97 4 10 1.9	V	Ease of doing business score (0–100) Getting credit (rank) Score for getting credit (0–100) Strength of legal rights index (0–12) Depth of credit information index (0–8) Credit bureau coverage (% of adults)	75.00 9 6 37.9 0.0	Cost (% of estate) Recovery rate (cents on the dollar) Strength of insolvency framework index (0–16) GNI per capita (USS) Population ** Trading across borders (rank) Score for trading across borders (0–100) Time to export Documentary compliance (hours) Border compliance (hours) Cost to export	10.1 32.4 7.1 1,13(6,201,50(7,80.7) 2
syrgyz REPUBLIC ase of doing business rank (1–190) tarting a business (rank) core for starting a business (0–100) rocedures (number) ime (days) ost (% of income per capita) tinimum capital (% of income per capita) vealing with construction permits (rank) core for dealing with construction permits (0–100)	70 35 92.97 4 10 1.9 0.0 29 77.10	~	Ease of doing business score (0–100) Getting credit (rank) Score for getting credit (0–100) Strength of legal rights index (0–12) Depth of credit information index (0–8) Credit bureau coverage (% of adults) Credit registry coverage (% of adults) Protecting minority investors (rank) Score for protecting minority investors (0–100) Extent of disclosure index (0–10)	75.00 9 6 37.9 0.0 38 66.67 7	Cost (% of estate) Recovery rate (cents on the dollar) Strength of insolvency framework index (0–16) GNI per capita (USS) Population Trading across borders (rank) Score for trading across borders (0–100) Time to export Documentary compliance (hours) Border compliance (hours) Cost to export Documentary compliance (US\$) Border compliance (US\$) Time to import Documentary compliance (hours)	10.1 32.2 7.1 1,13: 6,201,50: 7,80.7,2 2
Availty of land administration index (0–30) EXPROYZ REPUBLIC Case of doing business rank (1–190) Attarting a business (rank) Core for starting a business (0–100) Trocedures (number) Time (days) Jost (% of income per capita) Alinimum capital (% of income per capita) Dealing with construction permits (rank) Core for dealing with construction permits (0–100) Trocedures (number) Time (days)	70 35 92.97 4 10 1.9 0.0 29 77.10 11 142	~	Ease of doing business score (0–100) Getting credit (rank) Score for getting credit (0–100) Strength of legal rights index (0–12) Depth of credit information index (0–8) Credit bureau coverage (% of adults) Credit registry coverage (% of adults) Protecting minority investors (rank) Score for protecting minority investors (0–100) Extent of disclosure index (0–10) Extent of director liability index (0–10)	75.00 9 6 37.9 0.0 38 66.67 7	Cost (% of estate) Recovery rate (cents on the dollar) Strength of insolvency framework index (0–16) GNI per capita (USS) Population Trading across borders (rank) Score for trading across borders (0–100) Time to export Documentary compliance (hours) Border compliance (hours) Cost to export Documentary compliance (US\$) Border compliance (hours) Border compliance (hours)	10. 32. 7. 1,13 6,201,50 77 80.7. 2
uality of land administration index (0–30) SYRGYZ REPUBLIC ase of doing business rank (1–190) tarting a business (rank) core for starting a business (0–100) rocedures (number) me (days) ost (% of income per capita) finimum capital (% of income per capita) realing with construction permits (rank) core for dealing with construction permits (0–100) rocedures (number) me (days) ost (% of warehouse value)	70 70 35 92.97 4 10 1.9 0.0 29 77.10 11 142 1.5	~	Ease of doing business score (0–100) Getting credit (rank) Score for getting credit (0–100) Strength of legal rights index (0–12) Depth of credit information index (0–8) Credit bureau coverage (% of adults) Credit registry coverage (% of adults) Protecting minority investors (rank) Score for protecting minority investors (0–100) Extent of disclosure index (0–10) Ease of shareholder suits index (0–10) Ease of shareholder suits index (0–10)	75.00 9 6 37.9 0.0 38 66.67 7 5	Cost (% of estate) Recovery rate (cents on the dollar) Strength of insolvency framework index (0–16) GNI per capita (US\$) Population * Trading across borders (rank) Score for trading across borders (0–100) Time to export Documentary compliance (hours) Border compliance (Hours) Cost to export Documentary compliance (US\$) Border compliance (US\$) Time to import Documentary compliance (hours) Border compliance (US\$) Time to import Documentary compliance (hours) Border compliance (hours) Cost to import	10.0 32.4 7.3 6,201,500 77 80.7 ² 2 110 10
uality of land administration index (0–30) SYRGYZ REPUBLIC ase of doing business rank (1–190) tarting a business (rank) core for starting a business (0–100) rocedures (number) me (days) ost (% of income per capita) finimum capital (% of income per capita) realing with construction permits (rank) core for dealing with construction permits (0–100) rocedures (number) me (days) ost (% of warehouse value)	70 35 92.97 4 10 1.9 0.0 29 77.10 11 142	~	Ease of doing business score (0–100) Getting credit (rank) Score for getting credit (0–100) Strength of legal rights index (0–12) Depth of credit information index (0–8) Credit bureau coverage (% of adults) Credit registry coverage (% of adults) Protecting minority investors (rank) Score for protecting minority investors (0–100) Extent of disclosure index (0–10) Extent of director liability index (0–10) Extent of shareholder suits index (0–10) Extent of shareholder rights index (0–10)	75.00 9 6 37.9 0.0 38 66.67 7 5 8 5	Cost (% of estate) Recovery rate (cents on the dollar) Strength of insolvency framework index (0–16) GNI per capita (USS) Population ** Trading across borders (rank) Score for trading across borders (0–100) Time to export Documentary compliance (hours) Border compliance (hours) Cost to export Documentary compliance (US\$) Border compliance (US\$) Time to import Documentary compliance (hours) Cost to import Documentary compliance (US\$)	10.0 32.4 7.6 6,201,50 0 80.7 2 111 10 30 7.
vality of land administration index (0–30) YRGYZ REPUBLIC ase of doing business rank (1–190) tarting a business (rank) core for starting a business (0–100) rocedures (number) ime (days) ost (% of income per capita) tinimum capital (% of income per capita) vealing with construction permits (rank) core for dealing with construction permits (0–100) rocedures (number) ime (days) ost (% of warehouse value) uilding quality control index (0–15)	70 35 92.97 4 10 1.9 0.0 29 77.10 11 142 1.5 11.0	~	Ease of doing business score (0–100) Getting credit (rank) Score for getting credit (0–100) Strength of legal rights index (0–12) Depth of credit information index (0–8) Credit bureau coverage (% of adults) Credit registry coverage (% of adults) Protecting minority investors (rank) Score for protecting minority investors (0–100) Extent of disclosure index (0–10) Extent of director liability index (0–10) Extent of shareholder suits index (0–10) Extent of shareholder rights index (0–10) Extent of shareholder rights index (0–10) Extent of ownership and control index (0–10)	32 75.00 9 6 37.9 0.0 38 66.67 7 5 8 5	Cost (% of estate) Recovery rate (cents on the dollar) Strength of insolvency framework index (0–16) GNI per capita (US\$) Population * Trading across borders (rank) Score for trading across borders (0–100) Time to export Documentary compliance (hours) Border compliance (Hours) Cost to export Documentary compliance (US\$) Border compliance (US\$) Time to import Documentary compliance (hours) Border compliance (US\$) Time to import Documentary compliance (hours) Border compliance (hours) Cost to import	10.0 32.4 7.6 6,201,50 0 80.7 2 111 10 30 7.
Availty of land administration index (0–30) EXPROYZ REPUBLIC Classe of doing business rank (1–190) Cotarting a business (rank) Core for starting a business (0–100) Trocedures (number) Time (days) Tots (% of income per capita) Alinimum capital (% of income per capita) Dealing with construction permits (rank) Core for dealing with construction permits (0–100) Trocedures (number) Time (days) Tots (% of warehouse value) Luilding quality control index (0–15) Setting electricity (rank)	70 35 92.97 4 10 1.9 0.0 29 77.10 11 142 1.5 11.0	~	Ease of doing business score (0–100) Getting credit (rank) Score for getting credit (0–100) Strength of legal rights index (0–12) Depth of credit information index (0–8) Credit bureau coverage (% of adults) Credit registry coverage (% of adults) Protecting minority investors (rank) Score for protecting minority investors (0–100) Extent of disclosure index (0–10) Extent of director liability index (0–10) Extent of shareholder suits index (0–10) Extent of shareholder rights index (0–10)	32 75.00 9 6 37.9 0.0 38 66.67 7 5 8 5	Cost (% of estate) Recovery rate (cents on the dollar) Strength of insolvency framework index (0–16) GNI per capita (USS) Population * Trading across borders (rank) Score for trading across borders (0–100) Time to export Documentary compliance (hours) Border compliance (USS) Border compliance (USS) Time to import Documentary compliance (hours) Border compliance (hours) Cost to import Documentary compliance (hours) Border compliance (hours) Border compliance (hours) Cost to import Documentary compliance (USS) Border compliance (USS) Border compliance (USS)	10.0 32.4 7.0 6,201,500 70 80.74 2 110 30 7.7 200 511
Availity of land administration index (0–30) KYRGYZ REPUBLIC Jace of doing business rank (1–190) Attarting a business (rank) Core for starting a business (0–100) Trocedures (number) Jace (days)	70 35 92.97 4 10 1.9 0.0 29 77.10 11 142 1.5 11.0	V	Ease of doing business score (0–100) Getting credit (rank) Score for getting credit (0–100) Strength of legal rights index (0–12) Depth of credit information index (0–8) Credit bureau coverage (% of adults) Credit registry coverage (% of adults) Protecting minority investors (rank) Score for protecting minority investors (0–100) Extent of disclosure index (0–10) Extent of director liability index (0–10) Extent of shareholder suits index (0–10) Extent of ownership and control index (0–10) Extent of corporate transparency index (0–10)	32 75.00 9 6 37.9 0.0 38 66.67 7 5 8 5	Cost (% of estate) Recovery rate (cents on the dollar) Strength of insolvency framework index (0–16) GNI per capita (USS) Population ** Trading across borders (rank) Score for trading across borders (0–100) Time to export Documentary compliance (hours) Border compliance (hours) Cost to export Documentary compliance (US\$) Border compliance (US\$) Border compliance (hours) Cost to import Documentary compliance (hours) Border compliance (hours) Cost to import Documentary compliance (hours) Border compliance (US\$) Border compliance (US\$) Border compliance (US\$)	10.1 32.2 7.3 6,201,50 (7) 80.7 2 111 11 33 7. 20(51.
Availty of land administration index (0–30) KYRGYZ REPUBLIC Clase of doing business rank (1–190) Attarting a business (rank) Core for starting a business (0–100) Trocedures (number)	70 35 92.97 4 10 1.9 0.0 29 77.10 11 142 1.5 11.0 164 46.01 7	V	Ease of doing business score (0–100) Getting credit (rank) Score for getting credit (0–100) Strength of legal rights index (0–12) Depth of credit information index (0–8) Credit bureau coverage (% of adults) Credit registry coverage (% of adults) Protecting minority investors (rank) Score for protecting minority investors (0–100) Extent of disclosure index (0–10) Extent of director liability index (0–10) Extent of whereholder rights index (0–10) Extent of ownersholder index index (0–10) Extent of shareholder rights index (0–10) Extent of shareholder rights index (0–10) Extent of ownership and control index (0–10) Extent of corporate transparency index (0–10) Paying taxes (rank)	32 75.00 9 6 37.9 0.0 38 66.67 7 5 8 5 8 7	Cost (% of estate) Recovery rate (cents on the dollar) Strength of insolvency framework index (0–16) GNI per capita (USS) Population **Trading across borders (rank) Score for trading across borders (0–100) Time to export Documentary compliance (hours) Border compliance (hours) Cost to export Documentary compliance (US\$) Border compliance (US\$) Time to import Documentary compliance (hours) Cost to import Documentary compliance (US\$) Border compliance (US\$) Border compliance (US\$) Border compliance (US\$) Enforcing contracts (rank) Score for enforcing contracts (0–100)	10.0 32.4 7.0 1,133 6,201,500 70 80.74 2 2 111 10 33 77 200 51:
Availity of land administration index (0–30) AYRGYZ REPUBLIC ase of doing business rank (1–190) tarting a business (rank) core for starting a business (0–100) rocedures (number) ime (days) ost (% of income per capita) dinimum capital (% of income per capita) pealing with construction permits (rank) core for dealing with construction permits (0–100) rocedures (number) ime (days) ost (% of warehouse value) uilding quality control index (0–15) setting electricity (rank) core for getting electricity (0–100) rocedures (number) ime (days)	70 35 92.97 4 10 1.9 0.0 29 77.10 11 142 1.5 11.0	V	Ease of doing business score (0–100) Getting credit (rank) Score for getting credit (0–100) Strength of legal rights index (0–12) Depth of credit information index (0–8) Credit bureau coverage (% of adults) Credit registry coverage (% of adults) Protecting minority investors (rank) Score for protecting minority investors (0–100) Extent of disclosure index (0–10) Extent of director liability index (0–10) Extent of shareholder rights index (0–10) Extent of shareholder rights index (0–10) Extent of ownership and control index (0–10) Extent of corporate transparency index (0–10) Paying taxes (rank) Score for paying taxes (0–100)	32 75.00 9 6 37.9 0.0 38 66.67 7 5 8 5	Cost (% of estate) Recovery rate (cents on the dollar) Strength of insolvency framework index (0–16) GNI per capita (USS) Population * Trading across borders (rank) Score for trading across borders (0–100) Time to export Documentary compliance (hours) Border compliance (USS) Border compliance (USS) Time to import Documentary compliance (hours) Border compliance (hours) Cost to import Documentary compliance (hours) Border compliance (hours) Border compliance (USS) **Enforcing contracts (rank) Score for enforcing contracts (0–100) Time (days)	10.0 32.4 7.0 1,130 6,201,500 70 80.74 2 110 11 11 200 51: 13 50.44
Availty of land administration index (0–30) EXPROYZ REPUBLIC Lase of doing business rank (1–190) Litarting a business (rank) Lore for starting a business (0–100) Torcedures (number) Lime (days) Lost (% of income per capita) Lose ling with construction permits (rank) Lore for dealing with construction permits (0–100) Lore for getting electricity (rank) Lore for getting electricity (0–100)	70 35 92.97 4 10 1.9 0.0 29 77.10 11 142 1.5 11.0 164 46.01 7	V	Ease of doing business score (0–100) Getting credit (rank) Score for getting credit (0–100) Strength of legal rights index (0–12) Depth of credit information index (0–8) Credit bureau coverage (% of adults) Credit registry coverage (% of adults) Protecting minority investors (rank) Score for protecting minority investors (0–100) Extent of disclosure index (0–10) Extent of director liability index (0–10) Extent of whereholder rights index (0–10) Extent of ownersholder index index (0–10) Extent of shareholder rights index (0–10) Extent of ownership and control index (0–10) Extent of corporate transparency index (0–10) Paying taxes (rank)	32 75.00 9 6 37.9 0.0 38 66.67 7 5 8 5 8 7	Cost (% of estate) Recovery rate (cents on the dollar) Strength of insolvency framework index (0–16) GNI per capita (USS) Population **Trading across borders (rank) Score for trading across borders (0–100) Time to export Documentary compliance (hours) Border compliance (hours) Cost to export Documentary compliance (US\$) Border compliance (US\$) Time to import Documentary compliance (hours) Cost to import Documentary compliance (US\$) Border compliance (US\$) Border compliance (US\$) Border compliance (US\$) Enforcing contracts (rank) Score for enforcing contracts (0–100)	10.0 32.4 7.0 6,201,50 (80.7 ² 5 110 10 36 72 200 512 13° 50.4 ⁴ 410 47.0
Quality of land administration index (0–30) (YRGYZ REPUBLIC Lase of doing business rank (1–190) Starting a business (rank) Core for starting a business (0–100) Trocedures (number) Time (days) Lost (% of income per capita) Core for dealing with construction permits (rank) Core for dealing with construction permits (0–100) Trocedures (number) Time (days) Lost (% of warehouse value) Louding quality control index (0–15) Setting electricity (rank) Core for getting electricity (0–100) Trocedures (number) Time (days) Lost (% of income per capita)	70 35 92.97 4 10 1.9 0.0 29 77.10 11 142 1.5 11.0 164 46.01 7 111 77.7	V	Ease of doing business score (0–100) Getting credit (rank) Score for getting credit (0–100) Strength of legal rights index (0–12) Depth of credit information index (0–8) Credit bureau coverage (% of adults) Credit registry coverage (% of adults) Protecting minority investors (rank) Score for protecting minority investors (0–100) Extent of director liability index (0–10) Ease of shareholder suits index (0–10) Extent of ownership and control index (0–10) Extent of ownership and control index (0–10) Extent of corporate transparency index (0–10) Extent of corporate transparency index (0–10) Paying taxes (rank) Score for paying taxes (0–100) Payments (number per year)	32 75.00 9 6 37.9 0.0 38 66.67 7 5 8 5 8 7	Cost (% of estate) Recovery rate (cents on the dollar) Strength of insolvency framework index (0–16) GNI per capita (US\$) Population / Trading across borders (rank) Score for trading across borders (0–100) Time to export Documentary compliance (hours) Border compliance (US\$) Border compliance (US\$) Border compliance (US\$) Border compliance (hours) Cost to import Documentary compliance (hours) Border compliance (hours) Cost to import Documentary compliance (hours) Border compliance (US\$) Time (days) / Enforcing contracts (rank) Score for enforcing contracts (0–100) Time (days) Cost (% of claim value)	10.0 32.4 7.0 6,201,50 (80.7 ² 5 110 10 36 72 200 512 13° 50.4 ⁴ 410 47.0
Availity of land administration index (0–30) EXPRGYZ REPUBLIC Lase of doing business rank (1–190) Litarting a business (rank) Lore for starting a business (0–100) Toccedures (number) Lime (days) Lost (% of income per capita) Lost (% of income per capita) Lost (% of warehouse value) Luilding quality control index (0–15) Lost (% of warehouse value) Luilding quality control index (0–15) Lost (% of warehouse value) Luilding quality control index (0–100) Loccedures (number) Lost (% of warehouse value) Luilding electricity (rank) Loce for getting electricity (0–100) Loccedures (number) Lock (% of income per capita) Leliability of supply and transparency of tariffs index (0–8) Lock (Lock (1–190) Lock (1–1	70 35 92.97 4 10 1.9 0.0 29 77.10 11 142 1.5 11.0 164 46.01 7 111 77.7 0	V	Ease of doing business score (0–100) Getting credit (rank) Score for getting credit (0–100) Strength of legal rights index (0–12) Depth of credit information index (0–8) Credit bureau coverage (% of adults) Credit registry coverage (% of adults) Protecting minority investors (rank) Score for protecting minority investors (0–100) Extent of disclosure index (0–10) Extent of director liability index (0–10) Extent of ownersholder rights index (0–10) Extent of ownersholder index index (0–10) Extent of shareholder rights index (0–10) Extent of ownership and control index (0–10) Extent of ownership and control index (0–10) Paying taxes (rank) Score for paying taxes (0–100) Payments (number per year) Time (hours per year)	32 75.00 9 6 37.9 0.0 38 66.67 7 5 8 5 8 7 150 56.55 51 225 29.0	Cost (% of estate) Recovery rate (cents on the dollar) Strength of insolvency framework index (0–16) GNI per capita (US\$) Population * Trading across borders (rank) Score for trading across borders (0–100) Time to export Documentary compliance (hours) Border compliance (US\$) Border compliance (US\$) Border compliance (US\$) Time to import Documentary compliance (hours) Cost to import Documentary compliance (hours) Border compliance (hours) Cost to import Documentary compliance (US\$) Border compliance (US\$) Border compliance (US\$) Enforcing contracts (rank) Score for enforcing contracts (0–100) Time (days) Cost (% of claim value) Quality of judicial processes index (0–18) **Resolving insolvency (rank)	10.0 32.4 7.3 6,201,500 70 80.7 2
Quality of land administration index (0–30) (YRGYZ REPUBLIC Case of doing business rank (1–190) Core for starting a business (0–100) Core for starting a business (0–100) Core dore dore per capita) Core for dealing with construction permits (rank) Core for dealing with construction permits (0–100) Core dore dealing with construction permits (0–100) Core dore starting with construction permits (0–100) Core for getting electricity (rank) Core for getting electricity (0–100) Corecdures (number) Core for getting electricity (0–100) Corecdures (number) Core for getting electricity (rank) Core for getting electricity (rank) Core for getting electricity (rank) Core for registering property (vank) Core for registering property (0–100)	70 35 92.97 4 10 1.9 0.0 29 77.10 11 142 1.5 11.0 164 46.01 7 111 717.7 0	V	Ease of doing business score (0–100) Getting credit (rank) Score for getting credit (0–100) Strength of legal rights index (0–12) Depth of credit information index (0–8) Credit bureau coverage (% of adults) Credit registry coverage (% of adults) Protecting minority investors (rank) Score for protecting minority investors (0–100) Extent of disclosure index (0–10) Extent of director liability index (0–10) Extent of shareholder suits index (0–10) Extent of ownership and control index (0–10) Extent of corporate transparency index (0–10) Paying taxes (rank) Score for paying taxes (0–100) Payments (number per year) Time (hours per year) Total tax and contribution rate (% of profit)	32 75.00 9 6 37.9 0.0 38 66.67 7 5 8 5 8 7 150 56.55 51 225 29.0	Cost (% of estate) Recovery rate (cents on the dollar) Strength of insolvency framework index (0–16) GNI per capita (USS) Population Trading across borders (rank) Score for trading across borders (0–100) Time to export Documentary compliance (hours) Border compliance (hours) Cost to export Documentary compliance (US\$) Border compliance (US\$) Border compliance (US\$) Time to import Documentary compliance (hours) Cost to import Documentary compliance (hours) Border compliance (hours) Cost to import Documentary compliance (US\$) Border compliance (US\$) Enforcing contracts (rank) Score for enforcing contracts (0–100) Time (days) Cost (% of claim value) Quality of judicial processes index (0–18) Resolving insolvency (rank) Score for resolving insolvency (0–100)	10.0 32.4 7.0 1,133 6,201,500 80.7 ² 2: 5: 110 36 72 200 512 133 50.4 410 47.0 5.6
Quality of land administration index (0–30) (YRGYZ REPUBLIC tase of doing business rank (1–190) (Starting a business (rank) (core for starting a business (0–100) "rocedures (number) ime (days) (cost (% of income per capita) Adminimum capital (% of income per capita) Dealing with construction permits (rank) (core for dealing with construction permits (0–100) "rocedures (number) ime (days) (ost (% of warehouse value) Building quality control index (0–15) Stetting electricity (rank) (core for getting electricity (0–100) "rocedures (number) ime (days) (ost (% of income per capita) Etellability of supply and transparency of tariffs index (0–8) Registering property (rank) (core for registering property (0–100) "rocedures (number)	70 35 92.97 4 10 1.9 0.0 29 77.10 111 142 1.5 11.0 164 46.01 7 111 717.7 0	V	Ease of doing business score (0–100) Getting credit (rank) Score for getting credit (0–100) Strength of legal rights index (0–12) Depth of credit information index (0–8) Credit bureau coverage (% of adults) Credit registry coverage (% of adults) Protecting minority investors (rank) Score for protecting minority investors (0–100) Extent of disclosure index (0–10) Extent of director liability index (0–10) Extent of shareholder suits index (0–10) Extent of ownership and control index (0–10) Extent of corporate transparency index (0–10) Paying taxes (rank) Score for paying taxes (0–100) Payments (number per year) Time (hours per year) Total tax and contribution rate (% of profit)	32 75.00 9 6 37.9 0.0 38 66.67 7 5 8 5 8 7 150 56.55 51 225 29.0	Cost (% of estate) Recovery rate (cents on the dollar) Strength of insolvency framework index (0–16) GNI per capita (USS) Population Trading across borders (rank) Score for trading across borders (0–100) Time to export Documentary compliance (hours) Border compliance (hours) Cost to export Documentary compliance (US\$) Border compliance (US\$) Time to import Documentary compliance (hours) Cost to import Documentary compliance (bours) Border compliance (US\$) Fire to import Documentary compliance (US\$) Border compliance (US\$) Enforcing contracts (rank) Score for enforcing contracts (0–100) Time (days) Cost (% of claim value) Quality of judicial processes index (0–18) Resolving insolvency (rank) Score for resolving insolvency (0–100) Time (years)	10.0 32.4 7.0 1,13(6,201,500) 70 80.74 22 5 11(0 36 77 2000 511 133 50.44 41(47.0 5.0
Quality of land administration index (0–30) (YRGYZ REPUBLIC Case of doing business rank (1–190) Core for starting a business (0–100) Core for starting a business (0–100) Core dore dore per capita) Core for dealing with construction permits (rank) Core for dealing with construction permits (0–100) Core dore dealing with construction permits (0–100) Core dore starting with construction permits (0–100) Core for getting electricity (rank) Core for getting electricity (0–100) Corecdures (number) Core for getting electricity (0–100) Corecdures (number) Core for getting electricity (rank) Core for getting electricity (rank) Core for getting electricity (rank) Core for registering property (vank) Core for registering property (0–100)	70 35 92.97 4 10 1.9 0.0 29 77.10 11 142 1.5 11.0 164 46.01 7 111 717.7 0	V	Ease of doing business score (0–100) Getting credit (rank) Score for getting credit (0–100) Strength of legal rights index (0–12) Depth of credit information index (0–8) Credit bureau coverage (% of adults) Credit registry coverage (% of adults) Protecting minority investors (rank) Score for protecting minority investors (0–100) Extent of disclosure index (0–10) Extent of director liability index (0–10) Extent of shareholder suits index (0–10) Extent of ownership and control index (0–10) Extent of corporate transparency index (0–10) Paying taxes (rank) Score for paying taxes (0–100) Payments (number per year) Time (hours per year) Total tax and contribution rate (% of profit)	32 75.00 9 6 37.9 0.0 38 66.67 7 5 8 5 8 7 150 56.55 51 225 29.0	Cost (% of estate) Recovery rate (cents on the dollar) Strength of insolvency framework index (0–16) GNI per capita (USS) Population Trading across borders (rank) Score for trading across borders (0–100) Time to export Documentary compliance (hours) Border compliance (hours) Cost to export Documentary compliance (US\$) Border compliance (US\$) Border compliance (US\$) Time to import Documentary compliance (hours) Cost to import Documentary compliance (hours) Border compliance (hours) Cost to import Documentary compliance (US\$) Border compliance (US\$) Enforcing contracts (rank) Score for enforcing contracts (0–100) Time (days) Cost (% of claim value) Quality of judicial processes index (0–18) Resolving insolvency (rank) Score for resolving insolvency (0–100)	10.0 32.4

Note: Most indicator sets refer to a case scenario in the largest business city of an economy, though for 11 economies the data are a population-weighted average for the two largest business cities. For some indicators a result of "no practice" may be recorded for an economy; see the data notes for more details. In starting a business, procedures (number), time (days) and cost (% of income per capita) are calculated as the average of both men and women. For the postfiling index, a result of "not applicable" may be recorded for an economy.

✗ Change making it more difficult to do business

LAO PDR		East Asia & Pacific	3	GNI per capita (US\$)	2,270
Ease of doing business rank (1–190)	154	Ease of doing business score (0–100)	51.26	Population	6,858,160
Starting a business (rank)	180	Getting credit (rank)	73	Trading across borders (rank)	76
Score for starting a business (0–100)	60.93	Score for getting credit (0–100)	60.00	Score for trading across borders (0–100)	78.12
Procedures (number)	10	Strength of legal rights index (0–12)	6	Time to export	
Time (days)	174	Depth of credit information index (0–8)	6	Documentary compliance (hours)	60
Cost (% of income per capita)	6.6	Credit bureau coverage (% of adults)	0.0	Border compliance (hours)	9
Minimum capital (% of income per capita)	0.0	Credit registry coverage (% of adults)	14.5	Cost to export	225
Dealing with construction permits (rank)	99	Dratasting minority investors (rank)	174	Documentary compliance (US\$) Border compliance (US\$)	235 140
Score for dealing with construction permits (0–100)	67.94	Protecting minority investors (rank) Score for protecting minority investors (0–100)	31.67	Time to import	140
Procedures (number)	12	Extent of disclosure index (0–10)	6	Documentary compliance (hours)	60
Time (days)	92	Extent of director liability index (0-10)	1	Border compliance (hours)	11
Cost (% of warehouse value)	4.9	Ease of shareholder suits index (0-10)	3	Cost to import	
Building quality control index (0–15)	6.5	Extent of shareholder rights index (0–10)	4	Documentary compliance (US\$)	115
Cattle and to state the (cont.)	150	Extent of ownership and control index (0–10)	4	Border compliance (US\$)	224
Getting electricity (rank)	156 52.77	Extent of corporate transparency index (0–10)	1	Enforcing contracts (rank)	162
Score for getting electricity (0–100) Procedures (number)	7	Paying taxes (rank)	155	Score for enforcing contracts (0–100)	41.99
Time (days)	105	Score for paying taxes (0–100)	54.22	Time (days)	828
Cost (% of income per capita)	763.4	Payments (number per year)	35	Cost (% of claim value)	31.6
Reliability of supply and transparency of tariffs index (0-8)	2	Time (hours per year)	362	Quality of judicial processes index (0-18)	3.5
		Total tax and contribution rate (% of profit)	24.1		
Registering property (rank)	85	Postfiling index (0–100)	18.57	Resolving insolvency (rank)	168
Score for registering property (0–100)	64.93			Score for resolving insolvency (0–100)	0.00
Procedures (number)	6			Time (years)	no practice
Time (days)	28			Cost (% of estate)	no practice
Cost (% of property value)	3.1 10.5			Recovery rate (cents on the dollar)	0.0
Quality of land administration index (0–30)	10.5			Strength of insolvency framework index (0–16)	0.0
LATVIA	40	OECD high income	70.50	GNI per capita (US\$)	14,740
Ease of doing business rank (1–190)	19	Ease of doing business score (0–100)	79.59	Population	1,940,740
Starting a business (rank)	24	Getting credit (rank)	12	Trading across borders (rank)	26
Score for starting a business (0–100)	94.13	Score for getting credit (0–100)	85.00	Score for trading across borders (0–100)	95.26
Procedures (number)	4	Strength of legal rights index (0–12)	9	Time to export	
Time (days)	5.5	Depth of credit information index (0–8)	8	Documentary compliance (hours)	2
Cost (% of income per capita)	1.6	Credit bureau coverage (% of adults)	44.6	Border compliance (hours)	24
Minimum capital (% of income per capita)	0.0	Credit registry coverage (% of adults)	93.3	Cost to export Documentary compliance (US\$)	35
Dealing with construction permits (rank)	56	Protecting minority investors (rank)	51	Border compliance (US\$)	150
Score for dealing with construction permits (0–100)	73.46	Score for protecting minority investors (0–100)	63.33	Time to import	150
Procedures (number)	14	Extent of disclosure index (0–10)	5	Documentary compliance (hours)	1
Time (days)	192	Extent of director liability index (0-10)	4	Border compliance (hours)	0
Cost (% of warehouse value)	0.5	Ease of shareholder suits index (0-10)	9	Cost to import	
Building quality control index (0–15)	12.0	Extent of shareholder rights index (0–10)	7	Documentary compliance (US\$)	0
Cattle or all attitudes (cont.)	50	Extent of ownership and control index (0–10)	5	Border compliance (US\$)	0
Getting electricity (rank) Score for getting electricity (0–100)	53 82.24	Extent of corporate transparency index (0–10)	8	Enforcing contracts (rank)	20
Procedures (number)	4	Paying taxes (rank)	13	Score for enforcing contracts (0–100)	71.66
Time (days)	107	Score for paying taxes (0–100)	89.74	Time (days)	469
Cost (% of income per capita)	258.9	Payments (number per year)	7	Cost (% of claim value)	23.1
Reliability of supply and transparency of tariffs index (0-8)	7	Time (hours per year)	168.5	Quality of judicial processes index (0-18)	12.5
		Total tax and contribution rate (% of profit)	36.0		
x Registering property (rank)	25	Postfiling index (0–100)	98.11	Resolving insolvency (rank)	54
Score for registering property (0–100)	81.45 4			Score for resolving insolvency (0–100)	59.60
Procedures (number) Time (days)	16.5			Time (years) Cost (% of estate)	1.5 10.0
Cost (% of property value)	2.0			Recovery rate (cents on the dollar)	41.1
Quality of land administration index (0–30)	21.5			Strength of insolvency framework index (0–16)	12.0
LEBANON		Middle East & North Africa		GNI per capita (US\$)	8,310
Ease of doing business rank (1–190)	142	Ease of doing business score (0–100)	54.04	Population	6.082.357
-				· ·	.,,
Starting a business (rank) Score for starting a business (0–100)	146	Getting credit (rank)	124	Trading across borders (rank)	150 57.90
Procedures (number)	78.63 8	Score for getting credit (0–100) Strength of legal rights index (0–12)	40.00 2	Score for trading across borders (0–100) Time to export	57.90
Time (days)		Depth of credit information index (0–12)	6	Documentary compliance (hours)	48
					96
LUST 1% OT INCOME DEL CADITA)	15 40.0			Rorder compliance (hours)	
Cost (% of income per capita) Minimum capital (% of income per capita)	40.0	Credit bureau coverage (% of adults)	0.0	Border compliance (hours) Cost to export	90
Cost (% of income per capita) Minimum capital (% of income per capita)				Border compliance (hours) Cost to export Documentary compliance (US\$)	100
Minimum capital (% of income per capita) Dealing with construction permits (rank)	40.0 38.9	Credit bureau coverage (% of adults) Credit registry coverage (% of adults) Protecting minority investors (rank)	0.0	Cost to export Documentary compliance (US\$) Border compliance (US\$)	
Minimum capital (% of income per capita) Dealing with construction permits (rank) Score for dealing with construction permits (0–100)	40.0 38.9 170 52.69	Credit bureau coverage (% of adults) Credit registry coverage (% of adults) Protecting minority investors (rank) Score for protecting minority investors (0–100)	0.0 23.6 140 41.67	Cost to export Documentary compliance (US\$) Border compliance (US\$) Time to import	100 480
Minimum capital (% of income per capita) Dealing with construction permits (rank) Score for dealing with construction permits (0–100) Procedures (number)	40.0 38.9 170 52.69 22	Credit bureau coverage (% of adults) Credit registry coverage (% of adults) Protecting minority investors (rank) Score for protecting minority investors (0–100) Extent of disclosure index (0–10)	0.0 23.6 140 41.67 9	Cost to export Documentary compliance (US\$) Border compliance (US\$) Time to import Documentary compliance (hours)	100 480 72
Minimum capital (% of income per capita) Dealing with construction permits (rank) Score for dealing with construction permits (0–100) Procedures (number) Time (days)	40.0 38.9 170 52.69 22 277	Credit bureau coverage (% of adults) Credit registry coverage (% of adults) Protecting minority investors (rank) Score for protecting minority investors (0–100) Extent of disclosure index (0–10) Extent of director liability index (0–10)	0.0 23.6 140 41.67 9	Cost to export Documentary compliance (US\$) Border compliance (US\$) Time to import Documentary compliance (hours) Border compliance (hours)	100 480
Minimum capital (% of income per capita) Dealing with construction permits (rank) Score for dealing with construction permits (0–100) Procedures (number) Time (days) Cost (% of warehouse value)	40.0 38.9 170 52.69 22 277 7.1	Credit bureau coverage (% of adults) Credit registry coverage (% of adults) Protecting minority investors (rank) Score for protecting minority investors (0–100) Extent of disclosure index (0–10) Extent of director liability index (0–10) Ease of shareholder suits index (0–10)	0.0 23.6 140 41.67 9 1 5	Cost to export Documentary compliance (US\$) Border compliance (US\$) Time to import Documentary compliance (hours) Border compliance (hours) Cost to import	100 480 72 180
Minimum capital (% of income per capita) Dealing with construction permits (rank) Score for dealing with construction permits (0–100) Procedures (number) Time (days)	40.0 38.9 170 52.69 22 277	Credit bureau coverage (% of adults) Credit registry coverage (% of adults) Protecting minority investors (rank) Score for protecting minority investors (0–100) Extent of disclosure index (0–10) Extent of director liability index (0–10)	0.0 23.6 140 41.67 9	Cost to export Documentary compliance (US\$) Border compliance (US\$) Time to import Documentary compliance (hours) Border compliance (hours)	100 480 72
Minimum capital (% of income per capita) Dealing with construction permits (rank) Score for dealing with construction permits (0–100) Procedures (number) Time (days) Cost (% of warehouse value)	40.0 38.9 170 52.69 22 277 7.1	Credit bureau coverage (% of adults) Credit registry coverage (% of adults) Protecting minority investors (rank) Score for protecting minority investors (0–100) Extent of disclosure index (0–10) Extent of director liability index (0–10) Ease of shareholder suits index (0–10) Extent of shareholder rights index (0–10)	0.0 23.6 140 41.67 9 1 5	Cost to export Documentary compliance (US\$) Border compliance (US\$) Time to import Documentary compliance (hours) Border compliance (hours) Cost to import Documentary compliance (US\$)	100 480 72 180
Minimum capital (% of income per capita) Dealing with construction permits (rank) Score for dealing with construction permits (0–100) Procedures (number) Time (days) Cost (% of warehouse value) Building quality control index (0–15) Getting electricity (rank) Score for getting electricity (0–100)	40.0 38.9 170 52.69 22 277 7.1 13.0	Credit bureau coverage (% of adults) Credit registry coverage (% of adults) Protecting minority investors (rank) Score for protecting minority investors (0–100) Extent of disclosure index (0–10) Extent of director liability index (0–10) Ease of shareholder suits index (0–10) Extent of shareholder rights index (0–10) Extent of ownership and control index (0–10) Extent of corporate transparency index (0–10)	0.0 23.6 140 41.67 9 1 5 4 1 5	Cost to export Documentary compliance (US\$) Border compliance (US\$) Time to import Documentary compliance (hours) Border compliance (hours) Cost to import Documentary compliance (US\$) Border compliance (US\$) Border compliance (US\$)	100 480 72 180
Minimum capital (% of income per capita) Dealing with construction permits (rank) Score for dealing with construction permits (0–100) Procedures (number) Time (days) Cost (% of warehouse value) Building quality control index (0–15) Getting electricity (rank) Score for getting electricity (0–100) Procedures (number)	40.0 38.9 170 52.69 22 277 7.1 13.0 124 62.75 4	Credit bureau coverage (% of adults) Credit registry coverage (% of adults) Protecting minority investors (rank) Score for protecting minority investors (0–100) Extent of disclosure index (0–10) Extent of director liability index (0–10) Extent of shareholder suits index (0–10) Extent of shareholder rights index (0–10) Extent of ownership and control index (0–10) Extent of corporate transparency index (0–10) Paying taxes (rank)	0.0 23.6 140 41.67 9 1 5 4 1 5	Cost to export Documentary compliance (US\$) Border compliance (US\$) Time to import Documentary compliance (hours) Border compliance (hours) Cost to import Documentary compliance (US\$) Border compliance (US\$) Border compliance (US\$) Enforcing contracts (rank) Score for enforcing contracts (0–100)	100 480 72 180 135 790 135 49.85
Minimum capital (% of income per capita) Dealing with construction permits (rank) Score for dealing with construction permits (0–100) Procedures (number) Time (days) Cost (% of warehouse value) Building quality control index (0–15) Getting electricity (rank) Score for getting electricity (0–100) Procedures (number) Time (days)	40.0 38.9 170 52.69 22 277 7.1 13.0 124 62.75 4	Credit bureau coverage (% of adults) Credit registry coverage (% of adults) Protecting minority investors (rank) Score for protecting minority investors (0–100) Extent of disclosure index (0–10) Extent of director liability index (0–10) Extent of shareholder suits index (0–10) Extent of swomership and control index (0–10) Extent of convership and control index (0–10) Extent of corporate transparency index (0–10) Paying taxes (rank) Score for paying taxes (0–100)	0.0 23.6 140 41.67 9 1 5 4 1 5	Cost to export Documentary compliance (US\$) Border compliance (US\$) Time to import Documentary compliance (hours) Border compliance (hours) Cost to import Documentary compliance (US\$) Border compliance (US\$) Border compliance (US\$) Border compliance (US\$) Enforcing contracts (rank) Score for enforcing contracts (0–100) Time (days)	100 480 72 180 135 790 135 49.85
Minimum capital (% of income per capita) Dealing with construction permits (rank) Score for dealing with construction permits (0–100) Procedures (number) Time (days) Cost (% of warehouse value) Building quality control index (0–15) Getting electricity (rank) Score for getting electricity (0–100) Procedures (number) Time (days) Cost (% of income per capita)	40.0 38.9 170 52.69 22 277 7.1 13.0 124 62.75 4 89 119.4	Credit bureau coverage (% of adults) Credit registry coverage (% of adults) Protecting minority investors (rank) Score for protecting minority investors (0–100) Extent of disclosure index (0–10) Extent of director liability index (0–10) Ease of shareholder suits index (0–10) Extent of shareholder rights index (0–10) Extent of ownership and control index (0–10) Extent of corporate transparency index (0–10) Paying taxes (rank) Score for paying taxes (0–100) Payments (number per year)	0.0 23.6 140 41.67 9 1 1 5 4 1 5 1 5 1 5 7.9 1 1 5 2 2 2 2 2 0	Cost to export Documentary compliance (US\$) Border compliance (US\$) Time to import Documentary compliance (hours) Border compliance (hours) Cost to import Documentary compliance (US\$) Border compliance (US\$) Border compliance (US\$) Enforcing contracts (rank) Score for enforcing contracts (0–100) Time (days) Cost (% of claim value)	100 480 72 180 135 790 135 49.85 721 30.8
Minimum capital (% of income per capita) Dealing with construction permits (rank) Score for dealing with construction permits (0–100) Procedures (number) Time (days) Cost (% of warehouse value) Building quality control index (0–15) Getting electricity (rank) Score for getting electricity (0–100) Procedures (number) Time (days)	40.0 38.9 170 52.69 22 277 7.1 13.0 124 62.75 4	Credit bureau coverage (% of adults) Credit registry coverage (% of adults) Protecting minority investors (rank) Score for protecting minority investors (0–100) Extent of disclosure index (0–10) Extent of director liability index (0–10) Extent of shareholder suits index (0–10) Extent of shareholder injths index (0–10) Extent of ownership and control index (0–10) Extent of corporate transparency index (0–10) Paying taxes (rank) Score for paying taxes (0–100) Payments (number per year) Time (hours per year)	0.0 23.6 140 41.67 9 1 5 4 1 5 1 5 1 1 5 20 181	Cost to export Documentary compliance (US\$) Border compliance (US\$) Time to import Documentary compliance (hours) Border compliance (hours) Cost to import Documentary compliance (US\$) Border compliance (US\$) Border compliance (US\$) Border compliance (US\$) Enforcing contracts (rank) Score for enforcing contracts (0–100) Time (days)	100 480 72 180 135 790 135 49.85
Minimum capital (% of income per capita) Dealing with construction permits (rank) Score for dealing with construction permits (0–100) Procedures (number) Time (days) Cost (% of warehouse value) Building quality control index (0–15) Getting electricity (rank) Score for getting electricity (0–100) Procedures (number) Time (days) Cost (% of income per capita) Reliability of supply and transparency of tariffs index (0–8)	40.0 38.9 170 52.69 22 277 7.1 13.0 124 62.75 4 89 119.4 0	Credit bureau coverage (% of adults) Credit registry coverage (% of adults) Protecting minority investors (rank) Score for protecting minority investors (0–100) Extent of disclosure index (0–10) Extent of director liability index (0–10) Extent of shareholder suits index (0–10) Extent of shareholder rights index (0–10) Extent of swareship and control index (0–10) Extent of corporate transparency index (0–10) Paying taxes (rank) Score for paying taxes (0–100) Payments (number per year) Time (hours per year) Total tax and contribution rate (% of profit)	0.0 23.6 140 41.67 9 1 5 4 1 5 1 5 1 1 5 20 181 31.1	Cost to export Documentary compliance (US\$) Border compliance (US\$) Time to import Documentary compliance (hours) Border compliance (hours) Cost to import Documentary compliance (US\$) Border compliance (US\$) Border compliance (US\$) Enforcing contracts (rank) Score for enforcing contracts (0–100) Time (days) Cost (% of claim value) Quality of judicial processes index (0–18)	100 480 72 180 135 790 135 49.85 721 30.8 6.0
Minimum capital (% of income per capita) Dealing with construction permits (rank) Score for dealing with construction permits (0–100) Procedures (number) Time (days) Cost (% of warehouse value) Building quality control index (0–15) Getting electricity (rank) Score for getting electricity (0–100) Procedures (number) Time (days) Cost (% of income per capita) Reliability of supply and transparency of tariffs index (0–8) Registering property (rank)	40.0 38.9 170 52.69 22 277 7.1 13.0 124 62.75 4 89 119.4 0	Credit bureau coverage (% of adults) Credit registry coverage (% of adults) Protecting minority investors (rank) Score for protecting minority investors (0–100) Extent of disclosure index (0–10) Extent of director liability index (0–10) Extent of shareholder suits index (0–10) Extent of shareholder injths index (0–10) Extent of ownership and control index (0–10) Extent of corporate transparency index (0–10) Paying taxes (rank) Score for paying taxes (0–100) Payments (number per year) Time (hours per year)	0.0 23.6 140 41.67 9 1 5 4 1 5 1 5 1 1 5 20 181	Cost to export Documentary compliance (US\$) Border compliance (US\$) Time to import Documentary compliance (hours) Border compliance (hours) Cost to import Documentary compliance (US\$) Border compliance (US\$) Border compliance (US\$) Border compliance (US\$) Border compliance (US\$) Cost (of can forcing contracts (0–100) Time (days) Cost (% of claim value) Quality of judicial processes index (0–18) Resolving insolvency (rank)	100 480 72 180 135 790 135 49.85 721 30.8 6.0
Minimum capital (% of income per capita) Dealing with construction permits (rank) Score for dealing with construction permits (0–100) Procedures (number) Time (days) Cost (% of warehouse value) Building quality control index (0–15) Getting electricity (rank) Score for getting electricity (0–100) Procedures (number) Time (days) Cost (% of income per capita) Reliability of supply and transparency of tariffs index (0–8)	40.0 38.9 170 52.69 22 277 7.1 13.0 124 62.75 4 89 119.4 0	Credit bureau coverage (% of adults) Credit registry coverage (% of adults) Protecting minority investors (rank) Score for protecting minority investors (0–100) Extent of disclosure index (0–10) Extent of director liability index (0–10) Extent of shareholder suits index (0–10) Extent of shareholder rights index (0–10) Extent of swareship and control index (0–10) Extent of corporate transparency index (0–10) Paying taxes (rank) Score for paying taxes (0–100) Payments (number per year) Time (hours per year) Total tax and contribution rate (% of profit)	0.0 23.6 140 41.67 9 1 5 4 1 5 1 5 1 1 5 20 181 31.1	Cost to export Documentary compliance (US\$) Border compliance (US\$) Time to import Documentary compliance (hours) Border compliance (hours) Cost to import Documentary compliance (US\$) Border compliance (US\$) Border compliance (US\$) Enforcing contracts (rank) Score for enforcing contracts (0–100) Time (days) Cost (% of claim value) Quality of judicial processes index (0–18)	100 480 72 180 135 790 135 49.85 721 30.8 6.0
Minimum capital (% of income per capita) Dealing with construction permits (rank) Score for dealing with construction permits (0–100) Procedures (number) Time (days) Cost (% of warehouse value) Building quality control index (0–15) Getting electricity (rank) Score for getting electricity (0–100) Procedures (number) Time (days) Cost (% of income per capita) Reliability of supply and transparency of tariffs index (0–8) Registering property (rank) Score for registering property (0–100) Procedures (number) Time (days)	40.0 38.9 170 52.69 22 277 7.1 13.0 124 62.75 4 89 119.4 0	Credit bureau coverage (% of adults) Credit registry coverage (% of adults) Protecting minority investors (rank) Score for protecting minority investors (0–100) Extent of disclosure index (0–10) Extent of director liability index (0–10) Extent of shareholder suits index (0–10) Extent of shareholder rights index (0–10) Extent of swareship and control index (0–10) Extent of corporate transparency index (0–10) Paying taxes (rank) Score for paying taxes (0–100) Payments (number per year) Time (hours per year) Total tax and contribution rate (% of profit)	0.0 23.6 140 41.67 9 1 5 4 1 5 1 5 1 1 5 20 181 31.1	Cost to export Documentary compliance (US\$) Border compliance (US\$) Time to import Documentary compliance (hours) Border compliance (hours) Cost to import Documentary compliance (US\$) Border compliance (US\$) Border compliance (US\$) Border compliance (US\$) Border compliance (US\$) Cost (of claim contracts (rank) Score for enforcing contracts (0–100) Time (days) Cost (% of claim value) Quality of judicial processes index (0–18) Resolving insolvency (rank) Score for resolving insolvency (0–100) Time (years) Cost (% of estate)	100 480 72 180 135 790 135 49.85 721 30.8 6.0 151 29.55 3.0
Minimum capital (% of income per capita) Dealing with construction permits (rank) Score for dealing with construction permits (0–100) Procedures (number) Time (days) Cost (% of warehouse value) Building quality control index (0–15) Getting electricity (rank) Score for getting electricity (0–100) Procedures (number) Time (days) Cost (% of income per capita) Reliability of supply and transparency of tariffs index (0–8) Registering property (rank) Score for registering property (0–100) Procedures (number)	40.0 38.9 170 52.69 22 277 7.1 13.0 124 62.75 4 89 119.4 0	Credit bureau coverage (% of adults) Credit registry coverage (% of adults) Protecting minority investors (rank) Score for protecting minority investors (0–100) Extent of disclosure index (0–10) Extent of director liability index (0–10) Extent of shareholder suits index (0–10) Extent of shareholder rights index (0–10) Extent of swareship and control index (0–10) Extent of corporate transparency index (0–10) Paying taxes (rank) Score for paying taxes (0–100) Payments (number per year) Time (hours per year) Total tax and contribution rate (% of profit)	0.0 23.6 140 41.67 9 1 5 4 1 5 1 5 1 1 5 20 181 31.1	Cost to export Documentary compliance (US\$) Border compliance (US\$) Time to import Documentary compliance (hours) Border compliance (hours) Cost to import Documentary compliance (US\$) Border compliance (US\$) Border compliance (US\$) Border compliance (US\$) Enforcing contracts (rank) Score for enforcing contracts (0–100) Time (days) Cost (% of claim value) Quality of judicial processes index (0–18) Resolving insolvency (rank) Score for resolving insolvency (0–100) Time (years)	100 480 72 180 135 790 135 49.85 721 30.8 6.0 151 29.55 3.0

Ease of doing business rank (1–190) Starting a business (rank) Score for starting a business (0–100) Procedures (number) Time (days) Cost (% of income per capita) Minimum capital (% of income per capita) Dealing with construction permits (rank) Score for dealing with construction permits (0–100) Procedures (number) Time (days) Cost (% of warehouse value)	106 119 83.13 7 29 7.1 0.0	Ease of doing business score (0–100) Getting credit (rank) Score for getting credit (0–100) Strength of legal rights index (0–12) Depth of credit information index (0–8) Credit bureau coverage (% of adults) Credit registry coverage (% of adults)	85 55.00 5 6 11.3 0.0	Score for trading across borders (0–100) Time to export Documentary compliance (hours) Border compliance (hours)	2,233,339 38 91.86
Score for starting a business (0–100) Procedures (number) Time (days) Cost (% of income per capita) Minimum capital (% of income per capita) Dealing with construction permits (rank) Score for dealing with construction permits (0–100) Procedures (number) Time (days)	83.13 7 29 7.1 0.0	Score for getting credit (0–100) Strength of legal rights index (0–12) Depth of credit information index (0–8) Credit bureau coverage (% of adults) Credit registry coverage (% of adults)	55.00 5 6 11.3	Score for trading across borders (0–100) Time to export Documentary compliance (hours) Border compliance (hours)	91.86
Procedures (number) Time (days) Cost (% of income per capita) Minimum capital (% of income per capita) Dealing with construction permits (rank) Score for dealing with construction permits (0–100) Procedures (number) Time (days)	7 29 7.1 0.0	Strength of legal rights index (0–12) Depth of credit information index (0–8) Credit bureau coverage (% of adults) Credit registry coverage (% of adults)	5 6 11.3	Time to export Documentary compliance (hours) Border compliance (hours)	
Time (days) Cost (% of income per capita) Minimum capital (% of income per capita) Dealing with construction permits (rank) Score for dealing with construction permits (0–100) Procedures (number) Time (days)	29 7.1 0.0	Depth of credit information index (0–8) Credit bureau coverage (% of adults) Credit registry coverage (% of adults)	6 11.3	Documentary compliance (hours) Border compliance (hours)	1
Cost (% of income per capita) Minimum capital (% of income per capita) Dealing with construction permits (rank) Score for dealing with construction permits (0–100) Procedures (number) Time (days)	7.1 0.0 171	Credit bureau coverage (% of adults) Credit registry coverage (% of adults)	11.3	Border compliance (hours)	1
Minimum capital (% of income per capita) Dealing with construction permits (rank) Score for dealing with construction permits (0–100) Procedures (number) Time (days)	0.0 171	Credit registry coverage (% of adults)			4
Dealing with construction permits (rank) Score for dealing with construction permits (0–100) Procedures (number) Time (days)	171			Cost to export	4
Score for dealing with construction permits (0–100) Procedures (number) Time (days)				Documentary compliance (US\$)	90
Procedures (number) Time (days)	52.26	Protecting minority investors (rank)	110	Border compliance (US\$)	150
Time (days)		Score for protecting minority investors (0–100)	50.00	Time to import	
	10	Extent of disclosure index (0–10)	3	Documentary compliance (hours)	1 5
	183 11.7	Extent of director liability index (0–10) Ease of shareholder suits index (0–10)	4 9	Border compliance (hours) Cost to import	5
Building quality control index (0–15)	5.0	Extent of shareholder rights index (0–10)	6	Documentary compliance (US\$)	90
		Extent of ownership and control index (0–10)	3	Border compliance (US\$)	150
Getting electricity (rank)	157	Extent of corporate transparency index (0-10)	5		
Score for getting electricity (0–100)	52.38			Enforcing contracts (rank)	95
Procedures (number)	5	Paying taxes (rank)	108	Score for enforcing contracts (0–100)	57.18
Time (days)	114 1,247.1	Score for paying taxes (0–100) Payments (number per year)	68.91 32	Time (days) Cost (% of claim value)	615 31.3
Cost (% of income per capita) Reliability of supply and transparency of tariffs index (0–8)	0	Time (hours per year)	327	Quality of judicial processes index (0–18)	8.5
reliability of supply and transparency of tarilis index (0-0)	U	Total tax and contribution rate (% of profit)	13.6	Quality of Judicial processes index (o 10)	0.5
Registering property (rank)	108	Postfiling index (0–100)	66.94	Resolving insolvency (rank)	126
Score for registering property (0–100)	58.25	3 (Score for resolving insolvency (0–100)	36.91
Procedures (number)	4			Time (years)	2.6
Time (days)	43			Cost (% of estate)	20.0
Cost (% of property value)	8.0			Recovery rate (cents on the dollar)	27.9
Quality of land administration index (0–30)	9.5			Strength of insolvency framework index (0–16)	7.0
LIBERIA		Sub-Saharan Africa		GNI per capita (US\$)	380
Ease of doing business rank (1–190)	174	Ease of doing business score (0–100)	43.51	Population	4,731,906
Starting a business (rank)	80	Getting credit (rank)	112	Trading across borders (rank)	179
Starting a business (rank) Score for starting a business (0–100)	88.14	Score for getting credit (0–100)	45.00	Score for trading across borders (0–100)	27.77
Procedures (number)	5	Strength of legal rights index (0–12)	9	Time to export	21.11
Time (days)	18	Depth of credit information index (0–8)	0	Documentary compliance (hours)	144
Cost (% of income per capita)	12.6	Credit bureau coverage (% of adults)	0.0	Border compliance (hours)	193
Minimum capital (% of income per capita)	0.0	Credit registry coverage (% of adults)	1.8	Cost to export	
				Documentary compliance (US\$)	155
Dealing with construction permits (rank)	185	Protecting minority investors (rank)	180	Border compliance (US\$)	1,113
Score for dealing with construction permits (0–100)	28.94	Score for protecting minority investors (0–100)	26.67	Time to import	
Procedures (number)	25	Extent of disclosure index (0–10)	4	Documentary compliance (hours)	144
Time (days) Cost (% of warehouse value)	87 38.1	Extent of director liability index (0–10) Ease of shareholder suits index (0–10)	1 6	Border compliance (hours) Cost to import	217
Building quality control index (0–15)	2.0	Extent of shareholder rights index (0–10)	3	Documentary compliance (US\$)	230
building quality control index (6 15)	2.0	Extent of ownership and control index (0–10)	1	Border compliance (US\$)	1,013
Getting electricity (rank)	172	Extent of corporate transparency index (0—10)	1	border compilance (654)	1,013
Score for getting electricity (0–100)	35.06			Enforcing contracts (rank)	175
Procedures (number)	4	Paying taxes (rank)	67	Score for enforcing contracts (0–100)	35.23
Time (days)	482	Score for paying taxes (0–100)	76.70	Time (days)	1,300
Cost (% of income per capita)	3,491.7	Payments (number per year)	33	Cost (% of claim value)	35.0
Reliability of supply and transparency of tariffs index (0–8)	0	Time (hours per year) Total tax and contribution rate (% of profit)	139.5 45.5	Quality of judicial processes index (0–18)	7.5
Registering property (rank)	182	Postfiling index (0–100)	98.62	Resolving insolvency (rank)	111
Score for registering property (0–100)	31.09	resuming mack (or ree)	30.02	Score for resolving insolvency (0–100)	40.50
Procedures (number)	10			Time (years)	3.0
Time (days)	44			Cost (% of estate)	30.0
Cost (% of property value)	13.8			Recovery rate (cents on the dollar)	17.2
Quality of land administration index (0–30)	3.5			Strength of insolvency framework index (0–16)	10.0
LIBYA		Middle East & North Africa		GNI per capita (US\$)	6,540
Ease of doing business rank (1–190)	186	Ease of doing business score (0–100)	33.44	Population	6,374,616
Starting a business (rank)	160	Getting credit (rank)	186	Trading across borders (rank)	128
Score for starting a business (0–100)	73.56	Score for getting credit (0–100)	0.00	Score for trading across borders (0–100)	64.66
Procedures (number)	10	Strength of legal rights index (0-12)	0	Time to export	
Time (days)	35	Depth of credit information index (0–8)	0	Documentary compliance (hours)	72
Cost (% of income per capita)	23.0	Credit bureau coverage (% of adults)	0.0	Border compliance (hours)	72
Minimum capital (% of income per capita)	26.6	Credit registry coverage (% of adults)	0.6	Cost to export	
Dealing with construction permits (rank)	186	Protecting minority investors (rank)	185	Border compliance (US\$)	50 575
Score for dealing with construction permits (Ialik)	0.00	Score for protecting minority investors (10–100)	25.00	Time to import	3/3
	no practice	Extent of disclosure index (0–10)	25.00	Documentary compliance (hours)	96
	no practice	Extent of director liability index (0–10)	1	Border compliance (hours)	79
Cost (% of warehouse value)	no practice	Ease of shareholder suits index (0-10)	4	Cost to import	
	no practice	Extent of shareholder rights index (0–10)	4	Documentary compliance (US\$)	60
Building quality control index (0–15)	120	Extent of ownership and control index (0–10)	1	Border compliance (US\$)	637
	136	Extent of corporate transparency index (0–10)	1	Enforcing contracts (rank)	141
Getting electricity (rank)				Score for enforcing contracts (0–100)	48.41
Getting electricity (rank) Score for getting electricity (0–100)	59.13	Paving taxes (rank)	179		
Getting electricity (rank) Score for getting electricity (0–100) Procedures (number)	59.13 4	Paying taxes (rank) Score for paying taxes (0–100)	128 63.61		h90
Getting electricity (rank) Score for getting electricity (0–100)	59.13	Paying taxes (rank) Score for paying taxes (0–100) Payments (number per year)	128 63.61 19	Time (days) Cost (% of claim value)	690 27.0
Getting electricity (rank) Score for getting electricity (0–100) Procedures (number) Time (days)	59.13 4 118	Score for paying taxes (0–100)	63.61	Time (days)	
Getting electricity (rank) Score for getting electricity (0–100) Procedures (number) Time (days) Cost (% of income per capita) Reliability of supply and transparency of tariffs index (0–8)	59.13 4 118 270.8 0	Score for paying taxes (0–100) Payments (number per year) Time (hours per year) Total tax and contribution rate (% of profit)	63.61 19 889 32.6	Time (days) Cost (% of claim value) Quality of judicial processes index (0–18)	27.0 4.0
Getting electricity (rank) Score for getting electricity (0–100) Procedures (number) Time (days) Cost (% of income per capita) Reliability of supply and transparency of tariffs index (0–8) Registering property (rank)	59.13 4 118 270.8 0	Score for paying taxes (0–100) Payments (number per year) Time (hours per year)	63.61 19 889	Time (days) Cost (% of claim value) Quality of judicial processes index (0–18) Resolving insolvency (rank)	27.0 4.0 168
Getting electricity (rank) Score for getting electricity (0–100) Procedures (number) Time (days) Cost (% of income per capita) Reliability of supply and transparency of tariffs index (0–8) Registering property (rank) Score for registering property (0–100)	59.13 4 118 270.8 0	Score for paying taxes (0–100) Payments (number per year) Time (hours per year) Total tax and contribution rate (% of profit)	63.61 19 889 32.6	Time (days) Cost (% of claim value) Quality of judicial processes index (0–18) Resolving insolvency (rank) Score for resolving insolvency (0–100)	27.0 4.0 168 0.00
Getting electricity (rank) Score for getting electricity (0–100) Procedures (number) Time (days) Cost (% of income per capita) Reliability of supply and transparency of tariffs index (0–8) Registering property (rank) Score for registering property (0–100) Procedures (number)	59.13 4 118 270.8 0 187 0.00 no practice	Score for paying taxes (0–100) Payments (number per year) Time (hours per year) Total tax and contribution rate (% of profit)	63.61 19 889 32.6	Time (days) Cost (% of claim value) Quality of judicial processes index (0–18) Resolving insolvency (rank) Score for resolving insolvency (0–100) Time (years)	27.0 4.0 168 0.00 no practice
Getting electricity (rank) Score for getting electricity (0–100) Procedures (number) Time (days) Cost (% of income per capita) Reliability of supply and transparency of tariffs index (0–8) Registering property (rank) Score for registering property (0–100) Procedures (number) Time (days)	59.13 4 118 270.8 0	Score for paying taxes (0–100) Payments (number per year) Time (hours per year) Total tax and contribution rate (% of profit)	63.61 19 889 32.6	Time (days) Cost (% of claim value) Quality of judicial processes index (0–18) Resolving insolvency (rank) Score for resolving insolvency (0–100)	27.0 4.0 168 0.00

Note: Most indicator sets refer to a case scenario in the largest business city of an economy, though for 11 economies the data are a population-weighted average for the two largest business cities. For some indicators a result of "no practice" may be recorded for an economy; see the data notes for more details. In starting a business, procedures (number), time (days) and cost (% of income per capita) are calculated as the average of both men and women. For the postfiling index, a result of "not applicable" may be recorded for an economy.

✗ Change making it more difficult to do business

LITHUANIA		OECD high income	form making it ea	sier to do business X Change making it more diffi GNI per capita (US\$)	cult to do business
Ease of doing business rank (1–190)	14	Ease of doing business score (0–100)	80.83	Population	2,827,721
Starting a business (rank)	31	Getting credit (rank)	44	✓ Trading across borders (rank)	19
Score for starting a business (0–100)	93.18	Score for getting credit (0–100)	70.00	Score for trading across borders (0–100)	97.83
Procedures (number) Time (days)	4 5.5	Strength of legal rights index (0–12) Depth of credit information index (0–8)	6 8	Time to export Documentary compliance (hours)	3
Cost (% of income per capita)	0.5	Credit bureau coverage (% of adults)	96.8	Border compliance (hours)	7
Minimum capital (% of income per capita)	17.5	Credit registry coverage (% of adults)	51.6	Cost to export	20
Dealing with construction permits (rank)	7	✓ Protecting minority investors (rank)	38	Documentary compliance (US\$) Border compliance (US\$)	28 58
Score for dealing with construction permits (0–100)	84.86	Score for protecting minority investors (0–100)	66.67	Time to import	
Procedures (number) Time (days)	13 74	Extent of disclosure index (0–10) Extent of director liability index (0–10)	7 4	Documentary compliance (hours) Border compliance (hours)	1 0
Cost (% of warehouse value)	0.3	Ease of shareholder suits index (0–10)	7	Cost to import	0
Building quality control index (0-15)	13.0	Extent of shareholder rights index (0-10)	6	Documentary compliance (US\$)	0
Getting electricity (rank)	26	Extent of ownership and control index (0-10) Extent of corporate transparency index (0-10)	6 10	Border compliance (US\$)	0
Score for getting electricity (0–100)	88.43	Extent of corporate transparency index (0–10)	10	Enforcing contracts (rank)	7
Procedures (number)	4	✓ Paying taxes (rank)	18	Score for enforcing contracts (0–100)	78.80
Time (days)	85	Score for paying taxes (0–100) Payments (number per year)	88.66 10	Time (days) Cost (% of claim value)	370 23.6
Cost (% of income per capita) Reliability of supply and transparency of tariffs index (0–8)	38.0 8	Time (hours per year)	99	Quality of judicial processes index (0–18)	15.0
		Total tax and contribution rate (% of profit)	42.6		
Registering property (rank)	3	Postfiling index (0–100)	97.52	Resolving insolvency (rank)	85
Score for registering property (0–100)	92.96			Score for resolving insolvency (0–100)	46.87
Procedures (number) Time (days)	3 3.5			Time (years) Cost (% of estate)	2.3 15.0
Cost (% of property value)	0.8			Recovery rate (cents on the dollar)	40.6
Quality of land administration index (0–30)	28.5			Strength of insolvency framework index (0–16)	8.0
LUXEMBOURG		OECD high income		GNI per capita (US\$)	70,260
Ease of doing business rank (1–190)	66	Ease of doing business score (0–100)	69.01	Population	599,449
Starting a business (rank)	73	Getting credit (rank)	175	Trading across borders (rank)	1
Score for starting a business (0–100)	88.73 5	Score for getting credit (0–100) Strength of legal rights index (0–12)	15.00	Score for trading across borders (0–100) Time to export	100.00
Procedures (number) Time (days)	16.5	Depth of credit information index (0–8)	3	Documentary compliance (hours)	1
Cost (% of income per capita)	1.7	Credit bureau coverage (% of adults)	0.0	Border compliance (hours)	0
Minimum capital (% of income per capita)	18.5	Credit registry coverage (% of adults)	0.0	Cost to export	_
Dealing with construction permits (rank)	12	Protecting minority investors (rank)	122	Documentary compliance (US\$) Border compliance (US\$)	0
Score for dealing with construction permits (0–100)	83.71	Score for protecting minority investors (0–100)	48.33	Time to import	U
Procedures (number)	11	Extent of disclosure index (0-10)	6	Documentary compliance (hours)	1
Time (days) Cost (% of warehouse value)	157 0.7	Extent of director liability index (0–10)	5	Border compliance (hours)	0
Building quality control index (0–15)	15.0	Ease of shareholder suits index (0–10) Extent of shareholder rights index (0–10)	4 5	Cost to import Documentary compliance (US\$)	0
building quality control mack (o 13)	15.0	Extent of ownership and control index (0–10)	2	Border compliance (US\$)	0
Getting electricity (rank)	41	Extent of corporate transparency index (0–10)	7	- ()	45
Score for getting electricity (0–100) Procedures (number)	84.30 5	Paying taxes (rank)	22	Enforcing contracts (rank) Score for enforcing contracts (0–100)	73.32
Time (days)	56	Score for paying taxes (0–100)	87.37	Time (days)	321
Cost (% of income per capita)	35.3	Payments (number per year)	23	Cost (% of claim value)	9.7
Reliability of supply and transparency of tariffs index (0–8)	7	Time (hours per year) Total tax and contribution rate (% of profit)	55 20.5	Quality of judicial processes index (0–18)	8.5
Registering property (rank)	92	Postfiling index (0–100)	83.75	Resolving insolvency (rank)	90
Score for registering property (0–100)	63.85			Score for resolving insolvency (0–100)	45.46
Procedures (number)	7			Time (years)	2.0
Time (days) Cost (% of property value)	26.5 10.1			Cost (% of estate) Recovery rate (cents on the dollar)	14.5 43.8
Quality of land administration index (0–30)	25.5			Strength of insolvency framework index (0–16)	7.0
MACEDONIA, FYR		Europe & Central Asia		GNI per capita (US\$)	4,880
Ease of doing business rank (1–190)	10	Ease of doing business score (0-100)	81.55	Population	2,083,160
Starting a business (rank)	47	Getting credit (rank)	12	Trading across borders (rank)	29
Score for starting a business (0–100)	92.08	Score for getting credit (0–100)	85.00	Score for trading across borders (0–100)	93.87
Procedures (number) Time (days)	4 14	Strength of legal rights index (0–12) Depth of credit information index (0–8)	10 7	Time to export Documentary compliance (hours)	2
Cost (% of income per capita)	0.9	Credit bureau coverage (% of adults)	100.0	Border compliance (hours)	9
Minimum capital (% of income per capita)	0.0	Credit registry coverage (% of adults)	40.7	Cost to export	
DII	12	Production of the form of the land	7	Documentary compliance (US\$)	45
Dealing with construction permits (rank) Score for dealing with construction permits (0–100)	13 83.38	Protecting minority investors (rank) Score for protecting minority investors (0–100)	80.00	Border compliance (US\$) Time to import	103
Procedures (number)	9	Extent of disclosure index (0–10)	10	Documentary compliance (hours)	3
Time (days)	91	Extent of director liability index (0-10)	9	Border compliance (hours)	8
Cost (% of warehouse value)	3.7 13.0	Ease of shareholder suits index (0–10) Extent of shareholder rights index (0–10)	5	Cost to import	EO
Building quality control index (0–15)	15.0	Extent of snareholder rights index (U=10) Extent of ownership and control index (0=10)	8 7	Documentary compliance (US\$) Border compliance (US\$)	50 150
Getting electricity (rank)	57	Extent of corporate transparency index (0–10)	9		
Score for getting electricity (0–100)	81.43	Paying taxes (rank)	21	Enforcing contracts (rank)	37 67.70
Procedures (number)	3 97	Paying taxes (rank) Score for paying taxes (0–100)	31 84.72	Score for enforcing contracts (0–100) Time (days)	67.79 634
	196.1	Payments (number per year)	7	Cost (% of claim value)	28.8
Time (days) Cost (% of income per capita)			119	Quality of judicial processes index (0-18)	14.0
	5	Time (hours per year)		quanty or judicial processes mack (o 10)	14.0
Cost (% of income per capita) Reliability of supply and transparency of tariffs index (0–8)	5	Total tax and contribution rate (% of profit)	13.0		
Cost (% of income per capita)				Resolving insolvency (rank) Score for resolving insolvency (0–100)	30 72.69
Cost (% of income per capita) Reliability of supply and transparency of tariffs index (0–8) Registering property (rank) Score for registering property (0–100) Procedures (number)	46 74.50 7	Total tax and contribution rate (% of profit)	13.0	Resolving insolvency (rank) Score for resolving insolvency (0–100) Time (years)	30 72.69 1.5
Cost (% of income per capita) Reliability of supply and transparency of tariffs index (0–8) Registering property (rank) Score for registering property (0–100) Procedures (number) Time (days)	46 74.50 7 30	Total tax and contribution rate (% of profit)	13.0	Resolving insolvency (rank) Score for resolving insolvency (0–100) Time (years) Cost (% of estate)	30 72.69 1.5 10.0
Cost (% of income per capita) Reliability of supply and transparency of tariffs index (0–8) Registering property (rank) Score for registering property (0–100) Procedures (number)	46 74.50 7	Total tax and contribution rate (% of profit)	13.0	Resolving insolvency (rank) Score for resolving insolvency (0–100) Time (years)	30 72.69 1.5

	MADAGASCAR		Sub-Saharan Africa	form making it ea	sier to do business X Change making it more diff GNI per capita (US\$)	400
	Ease of doing business rank (1–190)	161	Ease of doing business score (0–100)	48.89	Population	25,570,895
	Starting a business (rank)	81	✓ Getting credit (rank)	124	Trading across borders (rank)	138
	Score for starting a business (0–100)	88.10	Score for getting credit (0–100)	40.00	Score for trading across borders (0–100)	60.95
	Procedures (number) Time (days)	5 8	Strength of legal rights index (0–12) Depth of credit information index (0–8)	2 6	Time to export Documentary compliance (hours)	49
	Cost (% of income per capita)	33.0	Credit bureau coverage (% of adults)	0.0	Border compliance (hours)	70
	Minimum capital (% of income per capita)	0.0	Credit registry coverage (% of adults)	6.3	Cost to export	117
J	Dealing with construction permits (rank)	183	Protecting minority investors (rank)	99	Documentary compliance (US\$) Border compliance (US\$)	117 868
ľ	Score for dealing with construction permits (0–100)	37.54	Score for protecting minority investors (0–100)	51.67	Time to import	
	Procedures (number) Time (days)	16 185	Extent of disclosure index (0–10) Extent of director liability index (0–10)	7 6	Documentary compliance (hours) Border compliance (hours)	58 99
	Cost (% of warehouse value)	36.3	Ease of shareholder suits index (0–10)	5	Cost to import	33
	Building quality control index (0-15)	6.0	Extent of shareholder rights index (0-10)	4	Documentary compliance (US\$)	150
	Getting electricity (rank)	185	Extent of ownership and control index (0–10) Extent of corporate transparency index (0–10)	5 4	Border compliance (US\$)	595
	Score for getting electricity (0–100)	22.48	Extent of corporate transparency index (o 10)	7	✓ Enforcing contracts (rank)	150
	Procedures (number)	6	Paying taxes (rank)	132	Score for enforcing contracts (0–100)	46.55
	Time (days) Cost (% of income per capita)	450 4,866.9	Score for paying taxes (0–100) Payments (number per year)	62.62 23	Time (days) Cost (% of claim value)	871 33.6
	Reliability of supply and transparency of tariffs index (0–8)	0	Time (hours per year)	183	Quality of judicial processes index (0–18)	7.0
	2	463	Total tax and contribution rate (% of profit)	38.3	5 1:	425
	Registering property (rank) Score for registering property (0–100)	162 44.72	Postfiling index (0–100)	21.84	Resolving insolvency (rank) Score for resolving insolvency (0–100)	136 34.24
	Procedures (number)	6			Time (years)	34.24
	Time (days)	100			Cost (% of estate)	8.5
	Cost (% of property value)	9.1			Recovery rate (cents on the dollar)	11.4
	Quality of land administration index (0–30)	8.5			Strength of insolvency framework index (0–16)	9.0
	MALAWI Ease of doing business rank (1–190)	111	Sub-Saharan Africa Ease of doing business score (0–100)	59.59	GNI per capita (US\$) Population	320 18,622,104
		153		8	Trading across borders (rank)	
	Starting a business (rank) Score for starting a business (0–100)	77.18	Getting credit (rank) Score for getting credit (0–100)	90.00	Score for trading across borders (0–100)	126 65.29
	Procedures (number)	7	Strength of legal rights index (0–12)	11	Time to export	20.22
	Time (days)	37	Depth of credit information index (0–8)	7	Documentary compliance (hours)	75
	Cost (% of income per capita) Minimum capital (% of income per capita)	38.6 0.0	Credit bureau coverage (% of adults) Credit registry coverage (% of adults)	30.0 0.0	Border compliance (hours) Cost to export	78
	William capital (70 of meone per capita)	0.0	credit registry coverage (70 or addits)	0.0	Documentary compliance (US\$)	342
	Dealing with construction permits (rank)	136	Protecting minority investors (rank)	110	Border compliance (US\$)	243
	Score for dealing with construction permits (0–100) Procedures (number)	61.17 13	Score for protecting minority investors (0–100) Extent of disclosure index (0–10)	50.00 4	Time to import Documentary compliance (hours)	55
	Time (days)	153	Extent of disclosure findex (0–10)	7	Border compliance (hours)	55
	Cost (% of warehouse value)	10.0	Ease of shareholder suits index (0–10)	7	Cost to import	
	Building quality control index (0–15)	9.5	Extent of shareholder rights index (0–10) Extent of ownership and control index (0–10)	6 2	Documentary compliance (US\$) Border compliance (US\$)	162 143
	Getting electricity (rank)	169	Extent of corporate transparency index (0–10)	4	Border compliance (03\$)	145
	Score for getting electricity (0–100)	44.40			Enforcing contracts (rank)	145
	Procedures (number) Time (days)	6 127	Paying taxes (rank) Score for paying taxes (0–100)	134 62.05	Score for enforcing contracts (0–100) Time (days)	47.40 522
	Cost (% of income per capita)	2,026.3	Payments (number per year)	35	Cost (% of claim value)	69.1
	Reliability of supply and transparency of tariffs index (0–8)	0	Time (hours per year)	177.3	Quality of judicial processes index (0–18)	9.5
.,	Registering property (rank)	83	Total tax and contribution rate (% of profit) Postfiling index (0–100)	34.5 33.18	Resolving insolvency (rank)	141
V	Score for registering property (0–100)	65.12	rostning mack to rooy	33.10	Score for resolving insolvency (0–100)	33.28
	Procedures (number)	6			Time (years)	2.6
	Time (days) Cost (% of property value)	47 1.6			Cost (% of estate) Recovery rate (cents on the dollar)	25.0 12.5
	Quality of land administration index (0–30)	10.5			Strength of insolvency framework index (0–16)	8.5
	MALAYSIA		East Asia & Pacific		GNI per capita (US\$)	9,650
	Ease of doing business rank (1–190)	15	Ease of doing business score (0–100)	80.60	Population	31,624,264
V	Starting a business (rank)	122	Getting credit (rank)	32	✓ Trading across borders (rank)	48
	Score for starting a business (0–100)	82.78	Score for getting credit (0–100)	75.00	Score for trading across borders (0–100)	88.47
	Procedures (number) Time (days)	9.5 13.5	Strength of legal rights index (0–12) Depth of credit information index (0–8)	7 8	Time to export Documentary compliance (hours)	10
	Cost (% of income per capita)	11.6	Credit bureau coverage (% of adults)	86.6	Border compliance (hours)	28
	Minimum capital (% of income per capita)	0.0	Credit registry coverage (% of adults)	63.3	Cost to export	
	Dealing with construction permits (rank)	3	Protecting minority investors (rank)	2	Documentary compliance (US\$) Border compliance (US\$)	35 213
V	Score for dealing with construction permits (0–100)	86.96	Score for protecting minority investors (0–100)	81.67	Time to import	213
	Procedures (number)	11	Extent of disclosure index (0-10)	10	Documentary compliance (hours)	7
	Time (days) Cost (% of warehouse value)	54 1.4	Extent of director liability index (0–10) Ease of shareholder suits index (0–10)	9	Border compliance (hours) Cost to import	36
	Building quality control index (0–15)	13.0	Extent of shareholder rights index (0–10)	8	Documentary compliance (US\$)	60
			Extent of ownership and control index (0-10)	6	Border compliance (US\$)	213
~	Getting electricity (rank) Score for getting electricity (0–100)	99.27	Extent of corporate transparency index (0–10)	8	Enforcing contracts (rank)	33
	Procedures (number)	39.27	Paying taxes (rank)	72	Score for enforcing contracts (0–100)	68.23
	Time (days)	24	Score for paying taxes (0–100)	76.06	Time (days)	425
	Cost (% of income per capita) Reliability of supply and transparency of tariffs index (0–8)	26.0 8	Payments (number per year) Time (hours per year)	8 188	Cost (% of claim value) Quality of judicial processes index (0–18)	37.9 13.0
	remaining of supply and transparency of tarilis index (0–8)	ŏ	Total tax and contribution rate (% of profit)	39.2	Quality of Judicial processes fluex (0–18)	13.0
V	Registering property (rank)	29	Postfiling index (0–100)	52.65	Resolving insolvency (rank)	41
	Score for registering property (0–100)	80.38			Score for resolving insolvency (0–100)	67.17
	Procedures (number) Time (days)	6 11.5			Time (years) Cost (% of estate)	1.0 10.0
	Cost (% of property value)	3.5			Recovery rate (cents on the dollar)	81.3
	Quality of land administration index (0–30)	27.5			Strength of insolvency framework index (0–16)	7.5

✗ Change making it more difficult to do business

MALDIVES		South Asia	, , , , , , , , , , , , , , , , , , ,	GNI per capita (US\$)	9,570
Ease of doing business rank (1–190)	139	Ease of doing business score (0–100)	54.43	Population	436,330
Starting a business (rank)	71	Getting credit (rank)	134	Trading across borders (rank)	155
Score for starting a business (0–100)	89.17	Score for getting credit (0–100)	35.00	Score for trading across borders (0–100)	55.87
Procedures (number)	6	Strength of legal rights index (0–12)	2	Time to export	
Time (days)	12	Depth of credit information index (0–8)	5	Documentary compliance (hours)	48
Cost (% of income per capita) Minimum capital (% of income per capita)	4.0	Credit bureau coverage (% of adults)	0.0	Border compliance (hours)	42
Minimum Capital (% of income per Capita)	1.3	Credit registry coverage (% of adults)	23.6	Cost to export Documentary compliance (US\$)	300
Dealing with construction permits (rank)	62	Protecting minority investors (rank)	132	Border compliance (US\$)	596
Score for dealing with construction permits (0–100)	73.00	Score for protecting minority investors (0–100)	43.33	Time to import	
Procedures (number)	10	Extent of disclosure index (0-10)	0	Documentary compliance (hours)	61
Time (days)	140	Extent of director liability index (0–10)	8	Border compliance (hours)	100
Cost (% of warehouse value)	0.4	Ease of shareholder suits index (0–10)	8	Cost to import	100
Building quality control index (0–15)	7.0	Extent of shareholder rights index (0–10) Extent of ownership and control index (0–10)	5 1	Documentary compliance (US\$) Border compliance (US\$)	180 981
Getting electricity (rank)	145	Extent of corporate transparency index (0–10)	4	Border compliance (03\$)	301
Score for getting electricity (0–100)	55.60			Enforcing contracts (rank)	125
Procedures (number)	6	Paying taxes (rank)	117	Score for enforcing contracts (0–100)	52.47
Time (days)	75	Score for paying taxes (0–100)	66.42	Time (days)	760
Cost (% of income per capita)	228.1	Payments (number per year)	17	Cost (% of claim value)	18.5
Reliability of supply and transparency of tariffs index (0–8)	0	Time (hours per year)	390.5	Quality of judicial processes index (0–18)	5.5
Registering property (rank)	175	Total tax and contribution rate (% of profit) Postfiling index (0–100)	30.2 47.48	Resolving insolvency (rank)	139
Score for registering property (0–100)	39.97	rostilling index (0=100)	47.40	Score for resolving insolvency (0–100)	33.48
Procedures (number)	59.97			Time (years)	1.5
Time (days)	57			Cost (% of estate)	4.0
Cost (% of property value)	15.7			Recovery rate (cents on the dollar)	50.6
Quality of land administration index (0–30)	8.5			Strength of insolvency framework index (0–16)	2.0
MALI		Sub-Saharan Africa		GNI per capita (US\$)	770
Ease of doing business rank (1–190)	145	Ease of doing business score (0–100)	53.50	Population	18.541.980
		To the second se		<u>'</u>	03
Starting a business (rank)	110	Getting credit (rank) Score for getting credit (0–100)	144	Trading across borders (rank)	92
Score for starting a business (0–100) Procedures (number)	84.05 5	Strength of legal rights index (0–12)	30.00 6	Score for trading across borders (0–100) Time to export	73.30
Time (days)	11	Depth of credit information index (0–12)	0	Documentary compliance (hours)	48
Cost (% of income per capita)	56.8	Credit bureau coverage (% of adults)	1.6	Border compliance (hours)	48
Minimum capital (% of income per capita)	5.3	Credit registry coverage (% of adults)	0.1	Cost to export	40
				Documentary compliance (US\$)	33
Dealing with construction permits (rank)	109	Protecting minority investors (rank)	149	Border compliance (US\$)	242
Score for dealing with construction permits (0–100)	66.74	Score for protecting minority investors (0–100)	40.00	Time to import	
Procedures (number)	13	Extent of disclosure index (0–10)	7	Documentary compliance (hours)	77
Time (days)	124 5.9	Extent of director liability index (0–10)	1 5	Border compliance (hours)	98
Cost (% of warehouse value) Building quality control index (0–15)	5.9 8.5	Ease of shareholder suits index (0–10) Extent of shareholder rights index (0–10)	4	Cost to import Documentary compliance (US\$)	90
Building quality control index (0–15)	0.0	Extent of snareholder rights index (0–10) Extent of ownership and control index (0–10)	3	Border compliance (US\$)	545
Getting electricity (rank)	159	Extent of corporate transparency index (0–10)	4	border compilance (034)	545
Score for getting electricity (0–100)	51.57			✓ Enforcing contracts (rank)	159
Procedures (number)	4	Paying taxes (rank)	165	Score for enforcing contracts (0–100)	42.80
Time (days)	120	Score for paying taxes (0–100)	51.55	Time (days)	620
Cost (% of income per capita)	2,650.5	Payments (number per year)	35	Cost (% of claim value)	52.0
Reliability of supply and transparency of tariffs index (0–8)	0	Time (hours per year)	270	Quality of judicial processes index (0–18)	5.0
Registering property (rank)	141	Total tax and contribution rate (% of profit) Postfiling index (0–100)	48.3 25.71	Resolving insolvency (rank)	97
Score for registering property (0–100)	51.51	rostning index (o roo)	23.71	Score for resolving insolvency (0–100)	43.45
Procedures (number)	5			Time (years)	3.6
Time (days)	29			Cost (% of estate)	18.0
Cost (% of property value)	11.1			Recovery rate (cents on the dollar)	28.5
Quality of land administration index (0-30)	8.0			Strength of insolvency framework index (0–16)	9.0
MALTA		Middle East & North Africa		GNI per capita (US\$)	23,810
Ease of doing business rank (1–190)	84	Ease of doing business score (0–100)	65.43	Population	465,292
Starting a business (rank)	103	Getting credit (rank)	134	Trading across borders (rank)	41
Score for starting a business (0–100)	84.86	Score for getting credit (0–100)	35.00	Score for trading across borders (0–100)	91.01
Procedures (number)	8	Strength of legal rights index (0–12)	2	Time to export	
Time (days)	16	Depth of credit information index (0-8)	5	Documentary compliance (hours)	3
Cost (% of income per capita)	7.1	Credit bureau coverage (% of adults)	0.0	Border compliance (hours)	24
Minimum capital (% of income per capita)	1.0	Credit registry coverage (% of adults)	54.7	Cost to export	
				Documentary compliance (US\$)	25
Dealing with construction permits (rank)	45	Protecting minority investors (rank)	57	Border compliance (US\$)	325
Score for dealing with construction permits (0–100) Procedures (number)	74.75 14	Score for protecting minority investors (0–100) Extent of disclosure index (0–10)	61.67	Time to import Documentary compliance (hours)	1
Time (days)	170	Extent of disclosure index (0—10) Extent of director liability index (0—10)	6	Border compliance (hours)	2
Cost (% of warehouse value)	2.0	Ease of shareholder suits index (0–10)	8	Cost to import	2
Building quality control index (0–15)	13.0	Extent of shareholder rights index (0–10)	7	Documentary compliance (US\$)	0
		Extent of ownership and control index (0-10)	4	Border compliance (US\$)	230
Getting electricity (rank)		Extent of corporate transparency index (0-10)	9		
	77	Extent or corporate transparency mack (o 10)			39
Score for getting electricity (0–100)	76.34		71	Enforcing contracts (rank)	C7 F7
Score for getting electricity (0–100) Procedures (number)	76.34 4	Paying taxes (rank)	71 76 18	Score for enforcing contracts (0–100)	67.57
Score for getting electricity (0–100) Procedures (number) Time (days)	76.34 4 105	Paying taxes (rank) Score for paying taxes (0–100)	76.18	Score for enforcing contracts (0–100) Time (days)	505
Score for getting electricity (0–100) Procedures (number) Time (days) Cost (% of income per capita)	76.34 4	Paying taxes (rank) Score for paying taxes (0–100) Payments (number per year)		Score for enforcing contracts (0–100) Time (days) Cost (% of claim value)	505 21.5
Score for getting electricity (0–100) Procedures (number) Time (days)	76.34 4 105 213.8	Paying taxes (rank) Score for paying taxes (0–100)	76.18 8	Score for enforcing contracts (0–100) Time (days)	505
Score for getting electricity (0–100) Procedures (number) Time (days) Cost (% of income per capita) Reliability of supply and transparency of tariffs index (0–8) Registering property (rank)	76.34 4 105 213.8 5	Paying taxes (rank) Score for paying taxes (0–100) Payments (number per year) Time (hours per year)	76.18 8 139	Score for enforcing contracts (0–100) Time (days) Cost (% of claim value) Quality of judicial processes index (0–18) Resolving insolvency (rank)	505 21.5 10.5
Score for getting electricity (0–100) Procedures (number) Time (days) Cost (% of income per capita) Reliability of supply and transparency of tariffs index (0–8) Registering property (rank) Score for registering property (0–100)	76.34 4 105 213.8 5	Paying taxes (rank) Score for paying taxes (0–100) Payments (number per year) Time (hours per year) Total tax and contribution rate (% of profit)	76.18 8 139 44.0	Score for enforcing contracts (0–100) Time (days) Cost (% of claim value) Quality of judicial processes index (0–18) Resolving insolvency (rank) Score for resolving insolvency (0–100)	505 21.5 10.5 121 38.07
Score for getting electricity (0–100) Procedures (number) Time (days) Cost (% of income per capita) Reliability of supply and transparency of tariffs index (0–8) Registering property (rank) Score for registering property (0–100) Procedures (number)	76.34 4 105 213.8 5 151 48.87 7	Paying taxes (rank) Score for paying taxes (0–100) Payments (number per year) Time (hours per year) Total tax and contribution rate (% of profit)	76.18 8 139 44.0	Score for enforcing contracts (0–100) Time (days) Cost (% of claim value) Quality of judicial processes index (0–18) Resolving insolvency (rank) Score for resolving insolvency (0–100) Time (years)	505 21.5 10.5 121 38.07 3.0
Score for getting electricity (0–100) Procedures (number) Time (days) Cost (% of income per capita) Reliability of supply and transparency of tariffs index (0–8) Registering property (rank) Score for registering property (0–100) Procedures (number) Time (days)	76.34 4 105 213.8 5 151 48.87 7 15	Paying taxes (rank) Score for paying taxes (0–100) Payments (number per year) Time (hours per year) Total tax and contribution rate (% of profit)	76.18 8 139 44.0	Score for enforcing contracts (0–100) Time (days) Cost (% of claim value) Quality of judicial processes index (0–18) Resolving insolvency (rank) Score for resolving insolvency (0–100) Time (years) Cost (% of estate)	505 21.5 10.5 121 38.07 3.0 10.0
Score for getting electricity (0–100) Procedures (number) Time (days) Cost (% of income per capita) Reliability of supply and transparency of tariffs index (0–8) Registering property (rank) Score for registering property (0–100) Procedures (number)	76.34 4 105 213.8 5 151 48.87 7	Paying taxes (rank) Score for paying taxes (0–100) Payments (number per year) Time (hours per year) Total tax and contribution rate (% of profit)	76.18 8 139 44.0	Score for enforcing contracts (0–100) Time (days) Cost (% of claim value) Quality of judicial processes index (0–18) Resolving insolvency (rank) Score for resolving insolvency (0–100) Time (years)	505 21.5 10.5 121 38.07 3.0

	MARSHALL ISLANDS			East Asia & Pacific	Reform making it e	GNI per capita (US\$)	4,800
	Ease of doing business rank (1–190)	150		Ease of doing business score (0–100)	51.62	Population	53,127
	Starting a business (rank)	75		Getting credit (rank)	99	Trading across borders (rank)	75
	Score for starting a business (0–100)	88.64		Score for getting credit (0–100)	50.00	Score for trading across borders (0–100)	78.86
	Procedures (number) Time (days)	5 17		Strength of legal rights index (0–12) Depth of credit information index (0–8)	10 0	Time to export Documentary compliance (hours)	24
	Cost (% of income per capita)	10.6		Credit bureau coverage (% of adults)	0.0	Border compliance (hours)	60
	Minimum capital (% of income per capita)	0.0		Credit registry coverage (% of adults)	0.0	Cost to export	
						Documentary compliance (US\$)	20
	Dealing with construction permits (rank)	73		Protecting minority investors (rank)	180	Border compliance (US\$)	298
	Score for dealing with construction permits (0–100) Procedures (number)	71.23 7		Score for protecting minority investors (0–100) Extent of disclosure index (0–10)	26.67 2	Time to import	60
	Time (days)	38		Extent of disclosure fildex (0–10)	0	Documentary compliance (hours) Border compliance (hours)	84
	Cost (% of warehouse value)	2.1		Ease of shareholder suits index (0–10)	8	Cost to import	04
	Building quality control index (0-15)	1.0		Extent of shareholder rights index (0-10)	3	Documentary compliance (US\$)	43
				Extent of ownership and control index (0–10)	1	Border compliance (US\$)	298
	Getting electricity (rank)	132		Extent of corporate transparency index (0–10)	2	5 ()	402
	Score for getting electricity (0–100) Procedures (number)	59.47 5	J	Paying tayor (rank)	70	Enforcing contracts (rank)	103 55.93
	Time (days)	67	^	Paying taxes (rank) Score for paying taxes (0–100)	76.21	Score for enforcing contracts (0–100) Time (days)	616
	Cost (% of income per capita)	606.2		Payments (number per year)	9	Cost (% of claim value)	32.1
	Reliability of supply and transparency of tariffs index (0–8)			Time (hours per year)	56	Quality of judicial processes index (0–18)	8.0
				Total tax and contribution rate (% of profit)	65.7		
	Registering property (rank)	187		Postfiling index (0–100)	not applicable	Resolving insolvency (rank)	167
	Score for registering property (0–100)	0.00				Score for resolving insolvency (0–100)	9.19
	Procedures (number)	no practice				Time (years)	2.0
	Time (days)	no practice				Cost (% of estate)	38.0
	Cost (% of property value) Quality of land administration index (0–30)	no practice				Recovery rate (cents on the dollar)	17.1 0.0
		no practice				Strength of insolvency framework index (0–16)	
	MAURITANIA			Sub-Saharan Africa		GNI per capita (US\$)	1,100
	Ease of doing business rank (1–190)	148		Ease of doing business score (0–100)	51.99	Population	4,420,184
~	Starting a business (rank)	46	V	Getting credit (rank)	144	Trading across borders (rank)	141
	Score for starting a business (0–100)	92.18		Score for getting credit (0–100)	30.00	Score for trading across borders (0–100)	60.30
	Procedures (number)	4		Strength of legal rights index (0–12)	2	Time to export	
	Time (days)	6		Depth of credit information index (0–8)	4	Documentary compliance (hours)	51
	Cost (% of income per capita)	16.2		Credit bureau coverage (% of adults)	0.0	Border compliance (hours)	62
	Minimum capital (% of income per capita)	0.0		Credit registry coverage (% of adults)	7.8	Cost to export Documentary compliance (US\$)	92
.,	Dealing with construction permits (rank)	92		Protecting minority investors (rank)	110	Border compliance (US\$)	749
~	Score for dealing with construction permits (0–100)	68.63		Score for protecting minority investors (0–100)	50.00	Time to import	743
	Procedures (number)	13		Extent of disclosure index (0–10)	6	Documentary compliance (hours)	64
	Time (days)	104		Extent of director liability index (0-10)	3	Border compliance (hours)	69
	Cost (% of warehouse value)	4.2		Ease of shareholder suits index (0-10)	7	Cost to import	
	Building quality control index (0–15)	7.5		Extent of shareholder rights index (0–10)	5	Documentary compliance (US\$)	400
	Continue de statelte (cont)	151		Extent of ownership and control index (0–10)	5	Border compliance (US\$)	580
	Getting electricity (rank) Score for getting electricity (0–100)	151 54.39		Extent of corporate transparency index (0–10)	4	Enforcing contracts (rank)	72
	Procedures (number)	54.59		Paying taxes (rank)	178	Score for enforcing contracts (0–100)	60.43
	Time (days)	67		Score for paying taxes (0–100)	42.63	Time (days)	370
	Cost (% of income per capita)	4,277.4		Payments (number per year)	33	Cost (% of claim value)	23.2
	Reliability of supply and transparency of tariffs index (0-8)	2		Time (hours per year)	270	Quality of judicial processes index (0–18)	5.0
	D • • • • • • • • • • • • • • • • • • •	400		Total tax and contribution rate (% of profit)	67.0	5 1	450
	Registering property (rank)	102		Postfiling index (0–100)	17.20	Resolving insolvency (rank)	168
	Score for registering property (0–100) Procedures (number)	61.32				Score for resolving insolvency (0—100) Time (years)	0.00 no practice
	Time (days)	49				Cost (% of estate)	no practice
	Cost (% of property value)	4.5				Recovery rate (cents on the dollar)	0.0
	Quality of land administration index (0-30)	7.0				Strength of insolvency framework index (0-16)	0.0
	MAURITIUS			Sub-Saharan Africa		GNI per capita (US\$)	10,140
	Ease of doing business rank (1–190)	20		Ease of doing business score (0–100)	79.58	Population	1,264,613
7	Starting a leasing as (and)	24		Cattle or and it (mall)	60	To the control of the section (see 1)	60
~	Starting a business (rank) Score for starting a business (0–100)	94.34		Getting credit (rank) Score for getting credit (0–100)	60 65.00	✓ Trading across borders (rank) Score for trading across borders (0–100)	81.00
	Procedures (number)	34.34		Strength of legal rights index (0–12)	6	Time to export	81.00
	Time (days)	5		Depth of credit information index (0–8)	7	Documentary compliance (hours)	9
	Cost (% of income per capita)	0.9		Credit bureau coverage (% of adults)	0.0	Border compliance (hours)	24
	Minimum capital (% of income per capita)	0.0		Credit registry coverage (% of adults)	100.0	Cost to export	
						Documentary compliance (US\$)	128
	Dealing with construction permits (rank)	15	~	Protecting minority investors (rank)	15	Border compliance (US\$)	303
	Score for dealing with construction permits (0–100) Procedures (number)	82.51		Score for protecting minority investors (0–100)	75.00	Time to import	0
	Time (days)	15 98		Extent of disclosure index (0–10) Extent of director liability index (0–10)	7 8	Documentary compliance (hours) Border compliance (hours)	9 41
				Ease of shareholder suits index (0–10)	8	Cost to import	41
	Cost (% of warehouse value)	N 5			7	Documentary compliance (US\$)	166
	Cost (% of warehouse value) Building quality control index (0–15)	0.5 14.0		Extent of shareholder rights index (0-10)			
		14.0		Extent of ownership and control index (0-10)	6	Border compliance (US\$)	372
	Building quality control index (0–15) Getting electricity (rank)	14.0 34				,	
	Building quality control index (0–15) Getting electricity (rank) Score for getting electricity (0–100)	14.0 34 86.24		Extent of ownership and control index (0–10) Extent of corporate transparency index (0–10)	6 8	Enforcing contracts (rank)	27
	Building quality control index (0–15) Getting electricity (rank) Score for getting electricity (0–100) Procedures (number)	14.0 34 86.24 3	~	Extent of ownership and control index (0–10) Extent of corporate transparency index (0–10) Paying taxes (rank)	6 8	Enforcing contracts (rank) Score for enforcing contracts (0–100)	27 70.37
	Building quality control index (0–15) Getting electricity (rank) Score for getting electricity (0–100) Procedures (number) Time (days)	14.0 34 86.24 3 81	~	Extent of ownership and control index (0–10) Extent of corporate transparency index (0–10) Paying taxes (rank) Score for paying taxes (0–100)	6 8 6 93.50	Enforcing contracts (rank) Score for enforcing contracts (0–100) Time (days)	27 70.37 490
	Building quality control index (0–15) Getting electricity (rank) Score for getting electricity (0–100) Procedures (number) Time (days) Cost (% of income per capita)	14.0 34 86.24 3 81 212.9	V	Extent of ownership and control index (0–10) Extent of corporate transparency index (0–10) Paying taxes (rank) Score for paying taxes (0–100) Payments (number per year)	6 8 93.50 8	Enforcing contracts (rank) Score for enforcing contracts (0–100) Time (days) Cost (% of claim value)	27 70.37 490 25.0
	Building quality control index (0–15) Getting electricity (rank) Score for getting electricity (0–100) Procedures (number) Time (days)	14.0 34 86.24 3 81	~	Extent of ownership and control index (0–10) Extent of corporate transparency index (0–10) Paying taxes (rank) Score for paying taxes (0–100) Payments (number per year) Time (hours per year)	6 8 6 93.50	Enforcing contracts (rank) Score for enforcing contracts (0–100) Time (days)	27 70.37 490
ر ر	Building quality control index (0–15) Getting electricity (rank) Score for getting electricity (0–100) Procedures (number) Time (days) Cost (% of income per capita)	14.0 34 86.24 3 81 212.9	•	Extent of ownership and control index (0–10) Extent of corporate transparency index (0–10) Paying taxes (rank) Score for paying taxes (0–100) Payments (number per year)	6 8 93.50 8 152	Enforcing contracts (rank) Score for enforcing contracts (0–100) Time (days) Cost (% of claim value)	27 70.37 490 25.0
v	Building quality control index (0–15) Getting electricity (rank) Score for getting electricity (0–100) Procedures (number) Time (days) Cost (% of income per capita) Reliability of supply and transparency of tariffs index (0–8) Registering property (rank) Score for registering property (0–100)	34 86.24 3 81 212.9 6	•	Extent of ownership and control index (0–10) Extent of corporate transparency index (0–10) Paying taxes (rank) Score for paying taxes (0–100) Payments (number per year) Time (hours per year) Total tax and contribution rate (% of profit)	6 8 93.50 8 152 22.1	Enforcing contracts (rank) Score for enforcing contracts (0–100) Time (days) Cost (% of claim value) Quality of judicial processes index (0–18) Resolving insolvency (rank) Score for resolving insolvency (0–100)	27 70.37 490 25.0 12.5 35 69.06
V	Building quality control index (0–15) Getting electricity (rank) Score for getting electricity (0–100) Procedures (number) Time (days) Cost (% of income per capita) Reliability of supply and transparency of tariffs index (0–8) Registering property (rank) Score for registering property (0–100) Procedures (number)	14.0 34 86.24 3 81 212.9 6	V	Extent of ownership and control index (0–10) Extent of corporate transparency index (0–10) Paying taxes (rank) Score for paying taxes (0–100) Payments (number per year) Time (hours per year) Total tax and contribution rate (% of profit)	6 8 93.50 8 152 22.1	Enforcing contracts (rank) Score for enforcing contracts (0–100) Time (days) Cost (% of daim value) Quality of judicial processes index (0–18) Resolving insolvency (rank) Score for resolving insolvency (0–100) Time (years)	27 70.37 490 25.0 12.5 35 69.06 1.7
V	Building quality control index (0–15) Getting electricity (rank) Score for getting electricity (0–100) Procedures (number) Time (days) Cost (% of income per capita) Reliability of supply and transparency of tariffs index (0–8) Registering property (rank) Score for registering property (0–100) Procedures (number) Time (days)	14.0 34 86.24 3 81 212.9 6 35 78.74 5	V	Extent of ownership and control index (0–10) Extent of corporate transparency index (0–10) Paying taxes (rank) Score for paying taxes (0–100) Payments (number per year) Time (hours per year) Total tax and contribution rate (% of profit)	6 8 93.50 8 152 22.1	Enforcing contracts (rank) Score for enforcing contracts (0–100) Time (days) Cost (% of daim value) Quality of judicial processes index (0–18) Resolving insolvency (rank) Score for resolving insolvency (0–100) Time (years) Cost (% of estate)	27 70.37 490 25.0 12.5 35 69.06 1.7 14.5
V	Building quality control index (0–15) Getting electricity (rank) Score for getting electricity (0–100) Procedures (number) Time (days) Cost (% of income per capita) Reliability of supply and transparency of tariffs index (0–8) Registering property (rank) Score for registering property (0–100) Procedures (number)	14.0 34 86.24 3 81 212.9 6	V	Extent of ownership and control index (0–10) Extent of corporate transparency index (0–10) Paying taxes (rank) Score for paying taxes (0–100) Payments (number per year) Time (hours per year) Total tax and contribution rate (% of profit)	6 8 93.50 8 152 22.1	Enforcing contracts (rank) Score for enforcing contracts (0–100) Time (days) Cost (% of daim value) Quality of judicial processes index (0–18) Resolving insolvency (rank) Score for resolving insolvency (0–100) Time (years)	27 70.37 490 25.0 12.5 35 69.06 1.7

✗ Change making it more difficult to do business

MEXICO		Latin America & Caribbean		GNI per capita (US\$)	8,610
Ease of doing business rank (1–190)	54	Ease of doing business score (0–100)	72.09	Population	129,163,276
Starting a business (rank)	94	Getting credit (rank)	8	Trading across borders (rank)	66
Score for starting a business (0–100)	85.94	Score for getting credit (0–100)	90.00 10	Score for trading across borders (0–100) Time to export	82.09
Procedures (number) Time (days)	7.8 8.4	Strength of legal rights index (0–12) Depth of credit information index (0–8)	8	Documentary compliance (hours)	8
Cost (% of income per capita)	16.2	Credit bureau coverage (% of adults)	100.0	Border compliance (hours)	20.4
Minimum capital (% of income per capita)	0.0	Credit registry coverage (% of adults)	0.0	Cost to export	
★ Dealing with construction permits (rank)	93	Protecting minority investors (rook)	72	Documentary compliance (US\$) Border compliance (US\$)	60 400
Score for dealing with construction permits (Iank)	68.62	Protecting minority investors (rank) Score for protecting minority investors (0–100)	58.33	Time to import	400
Procedures (number)	14.7	Extent of disclosure index (0-10)	8	Documentary compliance (hours)	17.6
Time (days)	82.1	Extent of director liability index (0–10)	5	Border compliance (hours)	44.2
Cost (% of warehouse value) Building quality control index (0—15)	9.7 11.7	Ease of shareholder suits index (0–10) Extent of shareholder rights index (0–10)	5 7	Cost to import Documentary compliance (US\$)	100
Building quality control index (0-15)	11.7	Extent of smaleriolder rights index (0–10) Extent of ownership and control index (0–10)	6	Border compliance (US\$)	450
Getting electricity (rank)	99	Extent of corporate transparency index (0-10)	4		
Score for getting electricity (0–100)	71.06	Daving towas (vanls)	110	Enforcing contracts (rank)	43
Procedures (number) Time (days)	6.8 100.4	Paying taxes (rank) Score for paying taxes (0–100)	66.65	Score for enforcing contracts (0–100) Time (days)	67.01 340.7
Cost (% of income per capita)	290.4	Payments (number per year)	6	Cost (% of claim value)	33.0
Reliability of supply and transparency of tariffs index (0-8)	7	Time (hours per year)	240.5	Quality of judicial processes index (0–18)	10.1
Project reliance and the Land	100	Total tax and contribution rate (% of profit)	53.0	P I. da (a I.)	22
Registering property (rank)	103 60.42	Postfiling index (0–100)	40.51	Resolving insolvency (rank) Score for resolving insolvency (0–100)	70.77
Score for registering property (0–100) Procedures (number)	7.7			Time (years)	1.8
Time (days)	38.8			Cost (% of estate)	18.0
Cost (% of property value)	5.8			Recovery rate (cents on the dollar)	64.7
Quality of land administration index (0–30)	16.3			Strength of insolvency framework index (0-16)	11.5
MICRONESIA, FED. STS.		East Asia & Pacific		GNI per capita (US\$)	3,590
Ease of doing business rank (1–190)	160	Ease of doing business score (0–100)	48.99	Population	105,544
Starting a business (rank)	170	Getting credit (rank)	99	Trading across borders (rank)	61
Score for starting a business (0–100)	69.56	Score for getting credit (0–100)	50.00	Score for trading across borders (0–100)	84.00
Procedures (number)	7	Strength of legal rights index (0–12)	10	Time to export	26
Time (days) Cost (% of income per capita)	16 141.7	Depth of credit information index (0–8) Credit bureau coverage (% of adults)	0.0	Documentary compliance (hours) Border compliance (hours)	26 36
Minimum capital (% of income per capita)	0.0	Credit registry coverage (% of adults)	0.0	Cost to export	30
		,		Documentary compliance (US\$)	60
Dealing with construction permits (rank)	137	Protecting minority investors (rank)	185	Border compliance (US\$)	168
Score for dealing with construction permits (0–100)	61.05	Score for protecting minority investors (0–100)	25.00	Time to import	25
Procedures (number) Time (days)	14 86	Extent of disclosure index (0–10) Extent of director liability index (0–10)	0	Documentary compliance (hours) Border compliance (hours)	35 56
Cost (% of warehouse value)	0.5	Ease of shareholder suits index (0–10)	8	Cost to import	30
Building quality control index (0–15)	0.0	Extent of shareholder rights index (0-10)	5	Documentary compliance (US\$)	80
6 ml - 1 ml 2 / 13	447	Extent of ownership and control index (0–10)	2	Border compliance (US\$)	180
Getting electricity (rank) Score for getting electricity (0, 100)	117	Extent of ownership and control index (0–10) Extent of corporate transparency index (0–10)			
Score for getting electricity (0–100)	64.49	Extent of corporate transparency index (0–10)	2	Enforcing contracts (rank)	184
Score for getting electricity (0–100) Procedures (number) Time (days)			2		
Score for getting electricity (0–100) Procedures (number) Time (days) Cost (% of income per capita)	64.49 3 105 342.9	Extent of corporate transparency index (0–10) Paying taxes (rank) Score for paying taxes (0–100) Payments (number per year)	2 0 110 68.78 21	Enforcing contracts (rank) Score for enforcing contracts (0–100) Time (days) Cost (% of claim value)	184 29.39 885 66.0
Score for getting electricity (0–100) Procedures (number) Time (days)	64.49 3 105	Extent of corporate transparency index (0–10) Paying taxes (rank) Score for paying taxes (0–100) Payments (number per year) Time (hours per year)	2 0 110 68.78 21 128	Enforcing contracts (rank) Score for enforcing contracts (0–100) Time (days)	184 29.39 885
Score for getting electricity (0–100) Procedures (number) Time (days) Cost (% of income per capita) Reliability of supply and transparency of tariffs index (0–8)	64.49 3 105 342.9 0	Extent of corporate transparency index (0–10) Paying taxes (rank) Score for paying taxes (0–100) Payments (number per year) Time (hours per year) Total tax and contribution rate (% of profit)	2 0 110 68.78 21 128 60.5	Enforcing contracts (rank) Score for enforcing contracts (0–100) Time (days) Cost (% of claim value) Quality of judicial processes index (0–18)	184 29.39 885 66.0 4.5
Score for getting electricity (0–100) Procedures (number) Time (days) Cost (% of income per capita)	64.49 3 105 342.9	Extent of corporate transparency index (0–10) Paying taxes (rank) Score for paying taxes (0–100) Payments (number per year) Time (hours per year)	2 0 110 68.78 21 128	Enforcing contracts (rank) Score for enforcing contracts (0–100) Time (days) Cost (% of claim value)	184 29.39 885 66.0
Score for getting electricity (0–100) Procedures (number) Time (days) Cost (% of income per capita) Reliability of supply and transparency of tariffs index (0–8) Registering property (rank) Score for registering property (0–100) Procedures (number)	64.49 3 105 342.9 0 187 0.00 no practice	Extent of corporate transparency index (0–10) Paying taxes (rank) Score for paying taxes (0–100) Payments (number per year) Time (hours per year) Total tax and contribution rate (% of profit)	2 0 110 68.78 21 128 60.5	Enforcing contracts (rank) Score for enforcing contracts (0–100) Time (days) Cost (% of claim value) Quality of judicial processes index (0–18) Resolving insolvency (rank) Score for resolving insolvency (0–100) Time (years)	184 29.39 885 66.0 4.5 123 37.64 5.3
Score for getting electricity (0–100) Procedures (number) Time (days) Cost (% of income per capita) Reliability of supply and transparency of tariffs index (0–8) Registering property (rank) Score for registering property (0–100) Procedures (number) Time (days)	64.49 3 105 342.9 0 187 0.00 no practice no practice	Extent of corporate transparency index (0–10) Paying taxes (rank) Score for paying taxes (0–100) Payments (number per year) Time (hours per year) Total tax and contribution rate (% of profit)	2 0 110 68.78 21 128 60.5	Enforcing contracts (rank) Score for enforcing contracts (0–100) Time (days) Cost (% of claim value) Quality of judicial processes index (0–18) Resolving insolvency (rank) Score for resolving insolvency (0–100) Time (years) Cost (% of estate)	184 29.39 885 66.0 4.5 123 37.64 5.3 38.0
Score for getting electricity (0–100) Procedures (number) Time (days) Cost (% of income per capita) Reliability of supply and transparency of tariffs index (0–8) Registering property (rank) Score for registering property (0–100) Procedures (number) Time (days) Cost (% of property value)	64.49 3 105 342.9 0 187 0.00 no practice no practice no practice	Extent of corporate transparency index (0–10) Paying taxes (rank) Score for paying taxes (0–100) Payments (number per year) Time (hours per year) Total tax and contribution rate (% of profit)	2 0 110 68.78 21 128 60.5	Enforcing contracts (rank) Score for enforcing contracts (0–100) Time (days) Cost (% of claim value) Quality of judicial processes index (0–18) Resolving insolvency (rank) Score for resolving insolvency (0–100) Time (years) Cost (% of estate) Recovery rate (cents on the dollar)	184 29.39 885 66.0 4.5 123 37.64 5.3 38.0 3.2
Score for getting electricity (0–100) Procedures (number) Time (days) Cost (% of income per capita) Reliability of supply and transparency of tariffs index (0–8) Registering property (rank) Score for registering property (0–100) Procedures (number) Time (days) Cost (% of property value) Quality of land administration index (0–30)	64.49 3 105 342.9 0 187 0.00 no practice no practice	Extent of corporate transparency index (0–10) Paying taxes (rank) Score for paying taxes (0–100) Payments (number per year) Time (hours per year) Total tax and contribution rate (% of profit) Postfiling index (0–100)	2 0 110 68.78 21 128 60.5	Enforcing contracts (rank) Score for enforcing contracts (0–100) Time (days) Cost (% of claim value) Quality of judicial processes index (0–18) Resolving insolvency (rank) Score for resolving insolvency (0–100) Time (years) Cost (% of estate) Recovery rate (cents on the dollar) Strength of insolvency framework index (0–16)	184 29.39 885 66.0 4.5 123 37.64 5.3 38.0 3.2 11.5
Score for getting electricity (0–100) Procedures (number) Time (days) Cost (% of income per capita) Reliability of supply and transparency of tariffs index (0–8) Registering property (rank) Score for registering property (0–100) Procedures (number) Time (days) Cost (% of property value) Quality of land administration index (0–30)	64.49 3 105 342.9 0 187 0.00 no practice no practice no practice	Extent of corporate transparency index (0–10) Paying taxes (rank) Score for paying taxes (0–100) Payments (number per year) Time (hours per year) Total tax and contribution rate (% of profit) Postfiling index (0–100)	2 0 110 68.78 21 128 60.5 not applicable	Enforcing contracts (rank) Score for enforcing contracts (0–100) Time (days) Cost (% of claim value) Quality of judicial processes index (0–18) Resolving insolvency (rank) Score for resolving insolvency (0–100) Time (years) Cost (% of estate) Recovery rate (cents on the dollar)	184 29.39 885 66.0 4.5 123 37.64 5.3 38.0 3.2
Score for getting electricity (0–100) Procedures (number) Time (days) Cost (% of income per capita) Reliability of supply and transparency of tariffs index (0–8) Registering property (rank) Score for registering property (0–100) Procedures (number) Time (days) Cost (% of property value) Quality of land administration index (0–30) MOLDOVA Ease of doing business rank (1–190)	64.49 3 105 342.9 0 187 0.00 no practice no practice no practice	Extent of corporate transparency index (0–10) Paying taxes (rank) Score for paying taxes (0–100) Payments (number per year) Time (hours per year) Total tax and contribution rate (% of profit) Postfiling index (0–100) Europe & Central Asia Ease of doing business score (0–100)	2 0 110 68.78 21 128 60.5 not applicable	Enforcing contracts (rank) Score for enforcing contracts (0–100) Time (days) Cost (% of claim value) Quality of judicial processes index (0–18) Resolving insolvency (rank) Score for resolving insolvency (0–100) Time (years) Cost (% of estate) Recovery rate (cents on the dollar) Strength of insolvency framework index (0–16) GNI per capita (USS) Population	184 29.39 885 66.0 4.5 123 37.64 5.3 38.0 3.2 11.5 2,180 3,549,750
Score for getting electricity (0–100) Procedures (number) Time (days) Cost (% of income per capita) Reliability of supply and transparency of tariffs index (0–8) Registering property (rank) Score for registering property (0–100) Procedures (number) Time (days) Cost (% of property value) Quality of land administration index (0–30) MOLDOVA Ease of doing business rank (1–190) Starting a business (rank)	64.49 3 105 342.9 0 187 0.00 no practice no practice no practice	Extent of corporate transparency index (0–10) Paying taxes (rank) Score for paying taxes (0–100) Payments (number per year) Time (hours per year) Total tax and contribution rate (% of profit) Postfiling index (0–100) Europe & Central Asia Ease of doing business score (0–100) Getting credit (rank)	2 0 110 68.78 21 128 60.5 not applicable	Enforcing contracts (rank) Score for enforcing contracts (0–100) Time (days) Cost (% of claim value) Quality of judicial processes index (0–18) Resolving insolvency (rank) Score for resolving insolvency (0–100) Time (years) Cost (% of estate) Recovery rate (cents on the dollar) Strength of insolvency framework index (0–16) GNI per capita (USS) Population	184 29.39 885 66.0 4.5 123 37.64 5.3 38.0 3.2 11.5 2,180 3,549,750
Score for getting electricity (0–100) Procedures (number) Time (days) Cost (% of income per capita) Reliability of supply and transparency of tariffs index (0–8) Registering property (rank) Score for registering property (0–100) Procedures (number) Time (days) Cost (% of property value) Quality of land administration index (0–30) MOLDOVA Ease of doing business rank (1–190)	64.49 3 105 342.9 0 187 0.00 no practice no practice no practice	Extent of corporate transparency index (0–10) Paying taxes (rank) Score for paying taxes (0–100) Payments (number per year) Time (hours per year) Total tax and contribution rate (% of profit) Postfiling index (0–100) Europe & Central Asia Ease of doing business score (0–100)	2 0 110 68.78 21 128 60.5 not applicable	Enforcing contracts (rank) Score for enforcing contracts (0–100) Time (days) Cost (% of claim value) Quality of judicial processes index (0–18) Resolving insolvency (rank) Score for resolving insolvency (0–100) Time (years) Cost (% of estate) Recovery rate (cents on the dollar) Strength of insolvency framework index (0–16) GNI per capita (USS) Population	184 29.39 885 66.0 4.5 123 37.64 5.3 38.0 3.2 11.5 2,180 3,549,750
Score for getting electricity (0–100) Procedures (number) Time (days) Cost (% of income per capita) Reliability of supply and transparency of tariffs index (0–8) Registering property (rank) Score for registering property (0–100) Procedures (number) Time (days) Cost (% of property value) Quality of land administration index (0–30) MOLDOVA Ease of doing business rank (1–190) Starting a business (rank) Score for starting a business (0–100) Procedures (number) Time (days)	64.49 3 105 342.9 0 187 0.00 no practice no practice no practice 3555 3 4	Extent of corporate transparency index (0–10) Paying taxes (rank) Score for paying taxes (0–100) Payments (number per year) Time (hours per year) Total tax and contribution rate (% of profit) Postfiling index (0–100) Europe & Central Asia Ease of doing business score (0–100) Getting credit (rank) Score for getting credit (0–100) Strength of legal rights index (0–12) Depth of credit information index (0–8)	2 0 110 68.78 21 128 60.5 not applicable 73.54 44 70.00 8	Enforcing contracts (rank) Score for enforcing contracts (0–100) Time (days) Cost (% of claim value) Quality of judicial processes index (0–18) Resolving insolvency (rank) Score for resolving insolvency (0–100) Time (years) Cost (% of estate) Recovery rate (cents on the dollar) Strength of insolvency framework index (0–16) GNI per capita (USS) Population Trading across borders (rank) Score for trading across borders (0–100) Time to export Documentary compliance (hours)	184 29.39 885 66.0 4.5 123 37.64 5.3 38.0 3.2 11.5 2,180 3,549,750 35 92.32
Score for getting electricity (0–100) Procedures (number) Time (days) Cost (% of income per capita) Reliability of supply and transparency of tariffs index (0–8) Registering property (rank) Score for registering property (0–100) Procedures (number) Time (days) Cost (% of property value) Quality of land administration index (0–30) MOLDOVA Ease of doing business rank (1–190) Starting a business (rank) Score for starting a business (0–100) Procedures (number) Time (days) Cost (% of income per capita)	64.49 3 105 342.9 0 187 0.00 no practice no practice no practice 47 14 95.55 3 4 5.0	Extent of corporate transparency index (0–10) Paying taxes (rank) Score for paying taxes (0–100) Payments (number per year) Time (hours per year) Total tax and contribution rate (% of profit) Postfiling index (0–100) Europe & Central Asia Ease of doing business score (0–100) Getting credit (rank) Score for getting credit (0–100) Strength of legal rights index (0–12) Depth of credit information index (0–8) Credit bureau coverage (% of adults)	2 0 110 68.78 21 128 60.5 not applicable 73.54 44 70.00 8 6 15.8	Enforcing contracts (rank) Score for enforcing contracts (0–100) Time (days) Cost (% of claim value) Quality of judicial processes index (0–18) Resolving insolvency (rank) Score for resolving insolvency (0–100) Time (years) Cost (% of estate) Recovery rate (cents on the dollar) Strength of insolvency framework index (0–16) GNI per capita (USS) Population Trading across borders (rank) Score for trading across borders (0–100) Time to export Documentary compliance (hours) Border compliance (hours)	184 29.39 885 66.0 4.5 123 37.64 5.3 38.0 3.2 11.5 2,180 3,549,750
Score for getting electricity (0–100) Procedures (number) Time (days) Cost (% of income per capita) Reliability of supply and transparency of tariffs index (0–8) Registering property (rank) Score for registering property (0–100) Procedures (number) Time (days) Cost (% of property value) Quality of land administration index (0–30) MOLDOVA Ease of doing business rank (1–190) Starting a business (rank) Score for starting a business (0–100) Procedures (number) Time (days)	64.49 3 105 342.9 0 187 0.00 no practice no practice no practice 3555 3 4	Extent of corporate transparency index (0–10) Paying taxes (rank) Score for paying taxes (0–100) Payments (number per year) Time (hours per year) Total tax and contribution rate (% of profit) Postfiling index (0–100) Europe & Central Asia Ease of doing business score (0–100) Getting credit (rank) Score for getting credit (0–100) Strength of legal rights index (0–12) Depth of credit information index (0–8)	2 0 110 68.78 21 128 60.5 not applicable 73.54 44 70.00 8	Enforcing contracts (rank) Score for enforcing contracts (0–100) Time (days) Cost (% of claim value) Quality of judicial processes index (0–18) Resolving insolvency (rank) Score for resolving insolvency (0–100) Time (years) Cost (% of estate) Recovery rate (cents on the dollar) Strength of insolvency framework index (0–16) GNI per capita (USS) Population Trading across borders (rank) Score for trading across borders (0–100) Time to export Documentary compliance (hours) Border compliance (hours) Border compliance (hours) Cost to export	184 29.39 885 66.0 4.5 123 37.64 5.3 38.0 3.2 11.5 2,180 3,549,750 35 92.32 48 3
Score for getting electricity (0–100) Procedures (number) Time (days) Cost (% of income per capita) Reliability of supply and transparency of tariffs index (0–8) Registering property (rank) Score for registering property (0–100) Procedures (number) Time (days) Cost (% of property value) Quality of land administration index (0–30) MOLDOVA Ease of doing business rank (1–190) Starting a business (rank) Score for starting a business (0–100) Procedures (number) Time (days) Cost (% of income per capita) Minimum capital (% of income per capita)	64.49 3 105 342.9 0 187 0.00 no practice no practice no practice 47 14 95.55 3 4 5.0 0.0	Extent of corporate transparency index (0–10) Paying taxes (rank) Score for paying taxes (0–100) Payments (number per year) Time (hours per year) Total tax and contribution rate (% of profit) Postfiling index (0–100) Europe & Central Asia Ease of doing business score (0–100) Getting credit (rank) Score for getting credit (0–100) Strength of legal rights index (0–12) Depth of credit information index (0–8) Credit bureau coverage (% of adults) Credit registry coverage (% of adults)	2 0 110 68.78 21 128 60.5 not applicable 73.54 44 70.00 8 6 15.8 0.0	Enforcing contracts (rank) Score for enforcing contracts (0–100) Time (days) Cost (% of claim value) Quality of judicial processes index (0–18) Resolving insolvency (rank) Score for resolving insolvency (0–100) Time (years) Cost (% of estate) Recovery rate (cents on the dollar) Strength of insolvency framework index (0–16) GNI per capita (USS) Population Trading across borders (rank) Score for trading across borders (0–100) Time to export Documentary compliance (hours) Border compliance (hours) Cost to export Documentary compliance (USS)	184 29.39 885 66.0 4.5 123 37.64 5.3 38.0 3.2 11.5 2,180 3,549,750 35 92.32
Score for getting electricity (0–100) Procedures (number) Time (days) Cost (% of income per capita) Reliability of supply and transparency of tariffs index (0–8) Registering property (rank) Score for registering property (0–100) Procedures (number) Time (days) Cost (% of property value) Quality of land administration index (0–30) MOLDOVA Ease of doing business rank (1–190) Starting a business (rank) Score for starting a business (0–100) Procedures (number) Time (days) Cost (% of income per capita)	64.49 3 105 342.9 0 187 0.00 no practice no practice no practice 47 14 95.55 3 4 5.0	Extent of corporate transparency index (0–10) Paying taxes (rank) Score for paying taxes (0–100) Payments (number per year) Time (hours per year) Total tax and contribution rate (% of profit) Postfiling index (0–100) Europe & Central Asia Ease of doing business score (0–100) Getting credit (rank) Score for getting credit (0–100) Strength of legal rights index (0–12) Depth of credit information index (0–8) Credit bureau coverage (% of adults)	2 0 110 68.78 21 128 60.5 not applicable 73.54 44 70.00 8 6 15.8	Enforcing contracts (rank) Score for enforcing contracts (0–100) Time (days) Cost (% of claim value) Quality of judicial processes index (0–18) Resolving insolvency (rank) Score for resolving insolvency (0–100) Time (years) Cost (% of estate) Recovery rate (cents on the dollar) Strength of insolvency framework index (0–16) GNI per capita (USS) Population Trading across borders (rank) Score for trading across borders (0–100) Time to export Documentary compliance (hours) Border compliance (hours) Cost to export Documentary compliance (US\$) Border compliance (US\$) Time to import	184 29.39 885 66.0 4.5 123 37.64 5.3 38.0 3.2 11.5 2,180 3,549,750 35 92.32 48 3
Score for getting electricity (0–100) Procedures (number) Time (days) Cost (% of income per capita) Reliability of supply and transparency of tariffs index (0–8) Registering property (rank) Score for registering property (0–100) Procedures (number) Time (days) Cost (% of property value) Quality of land administration index (0–30) MOLDOVA Ease of doing business rank (1–190) Starting a business (rank) Score for starting a business (0–100) Procedures (number) Time (days) Cost (% of income per capita) Minimum capital (% of income per capita) Dealing with construction permits (rank) Score for dealing with construction permits (0–100) Procedures (number)	64.49 3 105 342.9 0 187 0.00 no practice no practice no practice 147 144 95.55 3 4 5.0 0.0 172 52.19 28	Extent of corporate transparency index (0–10) Paying taxes (rank) Score for paying taxes (0–100) Payments (number per year) Time (hours per year) Total tax and contribution rate (% of profit) Postfiling index (0–100) Europe & Central Asia Ease of doing business score (0–100) Getting credit (rank) Score for getting credit (0–100) Strength of legal rights index (0–12) Depth of credit information index (0–8) Credit bureau coverage (% of adults) Credit registry coverage (% of adults) Protecting minority investors (rank) Score for protecting minority investors (0–100) Extent of disclosure index (0–10)	2 0 110 68.78 21 128 60.5 not applicable 73.54 44 70.00 8 6 15.8 0.0 33 68.33 7	Enforcing contracts (rank) Score for enforcing contracts (0–100) Time (days) Cost (% of claim value) Quality of judicial processes index (0–18) Resolving insolvency (rank) Score for resolving insolvency (0–100) Time (years) Cost (% of estate) Recovery rate (cents on the dollar) Strength of insolvency framework index (0–16) GNI per capita (USS) Population Trading across borders (rank) Score for trading across borders (0–100) Time to export Documentary compliance (hours) Border compliance (hours) Cost to export Documentary compliance (USS) Border compliance (USS) Time to import Documentary compliance (hours)	184 29,39 885 66.0 4.5 123 37.64 5.3 38.0 3.2 11.5 2,180 3,549,750 35 92,32 48 3 44 76
Score for getting electricity (0–100) Procedures (number) Time (days) Cost (% of income per capita) Reliability of supply and transparency of tariffs index (0–8) Registering property (rank) Score for registering property (0–100) Procedures (number) Time (days) Cost (% of property value) Quality of land administration index (0–30) MOLDOVA Ease of doing business rank (1–190) Starting a business (rank) Score for starting a business (0–100) Procedures (number) Time (days) Cost (% of income per capita) Minimum capital (% of income per capita) Dealing with construction permits (rank) Score for dealing with construction permits (0–100) Procedures (number) Time (days)	64.49 3 105 342.9 0 187 0.00 no practice no practice no practice 47 14 95.55 3 4 5.0 0.0 172 52.19 28 276	Extent of corporate transparency index (0–10) Paying taxes (rank) Score for paying taxes (0–100) Payments (number per year) Time (hours per year) Total tax and contribution rate (% of profit) Postfiling index (0–100) Europe & Central Asia Ease of doing business score (0–100) Getting credit (rank) Score for getting credit (0–100) Strength of legal rights index (0–12) Depth of credit information index (0–8) Credit bureau coverage (% of adults) Credit registry coverage (% of adults) Protecting minority investors (rank) Score for protecting minority investors (0–100) Extent of disclosure index (0–10) Extent of director liability index (0–10)	2 0 110 68.78 21 128 60.5 not applicable 73.54 44 70.00 8 6 15.8 0.0	Enforcing contracts (rank) Score for enforcing contracts (0–100) Time (days) Cost (% of claim value) Quality of judicial processes index (0–18) Resolving insolvency (rank) Score for resolving insolvency (0–100) Time (years) Cost (% of estate) Recovery rate (cents on the dollar) Strength of insolvency framework index (0–16) GNI per capita (USS) Population Trading across borders (rank) Score for trading across borders (0–100) Time to export Documentary compliance (hours) Border compliance (US\$) Border compliance (US\$) Jime to import Documentary compliance (hours) Border compliance (hours) Border compliance (hours) Border compliance (hours)	184 29.39 885 66.0 4.5 123 37.64 5.3 38.0 3.2 11.5 2,180 3,549,750 35 92.32 48 3 44 76
Score for getting electricity (0–100) Procedures (number) Time (days) Cost (% of income per capita) Reliability of supply and transparency of tariffs index (0–8) Registering property (rank) Score for registering property (0–100) Procedures (number) Time (days) Cost (% of property value) Quality of land administration index (0–30) MOLDOVA Ease of doing business rank (1–190) Starting a business (rank) Score for starting a business (0–100) Procedures (number) Time (days) Cost (% of income per capita) Minimum capital (% of income per capita) Dealing with construction permits (rank) Score for dealing with construction permits (0–100) Procedures (number) Time (days) Cost (% of warehouse value)	64.49 3 105 342.9 0 187 0.00 no practice no practice no practice 14 95.55 3 4 5.0 0.0 172 52.19 28 276 1.4	Extent of corporate transparency index (0–10) Paying taxes (rank) Score for paying taxes (0–100) Payments (number per year) Time (hours per year) Total tax and contribution rate (% of profit) Postfiling index (0–100) Europe & Central Asia Ease of doing business score (0–100) Getting credit (rank) Score for getting credit (0–10) Strength of legal rights index (0–12) Depth of credit information index (0–8) Credit bureau coverage (% of adults) Credit registry coverage (% of adults) Protecting minority investors (rank) Score for protecting minority investors (0–100) Extent of director liability index (0–10) Ease of shareholder suits index (0–10) Ease of shareholder suits index (0–10)	73.54 73.54 73.54 73.54 73.54 73.54	Enforcing contracts (rank) Score for enforcing contracts (0–100) Time (days) Cost (% of claim value) Quality of judicial processes index (0–18) Resolving insolvency (rank) Score for resolving insolvency (0–100) Time (years) Cost (% of estate) Recovery rate (cents on the dollar) Strength of insolvency framework index (0–16) GNI per capita (USS) Population Trading across borders (rank) Score for trading across borders (0–100) Time to export Documentary compliance (hours) Border compliance (US\$) Border compliance (US\$) Time to import Documentary compliance (hours) Border compliance (US\$) Time to import Documentary compliance (hours) Border compliance (hours) Border compliance (hours) Cost to import	184 29,39 885 66.0 4.5 123 37.64 5.3 38.0 3.2 11.5 2,180 3,549,750 35 92.32 48 3 44 76
Score for getting electricity (0–100) Procedures (number) Time (days) Cost (% of income per capita) Reliability of supply and transparency of tariffs index (0–8) Registering property (rank) Score for registering property (0–100) Procedures (number) Time (days) Cost (% of property value) Quality of land administration index (0–30) MOLDOVA Ease of doing business rank (1–190) Starting a business (rank) Score for starting a business (0–100) Procedures (number) Time (days) Cost (% of income per capita) Minimum capital (% of income per capita) Dealing with construction permits (rank) Score for dealing with construction permits (0–100) Procedures (number) Time (days)	64.49 3 105 342.9 0 187 0.00 no practice no practice no practice 47 14 95.55 3 4 5.0 0.0 172 52.19 28 276	Extent of corporate transparency index (0–10) Paying taxes (rank) Score for paying taxes (0–100) Payments (number per year) Time (hours per year) Total tax and contribution rate (% of profit) Postfiling index (0–100) Europe & Central Asia Ease of doing business score (0–100) Getting credit (rank) Score for getting credit (0–100) Strength of legal rights index (0–12) Depth of credit information index (0–8) Credit bureau coverage (% of adults) Credit registry coverage (% of adults) Protecting minority investors (rank) Score for protecting minority investors (0–100) Extent of disclosure index (0–10) Extent of director liability index (0–10)	2 0 110 68.78 21 128 60.5 not applicable 73.54 44 70.00 8 6 15.8 0.0	Enforcing contracts (rank) Score for enforcing contracts (0–100) Time (days) Cost (% of claim value) Quality of judicial processes index (0–18) Resolving insolvency (rank) Score for resolving insolvency (0–100) Time (years) Cost (% of estate) Recovery rate (cents on the dollar) Strength of insolvency framework index (0–16) GNI per capita (USS) Population Trading across borders (rank) Score for trading across borders (0–100) Time to export Documentary compliance (hours) Border compliance (US\$) Border compliance (US\$) Jime to import Documentary compliance (hours) Border compliance (hours) Border compliance (hours) Border compliance (hours)	184 29,39 885 66.0 4.5 123 37.64 5.3 38.0 3.2 11.5 2,180 3,549,750 35 92,32 48 3 44 76
Score for getting electricity (0–100) Procedures (number) Time (days) Cost (% of income per capita) Reliability of supply and transparency of tariffs index (0–8) Registering property (rank) Score for registering property (0–100) Procedures (number) Time (days) Cost (% of property value) Quality of land administration index (0–30) MOLDOVA Ease of doing business rank (1–190) Starting a business (rank) Score for starting a business (0–100) Procedures (number) Time (days) Cost (% of income per capita) Minimum capital (% of income per capita) Dealing with construction permits (rank) Score for dealing with construction permits (0–100) Procedures (number) Time (days) Cost (% of warehouse value) Building quality control index (0–15) Getting electricity (rank)	64.49 3 105 342.9 0 187 0.00 no practice no practice no practice 147 95.55 3 4 5.0 0.0 172 52.19 28 276 1.4 12.0	Extent of corporate transparency index (0–10) Paying taxes (rank) Score for paying taxes (0–100) Payments (number per year) Time (hours per year) Total tax and contribution rate (% of profit) Postfiling index (0–100) Europe & Central Asia Ease of doing business score (0–100) Getting credit (rank) Score for getting credit (0–100) Strength of legal rights index (0–12) Depth of credit information index (0–8) Credit bureau coverage (% of adults) Credit registry coverage (% of adults) Protecting minority investors (rank) Score for protecting minority investors (0–100) Extent of disclosure index (0–10) Ease of shareholder suits index (0–10) Extent of shareholder rights index (0–10) Extent of shareholder rights index (0–10) Extent of shareholder rights index (0–10)	2 0 110 68.78 21 128 60.5 not applicable 73.54 44 70.00 8 6 15.8 0.0 33 68.33 7 4 8 8 8 8	Enforcing contracts (rank) Score for enforcing contracts (0–100) Time (days) Cost (% of claim value) Quality of judicial processes index (0–18) Resolving insolvency (rank) Score for resolving insolvency (0–100) Time (years) Cost (% of estate) Recovery rate (cents on the dollar) Strength of insolvency framework index (0–16) GNI per capita (USS) Population Trading across borders (rank) Score for trading across borders (0–100) Time to export Documentary compliance (hours) Border compliance (USS) Time to import Documentary compliance (hours) Border compliance (hours) Cost to import Documentary compliance (hours) Border compliance (hours) Cost to import Documentary compliance (hours) Cost to import Documentary compliance (USS) Border compliance (USS) Border compliance (USS) Border compliance (USS)	184 29.39 885 66.0 4.5 123 37.64 5.3 38.0 3.2 11.5 2.180 3,549,750 35 92.32 48 3 44 76 2 4 41 83
Score for getting electricity (0–100) Procedures (number) Time (days) Cost (% of income per capita) Reliability of supply and transparency of tariffs index (0–8) Registering property (rank) Score for registering property (0–100) Procedures (number) Time (days) Cost (% of property value) Quality of land administration index (0–30) MOLDOVA Ease of doing business rank (1–190) Starting a business (rank) Score for starting a business (0–100) Procedures (number) Time (days) Cost (% of income per capita) Minimum capital (% of income per capita) Dealing with construction permits (rank) Score for dealing with construction permits (0–100) Procedures (number) Time (days) Cost (% of warehouse value) Building quality control index (0–15) Getting electricity (rank) Score for getting electricity (0–100)	64.49 3 105 342.9 0 187 00 no practice no practice no practice 47 14 95.55 3 4 5.0 0.0 172 52.19 28 276 1.4 12.0	Extent of corporate transparency index (0–10) Paying taxes (rank) Score for paying taxes (0–100) Payments (number per year) Time (hours per year) Total tax and contribution rate (% of profit) Postfiling index (0–100) Europe & Central Asia Ease of doing business score (0–100) Getting credit (rank) Score for getting credit (0–100) Strength of legal rights index (0–12) Depth of credit information index (0–8) Credit bureau coverage (% of adults) Credit registry coverage (% of adults) Protecting minority investors (rank) Score for protecting minority investors (0–100) Extent of disclosure index (0–10) Extent of shareholder sults index (0–10) Extent of ownership and control index (0–10) Extent of ownership and control index (0–10) Extent of corporate transparency index (0–10)	73.54 73.54 73.54 73.54 73.54 73.54 73.58 73.58 74 88 85 9	Enforcing contracts (rank) Score for enforcing contracts (0–100) Time (days) Cost (% of claim value) Quality of judicial processes index (0–18) Resolving insolvency (rank) Score for resolving insolvency (0–100) Time (years) Cost (% of estate) Recovery rate (cents on the dollar) Strength of insolvency framework index (0–16) GNI per capita (USS) Population Trading across borders (rank) Score for trading across borders (0–100) Time to export Documentary compliance (hours) Border compliance (hours) Cost to export Documentary compliance (USS) Border compliance (USS) Time to import Documentary compliance (hours) Border compliance (hours) Cost to import Documentary compliance (hours) Border compliance (hours) Border compliance (hours) Enforcing contracts (rank)	184 29,39 885 66.0 4.5 123 37.64 5.3 38.0 3.2 11.5 2,180 3,549,750 35 92.32 48 3 44 76 2 4 41 83 69
Score for getting electricity (0–100) Procedures (number) Time (days) Cost (% of income per capita) Reliability of supply and transparency of tariffs index (0–8) Registering property (rank) Score for registering property (0–100) Procedures (number) Time (days) Cost (% of property value) Quality of land administration index (0–30) MOLDOVA Ease of doing business rank (1–190) Starting a business (rank) Score for starting a business (0–100) Procedures (number) Time (days) Cost (% of income per capita) Minimum capital (% of income per capita) Dealing with construction permits (rank) Score for dealing with construction permits (0–100) Procedures (number) Time (days) Cost (% of warehouse value) Building quality control index (0–15) Getting electricity (rank) Score for getting electricity (0–100) Procedures (number)	64.49 3 105 342.9 0 187 0.00 no practice no practice no practice 47 14 95.55 3 4 5.0 0.0 172 52.19 28 276 1.4 12.0 181 74.88 6	Extent of corporate transparency index (0–10) Paying taxes (rank) Score for paying taxes (0–100) Payments (number per year) Time (hours per year) Total tax and contribution rate (% of profit) Postfiling index (0–100) Europe & Central Asia Ease of doing business score (0–100) Getting credit (rank) Score for getting credit (0–100) Strength of legal rights index (0–12) Depth of credit information index (0–8) Credit bureau coverage (% of adults) Credit registry coverage (% of adults) Score for protecting minority investors (0–100) Extent of disclosure index (0–10) Extent of disclosure index (0–10) Extent of shareholder suits index (0–10) Extent of shareholder rights index (0–10) Extent of ownership and control index (0–10) Extent of corporate transparency index (0–10) Paying taxes (rank)	2 0 110 68.78 21 128 60.5 not applicable 73.54 44 70.00 8 6 15.8 0.0 33 68.33 7 7 4 8 8 5 9 9	Enforcing contracts (rank) Score for enforcing contracts (0–100) Time (days) Cost (% of claim value) Quality of judicial processes index (0–18) Resolving insolvency (rank) Score for resolving insolvency (0–100) Time (years) Cost (% of estate) Recovery rate (cents on the dollar) Strength of insolvency framework index (0–16) GNI per capita (USS) Population Trading across borders (rank) Score for trading across borders (0–100) Time to export Documentary compliance (hours) Border compliance (hours) Cost to export Documentary compliance (US\$) Border compliance (US\$) Time to import Documentary compliance (hours) Border compliance (hours) Cost to import Documentary compliance (bours) Border compliance (hours) Border compliance (US\$) Border compliance (US\$) Border compliance (US\$) Border compliance (US\$)	184 29,39 885 66.0 4.5 123 37.64 5.3 38.0 3.2 11.5 2,180 3,549,750 35 92.32 48 3 44 76 2 4 41 83
Score for getting electricity (0–100) Procedures (number) Time (days) Cost (% of income per capita) Reliability of supply and transparency of tariffs index (0–8) Registering property (rank) Score for registering property (0–100) Procedures (number) Time (days) Cost (% of property value) Quality of land administration index (0–30) MOLDOVA Ease of doing business rank (1–190) Starting a business (rank) Score for starting a business (0–100) Procedures (number) Time (days) Cost (% of income per capita) Minimum capital (% of income per capita) Dealing with construction permits (rank) Score for dealing with construction permits (0–100) Procedures (number) Time (days) Cost (% of warehouse value) Building quality control index (0–15) Getting electricity (rank) Score for getting electricity (0–100) Procedures (number) Time (days)	64.49 3 105 342.9 0 187 0.00 no practice no practice no practice 147 95.55 3 4 5.0 0.0 172 52.19 28 276 1.4 12.0 81 74.88 6 87	Extent of corporate transparency index (0–10) Paying taxes (rank) Score for paying taxes (0–100) Payments (number per year) Time (hours per year) Total tax and contribution rate (% of profit) Postfiling index (0–100) Europe & Central Asia Ease of doing business score (0–100) Getting credit (rank) Score for getting credit (0–100) Strength of legal rights index (0–12) Depth of credit information index (0–8) Credit bureau coverage (% of adults) Credit registry coverage (% of adults) Protecting minority investors (nank) Score for protecting minority investors (0–100) Extent of director liability index (0–10) Extent of shareholder suits index (0–10) Extent of shareholder rights index (0–10) Extent of covnership and control index (0–10) Extent of corporate transparency index (0–10) Paying taxes (rank) Score for paying taxes (0–100)	73.54 73.54 73.54 73.54 73.54 73.54 73.54 73.54 73.54	Enforcing contracts (rank) Score for enforcing contracts (0–100) Time (days) Cost (% of claim value) Quality of judicial processes index (0–18) Resolving insolvency (rank) Score for resolving insolvency (0–100) Time (years) Cost (% of estate) Recovery rate (cents on the dollar) Strength of insolvency framework index (0–16) GNI per capita (USS) Population Trading across borders (rank) Score for trading across borders (0–100) Time to export Documentary compliance (hours) Border compliance (hours) Cost to export Documentary compliance (US\$) Border compliance (hours) Cost to import Documentary compliance (hours) Border compliance (hours) Cost to import Documentary compliance (US\$) Border compliance (hours) Cost to import Documentary compliance (US\$) Border compliance (US\$) Border compliance (Hours) Cost to import Documentary compliance (US\$) Border compliance (US\$) Border compliance (US\$) Border compliance (US\$) Border compliance (US\$)	184 29.39 885 66.0 4.5 123 37.64 5.3 38.0 3.2 11.5 2.180 3,549,750 35 92.32 48 3 44 76 2 4 41 83 69 60.87 585
Score for getting electricity (0–100) Procedures (number) Time (days) Cost (% of income per capita) Reliability of supply and transparency of tariffs index (0–8) Registering property (rank) Score for registering property (0–100) Procedures (number) Time (days) Cost (% of property value) Quality of land administration index (0–30) MOLDOVA Ease of doing business rank (1–190) Starting a business (rank) Score for starting a business (0–100) Procedures (number) Time (days) Cost (% of income per capita) Minimum capital (% of income per capita) Dealing with construction permits (rank) Score for dealing with construction permits (0–100) Procedures (number) Time (days) Cost (% of warehouse value) Building quality control index (0–15) Getting electricity (rank) Score for getting electricity (0–100) Procedures (number)	64.49 3 105 342.9 0 187 0.00 no practice no practice no practice 47 14 95.55 3 4 5.0 0.0 172 52.19 28 276 1.4 12.0 181 74.88 6	Extent of corporate transparency index (0–10) Paying taxes (rank) Score for paying taxes (0–100) Payments (number per year) Time (hours per year) Total tax and contribution rate (% of profit) Postfiling index (0–100) Europe & Central Asia Ease of doing business score (0–100) Getting credit (rank) Score for getting credit (0–100) Strength of legal rights index (0–12) Depth of credit information index (0–8) Credit bureau coverage (% of adults) Credit registry coverage (% of adults) Score for protecting minority investors (0–100) Extent of disclosure index (0–10) Extent of disclosure index (0–10) Extent of shareholder suits index (0–10) Extent of shareholder sights index (0–10) Extent of ownership and control index (0–10) Extent of corporate transparency index (0–10) Paying taxes (rank) Score for paying taxes (0–100) Payments (number per year) Time (hours per year)	2 0 110 68.78 21 128 60.5 not applicable 73.54 44 70.00 8 6 15.8 0.0 33 68.33 7 4 8 8 5 9 9 355 84.55 10 181	Enforcing contracts (rank) Score for enforcing contracts (0–100) Time (days) Cost (% of claim value) Quality of judicial processes index (0–18) Resolving insolvency (rank) Score for resolving insolvency (0–100) Time (years) Cost (% of estate) Recovery rate (cents on the dollar) Strength of insolvency framework index (0–16) GNI per capita (USS) Population Trading across borders (rank) Score for trading across borders (0–100) Time to export Documentary compliance (hours) Border compliance (hours) Cost to export Documentary compliance (US\$) Border compliance (US\$) Time to import Documentary compliance (hours) Border compliance (hours) Cost to import Documentary compliance (bours) Border compliance (hours) Border compliance (US\$) Border compliance (US\$) Border compliance (US\$) Border compliance (US\$)	184 29,39 885 66.0 4.5 123 37.64 5.3 38.0 3.2 11.5 2,180 3,549,750 35 92.32 48 3 44 76 2 4 41 83
Score for getting electricity (0–100) Procedures (number) Time (days) Cost (% of income per capita) Reliability of supply and transparency of tariffs index (0–8) Registering property (rank) Score for registering property (0–100) Procedures (number) Time (days) Cost (% of property value) Quality of land administration index (0–30) MOLDOVA Ease of doing business rank (1–190) Starting a business (rank) Score for starting a business (0–100) Procedures (number) Time (days) Cost (% of income per capita) Minimum capital (% of income per capita) Dealing with construction permits (rank) Score for dealing with construction permits (0–100) Procedures (number) Time (days) Cost (% of warehouse value) Building quality control index (0–15) Getting electricity (rank) Score for getting electricity (0–100) Procedures (number) Time (days) Cost (% of income per capita) Reliability of supply and transparency of tariffs index (0–8)	64.49 3 105 342.9 0 187 0.00 no practice no practice no practice 147 95.55 3 4 5.0 0.0 172 52.19 28 276 1.4 12.0 81 74.88 6 87 647.1	Extent of corporate transparency index (0–10) Paying taxes (rank) Score for paying taxes (0–100) Payments (number per year) Time (hours per year) Total tax and contribution rate (% of profit) Postfiling index (0–100) Europe & Central Asia Ease of doing business score (0–100) Getting credit (rank) Score for getting credit (0–100) Strength of legal rights index (0–12) Depth of credit information index (0–8) Credit bureau coverage (% of adults) Credit registry coverage (% of adults) Protecting minority investors (rank) Score for protecting minority investors (0–100) Extent of disclosure index (0–10) Extent of director liability index (0–10) Extent of shareholder suits index (0–10) Extent of ownership and control index (0–10) Extent of corporate transparency index (0–10) Paying taxes (rank) Score for paying taxes (0–100) Payments (number per year) Time (hours per year) Total tax and contribution rate (% of profit)	73.54 73.54 73.54 73.54 73.54 73.54 73.54 73.54 73.54 75.50 75.50 76.50 76.50 77	Enforcing contracts (rank) Score for enforcing contracts (0–100) Time (days) Cost (% of claim value) Quality of judicial processes index (0–18) Resolving insolvency (rank) Score for resolving insolvency (0–100) Time (years) Cost (% of estate) Recovery rate (cents on the dollar) Strength of insolvency framework index (0–16) GNI per capita (USS) Population Trading across borders (rank) Score for trading across borders (0–100) Time to export Documentary compliance (hours) Border compliance (Hours) Cost to export Documentary compliance (USS) Border compliance (USS) Time to import Documentary compliance (hours) Border compliance (hours) Cost to import Documentary compliance (USS) Border compliance (USS) Sore for compliance (USS) Border compliance (Hours) Cost to import Documentary compliance (USS) Border compliance (USS) Score for enforcing contracts (0–100) Time (days) Cost (% of claim value) Quality of judicial processes index (0–18)	184 29.39 885 66.0 4.5 123 37.64 5.3 38.0 3.2 11.5 2,180 3,549,750 48 3 44 76 2 4 41 83 69 60.87 585 28.6 9.5
Score for getting electricity (0–100) Procedures (number) Time (days) Cost (% of income per capita) Reliability of supply and transparency of tariffs index (0–8) Registering property (rank) Score for registering property (0–100) Procedures (number) Time (days) Cost (% of property value) Quality of land administration index (0–30) MOLDOVA Ease of doing business rank (1–190) Starting a business (rank) Score for starting a business (0–100) Procedures (number) Time (days) Cost (% of income per capita) Minimum capital (% of income per capita) Dealing with construction permits (rank) Score for dealing with construction permits (0–100) Procedures (number) Time (days) Cost (% of warehouse value) Building quality control index (0–15) Getting electricity (rank) Score for getting electricity (0–100) Procedures (number) Time (days) Cost (% of income per capita) Reliability of supply and transparency of tariffs index (0–8) Registering property (rank)	64.49 3 105 342.9 0 187 00 no practice no practice no practice 14 95.55 3 4 5.0 0.0 172 52.19 28 276 1.4 12.0 81 74.88 6 87 647.1 7	Extent of corporate transparency index (0–10) Paying taxes (rank) Score for paying taxes (0–100) Payments (number per year) Time (hours per year) Total tax and contribution rate (% of profit) Postfiling index (0–100) Europe & Central Asia Ease of doing business score (0–100) Getting credit (rank) Score for getting credit (0–100) Strength of legal rights index (0–12) Depth of credit information index (0–8) Credit bureau coverage (% of adults) Credit registry coverage (% of adults) Score for protecting minority investors (0–100) Extent of disclosure index (0–10) Extent of disclosure index (0–10) Extent of shareholder suits index (0–10) Extent of shareholder sights index (0–10) Extent of ownership and control index (0–10) Extent of corporate transparency index (0–10) Paying taxes (rank) Score for paying taxes (0–100) Payments (number per year) Time (hours per year)	2 0 110 68.78 21 128 60.5 not applicable 73.54 44 70.00 8 6 15.8 0.0 33 68.33 7 4 8 8 5 9 9 355 84.55 10 181	Enforcing contracts (rank) Score for enforcing contracts (0–100) Time (days) Cost (% of claim value) Quality of judicial processes index (0–18) Resolving insolvency (rank) Score for resolving insolvency (0–100) Time (years) Cost (% of estate) Recovery rate (cents on the dollar) Strength of insolvency framework index (0–16) GNI per capita (USS) Population Trading across borders (rank) Score for trading across borders (0–100) Time to export Documentary compliance (hours) Border compliance (hours) Cost to export Documentary compliance (USS) Border compliance (USS) Time to import Documentary compliance (hours) Border compliance (hours) Cost to import Documentary compliance (USS) Border compliance (USS) Enforcing contracts (rank) Score for enforcing contracts (0–100) Time (days) Cost (% of claim value) Quality of judicial processes index (0–18) Resolving insolvency (rank)	184 29,39 885 66.0 4.5 123 37.64 5.3 38.0 3.2 11.5 2,180 3,549,750 35 92.32 48 3 44 76 2 4 41 83 69 60.87 585 28.6 9.5
Score for getting electricity (0–100) Procedures (number) Time (days) Cost (% of income per capita) Reliability of supply and transparency of tariffs index (0–8) Registering property (rank) Score for registering property (0–100) Procedures (number) Time (days) Cost (% of property value) Quality of land administration index (0–30) MOLDOVA Ease of doing business rank (1–190) Starting a business (rank) Score for starting a business (0–100) Procedures (number) Time (days) Cost (% of income per capita) Minimum capital (% of income per capita) Dealing with construction permits (rank) Score for dealing with construction permits (0–100) Procedures (number) Time (days) Cost (% of warehouse value) Building quality control index (0–15) Getting electricity (rank) Score for getting electricity (0–100) Procedures (number) Time (days) Cost (% of income per capita) Reliability of supply and transparency of tariffs index (0–8) Registering property (rank) Score for registering property (0–100)	64.49 3 105 342.9 0 187 0.00 no practice no practice no practice 14 95.55 3 4 5.0 0.0 172 52.19 28 276 1.4 12.0 81 74.88 6 87 647.1 7	Extent of corporate transparency index (0–10) Paying taxes (rank) Score for paying taxes (0–100) Payments (number per year) Time (hours per year) Total tax and contribution rate (% of profit) Postfiling index (0–100) Europe & Central Asia Ease of doing business score (0–100) Getting credit (rank) Score for getting credit (0–100) Strength of legal rights index (0–12) Depth of credit information index (0–8) Credit bureau coverage (% of adults) Credit registry coverage (% of adults) Protecting minority investors (rank) Score for protecting minority investors (0–100) Extent of disclosure index (0–10) Extent of director liability index (0–10) Extent of shareholder suits index (0–10) Extent of ownership and control index (0–10) Extent of corporate transparency index (0–10) Paying taxes (rank) Score for paying taxes (0–100) Payments (number per year) Time (hours per year) Total tax and contribution rate (% of profit)	73.54 73.54 73.54 73.54 73.54 73.54 73.54 73.54 73.54 75.50 75.50 76.50 76.50 77	Enforcing contracts (rank) Score for enforcing contracts (0–100) Time (days) Cost (% of claim value) Quality of judicial processes index (0–18) Resolving insolvency (rank) Score for resolving insolvency (0–100) Time (years) Cost (% of estate) Recovery rate (cents on the dollar) Strength of insolvency framework index (0–16) GNI per capita (USS) Population Trading across borders (rank) Score for trading across borders (0–100) Time to export Documentary compliance (hours) Border compliance (hours) Cost to export Documentary compliance (USS) Border compliance (Hours) Cost to import Documentary compliance (hours) Border compliance (hours) Cost to import Documentary compliance (USS) Border compliance (USS) Border compliance (USS) Border compliance (USS) Cost (% of claim value) Quality of judicial processes index (0–18) Resolving insolvency (rank) Score for resolving insolvency (0–100)	184 29.39 885 66.0 4.5 123 37.64 5.3 38.0 3.2 11.5 2,180 3,549,750 35 92.32 48 3 44 76 2 4 41 83 69 60.87 585 28.6 9.5
Score for getting electricity (0–100) Procedures (number) Time (days) Cost (% of income per capita) Reliability of supply and transparency of tariffs index (0–8) Registering property (rank) Score for registering property (0–100) Procedures (number) Time (days) Cost (% of property value) Quality of land administration index (0–30) MOLDOVA Ease of doing business rank (1–190) Starting a business (rank) Score for starting a business (0–100) Procedures (number) Time (days) Cost (% of income per capita) Minimum capital (% of income per capita) Dealing with construction permits (rank) Score for dealing with construction permits (0–100) Procedures (number) Time (days) Cost (% of warehouse value) Building quality control index (0–15) Getting electricity (rank) Score for getting electricity (0–100) Procedures (number) Time (days) Cost (% of income per capita) Reliability of supply and transparency of tariffs index (0–8) Registering property (rank)	64.49 3 105 342.9 0 187 00 no practice no practice no practice 14 95.55 3 4 5.0 0.0 172 52.19 28 276 1.4 12.0 81 74.88 6 87 647.1 7	Extent of corporate transparency index (0–10) Paying taxes (rank) Score for paying taxes (0–100) Payments (number per year) Time (hours per year) Total tax and contribution rate (% of profit) Postfiling index (0–100) Europe & Central Asia Ease of doing business score (0–100) Getting credit (rank) Score for getting credit (0–100) Strength of legal rights index (0–12) Depth of credit information index (0–8) Credit bureau coverage (% of adults) Credit registry coverage (% of adults) Protecting minority investors (rank) Score for protecting minority investors (0–100) Extent of disclosure index (0–10) Extent of director liability index (0–10) Extent of shareholder suits index (0–10) Extent of ownership and control index (0–10) Extent of corporate transparency index (0–10) Paying taxes (rank) Score for paying taxes (0–100) Payments (number per year) Time (hours per year) Total tax and contribution rate (% of profit)	73.54 73.54 73.54 73.54 73.54 73.54 73.54 73.54 73.54 75.50 75.50 76.50 76.50 77	Enforcing contracts (rank) Score for enforcing contracts (0–100) Time (days) Cost (% of claim value) Quality of judicial processes index (0–18) Resolving insolvency (rank) Score for resolving insolvency (0–100) Time (years) Cost (% of estate) Recovery rate (cents on the dollar) Strength of insolvency framework index (0–16) GNI per capita (USS) Population Trading across borders (rank) Score for trading across borders (0–100) Time to export Documentary compliance (hours) Border compliance (hours) Cost to export Documentary compliance (USS) Border compliance (USS) Time to import Documentary compliance (hours) Border compliance (hours) Cost to import Documentary compliance (USS) Border compliance (USS) Enforcing contracts (rank) Score for enforcing contracts (0–100) Time (days) Cost (% of claim value) Quality of judicial processes index (0–18) Resolving insolvency (rank)	184 29,39 885 66.0 4.5 123 37.64 5.3 38.0 3.2 11.5 2,180 3,549,750 35 92.32 48 3 44 76 2 4 41 83 69 60.87 585 28.6 9.5
Score for getting electricity (0–100) Procedures (number) Time (days) Cost (% of income per capita) Reliability of supply and transparency of tariffs index (0–8) Registering property (rank) Score for registering property (0–100) Procedures (number) Time (days) Cost (% of property value) Quality of land administration index (0–30) MOLDOVA Ease of doing business rank (1–190) Starting a business (rank) Score for starting a business (0–100) Procedures (number) Time (days) Cost (% of income per capita) Minimum capital (% of income per capita) Dealing with construction permits (rank) Score for dealing with construction permits (0–100) Procedures (number) Time (days) Cost (% of warehouse value) Building quality control index (0–15) Getting electricity (rank) Score for getting electricity (0–100) Procedures (number) Time (days) Cost (% of income per capita) Registering property (rank) Score for getting slectricity (0–100) Procedures (number) Procedures (number)	64.49 3 105 342.9 0 187 0.00 no practice no practice no practice 14 95.55 3 4 5.0 0.0 172 52.19 28 276 1.4 12.0 81 74.88 6 87 647.1 7	Extent of corporate transparency index (0–10) Paying taxes (rank) Score for paying taxes (0–100) Payments (number per year) Time (hours per year) Total tax and contribution rate (% of profit) Postfiling index (0–100) Europe & Central Asia Ease of doing business score (0–100) Getting credit (rank) Score for getting credit (0–100) Strength of legal rights index (0–12) Depth of credit information index (0–8) Credit bureau coverage (% of adults) Credit registry coverage (% of adults) Protecting minority investors (rank) Score for protecting minority investors (0–100) Extent of disclosure index (0–10) Extent of director liability index (0–10) Extent of shareholder suits index (0–10) Extent of ownership and control index (0–10) Extent of corporate transparency index (0–10) Paying taxes (rank) Score for paying taxes (0–100) Payments (number per year) Time (hours per year) Total tax and contribution rate (% of profit)	73.54 73.54 73.54 73.54 73.54 73.54 73.54 73.54 73.54 75.50 75.50 76.50 76.50 77	Enforcing contracts (rank) Score for enforcing contracts (0–100) Time (days) Cost (% of claim value) Quality of judicial processes index (0–18) Resolving insolvency (rank) Score for resolving insolvency (0–100) Time (years) Cost (% of estate) Recovery rate (cents on the dollar) Strength of insolvency framework index (0–16) GNI per capita (US\$) Population Trading across borders (rank) Score for trading across borders (0–100) Time to export Documentary compliance (hours) Border compliance (Hours) Cost to export Documentary compliance (US\$) Border compliance (US\$) Time to import Documentary compliance (hours) Border compliance (hours) Cost to import Documentary compliance (US\$) Border compliance (US\$) Border compliance (US\$) Sore for compliance (US\$) Border compliance (Hours) Cost to import Documentary compliance (US\$) Border compliance (US\$) Border compliance (US\$) Border compliance (Hours) Cost to import Documentary compliance (US\$) Border compliance (Hours) Cost to import Documentary compliance (US\$) Border compliance (184 29.39 885 66.0 4.5 123 37.64 5.3 38.0 3.2 11.5 2,180 3,549,750 48 3 44 76 2 4 41 83 69 60.87 585 28.6 9.5 68 54.12 2.8

MONGOLIA		East Asia & Pacific		GNI per capita (US\$)	3,290
Ease of doing business rank (1–190)	74	Ease of doing business score (0–100)	67.74	Population	3,075,647
Starting a business (rank)	87	Getting credit (rank)	22	Trading across borders (rank)	117
Score for starting a business (0–100) Procedures (number)	86.90 8	Score for getting credit (0–100) Strength of legal rights index (0–12)	80.00	Score for trading across borders (0–100) Time to export	66.89
Time (days)	11	Depth of credit information index (0-8)	7	Documentary compliance (hours)	168
Cost (% of income per capita) Minimum capital (% of income per capita)	1.3 0.0	Credit bureau coverage (% of adults) Credit registry coverage (% of adults)	0.0 50.3	Border compliance (hours) Cost to export	62
Millimum capital (% of income per capita)	0.0	Credit registry coverage (% or addits)	30.3	Documentary compliance (US\$)	64
Dealing with construction permits (rank)	23	Protecting minority investors (rank)	33	Border compliance (US\$)	191
Score for dealing with construction permits (0–100) Procedures (number)	78.19 17	Score for protecting minority investors (0–100) Extent of disclosure index (0–10)	68.33 6	Time to import Documentary compliance (hours)	115
Time (days)	137	Extent of director liability index (0-10)	8	Border compliance (hours)	48
Cost (% of warehouse value)	0.1 14.0	Ease of shareholder suits index (0–10)	8	Cost to import	92
Building quality control index (0–15)	14.0	Extent of shareholder rights index (0–10) Extent of ownership and control index (0–10)	3 7	Documentary compliance (US\$) Border compliance (US\$)	83 210
Getting electricity (rank)	148	Extent of corporate transparency index (0–10)	9		
Score for getting electricity (0–100) Procedures (number)	54.88 8	Paying taxes (rank)	61	 Enforcing contracts (rank) Score for enforcing contracts (0–100) 	66 61.36
Time (days)	79	Score for paying taxes (0–100)	77.32	Time (days)	374
Cost (% of income per capita)	659.6	Payments (number per year)	19 134	Cost (% of claim value)	22.9
Reliability of supply and transparency of tariffs index (0–8)	3	Time (hours per year) Total tax and contribution rate (% of profit)	24.7	Quality of judicial processes index (0–18)	5.5
Registering property (rank)	49	Postfiling index (0–100)	49.08	Resolving insolvency (rank)	152
Score for registering property (0–100)	74.14			Score for resolving insolvency (0–100)	29.39
Procedures (number) Time (days)	5 10.5			Time (years) Cost (% of estate)	4.0 15.0
Cost (% of property value)	2.1			Recovery rate (cents on the dollar)	16.9
Quality of land administration index (0–30)	14.5			Strength of insolvency framework index (0–16)	6.5
MONTENEGRO	50	Europe & Central Asia	72.72	GNI per capita (US\$)	7,350
Ease of doing business rank (1–190)	50	Ease of doing business score (0–100)	72.73	Population	622,471
Starting a business (rank) Score for starting a business (0–100)	90 86.65	Getting credit (rank)	12	Trading across borders (rank) Score for trading across borders (0–100)	47 88.75
Procedures (number)	8	Score for getting credit (0–100) Strength of legal rights index (0–12)	85.00 12	Time to export	88.75
Time (days)	12	Depth of credit information index (0-8)	5	Documentary compliance (hours)	5
Cost (% of income per capita) Minimum capital (% of income per capita)	1.3 0.0	Credit bureau coverage (% of adults) Credit registry coverage (% of adults)	0.0 56.6	Border compliance (hours) Cost to export	8
Williman Capital (70 of income per capita)	0.0	credit registry coverage (70 or addits)	30.0	Documentary compliance (US\$)	67
Dealing with construction permits (rank)	75	Protecting minority investors (rank)	57	Border compliance (US\$)	158
Score for dealing with construction permits (0–100) Procedures (number)	70.88 8	Score for protecting minority investors (0–100) Extent of disclosure index (0–10)	61.67 5	Time to import Documentary compliance (hours)	10
Time (days)	152	Extent of director liability index (0-10)	8	Border compliance (hours)	23
Cost (% of warehouse value)	9.6	Ease of shareholder suits index (0–10)	6 6	Cost to import	100
Building quality control index (0–15)	12.0	Extent of shareholder rights index (0–10) Extent of ownership and control index (0–10)	3	Documentary compliance (US\$) Border compliance (US\$)	306
Getting electricity (rank)	134	Extent of corporate transparency index (0–10)	9		
Score for getting electricity (0–100) Procedures (number)	59.19 7	Paying taxes (rank)	68	Enforcing contracts (rank) Score for enforcing contracts (0–100)	44 66.75
Time (days)	142	Score for paying taxes (0–100)	76.67	Time (days)	545
Cost (% of income per capita) Reliability of supply and transparency of tariffs index (0–8)	418.7 5	Payments (number per year) Time (hours per year)	18 300	Cost (% of claim value) Quality of judicial processes index (0–18)	25.7 11.5
heliability of supply and transparency of tariffs index (0–6)	3	Total tax and contribution rate (% of profit)	22.2	Quality of Judicial processes fildex (0–16)	11.5
Registering property (rank)	76	Postfiling index (0–100)	70.49	Resolving insolvency (rank)	43
Score for registering property (0–100) Procedures (number)	65.78 6			Score for resolving insolvency (0–100) Time (years)	65.99 1.4
Time (days)	69			Cost (% of estate)	8.0
Cost (% of property value) Quality of land administration index (0–30)	3.2 17.5			Recovery rate (cents on the dollar) Strength of insolvency framework index (0–16)	50.0 12.5
	17.3	Belieff France O Namely Africa		,	
MOROCCO Ease of doing business rank (1–190)	60	Middle East & North Africa Ease of doing business score (0–100)	71.02	GNI per capita (US\$) Population	2,863 35,739,580
✓ Starting a business (rank)	34	Getting credit (rank)	112	✓ Trading across borders (rank)	62
Score for starting a business (0–100)	92.99	Score for getting credit (0–100)	45.00	Score for trading across borders (0–100)	83.58
Procedures (number)	4	Strength of legal rights index (0–12)	2	Time to export	20
Time (days) Cost (% of income per capita)	9 3.7	Depth of credit information index (0–8) Credit bureau coverage (% of adults)	7 29.0	Documentary compliance (hours) Border compliance (hours)	26 11
Minimum capital (% of income per capita)	0.0	Credit registry coverage (% of adults)	0.0	Cost to export	
Dealing with construction permits (rank)	18	Protecting minority investors (rank)	64	Documentary compliance (US\$) Border compliance (US\$)	107 156
Score for dealing with construction permits (0–100)	79.94	Score for protecting minority investors (0–100)	60.00	Time to import	150
Procedures (number)	13	Extent of disclosure index (0–10)	9	Documentary compliance (hours)	26
Time (days) Cost (% of warehouse value)	88 3.4	Extent of director liability index (0–10) Ease of shareholder suits index (0–10)	2 7	Border compliance (hours) Cost to import	65
Building quality control index (0–15)	13.0	Extent of shareholder rights index (0-10)	6	Documentary compliance (US\$)	116
Getting electricity (rank)	59	Extent of ownership and control index (0–10) Extent of corporate transparency index (0–10)	5 7	Border compliance (US\$)	228
Score for getting electricity (0–100)	81.34			Enforcing contracts (rank)	68
Procedures (number)	5	Paying taxes (rank)	25	Score for enforcing contracts (0–100)	60.93
Time (days) Cost (% of income per capita)	44 1,417.4	Score for paying taxes (0–100) Payments (number per year)	85.72 6	Time (days) Cost (% of claim value)	510 26.5
Reliability of supply and transparency of tariffs index (0–8)	7	Time (hours per year)	155	Quality of judicial processes index (0–18)	8.0
Posictoring property (real)	68	Total tax and contribution rate (% of profit) Postfiling index (0—100)	49.8 98.62	Posolving insolvency (cont.)	71
✓ Registering property (rank) Score for registering property (0−100)	67.86	r ostilling index (0–100)	98.02	Resolving insolvency (rank) Score for resolving insolvency (0–100)	52.84
Procedures (number)	6			Time (years)	3.5
Time (days) Cost (% of property value)	20.5 6.4			Cost (% of estate) Recovery rate (cents on the dollar)	18.0 28.5
Quality of land administration index (0–30)	19.5			Strength of insolvency framework index (0–16)	12.0
		oss city of an aconomy though for 11 aconomies th			

✗ Change making it more difficult to do business

	MOZAMBIQUE		Sub-Saharan Africa		GNI per capita (US\$)	420
	Ease of doing business rank (1–190)	135	Ease of doing business score (0–100)	55.53	Population	29,668,834
×	Starting a business (rank)	174	Getting credit (rank)	161	Trading across borders (rank)	91
	Score for starting a business (0–100)	67.56	Score for getting credit (0–100)	25.00	Score for trading across borders (0–100)	73.84
	Procedures (number)	10 17	Strength of legal rights index (0–12)	1 4	Time to export	36
	Time (days) Cost (% of income per capita)	120.5	Depth of credit information index (0–8) Credit bureau coverage (% of adults)	0.0	Documentary compliance (hours) Border compliance (hours)	66
	Minimum capital (% of income per capita)	0.0	Credit registry coverage (% of adults)	7.3	Cost to export	00
					Documentary compliance (US\$)	160
	Dealing with construction permits (rank) Score for dealing with construction permits (0–100)	72.57	Protecting minority investors (rank) Score for protecting minority investors (0–100)	140 41.67	Border compliance (US\$) Time to import	602
	Procedures (number)	11	Extent of disclosure index (0–10)	5	Documentary compliance (hours)	16
	Time (days)	118	Extent of director liability index (0-10)	4	Border compliance (hours)	9
	Cost (% of warehouse value) Building quality control index (0–15)	6.5 11.0	Ease of shareholder suits index (0–10) Extent of shareholder rights index (0–10)	7 6	Cost to import Documentary compliance (US\$)	60
	Building quality control index (0–15)	11.0	Extent of smareholder rights index (0–10) Extent of ownership and control index (0–10)	2	Border compliance (US\$)	399
V	Getting electricity (rank)	100	Extent of corporate transparency index (0-10)	1		
	Score for getting electricity (0–100)	71.02 4	Devine tours (van)	125	Enforcing contracts (rank) Score for enforcing contracts (0–100)	167 39.78
	Procedures (number) Time (days)	40	✓ Paying taxes (rank) Score for paying taxes (0–100)	64.04	Time (days)	950
	Cost (% of income per capita)	3,214.4	Payments (number per year)	37	Cost (% of claim value)	53.3
	Reliability of supply and transparency of tariffs index (0–8)	4	Time (hours per year)	200	Quality of judicial processes index (0–18)	8.5
	Registering property (rank)	133	Total tax and contribution rate (% of profit) Postfiling index (0–100)	36.1 50.19	Resolving insolvency (rank)	84
	Score for registering property (0–100)	52.94	r ostilling mack (o 100)	30.13	Score for resolving insolvency (0–100)	46.89
	Procedures (number)	8			Time (years)	1.5
	Time (days)	43			Cost (% of estate)	20.5
	Cost (% of property value) Quality of land administration index (0–30)	5.2 7.5			Recovery rate (cents on the dollar) Strength of insolvency framework index (0–16)	29.1 10.0
		7.5	Fort Asia O Books		<u> </u>	
	MYANMAR Ease of doing business rank (1–190)	171	East Asia & Pacific Ease of doing business score (0–100)	44.72	GNI per capita (US\$) Population	1,190 53,370,609
					•	
V	Starting a business (rank) Score for starting a business (0–100)	77.33	Getting credit (rank) Score for getting credit (0–100)	178 10.00	Trading across borders (rank) Score for trading across borders (0–100)	168 47.67
	Procedures (number)	12	Strength of legal rights index (0–12)	2	Time to export	47.07
	Time (days)	14	Depth of credit information index (0-8)	0	Documentary compliance (hours)	144
	Cost (% of income per capita) Minimum capital (% of income per capita)	24.8 0.0	Credit bureau coverage (% of adults)	0.0	Border compliance (hours) Cost to export	142
	Millimum capital (% of income per capita)	0.0	Credit registry coverage (% of adults)	0.0	Documentary compliance (US\$)	140
	Dealing with construction permits (rank)	81	Protecting minority investors (rank)	185	Border compliance (US\$)	432
	Score for dealing with construction permits (0–100)	70.35	Score for protecting minority investors (0–100)	25.00	Time to import	40
	Procedures (number) Time (days)	15 95	Extent of disclosure index (0–10) Extent of director liability index (0–10)	3	Documentary compliance (hours) Border compliance (hours)	48 230
	Cost (% of warehouse value)	3.7	Ease of shareholder suits index (0–10)	3	Cost to import	250
	Building quality control index (0–15)	9.0	Extent of shareholder rights index (0–10)	5	Documentary compliance (US\$)	210
.,	Getting electricity (rank)	144	Extent of ownership and control index (0–10) Extent of corporate transparency index (0–10)	1 3	Border compliance (US\$)	457
•	Score for getting electricity (0–100)	55.67	Extent of corporate transparency index (o 10)	3	Enforcing contracts (rank)	188
	Procedures (number)	6	Paying taxes (rank)	126	Score for enforcing contracts (0–100)	24.53
	Time (days) Cost (% of income per capita)	77 1,147.0	Score for paying taxes (0–100) Payments (number per year)	63.94 31	Time (days) Cost (% of claim value)	1,160 51.5
	Reliability of supply and transparency of tariffs index (0–8)	1,147.0	Time (hours per year)	282	Quality of judicial processes index (0–18)	3.0
			Total tax and contribution rate (% of profit)	31.2		
	Registering property (rank) Score for registering property (0–100)	136 52.30	Postfiling index (0–100)	45.54	Resolving insolvency (rank) Score for resolving insolvency (0–100)	164 20.39
	Procedures (number)	6			Time (years)	5.0
	Time (days)	85			Cost (% of estate)	18.0
	Cost (% of property value)	4.1			Recovery rate (cents on the dollar)	14.7
	Quality of land administration index (0–30)	5.5			Strength of insolvency framework index (0–16)	4.0
	NAMIBIA Ease of doing business rank (1–190)	107	Sub-Saharan Africa Ease of doing business score (0–100)	60.53	GNI per capita (US\$) Population	4,600 2,533,794
					•	
	Starting a business (rank) Score for starting a business (0–100)	172 69.06	Getting credit (rank) Score for getting credit (0–100)	73 60.00	Trading across borders (rank) Score for trading across borders (0–100)	136 61.47
	Procedures (number)	10	Strength of legal rights index (0–12)	5	Time to export	01.47
	Time (days)	66	Depth of credit information index (0-8)	7	Documentary compliance (hours)	90
	Cost (% of income per capita)	10.0	Credit bureau coverage (% of adults)	60.8	Border compliance (hours)	120
	Minimum capital (% of income per capita)	0.0	Credit registry coverage (% of adults)	0.0	Cost to export Documentary compliance (US\$)	348
	Dealing with construction permits (rank)	83	Protecting minority investors (rank)	99	Border compliance (US\$)	745
	Score for dealing with construction permits (0–100)	69.79	Score for protecting minority investors (0–100)	51.67	Time to import	2
	Procedures (number) Time (days)	12 160	Extent of disclosure index (0–10) Extent of director liability index (0–10)	5 5	Documentary compliance (hours) Border compliance (hours)	3 6
	Cost (% of warehouse value)	2.2	Ease of shareholder suits index (0-10)	6	Cost to import	
	Building quality control index (0–15)	8.5	Extent of shareholder rights index (0–10)	4	Documentary compliance (US\$)	63
	Getting electricity (rank)	71	Extent of ownership and control index (0–10) Extent of corporate transparency index (0–10)	3 8	Border compliance (US\$)	145
	Score for getting electricity (0–100)	78.25	extent of corporate durisparency mack (o 10)		Enforcing contracts (rank)	58
	Procedures (number)	6	Paying taxes (rank)	81	Score for enforcing contracts (0–100)	63.44
	Time (days) Cost (% of income per capita)	37 304.4	Score for paying taxes (0–100) Payments (number per year)	74.52 27	Time (days) Cost (% of claim value)	460 35.8
	Reliability of supply and transparency of tariffs index (0–8)	304.4	Time (hours per year)	302	Quality of judicial processes index (0–18)	10.5
			Total tax and contribution rate (% of profit)	20.7		
	Registering property (rank)	174	Postfiling index (0–100)	77.17	Resolving insolvency (rank)	125
	Score for registering property (0–100) Procedures (number)	40.19 8			Score for resolving insolvency (0–100) Time (years)	36.97 2.5
	Time (days)	44			Cost (% of estate)	14.5
	Cost (% of property value)	13.8			Recovery rate (cents on the dollar)	33.8
	Quality of land administration index (0–30)	9.5			Strength of insolvency framework index (0–16)	6.0

NEPAL		South Asia	Netoriii iilakiilg it eas	GNI per capita (US\$)	790
Ease of doing business rank (1–190)	110	Ease of doing business score (0–100)	59.63	Population	29,304,998
Starting a business (rank)	107	Getting credit (rank)	99	Trading across borders (rank)	82
Score for starting a business (0–100)	84.38	Score for getting credit (0–100)	50.00	Score for trading across borders (0–100)	77.17
Procedures (number) Time (days)	7 16.5	Strength of legal rights index (0–12) Depth of credit information index (0–8)	10 0	Time to export Documentary compliance (hours)	43
Cost (% of income per capita)	22.2	Credit bureau coverage (% of adults)	2.7	Border compliance (hours)	56
Minimum capital (% of income per capita)	0.0	Credit registry coverage (% of adults)	0.0	Cost to export	
Dealine with a section of the first	1.10	Don't still a self-resident investment (self-)	72	Documentary compliance (US\$)	110
Score for dealing with construction permits (rank) Score for dealing with construction permits (0–100)	148 57.99	Protecting minority investors (rank) Score for protecting minority investors (0–100)	72 58.33	Border compliance (US\$) Time to import	288
Procedures (number)	12	Extent of disclosure index (0–10)	6	Documentary compliance (hours)	48
Time (days)	117	Extent of director liability index (0-10)	1	Border compliance (hours)	61
Cost (% of warehouse value)	14.8	Ease of shareholder suits index (0–10)	9 7	Cost to import	90
Building quality control index (0–15)	9.0	Extent of shareholder rights index (0–10) Extent of ownership and control index (0–10)	6	Documentary compliance (US\$) Border compliance (US\$)	80 190
Getting electricity (rank)	137	Extent of corporate transparency index (0–10)	6	border compilaries (654)	.50
Score for getting electricity (0–100)	58.28			Enforcing contracts (rank)	154
Procedures (number) Time (days)	5 70	X Paying taxes (rank) Score for paying taxes (0–100)	158 52.87	Score for enforcing contracts (0–100) Time (days)	45.26 910
Cost (% of income per capita)	885.5	Payments (number per year)	39	Cost (% of claim value)	26.8
Reliability of supply and transparency of tariffs index (0–8)	0	Time (hours per year)	353	Quality of judicial processes index (0–18)	5.5
		Total tax and contribution rate (% of profit)	36.7		
Registering property (rank)	88	Postfiling index (0–100)	33.35	Resolving insolvency (rank)	83
Score for registering property (0–100)	64.86			Score for resolving insolvency (0–100)	47.16
Procedures (number) Time (days)	4 6			Time (years) Cost (% of estate)	2.0 9.0
Cost (% of property value)	4.7			Recovery rate (cents on the dollar)	41.2
Quality of land administration index (0-30)	5.5			Strength of insolvency framework index (0–16)	8.0
NETHERLANDS		OECD high income		GNI per capita (US\$)	46,180
Ease of doing business rank (1–190)	36	Ease of doing business score (0–100)	76.04	Population	17,132,854
Starting a business (rank)	22	Getting credit (rank)	112	Trading across borders (rank)	1
Score for starting a business (0–100)	94.31	Score for getting credit (0–100)	45.00	Score for trading across borders (0–100)	100.00
Procedures (number)	4	Strength of legal rights index (0–12)	2	Time to export	
Time (days)	3.5	Depth of credit information index (0–8)	7	Documentary compliance (hours)	1
Cost (% of income per capita) Minimum capital (% of income per capita)	4.2 0.0	Credit bureau coverage (% of adults)	95.8 0.0	Border compliance (hours) Cost to export	0
Willimum Capital (% of income per capita)	0.0	Credit registry coverage (% of adults)	0.0	Documentary compliance (US\$)	0
Dealing with construction permits (rank)	84	Protecting minority investors (rank)	72	Border compliance (US\$)	0
Score for dealing with construction permits (0–100)	69.36	Score for protecting minority investors (0–100)	58.33	Time to import	
Procedures (number)	13	Extent of disclosure index (0–10)	4	Documentary compliance (hours)	1
Time (days) Cost (% of warehouse value)	161 3.7	Extent of director liability index (0–10) Ease of shareholder suits index (0–10)	4 6	Border compliance (hours) Cost to import	0
Building quality control index (0–15)	10.0	Extent of shareholder rights index (0–10)	6	Documentary compliance (US\$)	0
		Extent of ownership and control index (0-10)	7	Border compliance (US\$)	0
Getting electricity (rank)	56	Extent of corporate transparency index (0–10)	8		
Score for getting electricity (0–100) Procedures (number)	81.58 5	Paying taxes (rank)	21	Enforcing contracts (rank) Score for enforcing contracts (0–100)	74 59.94
Time (days)	110	Score for paying taxes (0–100)	87.58	Time (days)	59.94
Cost (% of income per capita)	28.1	Payments (number per year)	9	Cost (% of claim value)	23.9
Reliability of supply and transparency of tariffs index (0-8)	8	Time (hours per year)	119	Quality of judicial processes index (0–18)	7.0
Bogistoving property (rapk)	31	Total tax and contribution rate (% of profit) Postfiling index (0–100)	40.8 91.95	Pacalying incolvency (carly)	7
Registering property (rank) Score for registering property (0–100)	80.05	Postning index (0–100)	91.95	Resolving insolvency (rank) Score for resolving insolvency (0–100)	84.28
Procedures (number)	5			Time (years)	1.1
Time (days)	2.5			Cost (% of estate)	3.5
Cost (% of property value)	6.1			Recovery rate (cents on the dollar)	89.8
Quality of land administration index (0–30)	28.5			Strength of insolvency framework index (0–16)	11.5
NEW ZEALAND Ease of doing business rank (1–190)	1	OECD high income Ease of doing business score (0–100)	86.59	GNI per capita (US\$) Population	38,970 4,793,900
(· · · · · · · · · · · · · · · · ·	'		00.59	1	1,100,000
Starting a business (rank)	1	Getting credit (rank)	100.00	Trading across borders (rank)	60
Score for starting a business (0–100) Procedures (number)	99.98 1	Score for getting credit (0–100) Strength of legal rights index (0–12)	100.00 12	Score for trading across borders (0–100) Time to export	84.63
Time (days)	0.5	Depth of credit information index (0–8)	8	Documentary compliance (hours)	3
Cost (% of income per capita)	0.2	Credit bureau coverage (% of adults)	100.0	Border compliance (hours)	37
Minimum capital (% of income per capita)	0.0	Credit registry coverage (% of adults)	0.0	Cost to export	
Dealing with construction permits (rank)	6	Protecting minority investors (rank)	2	Documentary compliance (US\$) Border compliance (US\$)	67 337
Score for dealing with construction permits (0–100)	86.40	Score for protecting minority investors (0–100)	81.67	Time to import	337
Procedures (number)	11	Extent of disclosure index (0–10)	10	Documentary compliance (hours)	1
Time (days)	93	Extent of director liability index (0-10)	9	Border compliance (hours)	25
Cost (% of warehouse value)	2.2	Ease of shareholder suits index (0–10)	9 7	Cost to import	90
Building quality control index (0–15)	15.0	Extent of shareholder rights index (0–10) Extent of ownership and control index (0–10)	7	Documentary compliance (US\$) Border compliance (US\$)	80 367
Getting electricity (rank)	45	Extent of comporate transparency index (0–10)	7	comprisince (004)	507
Score for getting electricity (0–100)	83.98			Enforcing contracts (rank)	21
Procedures (number)	5	Paying taxes (rank)	10	Score for enforcing contracts (0–100)	71.48
Time (days) Cost (% of income per capita)	58 68.0	Score for paying taxes (0–100) Payments (number per year)	91.08 7	Time (days) Cost (% of claim value)	216 27.2
COSC 170 OF INCOME DEL CADILA?	08.0 7	Time (hours per year)	140	Quality of judicial processes index (0–18)	9.5
		Total tax and contribution rate (% of profit)	34.6	,	3.3
Reliability of supply and transparency of tariffs index (0–8)					
Reliability of supply and transparency of tariffs index (0–8) Registering property (rank)	1	Postfiling index (0–100)	96.90	Resolving insolvency (rank)	31
Reliability of supply and transparency of tariffs index (0–8) Registering property (rank) Score for registering property (0–100)	1 94.89			Score for resolving insolvency (0–100)	71.81
Reliability of supply and transparency of tariffs index (0–8) Registering property (rank) Score for registering property (0–100) Procedures (number)	1			Score for resolving insolvency (0–100) Time (years)	71.81 1.3
Reliability of supply and transparency of tariffs index (0–8) Registering property (rank) Score for registering property (0–100)	94.89 2			Score for resolving insolvency (0–100)	71.81

✗ Change making it more difficult to do business

Score for starting a business (0–100) 79.84 Score for getting credit (0–100) 50.00 Score for tradi Procedures (number) 7 Strength of legal rights index (0–12) 2 Time to expor Time (days) 14 Depth of credit information index (0–8) 8 Documentary Cost (% of income per capita) 63.6 Credit bureau coverage (% of adults) 59.5 Border compli Minimum capital (% of income per capita) 0.0 Credit registry coverage (% of adults) 21.7 Cost to expor Documentary Cost (% of income per capita) 177 Protecting minority investors (rank) 168 Border compli Score for dealing with construction permits (rank) 46.58 Score for protecting minority investors (0–100) 35.00 Time to impor	
Score for starting a business (0–100) 79.84 Score for getting credit (0–100) 50.00 Score for tradi Procedures (number) 7 Strength of legal rights index (0–12) 2 Time to expor Time (days) 14 Depth of credit information index (0–8) 8 Documentary Cost (% of income per capita) 63.6 Credit bureau coverage (% of adults) 59.5 Border compli Minimum capital (% of income per capita) 0.0 Credit registry coverage (% of adults) 21.7 Cost to expor Documentary Dealing with construction permits (rank) 177 Protecting minority investors (rank) 168 Border compli Score for dealing with construction permits (0–100) 46.58 Score for protecting minority investors (0–100) 35.00 Time to impor Procedures (number) 18 Extent of disclosure index (0–10) 1 Documentary	6,217,581
Procedures (number) 7 Strength of legal rights index (0–12) 2 Time to expor Time (days) 14 Depth of credit information index (0–8) 8 Documentary Cost (% of income per capita) 63.6 Credit bureau coverage (% of adults) 59.5 Border compli Minimum capital (% of income per capita) 0.0 Credit registry coverage (% of adults) 21.7 Cost to expor Documentary Dealing with construction permits (rank) 177 Protecting minority investors (rank) 168 Border compli Score for dealing with construction permits (0–100) 46.58 Score for protecting minority investors (0–100) 35.00 Time to import Procedures (number) 18 Extent of disclosure index (0–10) 1 Documentary	oss borders (rank) 85 ing across borders (0–100) 76.99
Cost (% of income per capita) 63.6 Credit bureau coverage (% of adults) 59.5 Border compli Minimum capital (% of income per capita) 0.0 Credit registry coverage (% of adults) 21.7 Cost to export Documentary Dealing with construction permits (rank) 177 Protecting minority investors (rank) 168 Score for dealing with construction permits (0–100) 46.58 Score for protecting minority investors (0–100) 35.00 Time to import Procedures (number) 18 Extent of disclosure index (0–10) 1 Documentary	
Minimum capital (% of income per capita) Dealing with construction permits (rank) Score for dealing with construction permits (0-100) Procedures (number) 18 Extent of disclosure index (0-10) Credit registry coverage (% of adults) 21.7 Cost to export Documentary Protecting minority investors (rank) 168 Border compliance Time to import Documentary Procedures (number) 18 Extent of disclosure index (0-10) 10 Documentary	compliance (hours) 48 ance (hours) 72
Dealing with construction permits (rank) 177 Protecting minority investors (rank) 168 Border compliance of protecting minority investors (rank) Score for dealing with construction permits (0–100) 46.58 Score for protecting minority investors (0–100) 35.00 Time to import investors (number) Procedures (number) 18 Extent of disclosure index (0–10) 1 Documentary	
Score for dealing with construction permits (0–100) 46.58 Score for protecting minority investors (0–100) 35.00 Time to impore Procedures (number) 18 Extent of disclosure index (0–10) 1 Documentary	compliance (US\$) 47
Procedures (number) 18 Extent of disclosure index (0–10) 1 Documentary	
IIME (GAVS) //5 EXTENT OT OIFECTOR HADHITV INDEX (U=10) 5 KORDER COMDIS	compliance (hours) 16
Cost (% of warehouse value) 5.5 Ease of shareholder suits index (0–10) 6 Cost to impor	
Building quality control index (0-15) 3.5 Extent of shareholder rights index (0-10) 4 Documentary	compliance (US\$) 86
Extent of ownership and control index (0–10) 1 Border compli Getting electricity (rank) 110 Extent of corporate transparency index (0–10) 4	ance (US\$) 400
Score for getting electricity (0–100) 68.39	ontracts (rank) 87
Procedures (number) 6 Paying taxes (rank) 160 Score for enfo Time (days) 55 Score for paying taxes (0–100) 52.69 Time (days)	rcing contracts (0–100) 58.58 490
Cost (% of income per capita) 838.7 Payments (number per year) 43 Cost (% of cla	im value) 26.8
Reliability of supply and transparency of tariffs index (0–8) 4 Time (hours per year) 201 Quality of judi Total tax and contribution rate (% of profit) 60.6	icial processes index (0–18) 6.5
	solvency (rank) 106
	lving insolvency (0–100) 41.13
Procedures (number) 9 Time (years) Time (days) 56 Cost (% of es	2.2 tate) 14.5
Cost (% of property value) 6.0 Recovery rate	(cents on the dollar) 35.8
	solvency framework index (0–16) 7.0
NIGER Sub-Saharan Africa GNI per ca Ease of doing business rank (1–190) 143 Ease of doing business score (0–100) 53.72 Population	pita (US\$) 360 21,477,348
	oss borders (rank) 124 ing across borders (0–100) 65.40
Procedures (number) 3 Strength of legal rights index (0–12) 6 Time to expor	t
Time (days) 7 Depth of credit information index (0–8) 0 Documentary Cost (% of income per capita) 8.1 Credit bureau coverage (% of adults) 0.5 Border compli	compliance (hours) 51 ance (hours) 48
Minimum capital (% of income per capita) 11.6 Credit registry coverage (% of adults) 0.3 Cost to expor	t
✓ Dealing with construction permits (rank) 158 Protecting minority investors (rank) 149 Border compli	compliance (US\$) 39 ance (US\$) 391
Score for dealing with construction permits (0–100) 55.81 Score for dealing with construction permits (0–100) 40.00 Time to import	
	compliance (hours) 156 ance (hours) 78
Time (days) 91 Extent of director liability index (0–10) 1 Border compli Cost (% of warehouse value) 11.6 Ease of shareholder suits index (0–10) 5 Cost to impor	
	compliance (US\$) 282
Extent of ownership and control index (0–10) 3 Border compli Getting electricity (rank) 162 Extent of corporate transparency index (0–10) 4	ance (US\$) 462
Score for getting electricity (0−100) 48.51 ✓ Enforcing co	ontracts (rank) 119
Procedures (number) 4 Paying taxes (rank) 161 Score for enfo Time (days) 68 Score for paying taxes (0–100) 52.49 Time (days)	rcing contracts (0–100) 53.77 380
Cost (% of income per capita) 5,470.9 Payments (number per year) 41 Cost (% of cla	im value) 52.6
Reliability of supply and transparency of tariffs index (0–8) 0 Time (hours per year) 270 Quality of judi Total tax and contribution rate (% of profit) 47.3	icial processes index (0–18) 7.5
✓ Registering property (rank) 111 Postfiling index (0-100) 38.02 Resolving in	solvency (rank) 114
Score for registering property (0–100) 58.06 Procedures (number) 4 Time (years)	lving insolvency (0–100) 39.44 5.0
Time (days) 13 Cost (% of es	tate) 18.0
Cost (% of property value) 7.6 Recovery rate	(cents on the dollar) 21.0 solvency framework index (0–16) 9.0
Quality of land administration index (0–30) 4.0 Strength of in	100 000 211
	190,880,311
Quality of land administration index (0–30) A.0 Sub-Saharan Africa Ease of doing business rank (1–190) A.0 Sub-Saharan Africa GNI per car Ease of doing business score (0–100) 52.89 Population	
Quality of land administration index (0–30) NIGERIA Ease of doing business rank (1–190) V Starting a business (rank) Score for starting a business (0–100) Steps that a sub-Saharan Africa Ease of doing business score (0–100) Getting credit (rank) Score for getting credit (1–100) Starting a business (0–100)	nss borders (rank) 182 ng across borders (0–100) 23.08
Quality of land administration index (0–30) NIGERIA Sub-Saharan Africa Ease of doing business rank (1–190) 146 Ease of doing business score (0–100) Starting a business (rank) Score for starting a business (0–100) 82.97 Score for getting credit (0–100) Procedures (number) 85 Strength of in Students (0–100) Starting a business (0–100) 82.97 Score for getting credit (0–100) Score for trading across (0–100)	ses borders (rank) 182 ing across borders (0–100) 23.08
Quality of land administration index (0–30) NIGERIA Ease of doing business rank (1–190) 146 Ease of doing business score (0–100) Starting a business (rank) Score for starting a business (0–100) 82.97 Score for getting credit (0–100) 85.00 Score for starting a business (0–100) 85.00 Score for starting a business (0–100) 85.00 Score for getting credit (0–100) Procedures (number) 10.9 Strength of legal rights index (0–12) Time (days) Cost (% of income per capita) 27.6 Credit bureau coverage (% of adults) Strength of index (0–10) Strength	sos borders (rank) 182 ing across borders (0–100) 23.08 t t compliance (hours) 119 ance (hours) 135.4
Quality of land administration index (0–30) NIGERIA Ease of doing business rank (1–190) 146 Ease of doing business score (0–100) Starting a business (rank) Store for starting a business (0–100) Procedures (number) 100 Strength of income per capita) 27.6 Credit registry coverage (% of adults) Strength of income per capita) 10.9 Strength of land administration index (0–30) Strength (0–100) Strength of income per capita) 10.9 Depth of credit information index (0–8) Minimum capital (% of income per capita) 0.0 Credit registry coverage (% of adults) 0.8 Strength of income per capita) 10.9 Strength of lead in information index (0–8) Strength of income per capita) 10.9 Strength of income per capita	ss borders (rank) 182 ing across borders (0–100) 23.08 t t compliance (hours) 119 ance (hours) 135.4 t t
Quality of land administration index (0–30) NIGERIA Ease of doing business rank (1–190) 146 Ease of doing business score (0–100) Starting a business (rank) Score for starting a business (0–100) Procedures (number) 120 Score for getting credit (10–100) Score for starting a business (0–100) 82.97 Score for getting credit (0–100) Procedures (number) 18.5 Strength of ind Score for getting credit (0–100) Procedures (number) 18.5 Strength of ind Score for getting credit (0–100) Score for getting credit (0–100) Score for tradi Frocedures (number) 9 Time to expor Cost (% of income per capita) Minimum capital (% of income per capita) No Credit registry coverage (% of adults) Dealing with construction permits (rank) 149 Protecting minority investors (rank) 38 Strength of income	sss borders (rank) 182 ing across borders (0–100) 23.08 t 119 compliance (hours) 135.4 t 250 compliance (US\$) 250 ance (US\$) 785.7
Quality of land administration index (0–30) NIGERIA Ease of doing business rank (1–190) 146 Ease of doing business score (0–100) Starting a business (rank) Score for starting a business (0–100) Procedures (number) 120 Stere for getting credit (rank) Stere for getting credit (0–100) 82.97 Score for getting credit (0–100) 85.00 Score for tradit procedures (number) 10.9 Depth of credit information index (0–2) Minimum capital (% of income per capita) Dealing with construction permits (rank) 149 Protecting minority investors (ank) Stength of lagal rights index (0–12) Procedures (0–12) Stength of legal rights index	sss borders (rank) 182 ing across borders (0–100) 23.08 t 1 compliance (hours) 119 ance (hours) 135.4 t 250 compliance (US\$) 250 ance (US\$) 785.7 t 1
Quality of land administration index (0–30) NIGERIA Ease of doing business rank (1–190) 146 Ease of doing business score (0–100) Starting a business (rank) Score for starting a business (0–100) Procedures (number) 120 Stere for getting credit (rank) Stere for getting credit (0–100) 82.97 Score for getting credit (0–100) 85.00 Score for tradit procedures (number) 10.9 Depth of credit information index (0–2) Minimum capital (% of income per capita) Dealing with construction permits (rank) 149 Protecting minority investors (ank) Stength of lagal rights index (0–12) Procedures (0–12) Stength of legal rights index	oss borders (rank) 182 ing across borders (0–100) 23.08 t 23.08 t compliance (hours) 119 ance (hours) 135.4 t 250 ance (US\$) 785.7 t 785.7 t 785.7 t 144
Quality of land administration index (0–30) NIGERIA Ease of doing business rank (1–190) 146 Ease of doing business score (0–100) Starting a business (rank) 120 Getting credit (rank) Score for starting a business (0–100) 82.97 Score for getting credit (0–100) 85.00 Score for starting a business (0–100) 85.00 Score for starting a business (0–100) 85.00 Score for getting credit (0–100) Procedures (number) 10.9 Depth of credit information index (0–8) Minimum capital (% of income per capita) Cost (% of income per capita) Dealing with construction permits (rank) Score for dealing with construction permits (vank) Procedures (number) 149 Protecting minority investors (rank) Score for dealing with construction permits (0–100) 57.84 Score for protecting minority investors (0–100) Frocedures (number) 16.1 Extent of disclosure index (0–10) 7 Documentary Image (days) 110.2 Extent of director liability index (0–10) 7 Cost to import Co	sss borders (rank) 182 ing across borders (0–100) 23.08 t 23.08 t compliance (hours) 119 ance (hours) 135.4 t compliance (US\$) 250 ance (US\$) 785.7 t compliance (hours) 144 ance (hours) 263.7 t 144
Quality of land administration index (0–30) NIGERIA Ease of doing business rank (1–190) 146 Ease of doing business score (0–100) Starting a business (rank) 120 Getting credit (rank) Score for starting a business (0–100) 82.97 Score for getting credit (0–100) 85.00 Score for starting a business (0–100) 85.00 Score for starting a business (0–100) 85.00 Score for getting credit (0–100) Procedures (number) 10.9 Depth of credit information index (0–8) Minimum capital (% of income per capita) Cost (% of income per capita) Dealing with construction permits (rank) Score for dealing with construction permits (vank) Procedures (number) 149 Protecting minority investors (rank) Score for dealing with construction permits (0–100) 57.84 Score for protecting minority investors (0–100) Frocedures (number) 16.1 Extent of disclosure index (0–10) 7 Documentary Image (days) 110.2 Extent of director liability index (0–10) 7 Cost to import Co	ss borders (rank) 182 ing across borders (0–100) 23.08 t 23.08 t compliance (hours) 119 ance (hours) 135.4 t 250 compliance (US\$) 785.7 t 263.7 t 263.7 t 263.7 t 564.3
Quality of land administration index (0–30) NIGERIA Ease of doing business rank (1–190) 146 Ease of doing business score (0–100) Starting a business (rank) Score for starting a business (0–100) 82.97 Score for getting credit (nank) Procedures (number) 109 Depth of credit information index (0–8) Minimum capital (% of income per capita) Score for getting credit output (namber) Credit registry coverage (% of adults) 11.0 Border compliant (% of income per capita) Cost (% of income per capita) Dealing with construction permits (rank) Score for dealing with construction permits (0–100) Score for protecting minority investors (0–100) Score for disclosure index (0–10) Time (days) 110.2 Extent of director liability index (0–10) To Border complication permits (0–10) Building quality control index (0–15) Extent of shareholder rights index (0–10) Extent of ownership and control index (0–10) Extent of ownership and control index (0–10) Setting detring business score (0–100) Score for getting electricity (rank) Strength of director liability index (0–10) Setting detring business score (0–100) Steptn of ownership and control index (0–10) Setting detring business (0–100) Steptn of ownership and control index (0–10) Setting detring business (0–100) Steptn of corp	sss borders (rank) 182 ing across borders (0–100) 23.08 t 119 compliance (hours) 135.4 t 250 compliance (US\$) 785.7 t 144 compliance (hours) 144 ance (hours) 263.7 t 15 compliance (US\$) 564.3 ance (US\$) 1076.8
Quality of land administration index (0–30) NIGERIA Ease of doing business rank (1–190) 146 Ease of doing business score (0–100) 52.89 Population Starting a business (rank) Score for starting a business (0–100) 82.97 Score for getting credit (0–100) 85.00 Score for starting a business (0–100) 85.00 Score for getting credit (0–100) Score for getting getting credit (0–100) Score for getting getting credit (0–100) Score for dealing with construction permits (rank) Score for dealing with construction permits (0–100) Score for getting electricity (0–100) Score for getting electricity (0–100) Sulfance Credit (nank) Score for getting electricity (0–100) Sulfance Credit (ss borders (rank) 182 ing across borders (0–100) 23.08 t 23.08 t compliance (hours) 119 ance (hours) 135.4 t 250 compliance (US\$) 785.7 t 263.7 t 263.7 t 564.3 ance (US\$) 564.3 ance (US\$) 1076.8 contracts (rank) 92
Quality of land administration index (0–30) NIGERIA Ease of doing business rank (1–190) 146 Ease of doing business score (0–100) Starting a business (rank) Score for starting a business (rank) Procedures (number) 120 Score for getting credit (n–100) Score for getting credit (n–100) Procedures (number) 130 Score for getting credit (n–100) Popeth of credit information index (0–12) Ilime (days) 10.9 Depth of credit information index (0–8) Minimum capital (% of income per capita) Score for getting under the construction permits (rank) Score for dealing with construction permits (rank) Score for dealing with construction permits (n–100) Procedures (number) 16.1 Extent of disclosure index (0–10) Building quality control index (0–15) Extent of shareholder rights index (0–10) Score for getting electricity (rank) Score for getting electricity (rank) Score for getting electricity (n–100) Procedures (number) Extent of of inecone per capita index (0–10) Extent of shareholder rights index (0–10) Extent of shareholder rights index (0–10) Score for getting electricity (rank) Score for getting electricity (rank) Score for getting electricity (n–100) Procedures (number) Extent of ownership and control index (0–10) Score for getting electricity (rank) Score for getting electricity (rank) Score for getting electricity (n–100) Procedures (number) Extent of ownership and control index (0–10) Score for getting electricity (n–100) Score for getting electricity (n–100) Procedures (number) Extent of ownership and control index (0–10) Extent of ownership and control index (0–10) Extent of ownership and control index (0–10) Forcedures (number) Extent of ownership and control index (0–10) Score for getting electricity (n–100) Extent of ownership and control index (0–10) Forcedures (number) Extent of ownership and control index (0–10) Extent of owne	182 183 184 185 186 187 188
Quality of land administration index (0–30) NIGERIA Ease of doing business rank (1–190) 146 Ease of doing business score (0–100) 52.89 Population Starting a business (rank) Score for starting a business (0–100) 82.97 Score for getting credit (0–100) 85.00 Score for starting a business (0–100) 85.00 Score for getting credit (0–100) Score for getting credit (0–100) Score for getting minority index (0–12) Procedures (number) Score for dealing with construction permits (rank) Score for dealing with construction permits (0–100) Procedures (number) 16.1 Extent of director liability index (0–10) Procedures (number) Score for dealing with construction permits (0–100) Score for getting electricity (rank) Score for getting electricity (0–100) 42.63 Procedures (number) Score for getting electricity (0–100) 42.63 Procedures (number) Score for getting electricity (0–100) 42.63 Procedures (number) Score for getti	ss borders (rank) 182 ing across borders (0–100) 23.08 t 23.08 t 119 compliance (hours) 135.4 t 250 compliance (US\$) 785.7 t 263.7 t 263.7 t 263.7 t 1076.8 compliance (US\$) 564.3 ance (US\$) 1076.8 contracts (rank) 92 rcing contracts (0–100) 57.90 definition of the contracts (0–100) 453.7 sim value) 38.9
Quality of land administration index (0–30) NIGERIA Ease of doing business rank (1–190) 146 Ease of doing business score (0–100) Starting a business (rank) Score for starting a business (rank) Procedures (number) 120 Score for starting a business (0–100) 82.97 Score for getting credit (rank) 120 Score for starting a business (0–100) 82.97 Score for getting credit (0–100) 85.00 Score for tradi getting credit (0–100) 85.00 Score for tradi getting credit (o–100) 85.00 Score for getting credit (rank) 10.9 Depth of credit information index (0–8) 8 Documentary Dealing with construction per capita) Score for dealing with construction permits (rank) Score for dealing with construction permits (rank) Score for dealing with construction permits (0–100) 57.84 Score for protecting minority investors (rank) Score for dealing with construction permits (0–100) 77 Documentary Time (days) 110.2 Extent of discolosure index (0–10) 77 Border compli Cost (% of warehouse value) 21.5 Ease of shareholder suits index (0–10) 50 Score for getting electricity (rank) Score for getting electricity (rank) Score for getting electricity (rank) Score for getting electricity (0–100) 8 Procedures (number) 15.3 Score for paying taxes (rank) 15.7 Time (days) Cost (% of income per capita) 309.9 Payments (number per year) 48 Cost (% of dealing with construction permits (ava) 10.0 10	182 183 184 185 186 187 187 188
Quality of land administration index (0–30) NIGERIA Ease of doing business rank (1–190) 146 Ease of doing business score (0–100) 52.89 Population Starting a business (rank) 120 Score for starting a business (0–100) 82.97 Score for gettling credit (0–100) 85.00 Procedures (number) 10.9 Dealing with construction permits (rank) 149 Procedures (number) 16.1 Extent of disclosure index (0–10) Extent of disclosure index (0–10) Filme (days) Cost (% of warehouse value) Building quality control index (0–15) Building quality control index (0–15) 11.8 Extent of shareholder rights index (0–10) Score for getting electricity (rank) 171 Extent of ownership and control index (0–10) Score for getting electricity (rank) 171 Extent of ownership and control index (0–10) Procedures (number) 172 Extent of ownership and control index (0–10) Procedures (number) 173 Extent of shareholder rights index (0–10) Procedures (number) 8 Paying taxes (rank) 174 Extent of corporate transparency index (0–10) Procedures (number) 8 Paying taxes (rank) 175 Score for gettling electricity (rank) 176 Extent of ownership and control index (0–10) Procedures (number) 176 Extent of ownership and control index (0–10) Procedures (number) 177 Extent of ownership and control index (0–10) Procedures (number) 178 Extent of ownership and control index (0–10) Procedures (number) 179 Extent of ownership and control index (0–10) Procedures (number) 170 Extent of ownership and control index (0–10) Procedures (number) 170 Extent of ownership and control index (0–10) Procedures (number) 179 Extent of ownership and control index (0–10) Procedures (number) 170 Extent of ownership and control index (0–10) Procedures (number) 170 Extent of ownership and control index (0–10) Procedures (number) 170 Extent of ownership and control index (0–10) Procedures (number) 170 Extent of ownership and control index (0–10) Procedures (number) 170 Extent of ownership and control index (0–10) Procedures (n	182 183 184 185 185 186 187
Quality of land administration index (0–30) NIGERIA Ease of doing business rank (1–190) 146 Ease of doing business score (0–100) 52.89 Population V Starting a business (rank) Score for starting a business (0–100) 82.97 Score for starting a business (0–100) 82.97 Score for starting a business (0–100) 82.97 Score for getting credit (rank) Strength of legal rights index (0–12) Strength of legal rights index (0–12) Strength of legal rights index (0–12) Strength of legal rights index (0–8) Strength of legal rights index (0–8) Strength of legal rights index (0–12) Strength of legal rights index (0–10) Strength of legal rights index (0–10) Strength of legal rights index (0–8) Strength of legal rights index (0–10) Strength of legal rights index (0–8) Strength of legal rights index (0–10) Strength of legal rights index (0–8) Strength of legal rights index (0–10) Score for dealing with construction per capital Score for dealing with construction permits (rank) Score for dealing with construction permits (rank) Score for dealing with construction permits (0–100) Score for protecting minority investors (rank) Score for dealing with construction permits (0–100) Score for protecting minority investors (0–100) Score for dealing with construction permits (0–100) Score for dealing with construction permits (1–100) Score for protecting electricity (1–100) Score for getting electri	182 183 184 185 185 186 187
Quality of land administration index (0–30) NIGERIA Ease of doing business rank (1–190) 146 Ease of doing business score (0–100) 52.89 Population Starting a business (rank) 120 Score for starting a business (rank) Procedures (number) 10.9 Dealing with construction permits (rank) Score for dealing with construction permits (rank) 149 Procedures (number) 16.1 Extent of disclosure index (0–10) Extent of disclosure index (0–10) Building quality control index (0–15) 11.8 Extent of shareholder rights index (0–10) Score for getting electricity (rank) 171 Score for getting redit (o–100) 85.00 Credit registry coverage (% of adults) 11.0 Border compil Procedures (number) 16.1 Extent of disclosure index (0–10) 7 Border compil Extent of disclosure index (0–10) 8 Building quality control index (0–15) 11.8 Extent of shareholder rights index (0–10) Score for getting electricity (rank) Score for getting electricity (rank) Score for getting electricity (rank) Reliability of supply and transparency of tariffs index (0–8) Procedures (number) 184 Score for registering property (rank) Score for reg	182 183 184 185 185 186 187

NORWAY		OECD high income	Neiomi making it e	GNI per capita (US\$)	75,990
Ease of doing business rank (1–190)	7	Ease of doing business score (0–100)	82.95	Population	5,282,223
Starting a business (rank)	22	Getting credit (rank)	85	Trading across borders (rank)	22
Score for starting a business (0–100)	94.31	Score for getting credit (0–100)	55.00	Score for trading across borders (0–100)	96.97
Procedures (number)	4	Strength of legal rights index (0–12)	5	Time to export	
Time (days)	4	Depth of credit information index (0-8)	6	Documentary compliance (hours)	2
Cost (% of income per capita)	0.9	Credit bureau coverage (% of adults)	100.0	Border compliance (hours)	2
Minimum capital (% of income per capita)	4.6	Credit registry coverage (% of adults)	0.0	Cost to export	0
Dealing with construction permits (rank)	22	Protecting minority investors (rank)	15	Documentary compliance (US\$) Border compliance (US\$)	125
Score for dealing with construction permits (0–100)	78.86	Score for protecting minority investors (0–100)	75.00	Time to import	125
Procedures (number)	11	Extent of disclosure index (0–10)	7	Documentary compliance (hours)	2
Time (days)	110.5	Extent of director liability index (0-10)	5	Border compliance (hours)	2
Cost (% of warehouse value)	0.6	Ease of shareholder suits index (0–10)	8	Cost to import	
Building quality control index (0–15)	10.0	Extent of shareholder rights index (0–10)	7	Documentary compliance (US\$)	0
Getting electricity (rank)	19	Extent of ownership and control index (0–10)	8 10	Border compliance (US\$)	125
Score for getting electricity (0–100)	90.58	Extent of corporate transparency index (0–10)	10	Enforcing contracts (rank)	3
Procedures (number)	4	Paying taxes (rank)	30	Score for enforcing contracts (0–100)	81.27
Time (days)	66	Score for paying taxes (0–100)	84.84	Time (days)	400
Cost (% of income per capita)	11.0	Payments (number per year)	5	Cost (% of claim value)	9.9
Reliability of supply and transparency of tariffs index (0-8)	8	Time (hours per year)	79	Quality of judicial processes index (0–18)	14.0
		Total tax and contribution rate (% of profit)	37.0		
Registering property (rank)	13	Postfiling index (0–100)	62.65	Resolving insolvency (rank)	5
Score for registering property (0–100)	87.26			Score for resolving insolvency (0–100)	85.44
Procedures (number)	1			Time (years)	0.9
Time (days)	3			Cost (% of estate)	1.0
Cost (% of property value) Quality of land administration index (0–30)	2.5 20.0			Recovery rate (cents on the dollar)	92.0 11.5
Quality of failu autilitistration fluex (0–30)	20.0			Strength of insolvency framework index (0–16)	
OMAN	70	Middle East & North Africa	67.40	GNI per capita (US\$)	14,440
Ease of doing business rank (1–190)	78	Ease of doing business score (0–100)	67.19	Population	4,636,262
Starting a business (rank)	37	Getting credit (rank)	134	Trading across borders (rank)	72
Score for starting a business (0–100)	92.89	Score for getting credit (0–100)	35.00	Score for trading across borders (0–100)	79.39
Procedures (number)	4.5	Strength of legal rights index (0–12)	1	Time to export	
Time (days)	6.5	Depth of credit information index (0-8)	6	Documentary compliance (hours)	7
Cost (% of income per capita)	3.7	Credit bureau coverage (% of adults)	0.0	Border compliance (hours)	52
Minimum capital (% of income per capita)	0.0	Credit registry coverage (% of adults)	26.9	Cost to export	107
Dealing with construction paymits (rapk)	66	Protecting minerity investors (repla)	125	Documentary compliance (US\$)	107
Dealing with construction permits (rank) Score for dealing with construction permits (0–100)	72.05	Protecting minority investors (rank) Score for protecting minority investors (0–100)	46.67	Border compliance (US\$) Time to import	261
Procedures (number)	14	Extent of disclosure index (0–10)	40.07	Documentary compliance (hours)	7
Time (days)	172	Extent of disclosure fidex (0 10) Extent of director liability index (0—10)	5	Border compliance (hours)	70
Cost (% of warehouse value)	1.4	Ease of shareholder suits index (0-10)	3	Cost to import	
Building quality control index (0-15)	11.0	Extent of shareholder rights index (0-10)	4	Documentary compliance (US\$)	124
		Extent of ownership and control index (0–10)	4	Border compliance (US\$)	394
Getting electricity (rank)	66	Extent of corporate transparency index (0–10)	4		
Score for getting electricity (0–100)	79.34	M. Design of the section (A)	12	Enforcing contracts (rank)	73
Procedures (number)		X Paying taxes (rank)	90.16	Score for enforcing contracts (0–100)	60.02 598
Time (days) Cost (% of income per capita)	62 81.5	Score for paying taxes (0–100) Payments (number per year)	90.16	Time (days) Cost (% of claim value)	15.1
Reliability of supply and transparency of tariffs index (0–8)	7	Time (hours per year)	68	Quality of judicial processes index (0–18)	6.5
Reliability of Supply and dansparency of tarms index (o o)	,	Total tax and contribution rate (% of profit)	27.4	quanty of judicial processes mack (o 10)	0.5
Registering property (rank)	52	Postfiling index (0–100)	85.32	Resolving insolvency (rank)	100
Score for registering property (0–100)	74.03	3		Score for resolving insolvency (0–100)	42.34
Procedures (number)	2			Time (years)	4.0
Time (days)	16			Cost (% of estate)	3.5
Cost (% of property value)	5.0			Recovery rate (cents on the dollar)	38.0
Quality of land administration index (0–30)	13.5			Strength of insolvency framework index (0–16)	7.0
PAKISTAN		South Asia		GNI per capita (US\$)	1,580
Ease of doing business rank (1–190)	136	Ease of doing business score (0–100)	55.31	Population	197,015,955
✓ Starting a business (rank)	130	Getting credit (rank)	112	Trading across borders (rank)	142
Score for starting a business (0–100)	81.89	Score for getting credit (0–100)	45.00	Score for trading across borders (0–100)	60.12
Procedures (number)	10	Strength of legal rights index (0-12)	2	Time to export	
Time (days)	16.5	Depth of credit information index (0-8)	7	Documentary compliance (hours)	55
				Border compliance (hours)	75
Cost (% of income per capita)	6.8	Credit bureau coverage (% of adults)	7.2		
Cost (% of income per capita) Minimum capital (% of income per capita)		Credit bureau coverage (% of adults) Credit registry coverage (% of adults)	7.2 10.7	Cost to export	
Minimum capital (% of income per capita)	6.8 0.0	Credit registry coverage (% of adults)	10.7	Cost to export Documentary compliance (US\$)	118
Minimum capital (% of income per capita) Dealing with construction permits (rank)	6.8 0.0	Credit registry coverage (% of adults) Protecting minority investors (rank)	10.7 26	Cost to export Documentary compliance (US\$) Border compliance (US\$)	118 356
Minimum capital (% of income per capita) Dealing with construction permits (rank) Score for dealing with construction permits (0–100)	6.8 0.0 166 53.59	Credit registry coverage (% of adults) Protecting minority investors (rank) Score for protecting minority investors (0–100)	10.7 26 71.67	Cost to export Documentary compliance (US\$) Border compliance (US\$) Time to import	356
Minimum capital (% of income per capita) Dealing with construction permits (rank) Score for dealing with construction permits (0–100) Procedures (number)	6.8 0.0 166 53.59 18.7	Credit registry coverage (% of adults) Protecting minority investors (rank) Score for protecting minority investors (0–100) Extent of disclosure index (0–10)	10.7 26	Cost to export Documentary compliance (US\$) Border compliance (US\$) Time to import Documentary compliance (hours)	356 143
Minimum capital (% of income per capita) Dealing with construction permits (rank) Score for dealing with construction permits (0–100)	6.8 0.0 166 53.59	Credit registry coverage (% of adults) Protecting minority investors (rank) Score for protecting minority investors (0–100)	10.7 26 71.67 6	Cost to export Documentary compliance (US\$) Border compliance (US\$) Time to import	356
Minimum capital (% of income per capita) Dealing with construction permits (rank) Score for dealing with construction permits (0–100) Procedures (number) Time (days)	6.8 0.0 166 53.59 18.7 262.8	Credit registry coverage (% of adults) Protecting minority investors (rank) Score for protecting minority investors (0–100) Extent of disclosure index (0–10) Extent of director liability index (0–10) Ease of shareholder suits index (0–10) Extent of shareholder rights index (0–10)	10.7 26 71.67 6 7 6	Cost to export Documentary compliance (US\$) Border compliance (US\$) Time to import Documentary compliance (hours) Border compliance (hours) Cost to import Documentary compliance (US\$)	356 143
Minimum capital (% of income per capita) Dealing with construction permits (rank) Score for dealing with construction permits (0–100) Procedures (number) Time (days) Cost (% of warehouse value) Building quality control index (0–15)	6.8 0.0 166 53.59 18.7 262.8 9.0 12.3	Credit registry coverage (% of adults) Protecting minority investors (rank) Score for protecting minority investors (0–100) Extent of disclosure index (0–10) Extent of director liability index (0–10) Ease of shareholder suits index (0–10) Extent of shareholder rights index (0–10) Extent of ownership and control index (0–10)	10.7 26 71.67 6 7 6 8 8	Cost to export Documentary compliance (US\$) Border compliance (US\$) Time to import Documentary compliance (hours) Border compliance (hours) Cost to import	356 143 120
Minimum capital (% of income per capita) Dealing with construction permits (rank) Score for dealing with construction permits (0–100) Procedures (number) Time (days) Cost (% of warehouse value) Building quality control index (0–15) Getting electricity (rank)	6.8 0.0 166 53.59 18.7 262.8 9.0 12.3	Credit registry coverage (% of adults) Protecting minority investors (rank) Score for protecting minority investors (0–100) Extent of disclosure index (0–10) Extent of director liability index (0–10) Ease of shareholder suits index (0–10) Extent of shareholder rights index (0–10)	10.7 26 71.67 6 7 6	Cost to export Documentary compliance (US\$) Border compliance (US\$) Time to import Documentary compliance (hours) Border compliance (hours) Cost to import Documentary compliance (US\$) Border compliance (US\$)	356 143 120 250 475.7
Minimum capital (% of income per capita) Dealing with construction permits (rank) Score for dealing with construction permits (0–100) Procedures (number) Time (days) Cost (% of warehouse value) Building quality control index (0–15) Getting electricity (rank) Score for getting electricity (0–100)	6.8 0.0 166 53.59 18.7 262.8 9.0 12.3	Credit registry coverage (% of adults) Protecting minority investors (rank) Score for protecting minority investors (0–100) Extent of disclosure index (0–10) Extent of director liability index (0–10) Ease of shareholder suits index (0–10) Extent of shareholder rights index (0–10) Extent of ownership and control index (0–10) Extent of corporate transparency index (0–10)	10.7 26 71.67 6 7 6 8 9 7	Cost to export Documentary compliance (US\$) Border compliance (US\$) Time to import Documentary compliance (hours) Border compliance (hours) Cost to import Documentary compliance (US\$) Border compliance (US\$) Border compliance (US\$)	356 143 120 250 475.7
Minimum capital (% of income per capita) Dealing with construction permits (rank) Score for dealing with construction permits (0–100) Procedures (number) Time (days) Cost (% of warehouse value) Building quality control index (0–15) Getting electricity (rank) Score for getting electricity (0–100) Procedures (number)	6.8 0.0 166 53.59 18.7 262.8 9.0 12.3	Credit registry coverage (% of adults) Protecting minority investors (rank) Score for protecting minority investors (0–100) Extent of disclosure index (0–10) Ease of shareholder suits index (0–10) Extent of ownership and control index (0–10) Extent of covership and control index (0–10) Extent of corporate transparency index (0–10) Paying taxes (rank)	10.7 26 71.67 6 7 6 8 9 7	Cost to export Documentary compliance (US\$) Border compliance (US\$) Time to import Documentary compliance (hours) Border compliance (hours) Cost to import Documentary compliance (US\$) Border compliance (US\$) Border compliance (US\$) Enforcing contracts (rank) Score for enforcing contracts (0–100)	356 143 120 250 475.7 156 43.49
Minimum capital (% of income per capita) Dealing with construction permits (rank) Score for dealing with construction permits (0–100) Procedures (number) Time (days) Cost (% of warehouse value) Building quality control index (0–15) Getting electricity (rank) Score for getting electricity (0–100) Procedures (number) Time (days)	6.8 0.0 166 53.59 18.7 262.8 9.0 12.3 167 44.75 5.4 161.2	Credit registry coverage (% of adults) Protecting minority investors (rank) Score for protecting minority investors (0–100) Extent of disclosure index (0–10) Extent of director liability index (0–10) Ease of shareholder suits index (0–10) Extent of shareholder rights index (0–10) Extent of ownership and control index (0–10) Extent of corporate transparency index (0–10) Paying taxes (rank) Score for paying taxes (0–100)	10.7 26 71.67 6 7 6 8 9 7 173 47.05	Cost to export Documentary compliance (US\$) Border compliance (US\$) Time to import Documentary compliance (hours) Border compliance (hours) Cost to import Documentary compliance (US\$) Border compliance (US\$) Border compliance (US\$) Border compliance (US\$) Border compliance (US\$)	356 143 120 250 475.7 156 43.49 1,071.2
Minimum capital (% of income per capita) Dealing with construction permits (rank) Score for dealing with construction permits (0–100) Procedures (number) Time (days) Cost (% of warehouse value) Building quality control index (0–15) Getting electricity (rank) Score for getting electricity (0–100) Procedures (number) Time (days) Cost (% of income per capita)	6.8 0.0 166 53.59 18.7 262.8 9.0 12.3 167 44.75 5.4 161.2 1,585.3	Credit registry coverage (% of adults) Protecting minority investors (rank) Score for protecting minority investors (0–100) Extent of disclosure index (0–10) Extent of director liability index (0–10) Ease of shareholder suits index (0–10) Extent of shareholder rights index (0–10) Extent of ownership and control index (0–10) Extent of corporate transparency index (0–10) Paying taxes (rank) Score for paying taxes (0–100) Payments (number per year)	10.7 26 71.67 6 7 6 8 9 7 173 47.05	Cost to export Documentary compliance (US\$) Border compliance (US\$) Time to import Documentary compliance (hours) Border compliance (hours) Cost to import Documentary compliance (US\$) Border compliance (US\$) Border compliance (US\$) Enforcing contracts (rank) Score for enforcing contracts (0–100) Time (days) Cost (% of claim value)	356 143 120 250 475.7 156 43.49 1,071.2 20.5
Minimum capital (% of income per capita) Dealing with construction permits (rank) Score for dealing with construction permits (0–100) Procedures (number) Time (days) Cost (% of warehouse value) Building quality control index (0–15) Getting electricity (rank) Score for getting electricity (0–100) Procedures (number) Time (days)	6.8 0.0 166 53.59 18.7 262.8 9.0 12.3 167 44.75 5.4 161.2	Credit registry coverage (% of adults) Protecting minority investors (rank) Score for protecting minority investors (0–100) Extent of disclosure index (0–10) Extent of director liability index (0–10) Ease of shareholder suits index (0–10) Extent of shareholder rights index (0–10) Extent of shareholder rights index (0–10) Extent of cownership and control index (0–10) Extent of corporate transparency index (0–10) Paying taxes (rank) Score for paying taxes (0–100) Payments (number per year) Time (hours per year)	10.7 26 71.67 6 7 6 8 9 7 173 47.05 47 293.5	Cost to export Documentary compliance (US\$) Border compliance (US\$) Time to import Documentary compliance (hours) Border compliance (hours) Cost to import Documentary compliance (US\$) Border compliance (US\$) Border compliance (US\$) Border compliance (US\$) Border compliance (US\$)	356 143 120 250 475.7 156 43.49 1,071.2
Minimum capital (% of income per capita) Dealing with construction permits (rank) Score for dealing with construction permits (0–100) Procedures (number) Time (days) Cost (% of warehouse value) Building quality control index (0–15) Getting electricity (rank) Score for getting electricity (0–100) Procedures (number) Time (days) Cost (% of income per capita)	6.8 0.0 166 53.59 18.7 262.8 9.0 12.3 167 44.75 5.4 161.2 1,585.3	Credit registry coverage (% of adults) Protecting minority investors (rank) Score for protecting minority investors (0–100) Extent of disclosure index (0–10) Extent of director liability index (0–10) Ease of shareholder suits index (0–10) Extent of shareholder rights index (0–10) Extent of ownership and control index (0–10) Extent of corporate transparency index (0–10) Paying taxes (rank) Score for paying taxes (0–100) Payments (number per year)	10.7 26 71.67 6 7 6 8 9 7 173 47.05 47 293.5 34.1	Cost to export Documentary compliance (US\$) Border compliance (US\$) Time to import Documentary compliance (hours) Border compliance (hours) Cost to import Documentary compliance (US\$) Border compliance (US\$) Border compliance (US\$) Enforcing contracts (rank) Score for enforcing contracts (0–100) Time (days) Cost (% of claim value)	356 143 120 250 475.7 156 43.49 1,071.2 20.5
Minimum capital (% of income per capita) Dealing with construction permits (rank) Score for dealing with construction permits (0–100) Procedures (number) Time (days) Cost (% of warehouse value) Building quality control index (0–15) Getting electricity (rank) Score for getting electricity (0–100) Procedures (number) Time (days) Cost (% of income per capita) Reliability of supply and transparency of tariffs index (0–8)	6.8 0.0 166 53.59 18.7 262.8 9.0 12.3 167 44.75 5.4 161.2 1,585.3 0	Credit registry coverage (% of adults) Protecting minority investors (rank) Score for protecting minority investors (0–100) Extent of disclosure index (0–10) Extent of director liability index (0–10) Ease of shareholder suits index (0–10) Extent of shareholder rights index (0–10) Extent of ownership and control index (0–10) Extent of corporate transparency index (0–10) Paying taxes (rank) Score for paying taxes (0–100) Payments (number per year) Time (hours per year) Total tax and contribution rate (% of profit)	10.7 26 71.67 6 7 6 8 9 7 173 47.05 47 293.5 34.1	Cost to export Documentary compliance (US\$) Border compliance (US\$) Time to import Documentary compliance (hours) Border compliance (hours) Cost to import Documentary compliance (US\$) Border compliance (US\$) Border compliance (US\$) Border compliance (US\$) Border compliance (US\$) Cost for enforcing contracts (100) Time (days) Cost (% of claim value) Quality of judicial processes index (100)	356 143 120 250 475.7 156 43.49 1,071.2 20.5 5.7
Minimum capital (% of income per capita) Dealing with construction permits (rank) Score for dealing with construction permits (0–100) Procedures (number) Time (days) Cost (% of warehouse value) Building quality control index (0–15) Getting electricity (rank) Score for getting electricity (0–100) Procedures (number) Time (days) Cost (% of income per capita) Reliability of supply and transparency of tariffs index (0–8) Registering property (rank) Score for registering property (0–100) Procedures (number)	6.8 0.0 166 53.59 18.7 262.8 9.0 12.3 167 44.75 5.4 161.2 1,585.3 0	Credit registry coverage (% of adults) Protecting minority investors (rank) Score for protecting minority investors (0–100) Extent of disclosure index (0–10) Extent of director liability index (0–10) Ease of shareholder suits index (0–10) Extent of shareholder rights index (0–10) Extent of ownership and control index (0–10) Extent of corporate transparency index (0–10) Paying taxes (rank) Score for paying taxes (0–100) Payments (number per year) Time (hours per year) Total tax and contribution rate (% of profit)	10.7 26 71.67 6 7 6 8 9 7 173 47.05 47 293.5 34.1	Cost to export Documentary compliance (US\$) Border compliance (US\$) Time to import Documentary compliance (hours) Border compliance (hours) Cost to import Documentary compliance (US\$) Border compliance (US\$) Border compliance (US\$) Border compliance (US\$) Border compliance (US\$) Cost (an) Score for enforcing contracts (0–100) Time (days) Cost (% of claim value) Quality of judicial processes index (0–18) Resolving insolvency (rank) Score for resolving insolvency (0–100) Time (years)	356 143 120 250 475.7 156 43.49 1,071.2 20.5 5.7 53 59.86 2.6
Minimum capital (% of income per capita) Dealing with construction permits (rank) Score for dealing with construction permits (0–100) Procedures (number) Time (days) Cost (% of warehouse value) Building quality control index (0–15) Getting electricity (rank) Score for getting electricity (0–100) Procedures (number) Time (days) Cost (% of income per capita) Reliability of supply and transparency of tariffs index (0–8) Registering property (rank) Score for registering property (0–100) Procedures (number) Time (days)	6.8 0.0 166 53.59 18.7 262.8 9.0 12.3 167 44.75 5.4 161.2 1,585.3 0	Credit registry coverage (% of adults) Protecting minority investors (rank) Score for protecting minority investors (0–100) Extent of disclosure index (0–10) Extent of director liability index (0–10) Ease of shareholder suits index (0–10) Extent of shareholder rights index (0–10) Extent of ownership and control index (0–10) Extent of corporate transparency index (0–10) Paying taxes (rank) Score for paying taxes (0–100) Payments (number per year) Time (hours per year) Total tax and contribution rate (% of profit)	10.7 26 71.67 6 7 6 8 9 7 173 47.05 47 293.5 34.1	Cost to export Documentary compliance (US\$) Border compliance (US\$) Time to import Documentary compliance (hours) Border compliance (hours) Cost to import Documentary compliance (US\$) Border compliance (US\$) Cost (for contracts (rank) Score for enforcing contracts (0–100) Time (days) Cost (% of claim value) Quality of judicial processes index (0–18) Resolving insolvency (rank) Score for resolving insolvency (0–100) Time (years) Cost (% of estate)	356 143 120 250 475.7 156 43.49 1,071.2 20.5 5.7 53 59.86 2.6 4.0
Minimum capital (% of income per capita) Dealing with construction permits (rank) Score for dealing with construction permits (0–100) Procedures (number) Time (days) Cost (% of warehouse value) Building quality control index (0–15) Getting electricity (rank) Score for getting electricity (0–100) Procedures (number) Time (days) Cost (% of income per capita) Reliability of supply and transparency of tariffs index (0–8) Registering property (rank) Score for registering property (0–100) Procedures (number)	6.8 0.0 166 53.59 18.7 262.8 9.0 12.3 167 44.75 5.4 161.2 1,585.3 0	Credit registry coverage (% of adults) Protecting minority investors (rank) Score for protecting minority investors (0–100) Extent of disclosure index (0–10) Extent of director liability index (0–10) Ease of shareholder suits index (0–10) Extent of shareholder rights index (0–10) Extent of ownership and control index (0–10) Extent of corporate transparency index (0–10) Paying taxes (rank) Score for paying taxes (0–100) Payments (number per year) Time (hours per year) Total tax and contribution rate (% of profit)	10.7 26 71.67 6 7 6 8 9 7 173 47.05 47 293.5 34.1	Cost to export Documentary compliance (US\$) Border compliance (US\$) Time to import Documentary compliance (hours) Border compliance (hours) Cost to import Documentary compliance (US\$) Border compliance (US\$) Border compliance (US\$) Border compliance (US\$) Border compliance (US\$) Cost (an) Score for enforcing contracts (0–100) Time (days) Cost (% of claim value) Quality of judicial processes index (0–18) Resolving insolvency (rank) Score for resolving insolvency (0–100) Time (years)	356 143 120 250 475.7 156 43.49 1,071.2 20.5 5.7 53 59.86 2.6

Note: Most indicator sets refer to a case scenario in the largest business city of an economy, though for 11 economies the data are a population-weighted average for the two largest business cities. For some indicators a result of "no practice" may be recorded for an economy; see the data notes for more details. In starting a business, procedures (number), time (days) and cost (% of income per capita) are calculated as the average of both men and women. For the postfiling index, a result of "not applicable" may be recorded for an economy.

✗ Change making it more difficult to do business

PALAU		East Asia & Pacific		GNI per capita (US\$)	12,530
Ease of doing business rank (1–190)	133	Ease of doing business score (0–100)	55.59	Population	21,729
Starting a business (rank)	129	Getting credit (rank)	99	Trading across borders (rank)	137
Score for starting a business (0–100)	81.95	Score for getting credit (0–100)	50.00	Score for trading across borders (0–100)	60.98
Procedures (number)	8	Strength of legal rights index (0-12)	10	Time to export	
Time (days)	28	Depth of credit information index (0–8)	0	Documentary compliance (hours)	72
Cost (% of income per capita)	2.9	Credit bureau coverage (% of adults)	0.0	Border compliance (hours)	102
Minimum capital (% of income per capita)	7.8	Credit registry coverage (% of adults)	0.0	Cost to export Documentary compliance (US\$)	100
Dealing with construction permits (rank)	95	Protecting minority investors (rank)	180	Border compliance (US\$)	505
Score for dealing with construction permits (0–100)	68.38	Score for protecting minority investors (0–100)	26.67	Time to import	
Procedures (number)	19	Extent of disclosure index (0-10)	0	Documentary compliance (hours)	96
Time (days)	72	Extent of director liability index (0–10)	0	Border compliance (hours)	84
Cost (% of warehouse value)	0.8	Ease of shareholder suits index (0–10)	7	Cost to import	400
Building quality control index (0–15)	7.0	Extent of shareholder rights index (0–10) Extent of ownership and control index (0–10)	5 2	Documentary compliance (US\$) Border compliance (US\$)	100 605
Getting electricity (rank)	149	Extent of comporate transparency index (0–10)	2	Border compliance (US\$)	000
Score for getting electricity (0–100)	54.83	Extent or corporate transparency mack (o 10)	-	Enforcing contracts (rank)	126
Procedures (number)	5	Paying taxes (rank)	106	Score for enforcing contracts (0–100)	52.21
Time (days)	125	Score for paying taxes (0–100)	69.04	Time (days)	810
Cost (% of income per capita)	66.5	Payments (number per year)	11	Cost (% of claim value)	35.3
Reliability of supply and transparency of tariffs index (0–8)	0	Time (hours per year)	52 75.8	Quality of judicial processes index (0–18)	9.5
Registering property (rank)	43	Total tax and contribution rate (% of profit) Postfiling index (0–100)	not applicable	Resolving insolvency (rank)	166
Score for registering property (0–100)	75.16	rostning index (o roo)	пот аррисавле	Score for resolving insolvency (0–100)	16.68
Procedures (number)	5			Time (years)	2.0
Time (days)	14			Cost (% of estate)	22.5
Cost (% of property value)	0.2			Recovery rate (cents on the dollar)	31.0
Quality of land administration index (0-30)	12.5			Strength of insolvency framework index (0–16)	0.0
PANAMA		Latin America & Caribbean		GNI per capita (US\$)	13,100
Ease of doing business rank (1–190)	79	Ease of doing business score (0–100)	66.12	Population	4,098,587
Starting a business (rank)	48	Getting credit (rank)	22	Trading across borders (rank)	57
Score for starting a business (0–100)	92.07	Score for getting credit (0–100)	80.00	Score for trading across borders (0–100)	85.47
Procedures (number)	5	Strength of legal rights index (0-12)	8	Time to export	
Time (days)	6	Depth of credit information index (0-8)	8	Documentary compliance (hours)	6
Cost (% of income per capita)	5.4	Credit bureau coverage (% of adults)	73.7	Border compliance (hours)	24
Minimum capital (% of income per capita)	0.0	Credit registry coverage (% of adults)	0.0	Cost to export	
Dealine with a section of the feet live	100	Post of the section of the last of the las	00	Documentary compliance (US\$)	60
Score for dealing with construction permits (rank)	108 66.76	Protecting minority investors (rank) Score for protecting minority investors (0–100)	99 51.67	Border compliance (US\$) Time to import	270
Procedures (number)	18	Extent of disclosure index (0–100)	31.67	Documentary compliance (hours)	6
Time (days)	105	Extent of disclosure index (0 10) Extent of director liability index (0—10)	4	Border compliance (hours)	24
Cost (% of warehouse value)	3.6	Ease of shareholder suits index (0-10)	8	Cost to import	
Building quality control index (0-15)	9.0	Extent of shareholder rights index (0-10)	8	Documentary compliance (US\$)	50
		Extent of ownership and control index (0–10)	1	Border compliance (US\$)	490
Getting electricity (rank)	30	Extent of corporate transparency index (0–10)	6		4.47
Score for getting electricity (0–100) Procedures (number)	86.65 5	✓ Paying taxes (rank)	174	Enforcing contracts (rank) Score for enforcing contracts (0–100)	147 47.11
Time (days)	35	Score for paying taxes (0–100)	46.68	Time (days)	790
Cost (% of income per capita)	15.7	Payments (number per year)	36	Cost (% of claim value)	38.0
Reliability of supply and transparency of tariffs index (0-8)	7	Time (hours per year)	408	Quality of judicial processes index (0-18)	7.0
		Total tax and contribution rate (% of profit)	37.2		
Registering property (rank)	81	Postfiling index (0–100)	12.84	Resolving insolvency (rank)	113
Score for registering property (0–100)	65.18			Score for resolving insolvency (0–100)	
Procedures (number)				T ()	39.59
	7			Time (years)	2.5
Time (days)	22.5			Cost (% of estate)	2.5 25.0
Cost (% of property value)	22.5 2.4			Cost (% of estate) Recovery rate (cents on the dollar)	2.5 25.0 27.1
Cost (% of property value) Quality of land administration index (0–30)	22.5	Estable 9 Delfe		Cost (⁶ % of estate) Recovery rate (cents on the dollar) Strength of insolvency framework index (0–16)	2.5 25.0 27.1 8.0
Cost (% of property value) Quality of land administration index (0–30) PAPUA NEW GUINEA	22.5 2.4 11.0	East Asia & Pacific	60.12	Cost (% of estate) Recovery rate (cents on the dollar) Strength of insolvency framework index (0–16) GNI per capita (US\$)	2.5 25.0 27.1 8.0 2,410
Cost (% of property value) Quality of land administration index (0–30) PAPUA NEW GUINEA Ease of doing business rank (1–190)	22.5 2.4 11.0	Ease of doing business score (0–100)	60.12	Cost (% of estate) Recovery rate (cents on the dollar) Strength of insolvency framework index (0–16) GNI per capita (USS) Population	2.5 25.0 27.1 8.0 2,410 8,251,162
Cost (% of property value) Quality of land administration index (0–30) PAPUA NEW GUINEA Ease of doing business rank (1–190) Starting a business (rank)	22.5 2.4 11.0 108	Ease of doing business score (0–100) Getting credit (rank)	44	Cost (% of estate) Recovery rate (cents on the dollar) Strength of insolvency framework index (0–16) GNI per capita (USS) Population Trading across borders (rank)	2.5 25.0 27.1 8.0 2,410 8,251,162
Cost (% of property value) Quality of land administration index (0–30) PAPUA NEW GUINEA Ease of doing business rank (1–190) Starting a business (rank) Score for starting a business (0–100)	22.5 2.4 11.0 108 143 79.91	Ease of doing business score (0–100) Getting credit (rank) Score for getting credit (0–100)	44 70.00	Cost (% of estate) Recovery rate (cents on the dollar) Strength of insolvency framework index (0–16) GNI per capita (USS) Population Trading across borders (rank) Score for trading across borders (0–100)	2.5 25.0 27.1 8.0 2,410 8,251,162
Cost (% of property value) Quality of land administration index (0–30) PAPUA NEW GUINEA Ease of doing business rank (1–190) Starting a business (rank) Score for starting a business (0–100) Procedures (number)	22.5 2.4 11.0 108 143 79.91 6	Ease of doing business score (0–100) Getting credit (rank) Score for getting credit (0–100) Strength of legal rights index (0–12)	44	Cost (% of estate) Recovery rate (cents on the dollar) Strength of insolvency framework index (0–16) GNI per capita (USS) Population Trading across borders (rank) Score for trading across borders (0–100) Time to export	2.5 25.0 27.1 8.0 2,410 8,251,162
Cost (% of property value) Quality of land administration index (0–30) PAPUA NEW GUINEA Ease of doing business rank (1–190) Starting a business (rank) Score for starting a business (0–100) Procedures (number) Time (days)	22.5 2.4 11.0 108 143 79.91 6 41	Ease of doing business score (0–100) Getting credit (rank) Score for getting credit (0–100) Strength of legal rights index (0–12) Depth of credit information index (0–8)	70.00 9 5	Cost (% of estate) Recovery rate (cents on the dollar) Strength of insolvency framework index (0–16) GNI per capita (USS) Population Trading across borders (rank) Score for trading across borders (0–100) Time to export Documentary compliance (hours)	2.5 25.0 27.1 8.0 2,410 8,251,162 140 60.47
Cost (% of property value) Quality of land administration index (0–30) PAPUA NEW GUINEA Ease of doing business rank (1–190) Starting a business (rank) Score for starting a business (0–100) Procedures (number)	22.5 2.4 11.0 108 143 79.91 6	Ease of doing business score (0–100) Getting credit (rank) Score for getting credit (0–100) Strength of legal rights index (0–12)	44 70.00 9	Cost (% of estate) Recovery rate (cents on the dollar) Strength of insolvency framework index (0–16) GNI per capita (USS) Population Trading across borders (rank) Score for trading across borders (0–100) Time to export	2.5 25.0 27.1 8.0 2,410 8,251,162
Cost (% of property value) Quality of land administration index (0–30) PAPUA NEW GUINEA Ease of doing business rank (1–190) Starting a business (rank) Score for starting a business (0–100) Procedures (number) Time (days) Cost (% of income per capita) Minimum capital (% of income per capita)	22.5 2.4 11.0 108 143 79.91 6 41 20.5 0.0	Ease of doing business score (0–100) Getting credit (rank) Score for getting credit (0–100) Strength of legal rights index (0–12) Depth of credit information index (0–8) Credit bureau coverage (% of adults) Credit registry coverage (% of adults)	70.00 9 5 7.0 0.0	Cost (% of estate) Recovery rate (cents on the dollar) Strength of insolvency framework index (0–16) GNI per capita (USS) Population Trading across borders (rank) Score for trading across borders (0–100) Time to export Documentary compliance (hours) Border compliance (hours) Cost to export Documentary compliance (USS)	2,5 25,0 27,1 8,0 2,410 8,251,162 140 60.47 96 42
Cost (% of property value) Quality of land administration index (0–30) PAPUA NEW GUINEA Ease of doing business rank (1–190) Starting a business (rank) Score for starting a business (0–100) Procedures (number) Time (days) Cost (% of income per capita) Minimum capital (% of income per capita) Dealing with construction permits (rank)	22.5 2.4 11.0 108 143 79.91 6 41 20.5 0.0	Ease of doing business score (0–100) Getting credit (rank) Score for getting credit (0–100) Strength of legal rights index (0–12) Depth of credit information index (0–8) Credit bureau coverage (% of adults) Credit registry coverage (% of adults) Protecting minority investors (rank)	70.00 9 5 7.0 0.0	Cost (% of estate) Recovery rate (cents on the dollar) Strength of insolvency framework index (0–16) GNI per capita (USS) Population Trading across borders (rank) Score for trading across borders (0–100) Time to export Documentary compliance (hours) Border compliance (hours) Cost to export Documentary compliance (US\$) Border compliance (US\$) Border compliance (US\$)	2.5 25.0 27.1 8.0 2,410 8,251,162 140 60.47
Cost (% of property value) Quality of land administration index (0–30) PAPUA NEW GUINEA Ease of doing business rank (1–190) Starting a business (rank) Score for starting a business (0–100) Procedures (number) Time (days) Cost (% of income per capita) Minimum capital (% of income per capita) Dealing with construction permits (rank) Score for dealing with construction permits (0–100)	22.5 2.4 11.0 108 143 79.91 6 41 20.5 0.0	Ease of doing business score (0–100) Getting credit (rank) Score for getting credit (0–100) Strength of legal rights index (0–12) Depth of credit information index (0–8) Credit bureau coverage (% of adults) Credit registry coverage (% of adults) Protecting minority investors (rank) Score for protecting minority investors (0–100)	70.00 9 5 7.0 0.0	Cost (% of estate) Recovery rate (cents on the dollar) Strength of insolvency framework index (0–16) GNI per capita (USS) Population Trading across borders (rank) Score for trading across borders (0–100) Time to export Documentary compliance (hours) Border compliance (hours) Cost to export Documentary compliance (USS) Border compliance (USS) Border compliance (USS)	2.5 25.0 27.1 8.0 2,410 8,251,162 140 60.47 96 42 75 660
Cost (% of property value) Quality of land administration index (0–30) PAPUA NEW GUINEA Ease of doing business rank (1–190) Starting a business (rank) Score for starting a business (0–100) Procedures (number) Time (days) Cost (% of income per capita) Minimum capital (% of income per capita) Dealing with construction permits (rank) Score for dealing with construction permits (0–100) Procedures (number)	22.5 2.4 11.0 108 143 79.91 6 41 20.5 0.0	Ease of doing business score (0–100) Getting credit (rank) Score for getting credit (0–100) Strength of legal rights index (0–12) Depth of credit information index (0–8) Credit bureau coverage (% of adults) Credit registry coverage (% of adults) Protecting minority investors (rank) Score for protecting minority investors (0–100) Extent of disclosure index (0–10)	44 70.00 9 5 7.0 0.0 89 55.00 5	Cost (% of estate) Recovery rate (cents on the dollar) Strength of insolvency framework index (0–16) GNI per capita (USS) Population Trading across borders (rank) Score for trading across borders (0–100) Time to export Documentary compliance (hours) Border compliance (hours) Cost to export Documentary compliance (US\$) Border compliance (US\$) Time to import Documentary compliance (hours)	2,5 25,0 27,1 8,0 2,410 8,251,162 140 60.47 96 42 75 660
Cost (% of property value) Quality of land administration index (0–30) PAPUA NEW GUINEA Ease of doing business rank (1–190) Starting a business (rank) Score for starting a business (0–100) Procedures (number) Time (days) Cost (% of income per capita) Minimum capital (% of income per capita) Dealing with construction permits (rank) Score for dealing with construction permits (0–100) Procedures (number) Time (days)	22.5 2.4 11.0 108 143 79.91 6 41 20.5 0.0	Ease of doing business score (0–100) Getting credit (rank) Score for getting credit (0–100) Strength of legal rights index (0–12) Depth of credit information index (0–8) Credit bureau coverage (% of adults) Credit registry coverage (% of adults) Protecting minority investors (rank) Score for protecting minority investors (0–100) Extent of disclosure index (0–10) Extent of director liability index (0–10)	70.00 9 5 7.0 0.0	Cost (% of estate) Recovery rate (cents on the dollar) Strength of insolvency framework index (0–16) GNI per capita (USS) Population Trading across borders (rank) Score for trading across borders (0–100) Time to export Documentary compliance (hours) Border compliance (hours) Cost to export Documentary compliance (USS) Border compliance (USS) Border compliance (USS)	2.5 25.0 27.1 8.0 2,410 8,251,162 140 60.47 96 42 75 660
Cost (% of property value) Quality of land administration index (0–30) PAPUA NEW GUINEA Ease of doing business rank (1–190) Starting a business (rank) Score for starting a business (0–100) Procedures (number) Time (days) Cost (% of income per capita) Minimum capital (% of income per capita) Dealing with construction permits (rank) Score for dealing with construction permits (0–100) Procedures (number)	22.5 2.4 11.0 108 143 79.91 6 41 20.5 0.0	Ease of doing business score (0–100) Getting credit (rank) Score for getting credit (0–100) Strength of legal rights index (0–12) Depth of credit information index (0–8) Credit bureau coverage (% of adults) Credit registry coverage (% of adults) Protecting minority investors (rank) Score for protecting minority investors (0–100) Extent of disclosure index (0–10) Extent of director liability index (0–10) Ease of shareholder suits index (0–10) Extent of shareholder rights index (0–10)	44 70.00 9 5 7.0 0.0 89 55.00 5 9 8	Cost (% of estate) Recovery rate (cents on the dollar) Strength of insolvency framework index (0–16) GNI per capita (USS) Population Trading across borders (rank) Score for trading across borders (0–100) Time to export Documentary compliance (hours) Border compliance (hours) Cost to export Documentary compliance (US\$) Border compliance (US\$) Time to import Documentary compliance (hours) Border compliance (hours) Cost to import Documentary compliance (hours) Cost to import Documentary compliance (hours)	2,5 25,0 27,1 8,0 2,410 8,251,162 140 60.47 96 42 75 660
Cost (% of property value) Quality of land administration index (0–30) PAPUA NEW GUINEA Ease of doing business rank (1–190) Starting a business (rank) Score for starting a business (0–100) Procedures (number) Time (days) Cost (% of income per capita) Minimum capital (% of income per capita) Dealing with construction permits (rank) Score for dealing with construction permits (0–100) Procedures (number) Time (days) Cost (% of warehouse value) Building quality control index (0–15)	22.5 2.4 11.0 108 143 79.91 6 41 20.5 0.0 124 64.41 17 217 1.2	Ease of doing business score (0–100) Getting credit (rank) Score for getting credit (0–100) Strength of legal rights index (0–12) Depth of credit information index (0–8) Credit bureau coverage (% of adults) Credit registry coverage (% of adults) Protecting minority investors (rank) Score for protecting minority investors (0–100) Extent of disclosure index (0–10) Extent of director liability index (0–10) Extent of shareholder suits index (0–10) Extent of shareholder rights index (0–10) Extent of ownership and control index (0–10)	44 70.00 9 5 7.0 0.0 89 55.00 5 9 8	Cost (% of estate) Recovery rate (cents on the dollar) Strength of insolvency framework index (0–16) GNI per capita (USS) Population Trading across borders (rank) Score for trading across borders (0–100) Time to export Documentary compliance (hours) Border compliance (uss) Cost to export Documentary compliance (USS) Border compliance (USS) Time to import Documentary compliance (hours) Border compliance (USS) Time to import Documentary compliance (hours) Border compliance (hours) Cost to import	2.5 25.0 27.1 8.0 2,410 8,251,162 140 60.47 96 42 75 660
Cost (% of property value) Quality of land administration index (0–30) PAPUA NEW GUINEA Ease of doing business rank (1–190) Starting a business (rank) Score for starting a business (0–100) Procedures (number) Time (days) Cost (% of income per capita) Minimum capital (% of income per capita) Dealing with construction permits (rank) Score for dealing with construction permits (0–100) Procedures (number) Time (days) Cost (% of warehouse value) Building quality control index (0–15) Getting electricity (rank)	22.5 2.4 11.0 108 143 79.91 6 41 20.5 0.0 124 64.41 17 217 217 217 7.2	Ease of doing business score (0–100) Getting credit (rank) Score for getting credit (0–100) Strength of legal rights index (0–12) Depth of credit information index (0–8) Credit bureau coverage (% of adults) Credit registry coverage (% of adults) Protecting minority investors (rank) Score for protecting minority investors (0–100) Extent of disclosure index (0–10) Extent of director liability index (0–10) Ease of shareholder suits index (0–10) Extent of shareholder rights index (0–10)	44 70.00 9 5 7.0 0.0 89 55.00 5 9 8	Cost (% of estate) Recovery rate (cents on the dollar) Strength of insolvency framework index (0–16) GNI per capita (USS) Population Trading across borders (rank) Score for trading across borders (0–100) Time to export Documentary compliance (hours) Border compliance (Hours) Cost to export Documentary compliance (USS) Border compliance (USS) Time to import Documentary compliance (hours) Border compliance (hours) Cost to import Documentary compliance (USS) Border compliance (hours) Cost to import Documentary compliance (USS) Border compliance (USS)	2.5 25.0 27.1 8.0 2,410 8,251,162 140 60.47 96 42 75 660 120 72 85
Cost (% of property value) Quality of land administration index (0–30) PAPUA NEW GUINEA Ease of doing business rank (1–190) Starting a business (rank) Score for starting a business (0–100) Procedures (number) Time (days) Cost (% of income per capita) Minimum capital (% of income per capita) Dealing with construction permits (rank) Score for dealing with construction permits (0–100) Procedures (number) Time (days) Cost (% of warehouse value) Building quality control index (0–15) Getting electricity (rank) Score for getting electricity (0–100)	22.5 2.4 11.0 108 143 79.91 6 41 20.5 0.0 124 64.41 17 217 210.0	Ease of doing business score (0–100) Getting credit (rank) Score for getting credit (0–100) Strength of legal rights index (0–12) Depth of credit information index (0–8) Credit bureau coverage (% of adults) Credit registry coverage (% of adults) Protecting minority investors (rank) Score for protecting minority investors (0–100) Extent of disclosure index (0–10) Extent of director liability index (0–10) Extent of shareholder suits index (0–10) Extent of shareholder rights index (0–10) Extent of ownership and control lindex (0–10) Extent of corporate transparency index (0–10)	44 70.00 9 5 7.0 0.0 89 55.00 5 5 9 8 2	Cost (% of estate) Recovery rate (cents on the dollar) Strength of insolvency framework index (0–16) GNI per capita (USS) Population Trading across borders (rank) Score for trading across borders (0–100) Time to export Documentary compliance (hours) Border compliance (hours) Cost to export Documentary compliance (US\$) Border compliance (US\$) Border compliance (US\$) Border compliance (hours) Cost to import Documentary compliance (hours) Cost to import Documentary compliance (US\$) Border compliance (US\$) Border compliance (US\$) Border compliance (US\$)	2.5 25.0 27.1 8.0 2,410 8,251,162 140 60.47 96 42 75 660 120 72 85 790
Cost (% of property value) Quality of land administration index (0–30) PAPUA NEW GUINEA Ease of doing business rank (1–190) Starting a business (rank) Score for starting a business (0–100) Procedures (number) Time (days) Cost (% of income per capita) Minimum capital (% of income per capita) Dealing with construction permits (rank) Score for dealing with construction permits (0–100) Procedures (number) Time (days) Cost (% of warehouse value) Building quality control index (0–15) Getting electricity (rank) Score for getting electricity (0–100) Procedures (number)	22.5 2.4 11.0 108 143 79.91 6 41 20.5 0.0 124 64.41 17 217 1.2 10.0	Ease of doing business score (0–100) Getting credit (rank) Score for getting credit (0–100) Strength of legal rights index (0–12) Depth of credit information index (0–8) Credit bureau coverage (% of adults) Credit registry coverage (% of adults) Protecting minority investors (rank) Score for protecting minority investors (0–100) Extent of disclosure index (0–10) Extent of disclosure index (0–10) Extent of shareholder suits index (0–10) Extent of ownership and control index (0–10) Extent of corporate transparency index (0–10) X Paying taxes (rank)	44 70.00 9 5 7.0 0.0 89 55.00 5 5 9 8 2 4	Cost (% of estate) Recovery rate (cents on the dollar) Strength of insolvency framework index (0–16) GNI per capita (USS) Population Trading across borders (rank) Score for trading across borders (0–100) Time to export Documentary compliance (hours) Border compliance (hours) Cost to export Documentary compliance (US\$) Border compliance (US\$) Time to import Documentary compliance (hours) Border compliance (hours) Cost to import Documentary compliance (hours) Border compliance (US\$)	2.5 25.0 27.1 8.0 2,410 8,251,162 140 60.47 96 42 75 660 120 72 85 790
Cost (% of property value) Quality of land administration index (0–30) PAPUA NEW GUINEA Ease of doing business rank (1–190) Starting a business (rank) Score for starting a business (0–100) Procedures (number) Time (days) Cost (% of income per capita) Minimum capital (% of income per capita) Dealing with construction permits (rank) Score for dealing with construction permits (0–100) Procedures (number) Time (days) Cost (% of warehouse value) Building quality control index (0–15) Getting electricity (rank) Score for getting electricity (0–100)	22.5 2.4 11.0 108 143 79.91 6 41 20.5 0.0 124 64.41 17 217 210.0	Ease of doing business score (0–100) Getting credit (rank) Score for getting credit (0–100) Strength of legal rights index (0–12) Depth of credit information index (0–8) Credit bureau coverage (% of adults) Credit registry coverage (% of adults) Protecting minority investors (rank) Score for protecting minority investors (0–100) Extent of disclosure index (0–10) Extent of director liability index (0–10) Extent of shareholder suits index (0–10) Extent of shareholder rights index (0–10) Extent of ownership and control lindex (0–10) Extent of corporate transparency index (0–10)	44 70.00 9 5 7.0 0.0 89 55.00 5 5 9 8 2	Cost (% of estate) Recovery rate (cents on the dollar) Strength of insolvency framework index (0–16) GNI per capita (USS) Population Trading across borders (rank) Score for trading across borders (0–100) Time to export Documentary compliance (hours) Border compliance (hours) Cost to export Documentary compliance (US\$) Border compliance (US\$) Border compliance (US\$) Border compliance (hours) Cost to import Documentary compliance (hours) Cost to import Documentary compliance (US\$) Border compliance (US\$) Border compliance (US\$) Border compliance (US\$)	2.5 25.0 27.1 8.0 2,410 8,251,162 140 60.47 96 42 75 660 120 72 85 790
Cost (% of property value) Quality of land administration index (0–30) PAPUA NEW GUINEA Ease of doing business rank (1–190) Starting a business (rank) Score for starting a business (0–100) Procedures (number) Time (days) Cost (% of income per capita) Minimum capital (% of income per capita) Dealing with construction permits (rank) Score for dealing with construction permits (0–100) Procedures (number) Time (days) Cost (% of warehouse value) Building quality control index (0–15) Getting electricity (rank) Score for getting electricity (0–100) Procedures (number) Time (days)	22.5 2.4 11.0 108 143 79.91 6 41 20.5 0.0 124 64.41 17 217 217 217 217 227 8.03 4 4 66	Ease of doing business score (0–100) Getting credit (rank) Score for getting credit (0–100) Strength of legal rights index (0–12) Depth of credit information index (0–8) Credit bureau coverage (% of adults) Credit registry coverage (% of adults) V Protecting minority investors (rank) Score for protecting minority investors (0–100) Extent of disclosure index (0–10) Extent of director liability index (0–10) Extent of ownership and control index (0–10) Extent of ownership and control index (0–10) Extent of comporate transparency index (0–10) X Paying taxes (rank) Score for paying taxes (0–100)	44 70.00 9 5 7.0 0.0 89 55.00 5 5 9 8 2 4	Cost (% of estate) Recovery rate (cents on the dollar) Strength of insolvency framework index (0–16) GNI per capita (USS) Population Trading across borders (rank) Score for trading across borders (0–100) Time to export Documentary compliance (hours) Border compliance (USS) Border compliance (USS) Time to import Documentary compliance (hours) Border compliance (hours) Cost to import Documentary compliance (hours) Border compliance (hours) Cost to import Documentary compliance (USS) Border compliance (USS) Border compliance (USS) Score for enforcing contracts (rank) Score for enforcing contracts (0–100) Time (days)	2.5 25.0 27.1 8.0 2,410 8,251,162 140 60.47 96 42 75 660 120 72 85 790
Cost (% of property value) Quality of land administration index (0–30) PAPUA NEW GUINEA Ease of doing business rank (1–190) Starting a business (nank) Score for starting a business (0–100) Procedures (number) Time (days) Cost (% of income per capita) Minimum capital (% of income per capita) Dealing with construction permits (rank) Score for dealing with construction permits (0–100) Procedures (number) Time (days) Cost (% of warehouse value) Building quality control index (0–15) Getting electricity (rank) Score for getting electricity (0–100) Procedures (number) Time (days) Cost (% of income per capita) Reliability of supply and transparency of tariffs index (0–8)	22.5 2.4 11.0 108 143 79.91 6 41 20.5 0.0 124 64.41 17 1.2 10.0 72 78.03 4 66 27.6	Ease of doing business score (0–100) Getting credit (rank) Score for getting credit (0–100) Strength of legal rights index (0–12) Depth of credit information index (0–8) Credit bureau coverage (% of adults) Credit registry coverage (% of adults) Protecting minority investors (rank) Score for protecting minority investors (0–100) Extent of disclosure index (0–10) Extent of director liability index (0–10) Extent of shareholder suits index (0–10) Extent of ownership and control index (0–10) Extent of corporate transparency index (0–10) X Paying taxes (rank) Score for paying taxes (0–100) Payments (number per year) Time (hours per year) Time (hours per year) Total tax and contribution rate (% of profit)	44 70.00 9 5 7.0 0.0 89 55.00 5 5 9 8 2 4 111 68.70 39 203 39.3	Cost (% of estate) Recovery rate (cents on the dollar) Strength of insolvency framework index (0–16) GNI per capita (USS) Population Trading across borders (rank) Score for trading across borders (0–100) Time to export Documentary compliance (hours) Border compliance (nours) Cost to export Documentary compliance (US\$) Border compliance (US\$) Time to import Documentary compliance (hours) Cost to import Documentary compliance (US\$) Border compliance (US\$) Border compliance (US\$) Border compliance (US\$) Score for enforcing contracts (rank) Score for enforcing contracts (0–100) Time (days) Cost (% of claim value) Quality of judicial processes index (0–18)	2.5 25.0 27.1 8.0 2,410 8,251,162 140 60.47 96 42 75 660 120 72 85 790 173 36.21 591 110.3 8.5
Cost (% of property value) Quality of land administration index (0–30) PAPUA NEW GUINEA Ease of doing business rank (1–190) Starting a business (rank) Score for starting a business (0–100) Procedures (number) Time (days) Cost (% of income per capita) Minimum capital (% of income per capita) Dealing with construction permits (rank) Score for dealing with construction permits (0–100) Procedures (number) Time (days) Cost (% of warehouse value) Building quality control index (0–15) Getting electricity (rank) Score for getting electricity (0–100) Procedures (number) Time (days) Cost (% of income per capita) Reliability of supply and transparency of tariffs index (0–8) Registering property (rank)	22.5 2.4 11.0 108 143 79.91 6 41 20.5 0.0 124 64.41 17 217 217 210.0 72 78.03 4 66 27.6 4	Ease of doing business score (0–100) Getting credit (rank) Score for getting credit (0–100) Strength of legal rights index (0–12) Depth of credit information index (0–8) Credit bureau coverage (% of adults) Credit registry coverage (% of adults) ✓ Protecting minority investors (rank) Score for protecting minority investors (0–100) Extent of disclosure index (0–10) Extent of disclosure index (0–10) Extent of shareholder suits index (0–10) Extent of shareholder suits index (0–10) Extent of corporate transparency index (0–10) X Paying taxes (rank) Score for paying taxes (0–100) Payments (number per year) Time (hours per year)	44 70.00 9 5 7.0 0.0 89 55.00 5 5 9 8 2 4	Cost (% of estate) Recovery rate (cents on the dollar) Strength of insolvency framework index (0–16) GNI per capita (USS) Population Trading across borders (rank) Score for trading across borders (0–100) Time to export Documentary compliance (hours) Border compliance (USS) Border compliance (USS) Border compliance (USS) Time to import Documentary compliance (hours) Cost to import Documentary compliance (hours) Border compliance (USS) Time to import Documentary compliance (hours) Cost to import Documentary compliance (USS) Border compliance (USS) Border compliance (USS) Border compliance (USS) Cost (of import Documentary compliance (USS) Border	2.5 25.0 27.1 8.0 27.1 8.0 8.251,162 140 60.47 96 42 75 660 120 72 85 790 173 36.21 110.3 8.5 142
Cost (% of property value) Quality of land administration index (0–30) PAPUA NEW GUINEA Ease of doing business rank (1–190) Starting a business (rank) Score for starting a business (0–100) Procedures (number) Time (days) Cost (% of income per capita) Minimum capital (% of income per capita) Dealing with construction permits (rank) Score for dealing with construction permits (0–100) Procedures (number) Time (days) Cost (% of warehouse value) Building quality control index (0–15) Getting electricity (rank) Score for getting electricity (0–100) Procedures (number) Time (days) Cost (% of income per capita) Reliability of supply and transparency of tariffs index (0–8) Registering property (rank) Score for registering property (0–100)	22.5 2.4 11.0 108 143 79.91 6 41 20.5 0.0 124 64.41 17 1.2 10.0 72 78.03 4 666 67.6 27.6 4	Ease of doing business score (0–100) Getting credit (rank) Score for getting credit (0–100) Strength of legal rights index (0–12) Depth of credit information index (0–8) Credit bureau coverage (% of adults) Credit registry coverage (% of adults) Protecting minority investors (rank) Score for protecting minority investors (0–100) Extent of disclosure index (0–10) Extent of director liability index (0–10) Extent of shareholder suits index (0–10) Extent of ownership and control index (0–10) Extent of corporate transparency index (0–10) X Paying taxes (rank) Score for paying taxes (0–100) Payments (number per year) Time (hours per year) Time (hours per year) Total tax and contribution rate (% of profit)	44 70.00 9 5 7.0 0.0 89 55.00 5 5 9 8 2 4 111 68.70 39 203 39.3	Cost (% of estate) Recovery rate (cents on the dollar) Strength of insolvency framework index (0–16) GNI per capita (USS) Population Trading across borders (rank) Score for trading across borders (0–100) Time to export Documentary compliance (hours) Border compliance (hours) Cost to export Documentary compliance (US\$) Border compliance (US\$) Border compliance (US\$) Time to import Documentary compliance (hours) Border compliance (hours) Cost to import Documentary compliance (hours) Border compliance (US\$) Enforcing contracts (rank) Score for enforcing contracts (0–100) Time (days) Cost (% of claim value) Quality of judicial processes index (0–18) Resolving insolvency (rank) Score for resolving insolvency (0–100)	2.5 25.0 27.1 8.0 2,410 8,251,162 140 60.47 96 42 75 660 120 72 85 790 173 36.21 591 110.3 8.5
Cost (% of property value) Quality of land administration index (0–30) PAPUA NEW GUINEA Ease of doing business rank (1–190) Starting a business (rank) Score for starting a business (0–100) Procedures (number) Time (days) Cost (% of income per capita) Minimum capital (% of income per capita) Dealing with construction permits (rank) Score for dealing with construction permits (0–100) Procedures (number) Time (days) Cost (% of warehouse value) Building quality control index (0–15) Getting electricity (rank) Score for getting electricity (0–100) Procedures (number) Time (days) Cost (% of income per capita) Reliability of supply and transparency of tariffs index (0–8) Registering property (rank) Score for registering property (0–100) Procedures (number)	22.5 2.4 11.0 108 143 79.91 6 41 20.5 0.0 124 64.41 17 1.2 10.0 72 78.03 4 66 27.6 4	Ease of doing business score (0–100) Getting credit (rank) Score for getting credit (0–100) Strength of legal rights index (0–12) Depth of credit information index (0–8) Credit bureau coverage (% of adults) Credit registry coverage (% of adults) Protecting minority investors (rank) Score for protecting minority investors (0–100) Extent of disclosure index (0–10) Extent of director liability index (0–10) Extent of shareholder suits index (0–10) Extent of ownership and control index (0–10) Extent of corporate transparency index (0–10) X Paying taxes (rank) Score for paying taxes (0–100) Payments (number per year) Time (hours per year) Time (hours per year) Total tax and contribution rate (% of profit)	44 70.00 9 5 7.0 0.0 89 55.00 5 5 9 8 2 4 111 68.70 39 203 39.3	Cost (% of estate) Recovery rate (cents on the dollar) Strength of insolvency framework index (0–16) GNI per capita (USS) Population Trading across borders (rank) Score for trading across borders (0–100) Time to export Documentary compliance (hours) Border compliance (US\$) Border compliance (US\$) Border compliance (US\$) Border compliance (US\$) Time to import Documentary compliance (hours) Cost to import Documentary compliance (US\$) Border compliance (US\$) Border compliance (US\$) Border compliance (US\$) Cost to import Documentary compliance (US\$) Border compliance (US\$)	2.5 25.0 27.1 8.0 2,410 8,251,162 140 60.47 96 42 75 660 120 72 85 790 173 36.21 591 110.3 8.5 32.28 3.0
Cost (% of property value) Quality of land administration index (0–30) PAPUA NEW GUINEA Ease of doing business rank (1–190) Starting a business (rank) Score for starting a business (0–100) Procedures (number) Time (days) Cost (% of income per capita) Minimum capital (% of income per capita) Dealing with construction permits (rank) Score for dealing with construction permits (0–100) Procedures (number) Time (days) Cost (% of warehouse value) Building quality control index (0–15) Getting electricity (rank) Score for getting electricity (0–100) Procedures (number) Time (days) Cost (% of income per capita) Reliability of supply and transparency of tariffs index (0–8) Registering property (rank) Score for registering property (0–100) Procedures (number) Time (days)	22.5 2.4 11.0 108 143 79.91 6 41 20.5 0.0 124 64.41 17 217 217 1.2 10.0 72 78.03 4 6 6 6 27.6 4 121 56.21 4 72	Ease of doing business score (0–100) Getting credit (rank) Score for getting credit (0–100) Strength of legal rights index (0–12) Depth of credit information index (0–8) Credit bureau coverage (% of adults) Credit registry coverage (% of adults) Protecting minority investors (rank) Score for protecting minority investors (0–100) Extent of disclosure index (0–10) Extent of director liability index (0–10) Extent of shareholder suits index (0–10) Extent of ownership and control index (0–10) Extent of corporate transparency index (0–10) X Paying taxes (rank) Score for paying taxes (0–100) Payments (number per year) Time (hours per year) Time (hours per year) Total tax and contribution rate (% of profit)	44 70.00 9 5 7.0 0.0 89 55.00 5 5 9 8 2 4 111 68.70 39 203 39.3	Cost (% of estate) Recovery rate (cents on the dollar) Strength of insolvency framework index (0–16) GNI per capita (USS) Population Trading across borders (rank) Score for trading across borders (0–100) Time to export Documentary compliance (hours) Border compliance (USS) Border compliance (USS) Border compliance (USS) Time to import Documentary compliance (hours) Border compliance (hours) Cost to import Documentary compliance (USS) Sorder compliance (hours) Border compliance (USS) Fine to import Documentary compliance (USS) Border compliance (Hours) Documentary compliance (Hours) Border compliance	2.5 25.0 27.1 8.0 27.1 8.0 27.1 8.0 8.251,162 140 60.47 96 42 75 660 120 72 85 790 173 36.21 110.3 8.5 142 32.28 3.0 23.0 23.0
Cost (% of property value) Quality of land administration index (0–30) PAPUA NEW GUINEA Ease of doing business rank (1–190) Starting a business (rank) Score for starting a business (0–100) Procedures (number) Time (days) Cost (% of income per capita) Minimum capital (% of income per capita) Dealing with construction permits (rank) Score for dealing with construction permits (0–100) Procedures (number) Time (days) Cost (% of warehouse value) Building quality control index (0–15) Getting electricity (rank) Score for getting electricity (0–100) Procedures (number) Time (days) Cost (% of income per capita) Reliability of supply and transparency of tariffs index (0–8) Registering property (rank) Score for registering property (0–100) Procedures (number)	22.5 2.4 11.0 108 143 79.91 6 41 20.5 0.0 124 64.41 17 1.2 10.0 72 78.03 4 66 27.6 4	Ease of doing business score (0–100) Getting credit (rank) Score for getting credit (0–100) Strength of legal rights index (0–12) Depth of credit information index (0–8) Credit bureau coverage (% of adults) Credit registry coverage (% of adults) Protecting minority investors (rank) Score for protecting minority investors (0–100) Extent of disclosure index (0–10) Extent of director liability index (0–10) Extent of shareholder suits index (0–10) Extent of ownership and control index (0–10) Extent of corporate transparency index (0–10) X Paying taxes (rank) Score for paying taxes (0–100) Payments (number per year) Time (hours per year) Time (hours per year) Total tax and contribution rate (% of profit)	44 70.00 9 5 7.0 0.0 89 55.00 5 5 9 8 2 4 111 68.70 39 203 39.3	Cost (% of estate) Recovery rate (cents on the dollar) Strength of insolvency framework index (0–16) GNI per capita (USS) Population Trading across borders (rank) Score for trading across borders (0–100) Time to export Documentary compliance (hours) Border compliance (US\$) Border compliance (US\$) Border compliance (US\$) Border compliance (US\$) Time to import Documentary compliance (hours) Cost to import Documentary compliance (US\$) Border compliance (US\$) Border compliance (US\$) Border compliance (US\$) Cost to import Documentary compliance (US\$) Border compliance (US\$)	2.5 25.0 27.1 8.0 2,410 8,251,162 140 60.47 96 42 75 660 120 72 85 790 173 36.21 591 110.3 8.5 32.28 3.0

✗ Change making it more difficult to do business

PARAGUAY Ease of doing business rank (1–190)	113	Latin America & Caribbean Ease of doing business score (0–100)	59.40	GNI per capita (US\$) Population	3,920 6,811,297
Starting a business (rank)	151	Getting credit (rank)	124	Trading across borders (rank)	127
Score for starting a business (0–100)	77.47	Score for getting credit (0–100)	40.00	Score for trading across borders (0–100)	65.10
Procedures (number)	7	Strength of legal rights index (0–12)	1	Time to export	
Time (days)	35 40.3	Depth of credit information index (0–8)	7	Documentary compliance (hours) Border compliance (hours)	24
Cost (% of income per capita) Minimum capital (% of income per capita)	0.0	Credit bureau coverage (% of adults) Credit registry coverage (% of adults)	24.5 24.4	Cost to export	120
William Capital (70 of income per capita)	0.0	Credit registry coverage (70 or addres)	24.4	Documentary compliance (US\$)	120
Dealing with construction permits (rank)	79	Protecting minority investors (rank)	140	Border compliance (US\$)	815
Score for dealing with construction permits (0–100)	70.51	Score for protecting minority investors (0–100)	41.67	Time to import	
Procedures (number) Time (days)	14 121	Extent of disclosure index (0–10)	6 5	Documentary compliance (hours)	36
Cost (% of warehouse value)	1.6	Extent of director liability index (0–10) Ease of shareholder suits index (0–10)	6	Border compliance (hours) Cost to import	24
Building quality control index (0–15)	8.0	Extent of shareholder rights index (0–10)	3	Documentary compliance (US\$)	135
		Extent of ownership and control index (0–10)	3	Border compliance (US\$)	500
✓ Getting electricity (rank)	101	Extent of corporate transparency index (0–10)	2		
Score for getting electricity (0–100)	70.20	Deview torres (seeds)	127	Enforcing contracts (rank)	91 57.92
Procedures (number) Time (days)	5 67	Paying taxes (rank) Score for paying taxes (0–100)	63.73	Score for enforcing contracts (0–100) Time (days)	606
Cost (% of income per capita)	165.5	Payments (number per year)	20	Cost (% of claim value)	30.0
Reliability of supply and transparency of tariffs index (0-8)	3	Time (hours per year)	378	Quality of judicial processes index (0-18)	8.5
		Total tax and contribution rate (% of profit)	35.0		
Registering property (rank)	74	Postfiling index (0–100)	46.56	Resolving insolvency (rank)	103
Score for registering property (0–100)	66.12			Score for resolving insolvency (0–100)	41.31
Procedures (number) Time (days)	6 46			Time (years) Cost (% of estate)	3.9 9.0
Cost (% of property value)	1.8			Recovery rate (cents on the dollar)	21.6
Quality of land administration index (0–30)	12.0			Strength of insolvency framework index (0–16)	9.5
PERU		Latin America & Caribbean		GNI per capita (US\$)	5,970
Ease of doing business rank (1–190)	68	Ease of doing business score (0–100)	68.83	Population	32,165,485
`				·	
Starting a business (rank)	125	Getting credit (rank)	32	Trading across borders (rank)	110
Score for starting a business (0–100) Procedures (number)	82.44 8	Score for getting credit (0–100) Strength of legal rights index (0–12)	75.00 7	Score for trading across borders (0–100) Time to export	68.22
Time (days)	24.5	Depth of credit information index (0–12)	8	Documentary compliance (hours)	48
Cost (% of income per capita)	9.9	Credit bureau coverage (% of adults)	100.0	Border compliance (hours)	48
Minimum capital (% of income per capita)	0.0	Credit registry coverage (% of adults)	38.2	Cost to export	
				Documentary compliance (US\$)	50
Dealing with construction permits (rank)	54	Protecting minority investors (rank)	51	Border compliance (US\$)	630
Score for dealing with construction permits (0–100) Procedures (number)	73.58 15	Score for protecting minority investors (0–100) Extent of disclosure index (0–10)	63.33 9	Time to import Documentary compliance (hours)	72
Time (days)	187	Extent of disclosure index (0–10) Extent of director liability index (0–10)	6	Border compliance (hours)	72
Cost (% of warehouse value)	1.2	Ease of shareholder suits index (0-10)	6	Cost to import	
Building quality control index (0–15)	13.0	Extent of shareholder rights index (0-10)	8	Documentary compliance (US\$)	80
		Extent of ownership and control index (0–10)	3	Border compliance (US\$)	700
Getting electricity (rank)	67 79.02	Extent of corporate transparency index (0–10)	6	Fufavaina antiqueta (mal)	70
Score for getting electricity (0–100) Procedures (number)	79.02	Paying taxes (rank)	120	Score for enforcing contracts (0–100)	60.70
Time (days)	67	Score for paying taxes (0–100)	65.37	Time (days)	426
Cost (% of income per capita)	348.4	Payments (number per year)	9	Cost (% of claim value)	35.7
Reliability of supply and transparency of tariffs index (0–8)	6	Time (hours per year)	260	Quality of judicial processes index (0–18)	8.5
Danietavina averantu (carla)	45	Total tax and contribution rate (% of profit)	36.8 19.24	Resolving insolvency (rank)	88
Registering property (rank) Score for registering property (0–100)	74.89	Postfiling index (0–100)	19.24	Score for resolving insolvency (0–100)	45.72
Procedures (number)	5			Time (years)	3.1
Time (days)	7.5			Cost (% of estate)	7.0
Cost (% of property value)	3.3			Recovery rate (cents on the dollar)	29.8
Quality of land administration index (0–30)	17.5			Strength of insolvency framework index (0–16)	9.5
PHILIPPINES		East Asia & Pacific		GNI per capita (US\$)	3,660
Ease of doing business rank (1–190)	124	Ease of doing business score (0–100)	57.68	Population	104,918,090
✓ Starting a business (rank)	166	Getting credit (rank)	184	Trading across borders (rank)	104
Score for starting a business (0–100)	71.97	Score for getting credit (0–100)	5.00	Score for trading across borders (0–100)	69.90
Procedures (number)	13	Strength of legal rights index (0–12)	1	Time to export	03.50
Time (days)	31	Depth of credit information index (0-8)	0	Documentary compliance (hours)	36
Cost (% of income per capita)	20.3	Credit bureau coverage (% of adults)	2.7	Border compliance (hours)	42
Minimum capital (% of income per capita)	2.8	Credit registry coverage (% of adults)	0.0	Cost to export	
Dealing with construction normits (rank)	0.4	Protecting minority investors (rank)	122	Documentary compliance (US\$)	53
✓ Dealing with construction permits (rank) Score for dealing with construction permits (0−100)	94 68.58	✓ Protecting minority investors (rank) Score for protecting minority investors (0–100)	132 43.33	Border compliance (US\$) Time to import	456
Procedures (number)	23	Extent of disclosure index (0–10)	43.33	Documentary compliance (hours)	96
Time (days)	122	Extent of director liability index (0-10)	3	Border compliance (hours)	120
Cost (% of warehouse value)	2.5	Ease of shareholder suits index (0–10)	7	Cost to import	
Building quality control index (0–15)	13.0	Extent of shareholder rights index (0–10)	1	Documentary compliance (US\$)	50 580
Getting electricity (rank)	29	Extent of ownership and control index (0–10) Extent of corporate transparency index (0–10)	6 7	Border compliance (US\$)	580
Score for getting electricity (0–100)	87.45	Extent of corporate dansparency index (0-10)	,	Enforcing contracts (rank)	151
Procedures (number)	4	Paying taxes (rank)	94	Score for enforcing contracts (0–100)	45.96
Time (days)	37	Score for paying taxes (0–100)	71.80	Time (days)	962
Cost (% of income per capita)	21.7	Payments (number per year)	14	Cost (% of claim value)	31.0
Reliability of supply and transparency of tariffs index (0–8)	6	Time (hours per year) Total tax and contribution rate (% of profit)	181 42.9	Quality of judicial processes index (0–18)	7.5
Registering property (rank)	116	Postfiling index (0–100)	50.00	Resolving insolvency (rank)	63
	57.56	. SSSIMING MINER (O 100/	50.00	Score for resolving insolvency (0–100)	55.22
Score for registering property (0–100)					2.7
Procedures (number)	9			Time (years)	
Procedures (number) Time (days)	9 35			Cost (% of estate)	32.0
Procedures (number)	9				

X Change making it more difficult to do business

POLAND	22	OECD high income Ease of doing business score (0–100)	76.95	GNI per capita (US\$)	12,710
Ease of doing business rank (1–190)	33			Population	37,975,841
Starting a business (rank)	121	Getting credit (rank)	32	Trading across borders (rank)	100.00
Score for starting a business (0–100) Procedures (number)	82.85 5	Score for getting credit (0–100) Strength of legal rights index (0–12)	75.00 7	Score for trading across borders (0–100) Time to export	100.00
Time (days)	37	Depth of credit information index (0–8)	8	Documentary compliance (hours)	1
Cost (% of income per capita)	11.8	Credit bureau coverage (% of adults)	98.1	Border compliance (hours)	0
Minimum capital (% of income per capita)	10.0	Credit registry coverage (% of adults)	0.0	Cost to export	0
Dealing with construction permits (rank)	40	Protecting minority investors (rank)	57	Documentary compliance (US\$) Border compliance (US\$)	0
Score for dealing with construction permits (0–100)	75.18	Score for protecting minority investors (0–100)	61.67	Time to import	
Procedures (number)	12	Extent of disclosure index (0–10)	7	Documentary compliance (hours)	1
Time (days) Cost (% of warehouse value)	153 0.3	Extent of director liability index (0–10) Ease of shareholder suits index (0–10)	2	Border compliance (hours) Cost to import	0
Building quality control index (0–15)	10.0	Extent of shareholder rights index (0–10)	6	Documentary compliance (US\$)	0
		Extent of ownership and control index (0–10)	5	Border compliance (US\$)	0
Getting electricity (rank)	58	Extent of corporate transparency index (0–10)	8		
Score for getting electricity (0–100) Procedures (number)	81.35 4	W Paying taxes (rank)	69	Enforcing contracts (rank)	53 64.36
Time (days)	122	X Paying taxes (rank) Score for paying taxes (0–100)	76.49	Score for enforcing contracts (0–100) Time (days)	685
Cost (% of income per capita)	17.3	Payments (number per year)	7	Cost (% of claim value)	19.4
Reliability of supply and transparency of tariffs index (0-8)	7	Time (hours per year)	334	Quality of judicial processes index (0–18)	11.0
Desistania a managento (contr	41	Total tax and contribution rate (% of profit)	40.7	Desching inschange (seel)	25
Registering property (rank)	76.09	Postfiling index (0–100)	77.36	Resolving insolvency (rank) Score for resolving insolvency (0–100)	76.48
Score for registering property (0—100) Procedures (number)	6			Time (years)	3.0
Time (days)	33			Cost (% of estate)	15.0
Cost (% of property value)	0.3			Recovery rate (cents on the dollar)	60.8
Quality of land administration index (0–30)	19.0			Strength of insolvency framework index (0–16)	14.0
PORTUGAL		OECD high income		GNI per capita (US\$)	19,820
Ease of doing business rank (1–190)	34	Ease of doing business score (0–100)	76.55	Population	10,293,718
Starting a business (rank)	57	Getting credit (rank)	112	Trading across borders (rank)	1
Score for starting a business (0–100)	90.89	Score for getting credit (0–100)	45.00	Score for trading across borders (0–100)	100.00
Procedures (number)	6	Strength of legal rights index (0–12)	2	Time to export	
Time (days)	6.5	Depth of credit information index (0–8)	7	Documentary compliance (hours)	1
Cost (% of income per capita)	2.0	Credit bureau coverage (% of adults)	7.9	Border compliance (hours)	0
Minimum capital (% of income per capita)	0.0	Credit registry coverage (% of adults)	100.0	Cost to export Documentary compliance (US\$)	0
Dealing with construction permits (rank)	60	Protecting minority investors (rank)	64	Border compliance (US\$)	0
Score for dealing with construction permits (0–100)	73.17	Score for protecting minority investors (0–100)	60.00	Time to import	
Procedures (number)	14	Extent of disclosure index (0–10)	6	Documentary compliance (hours)	1
Time (days) Cost (% of warehouse value)	160 1.2	Extent of director liability index (0–10)	5 7	Border compliance (hours)	0
Building quality control index (0–15)	11.0	Ease of shareholder suits index (0–10) Extent of shareholder rights index (0–10)	4	Cost to import Documentary compliance (US\$)	0
Salialing quality control mack to 15,		Extent of ownership and control index (0–10)	6	Border compliance (US\$)	0
Getting electricity (rank)	32	Extent of corporate transparency index (0–10)	8		
Score for getting electricity (0–100)	86.45	D	20	Enforcing contracts (rank)	35
Procedures (number) Time (days)	5 65	Paying taxes (rank) Score for paying taxes (0–100)	39 83.75	Score for enforcing contracts (0–100) Time (days)	67.91 755
Cost (% of income per capita)	34.5	Payments (number per year)	8	Cost (% of claim value)	17.2
Reliability of supply and transparency of tariffs index (0-8)	8	Time (hours per year)	243	Quality of judicial processes index (0–18)	13.5
		Total tax and contribution rate (% of profit)	39.8		
Registering property (rank) Score for registering property (0–100)	36 78.36	Postfiling index (0–100)	92.71	Resolving insolvency (rank)	16 80.01
Procedures (number)	1			Score for resolving insolvency (0—100) Time (years)	3.0
Time (days)	10			Cost (% of estate)	9.0
Cost (% of property value)	7.3			Recovery rate (cents on the dollar)	64.5
Quality of land administration index (0–30)	20.0			Strength of insolvency framework index (0–16)	14.5
PUERTO RICO (U.S.)		Latin America & Caribbean		GNI per capita (US\$)	19,269
Ease of doing business rank (1–190)	64	Ease of doing business score (0–100)	69.46	Population	3,337,177
Starting a business (rank)	53	Getting credit (rank)	3	Trading across borders (rank)	67
Score for starting a business (0–100)	91.23	Score for getting credit (0–100)	95.00	Score for trading across borders (0–100)	81.86
Procedures (number)	6	Strength of legal rights index (0–12)	12	Time to export	2
Time (days) Cost (% of income per capita)	5.5 1.3	Depth of credit information index (0–8) Credit bureau coverage (% of adults)	7 100.0	Documentary compliance (hours) Border compliance (hours)	2 48
Minimum capital (% of income per capita)	0.0	Credit registry coverage (% of adults)	0.0	Cost to export	40
William capital (70 of meome per capita)	0.0	credit registry coverage (70 or addres)	0.0	Documentary compliance (US\$)	75
Dealing with construction permits (rank)	141	Protecting minority investors (rank)	110	Border compliance (US\$)	386
		Score for protecting minority investors (0–100)		Time to import	2
Score for dealing with construction permits (0–100)	59.38		50.00		
Procedures (number)	22	Extent of disclosure index (0-10)	7	Documentary compliance (hours)	2
					48
Procedures (number) Time (days)	22 165	Extent of disclosure index (0–10) Extent of director liability index (0–10) Ease of shareholder suits index (0–10) Extent of shareholder rights index (0–10)	7 6 8 1	Documentary compliance (hours) Border compliance (hours) Cost to import Documentary compliance (US\$)	48 75
Procedures (number) Time (days) Cost (% of warehouse value) Building quality control index (0–15)	22 165 6.9 12.0	Extent of disclosure index (0–10) Extent of director liability index (0–10) Ease of shareholder suits index (0–10) Extent of shareholder rights index (0–10) Extent of ownership and control index (0–10)	7 6 8 1 2	Documentary compliance (hours) Border compliance (hours) Cost to import	48
Procedures (number) Time (days) Cost (% of warehouse value) Building quality control index (0–15) Getting electricity (rank)	22 165 6.9 12.0	Extent of disclosure index (0–10) Extent of director liability index (0–10) Ease of shareholder suits index (0–10) Extent of shareholder rights index (0–10)	7 6 8 1 2 6	Documentary compliance (hours) Border compliance (hours) Cost to import Documentary compliance (US\$) Border compliance (US\$)	48 75 386
Procedures (number) Time (days) Cost (% of warehouse value) Building quality control index (0–15) Getting electricity (rank) Score for getting electricity (0–100)	22 165 6.9 12.0 88 73.43	Extent of disclosure index (0–10) Extent of director liability index (0–10) Ease of shareholder suits index (0–10) Extent of shareholder rights index (0–10) Extent of ownership and control index (0–10) Extent of corporate transparency index (0–10)	7 6 8 1 2 6	Documentary compliance (hours) Border compliance (hours) Cost to import Documentary compliance (US\$) Border compliance (US\$) * Enforcing contracts (rank)	48 75 386 63
Procedures (number) Time (days) Cost (% of warehouse value) Building quality control index (0–15) Getting electricity (rank)	22 165 6.9 12.0	Extent of disclosure index (0–10) Extent of director liability index (0–10) Ease of shareholder suits index (0–10) Extent of shareholder rights index (0–10) Extent of ownership and control index (0–10)	7 6 8 1 2 6	Documentary compliance (hours) Border compliance (hours) Cost to import Documentary compliance (US\$) Border compliance (US\$)	48 75 386
Procedures (number) Time (days) Cost (% of warehouse value) Building quality control index (0–15) Getting electricity (rank) Score for getting electricity (0–100) Procedures (number) Time (days) Cost (% of income per capita)	22 165 6.9 12.0 88 73.43 5 32 351.9	Extent of disclosure index (0–10) Extent of director liability index (0–10) Ease of shareholder suits index (0–10) Extent of shareholder rights index (0–10) Extent of ownership and control index (0–10) Extent of corporate transparency index (0–10) Paying taxes (rank) Score for paying taxes (0–100) Payments (number per year)	7 6 8 1 2 6 162 52.42 16	Documentary compliance (hours) Border compliance (hours) Cost to import Documentary compliance (US\$) Border compliance (US\$) * Enforcing contracts (rank) Score for enforcing contracts (0–100) Time (days) Cost (% of claim value)	48 75 386 63 61.82 630 30.2
Procedures (number) Time (days) Cost (% of warehouse value) Building quality control index (0–15) Getting electricity (rank) Score for getting electricity (0–100) Procedures (number) Time (days)	22 165 6.9 12.0 88 73.43 5	Extent of disclosure index (0–10) Extent of director liability index (0–10) Ease of shareholder suits index (0–10) Extent of shareholder rights index (0–10) Extent of shareholder rights index (0–10) Extent of ownership and control index (0–10) Extent of corporate transparency index (0–10) Paying taxes (rank) Score for paying taxes (0–100) Payments (number per year) Time (hours per year)	7 6 8 1 2 6 162 52.42 16 218	Documentary compliance (hours) Border compliance (hours) Cost to import Documentary compliance (US\$) Border compliance (US\$) * Enforcing contracts (rank) Score for enforcing contracts (0–100) Time (days)	48 75 386 63 61.82 630
Procedures (number) Time (days) Cost (% of warehouse value) Building quality control index (0–15) Getting electricity (rank) Score for getting electricity (0–100) Procedures (number) Time (days) Cost (% of income per capita) Reliability of supply and transparency of tariffs index (0–8)	22 165 6.9 12.0 88 73.43 5 32 351.9	Extent of disclosure index (0–10) Extent of director liability index (0–10) Ease of shareholder suits index (0–10) Extent of shareholder rights index (0–10) Extent of ownership and control index (0–10) Extent of corporate transparency index (0–10) Paying taxes (rank) Score for paying taxes (0–100) Payments (number per year) Time (hours per year) Total tax and contribution rate (% of profit)	7 6 8 1 2 6 162 52,42 16 218 63,4	Documentary compliance (hours) Border compliance (hours) Cost to import Documentary compliance (US\$) Border compliance (US\$) **Enforcing contracts (rank) Score for enforcing contracts (0–100) Time (days) Cost (% of claim value) Quality of judicial processes index (0–18)	48 75 386 63 61.82 630 30.2 11.0
Procedures (number) Time (days) Cost (% of warehouse value) Building quality control index (0–15) Getting electricity (rank) Score for getting electricity (0–100) Procedures (number) Time (days) Cost (% of income per capita)	22 165 6.9 12.0 88 73.43 5 32 351.9	Extent of disclosure index (0–10) Extent of director liability index (0–10) Ease of shareholder suits index (0–10) Extent of shareholder rights index (0–10) Extent of shareholder rights index (0–10) Extent of ownership and control index (0–10) Extent of corporate transparency index (0–10) Paying taxes (rank) Score for paying taxes (0–100) Payments (number per year) Time (hours per year)	7 6 8 1 2 6 162 52.42 16 218	Documentary compliance (hours) Border compliance (hours) Cost to import Documentary compliance (US\$) Border compliance (US\$) * Enforcing contracts (rank) Score for enforcing contracts (0–100) Time (days) Cost (% of claim value)	48 75 386 63 61.82 630 30.2
Procedures (number) Time (days) Cost (% of warehouse value) Building quality control index (0–15) Getting electricity (rank) Score for getting electricity (0–100) Procedures (number) Time (days) Cost (% of income per capita) Reliability of supply and transparency of tariffs index (0–8) Registering property (rank) Score for registering property (0–100) Procedures (number)	22 165 6.9 12.0 88 73.43 5 32 351.9 3	Extent of disclosure index (0–10) Extent of director liability index (0–10) Ease of shareholder suits index (0–10) Extent of shareholder rights index (0–10) Extent of ownership and control index (0–10) Extent of corporate transparency index (0–10) Paying taxes (rank) Score for paying taxes (0–100) Payments (number per year) Time (hours per year) Total tax and contribution rate (% of profit)	7 6 8 1 2 6 162 52,42 16 218 63,4	Documentary compliance (hours) Border compliance (hours) Cost to import Documentary compliance (US\$) Border compliance (US\$) Enforcing contracts (rank) Score for enforcing contracts (0–100) Time (days) Cost (% of claim value) Quality of judicial processes index (0–18) Resolving insolvency (rank) Score for resolving insolvency (0–100) Time (years)	48 75 386 63 61.82 630 30.2 11.0 10 83.32 2.5
Procedures (number) Time (days) Cost (% of warehouse value) Building quality control index (0–15) Getting electricity (rank) Score for getting electricity (0–100) Procedures (number) Time (days) Cost (% of income per capita) Reliability of supply and transparency of tariffs index (0–8) Registering property (rank) Score for registering property (0–100) Procedures (number) Time (days)	22 165 6.9 12.0 88 73.43 5 32 351.9 3 159 46.14 8 191	Extent of disclosure index (0–10) Extent of director liability index (0–10) Ease of shareholder suits index (0–10) Extent of shareholder rights index (0–10) Extent of ownership and control index (0–10) Extent of corporate transparency index (0–10) Paying taxes (rank) Score for paying taxes (0–100) Payments (number per year) Time (hours per year) Total tax and contribution rate (% of profit)	7 6 8 1 2 6 162 52,42 16 218 63,4	Documentary compliance (hours) Border compliance (hours) Cost to import Documentary compliance (US\$) Border compliance (US\$) * Enforcing contracts (rank) Score for enforcing contracts (0–100) Time (days) Cost (% of claim value) Quality of judicial processes index (0–18) *Resolving insolvency (rank) Score for resolving insolvency (0–100) Time (years) Cost (% of estate)	48 75 386 63 61.82 630 30.2 11.0 10 83.32 2.5 11.0
Procedures (number) Time (days) Cost (% of warehouse value) Building quality control index (0–15) Getting electricity (rank) Score for getting electricity (0–100) Procedures (number) Time (days) Cost (% of income per capita) Reliability of supply and transparency of tariffs index (0–8) Registering property (rank) Score for registering property (0–100) Procedures (number)	22 165 6.9 12.0 88 73.43 5 32 351.9 3	Extent of disclosure index (0–10) Extent of director liability index (0–10) Ease of shareholder suits index (0–10) Extent of shareholder rights index (0–10) Extent of ownership and control index (0–10) Extent of corporate transparency index (0–10) Paying taxes (rank) Score for paying taxes (0–100) Payments (number per year) Time (hours per year) Total tax and contribution rate (% of profit)	7 6 8 1 2 6 162 52,42 16 218 63,4	Documentary compliance (hours) Border compliance (hours) Cost to import Documentary compliance (US\$) Border compliance (US\$) Enforcing contracts (rank) Score for enforcing contracts (0–100) Time (days) Cost (% of claim value) Quality of judicial processes index (0–18) Resolving insolvency (rank) Score for resolving insolvency (0–100) Time (years)	48 75 386 63 61.82 630 30.2 11.0 10 83.32 2.5

✗ Change making it more difficult to do business

QATAR Ease of doing business rank (1–190)	83	Middle East & North Africa Ease of doing business score (0–100)	65.89	GNI per capita (US\$) Population	61,07 2,639,21
Starting a business (rank)	84	✓ Getting credit (rank)	124	Trading across borders (rank)	9
Score for starting a business (0–100)	87.67	Score for getting credit (0–100)	40.00	Score for trading across borders (0–100)	71.5
Procedures (number)	7.5	Strength of legal rights index (0–12)	1 7	Time to export	1
Time (days) Cost (% of income per capita)	8 7.1	Depth of credit information index (0–8) Credit bureau coverage (% of adults)	0.0	Documentary compliance (hours) Border compliance (hours)	1 2
Minimum capital (% of income per capita)	0.0	Credit bureau coverage (% of adults)	28.2	Cost to export	
·······		,		Documentary compliance (US\$)	15
Dealing with construction permits (rank)	20	Protecting minority investors (rank)	178	Border compliance (US\$)	38
Score for dealing with construction permits (0–100)	79.16	Score for protecting minority investors (0–100)	28.33	Time to import	_
Procedures (number)	16	Extent of disclosure index (0–10)	2	Documentary compliance (hours)	7
Time (days) Cost (% of warehouse value)	58 2.0	Extent of director liability index (0–10) Ease of shareholder suits index (0–10)	2 2	Border compliance (hours) Cost to import	4
Building quality control index (0–15)	12.0	Extent of shareholder rights index (0–10)	4	Documentary compliance (US\$)	29
building quality control index (6 13)	12.0	Extent of smareholder rights index (0 10)	2	Border compliance (US\$)	55
Getting electricity (rank)	69	Extent of corporate transparency index (0–10)	5	(,	
Score for getting electricity (0–100)	78.59			Enforcing contracts (rank)	12
Procedures (number)	4	Paying taxes (rank)	2	Score for enforcing contracts (0–100)	52.7
Time (days) Cost (% of income per capita)	90 12.5	Score for paying taxes (0–100) Payments (number per year)	99.44 4	Time (days) Cost (% of claim value)	57 21
Reliability of supply and transparency of tariffs index (0–8)	5	Time (hours per year)	41	Quality of judicial processes index (0–18)	3
reliability of supply and transparency of tariffs fruex (0-6)	J	Total tax and contribution rate (% of profit)	11.3	Quality of Judicial processes fildex (0-10)	٥.
Registering property (rank)	20	Postfiling index (0–100)	not applicable	Resolving insolvency (rank)	12
Score for registering property (0–100)	83.27	3 ,		Score for resolving insolvency (0–100)	38.1
Procedures (number)	6			Time (years)	2
Time (days)	12			Cost (% of estate)	22
Cost (% of property value)	0.3			Recovery rate (cents on the dollar)	30
Quality of land administration index (0–30)	24.5			Strength of insolvency framework index (0–16)	7
ROMANIA		Europe & Central Asia		GNI per capita (US\$)	9,97
Ease of doing business rank (1–190)	52	Ease of doing business score (0–100)	72.30	Population	19,586,53
•				•	12,223,22
Starting a business (rank)	111	Getting credit (rank)	22	Trading across borders (rank)	
Score for starting a business (0–100)	83.90	Score for getting credit (0–100)	80.00	Score for trading across borders (0–100)	100.0
Procedures (number)	6	Strength of legal rights index (0–12)	9	Time to export	
Time (days)	35 0.4	Depth of credit information index (0–8)	7	Documentary compliance (hours) Border compliance (hours)	
Cost (% of income per capita) Minimum capital (% of income per capita)	0.4	Credit bureau coverage (% of adults) Credit registry coverage (% of adults)	55.7 18.3	Cost to export	
William Capital (70 of income per capita)	0.5	Credit registry coverage (76 or addres)	10.5	Documentary compliance (US\$)	
Dealing with construction permits (rank)	146	Protecting minority investors (rank)	64	Border compliance (US\$)	
Score for dealing with construction permits (0–100)	58.20	Score for protecting minority investors (0–100)	60.00	Time to import	
Procedures (number)	24	Extent of disclosure index (0-10)	9	Documentary compliance (hours)	
Time (days)	260	Extent of director liability index (0-10)	4	Border compliance (hours)	
Cost (% of warehouse value)	2.1	Ease of shareholder suits index (0–10)	5	Cost to import	
Building quality control index (0–15)	13.0	Extent of shareholder rights index (0–10)	6	Documentary compliance (US\$)	
Catting alastuisity (soul)	154	Extent of ownership and control index (0–10)	5 7	Border compliance (US\$)	
Getting electricity (rank) Score for getting electricity (0–100)	53.53	Extent of corporate transparency index (0–10)	/	Enforcing contracts (rank)	1
Procedures (number)	9	Paying taxes (rank)	49	Score for enforcing contracts (0–100)	72.2
Time (days)	174	Score for paying taxes (0–100)	80.30	Time (days)	51
Cost (% of income per capita)	449.7	Payments (number per year)	14	Cost (% of claim value)	25
Reliability of supply and transparency of tariffs index (0–8)	7	Time (hours per year)	163	Quality of judicial processes index (0–18)	14
		Total tax and contribution rate (% of profit)	40.0		
Registering property (rank)	44	Postfiling index (0–100)	76.82	Resolving insolvency (rank)	50.5
Score for registering property (0–100)	74.96			Score for resolving insolvency (0–100)	59.8
Procedures (number)	6 14.5			Time (years) Cost (% of estate)	3. 10.
Time (days) Cost (% of property value)	1.3			Recovery rate (cents on the dollar)	35
Quality of land administration index (0–30)	17.0			Strength of insolvency framework index (0–16)	13
	17.0			<u> </u>	
RUSSIAN FEDERATION	24	Europe & Central Asia	77.37	GNI per capita (US\$)	9,23
Ease of doing business rank (1–190)	31	Ease of doing business score (0–100)	11.31	Population	144,495,04
Starting a business (rank)	32	Getting credit (rank)	22	✓ Trading across borders (rank)	9
Score for starting a business (0–100)	93.04	Score for getting credit (0–100)	80.00	Score for trading across borders (0–100)	71.0
Procedures (number)	4	Strength of legal rights index (0–12)	9	Time to export	
Time (days)	10.1	Depth of credit information index (0–8)	7	Documentary compliance (hours)	25
Cost (% of income per capita)	1.1	Credit bureau coverage (% of adults)	88.0	Border compliance (hours)	
Minimum capital (% of income per capita)	0.0	Credit registry coverage (% of adults)	0.0	Cost to export	
Dealing with construction permits (rapk)	48	Protecting minority investors (rank)	57	Documentary compliance (US\$) Border compliance (US\$)	5
Dealing with construction permits (rank) Score for dealing with construction permits (0–100)	74.61	Score for protecting minority investors (0–100)	61.67	Time to import	D:
Procedures (number)	15.1	Extent of disclosure index (0–10)	6	Documentary compliance (hours)	42
Time (days)	193.8	Extent of director liability index (0-10)	2	Border compliance (hours)	
Cost (% of warehouse value)	1.2	Ease of shareholder suits index (0-10)	7	Cost to import	
Building quality control index (0–15)	14.0	Extent of shareholder rights index (0–10)	9	Documentary compliance (US\$)	152
		Extent of ownership and control index (0–10)	5	Border compliance (US\$)	587
Getting electricity (rank)	12	Extent of corporate transparency index (0–10)	8	Fufavoire contracts (1)	
Score for getting electricity (0–100)	94.00	✓ Paying taxes (rank)	F2	Enforcing contracts (rank)	72
Procedures (number) Time (days)	2 73	Score for paying taxes (0–100)	53 79.77	Score for enforcing contracts (0–100) Time (days)	72. 3:
Cost (% of income per capita)	5.7	Payments (number per year)	79.77	Cost (% of claim value)	16
Reliability of supply and transparency of tariffs index (0–8)	8	Time (hours per year)	168	Quality of judicial processes index (0–18)	9
y	٥	Total tax and contribution rate (% of profit)	46.3	,	-
Registering property (rank)	12	Postfiling index (0–100)	73.14	Resolving insolvency (rank)	
Score for registering property (0–100)	88.74	•		Score for resolving insolvency (0–100)	58.6
Procedures (number)	4			Time (years)	2
	13			Cost (% of estate)	9.42
Time (days)					
	0.1			Recovery rate (cents on the dollar)	

✗ Change making it more difficult to do business

	RWANDA		Sub-Saharan Africa		sier to do business X Change making it more diffi GNI per capita (US\$)	720
	Ease of doing business rank (1–190)	29	Ease of doing business score (0–100)	77.88	Population	12,208,407
~	Starting a business (rank)		✓ Getting credit (rank)	3		88
	Score for starting a business (0–100)	91.39	Score for getting credit (0–100)	95.00	Score for trading across borders (0–100)	74.98
	Procedures (number) Time (days)	5 4	Strength of legal rights index (0–12) Depth of credit information index (0–8)	11 8	Time to export Documentary compliance (hours)	30
	Cost (% of income per capita)	14.8	Credit bureau coverage (% of adults)	20.1	Border compliance (hours)	83
	Minimum capital (% of income per capita)	0.0	Credit registry coverage (% of adults)	9.2	Cost to export	
	5 II II I I I I I I I I I I I I I I I I	405			Documentary compliance (US\$)	110
	Dealing with construction permits (rank) Score for dealing with construction permits (0–100)	106 67.01	Protecting minority investors (rank) Score for protecting minority investors (0–100)	76.67	Border compliance (US\$) Time to import	183
	Procedures (number)	15	Extent of disclosure index (0–10)	8	Documentary compliance (hours)	48
	Time (days)	113	Extent of director liability index (0-10)	9	Border compliance (hours)	74
	Cost (% of warehouse value)	12.0	Ease of shareholder suits index (0–10)	5	Cost to import	121
	Building quality control index (0–15)	14.0	Extent of shareholder rights index (0–10) Extent of ownership and control index (0–10)	8 9	Documentary compliance (US\$) Border compliance (US\$)	121 282
,	Getting electricity (rank)	68	Extent of comporate transparency index (0–10)	7	border compliance (034)	202
	Score for getting electricity (0–100)	78.72			Enforcing contracts (rank)	78
	Procedures (number)	4	Paying taxes (rank)	35	Score for enforcing contracts (0–100)	59.54
	Time (days) Cost (% of income per capita)	30 2,083.3	Score for paying taxes (0–100) Payments (number per year)	84.55 8	Time (days) Cost (% of claim value)	230 82.7
	Reliability of supply and transparency of tariffs index (0–8)	2,003.5	Time (hours per year)	95.5	Quality of judicial processes index (0–18)	14.5
		_	Total tax and contribution rate (% of profit)	33.2	()	
~	Registering property (rank)	2	Postfiling index (0–100)	63.68	Resolving insolvency (rank)	58
	Score for registering property (0–100)	93.70			Score for resolving insolvency (0–100)	57.20
	Procedures (number)	3 7			Time (years)	2.5
	Time (days) Cost (% of property value)	0.1			Cost (% of estate) Recovery rate (cents on the dollar)	29.0 19.2
	Quality of land administration index (0–30)	28.5			Strength of insolvency framework index (0–16)	15.0
	SAMOA		East Asia & Pacific		GNI per capita (US\$)	4,100
	Ease of doing business rank (1–190)	90	Ease of doing business score (0–100)	63.77	Population	196,440
	Starting a business (rank)	41	Getting credit (rank)	112	Trading across borders (rank)	151
	Score for starting a business (0–100)	92.56	Score for getting credit (0–100)	45.00	Score for trading across borders (0–100)	57.81
	Procedures (number)	4	Strength of legal rights index (0–12)	9	Time to export	37.01
	Time (days)	9	Depth of credit information index (0-8)	0	Documentary compliance (hours)	24
	Cost (% of income per capita)	7.2	Credit bureau coverage (% of adults)	0.0	Border compliance (hours)	51
	Minimum capital (% of income per capita)	0.0	Credit registry coverage (% of adults)	0.0	Cost to export	180
	Dealing with construction permits (rank)	90	Protecting minority investors (rank)	83	Documentary compliance (US\$) Border compliance (US\$)	1,400
	Score for dealing with construction permits (0–100)	68.70	Score for protecting minority investors (0–100)	56.67	Time to import	.,
	Procedures (number)	18	Extent of disclosure index (0-10)	5	Documentary compliance (hours)	25
	Time (days)	58	Extent of director liability index (0–10)	6	Border compliance (hours)	84
	Cost (% of warehouse value) Building quality control index (0–15)	0.8 6.0	Ease of shareholder suits index (0–10) Extent of shareholder rights index (0–10)	9	Cost to import Documentary compliance (US\$)	230
	building quality control index (0-15)	0.0	Extent of smareholder rights findex (0–10)	3	Border compliance (US\$)	900
	Getting electricity (rank)	65	Extent of corporate transparency index (0–10)	3		
	Score for getting electricity (0–100)	79.70			Enforcing contracts (rank)	86
	Procedures (number)	4 34	Paying taxes (rank)	74	Score for enforcing contracts (0–100)	58.59 455
	Time (days) Cost (% of income per capita)	615.1	Score for paying taxes (0–100) Payments (number per year)	75.71 37	Time (days) Cost (% of claim value)	24.4
	Reliability of supply and transparency of tariffs index (0–8)	4	Time (hours per year)	224	Quality of judicial processes index (0–18)	5.5
			Total tax and contribution rate (% of profit)	19.3		
	Registering property (rank)	65	Postfiling index (0–100)	86.55	Resolving insolvency (rank)	140
	Score for registering property (0–100) Procedures (number)	69.51 5			Score for resolving insolvency (0–100) Time (years)	33.45 2.0
	Time (days)	15			Cost (% of estate)	38.0
	Cost (% of property value)	3.8			Recovery rate (cents on the dollar)	18.6
	Quality of land administration index (0-30)	13.0			Strength of insolvency framework index (0–16)	7.5
	SAN MARINO		Europe & Central Asia		GNI per capita (US\$)	48,211
	Ease of doing business rank (1–190)	88	Ease of doing business score (0-100)	64.74	Population	33,400
	Starting a business (rank)	113	✓ Getting credit (rank)	144	Trading across borders (rank)	20
	Score for starting a business (0–100)	83.71	Score for getting credit (0–100)	30.00	Score for trading across borders (0–100)	97.48
	Procedures (number)	8	Strength of legal rights index (0–12)	1	Time to export	
	Time (days) Cost (% of income per capita)	12.5 9.0	Depth of credit information index (0–8) Credit bureau coverage (% of adults)	5	Documentary compliance (hours)	1
	Minimum capital (% of income per capita)	29.8	Credit bureau coverage (% of adults) Credit registry coverage (% of adults)	0.0 80.1	Border compliance (hours) Cost to export	U
	William capital (70 of meome per capita)	25.0	create registry coverage (70 or addits)	00.1	Documentary compliance (US\$)	0
	Dealing with construction permits (rank)	72	Protecting minority investors (rank)	177	Border compliance (US\$)	0
	Score for dealing with construction permits (0–100)	71.33	Score for protecting minority investors (0–100)	30.00	Time to import	
	Procedures (number) Time (days)	15 145.5	Extent of disclosure index (0–10) Extent of director liability index (0–10)	3 2	Documentary compliance (hours) Border compliance (hours)	3
	Cost (% of warehouse value)	5.4	Ease of shareholder suits index (0–10)	8	Cost to import	4
	Building quality control index (0–15)	13.0	Extent of shareholder rights index (0-10)	3	Documentary compliance (US\$)	100
			Extent of ownership and control index (0-10)	1	Border compliance (US\$)	50
	Getting electricity (rank)	18	Extent of corporate transparency index (0–10)	1	Enforcing contracts (re-li)	0.3
				42	Enforcing contracts (rank) Score for enforcing contracts (0–100)	59.25
	Score for getting electricity (0–100)	90.63	Paving taxes (rank)			
		90.63 3 45	Paying taxes (rank) Score for paying taxes (0–100)	42 82.32	Time (days)	575
	Score for getting electricity (0–100) Procedures (number) Time (days) Cost (% of income per capita)	3 45 59.0	Score for paying taxes (0–100) Payments (number per year)	82.32 18	Time (days) Cost (% of claim value)	575 13.9
	Score for getting electricity (0–100) Procedures (number) Time (days)	3 45	Score for paying taxes (0–100) Payments (number per year) Time (hours per year)	82.32 18 52	Time (days)	575
	Score for getting electricity (0–100) Procedures (number) Time (days) Cost (% of income per capita) Reliability of supply and transparency of tariffs index (0–8)	3 45 59.0 6	Score for paying taxes (0–100) Payments (number per year) Time (hours per year) Total tax and contribution rate (% of profit)	82.32 18 52 35.4	Time (days) Cost (% of claim value) Quality of judicial processes index (0–18)	575 13.9 5.5
×	Score for getting electricity (0–100) Procedures (number) Time (days) Cost (% of income per capita) Reliability of supply and transparency of tariffs index (0–8) Registering property (rank)	3 45 59.0 6	Score for paying taxes (0–100) Payments (number per year) Time (hours per year)	82.32 18 52	Time (days) Cost (% of claim value) Quality of judicial processes index (0–18) Resolving insolvency (rank)	575 13.9 5.5
×	Score for getting electricity (0–100) Procedures (number) Time (days) Cost (% of income per capita) Reliability of supply and transparency of tariffs index (0–8)	3 45 59.0 6	Score for paying taxes (0–100) Payments (number per year) Time (hours per year) Total tax and contribution rate (% of profit)	82.32 18 52 35.4	Time (days) Cost (% of claim value) Quality of judicial processes index (0–18)	575 13.9 5.5
×	Score for getting electricity (0–100) Procedures (number) Time (days) Cost (% of income per capita) Reliability of supply and transparency of tariffs index (0–8) Registering property (rank) Score for registering property (0–100) Procedures (number) Time (days)	3 45 59.0 6 101 61.52 9 42.5	Score for paying taxes (0–100) Payments (number per year) Time (hours per year) Total tax and contribution rate (% of profit)	82.32 18 52 35.4	Time (days) Cost (% of claim value) Quality of judicial processes index (0–18) Resolving insolvency (rank) Score for resolving insolvency (0–100) Time (years) Cost (% of estate)	575 13.9 5.5 105 41.19 2.3 5.0
x	Score for getting electricity (0–100) Procedures (number) Time (days) Cost (% of income per capita) Reliability of supply and transparency of tariffs index (0–8) Registering property (rank) Score for registering property (0–100) Procedures (number)	3 45 59.0 6 101 61.52 9	Score for paying taxes (0–100) Payments (number per year) Time (hours per year) Total tax and contribution rate (% of profit)	82.32 18 52 35.4	Time (days) Cost (% of claim value) Quality of judicial processes index (0–18) Resolving insolvency (rank) Score for resolving insolvency (0–100) Time (years)	575 13.9 5.5 105 41.19 2.3

	SÃO TOMÉ AND PRÍNCIPE		Sub-Saharan Africa	Neioini making it	GNI per capita (US\$)	1,770
	Ease of doing business rank (1–190)	170	Ease of doing business score (0–100)	45.14	Population	204,327
	Starting a business (rank)	148	Getting credit (rank)	161	Trading across borders (rank)	122
	Score for starting a business (0–100) Procedures (number)	78.32 6	Score for getting credit (0–100) Strength of legal rights index (0–12)	25.00 0	Score for trading across borders (0–100) Time to export	66.03
	Time (days)	7	Depth of credit information index (0-8)	5	Documentary compliance (hours)	46
	Cost (% of income per capita) Minimum capital (% of income per capita)	12.3 178.5	Credit bureau coverage (% of adults) Credit registry coverage (% of adults)	0.0 17.2	Border compliance (hours)	83
	Willimani Capital (% of income per capita)	170.3	Credit registry coverage (% or addits)	17.2	Cost to export Documentary compliance (US\$)	194
	Dealing with construction permits (rank)	111	Protecting minority investors (rank)	188	Border compliance (US\$)	426
	Score for dealing with construction permits (0–100) Procedures (number)	66.64 16	Score for protecting minority investors (0–100) Extent of disclosure index (0–10)	21.67	Time to import Documentary compliance (hours)	17
	Time (days)	67	Extent of director liability index (0-10)	1	Border compliance (hours)	150
	Cost (% of warehouse value)	2.2 5.0	Ease of shareholder suits index (0–10)	6	Cost to import Documentary compliance (US\$)	75
	Building quality control index (0–15)	5.0	Extent of shareholder rights index (0–10) Extent of ownership and control index (0–10)	2	Border compliance (US\$)	75 406
	Getting electricity (rank)	125	Extent of corporate transparency index (0–10)	1		
	Score for getting electricity (0–100) Procedures (number)	62.00 4	Paying taxes (rank)	135	 Enforcing contracts (rank) Score for enforcing contracts (0–100) 	185 28.84
	Time (days)	89	Score for paying taxes (0–100)	61.80	Time (days)	1,185
	Cost (% of income per capita)	362.3	Payments (number per year)	46	Cost (% of claim value)	45.6
	Reliability of supply and transparency of tariffs index (0–8)	0	Time (hours per year) Total tax and contribution rate (% of profit)	424 37.0	Quality of judicial processes index (0–18)	4.5
	Registering property (rank)	173	Postfiling index (0–100)	92.20	Resolving insolvency (rank)	168
	Score for registering property (0–100)	41.08			Score for resolving insolvency (0–100)	0.00
	Procedures (number) Time (days)	8 52			Time (years) Cost (% of estate)	no practice no practice
	Cost (% of property value)	10.2			Recovery rate (cents on the dollar)	0.0
	Quality of land administration index (0–30)	4.5			Strength of insolvency framework index (0–16)	0.0
	SAUDI ARABIA	02	Middle East & North Africa	62.50	GNI per capita (US\$)	20,080
	Ease of doing business rank (1–190)	92	Ease of doing business score (0–100)	63.50	Population	32,938,213
	Starting a business (rank) Score for starting a business (0–100)	141 80.07	Getting credit (rank) Score for getting credit (0–100)	45.00	✓ Trading across borders (rank) Score for trading across borders (0–100)	158
	Procedures (number)	11	Strength of legal rights index (0–12)	45.00	Time to export	54.31
	Time (days)	18	Depth of credit information index (0-8)	8	Documentary compliance (hours)	60
	Cost (% of income per capita) Minimum capital (% of income per capita)	6.6 0.0	Credit bureau coverage (% of adults) Credit registry coverage (% of adults)	63.2 0.0	Border compliance (hours) Cost to export	50
	William Capital (70 of income per capita)	0.0	Credit registry coverage (70 or addres)	0.0	Documentary compliance (US\$)	105
	Dealing with construction permits (rank)	36	✓ Protecting minority investors (rank)	7	Border compliance (US\$)	363
	Score for dealing with construction permits (0–100) Procedures (number)	75.71 17	Score for protecting minority investors (0–100) Extent of disclosure index (0–10)	80.00	Time to import Documentary compliance (hours)	90
	Time (days)	91.5	Extent of director liability index (0-10)	9	Border compliance (hours)	228
	Cost (% of warehouse value)	2.1	Ease of shareholder suits index (0–10)	4 8	Cost to import	390
	Building quality control index (0–15)	12.0	Extent of shareholder rights index (0–10) Extent of ownership and control index (0–10)	8	Documentary compliance (US\$) Border compliance (US\$)	779
V	Getting electricity (rank)	64	Extent of corporate transparency index (0–10)	10		
	Score for getting electricity (0–100) Procedures (number)	79.89 5	Paying taxes (rank)	78	 Enforcing contracts (rank) Score for enforcing contracts (0–100) 	59 63.41
	Time (days)	68	Score for paying taxes (0–100)	75.00	Time (days)	575
	Cost (% of income per capita) Reliability of supply and transparency of tariffs index (0–8)	31.2 6	Payments (number per year) Time (hours per year)	3 39	Cost (% of claim value) Quality of judicial processes index (0–18)	27.5 10.5
	reliability of supply and transparency of tariffs findex (0–6)	O	Total tax and contribution rate (% of profit)	15.7	Quality of Judicial processes fluex (0–16)	10.5
	Registering property (rank)	24	Postfiling index (0–100)	0.00	Resolving insolvency (rank)	168
	Score for registering property (0–100) Procedures (number)	81.61			Score for resolving insolvency (0–100) Time (years)	0.00 no practice
	Time (days)	1.5			Cost (% of estate)	no practice
	Cost (% of property value)	0.0 10.5			Recovery rate (cents on the dollar) Strength of insolvency framework index (0–16)	0.0 0.0
	Quality of land administration index (0–30)	10.5	Cali Calanna Africa			
	SENEGAL Ease of doing business rank (1–190)	141	Sub-Saharan Africa Ease of doing business score (0–100)	54.15	GNI per capita (US\$) Population	950 15.850.567
	Starting a business (rank)	64	Getting credit (rank)	144		139
	Score for starting a business (0–100)	89.94	Score for getting credit (0–100)	30.00	Trading across borders (rank) Score for trading across borders (0–100)	60.85
	Procedures (number)	4	Strength of legal rights index (0–12)	6	Time to export	
	Time (days) Cost (% of income per capita)	6 32.0	Depth of credit information index (0–8) Credit bureau coverage (% of adults)	0 2.7	Documentary compliance (hours) Border compliance (hours)	26 61
	Minimum capital (% of income per capita)	4.3	Credit registry coverage (% of adults)	0.7	Cost to export	01
	Dealing with construction permits (rank)	140	Protecting minority investors (rank)	140	Documentary compliance (US\$) Border compliance (US\$)	96 547
	Score for dealing with construction permits (0–100)	59.60	Score for protecting minority investors (0–100)	41.67	Time to import	347
	Procedures (number)	14	Extent of disclosure index (0–10)	7	Documentary compliance (hours)	72
	Time (days) Cost (% of warehouse value)	177 9.8	Extent of director liability index (0–10) Ease of shareholder suits index (0–10)	1 6	Border compliance (hours) Cost to import	53
	Building quality control index (0–15)	10.0	Extent of shareholder rights index (0-10)	4	Documentary compliance (US\$)	545
	Getting electricity (rank)	127	Extent of ownership and control index (0–10) Extent of corporate transparency index (0–10)	3 4	Border compliance (US\$)	702
	Score for getting electricity (0–100)	61.37	Extent of corporate transparency index (0-10)	4	✓ Enforcing contracts (rank)	142
	Procedures (number)	6	Paying taxes (rank)	171	Score for enforcing contracts (0–100)	48.15
	Time (days) Cost (% of income per capita)	75 3,419.7	Score for paying taxes (0–100) Payments (number per year)	48.08 58	Time (days) Cost (% of claim value)	740 36.4
	Reliability of supply and transparency of tariffs index (0–8)	5	Time (hours per year)	441	Quality of judicial processes index (0–18)	6.5
	Posictoring property (rapk)	118	Total tax and contribution rate (% of profit) Postfiling index (0–100)	45.1 71.81	Posalvina insolvency (real)	94
~	Registering property (rank) Score for registering property (0–100)	57.47	rostilling index (0=100)	/1.81	Resolving insolvency (rank) Score for resolving insolvency (0–100)	44.33
	Procedures (number)	5			Time (years)	3.0
	Time (days) Cost (% of property value)	41 7.6			Cost (% of estate) Recovery rate (cents on the dollar)	20.0 30.1
	Quality of land administration index (0–30)	10.0			Strength of insolvency framework index (0–16)	9.0
_			oss situ of an aconomy though for 11 aconomies th			

✗ Change making it more difficult to do business

SERBIA		Europe & Central Asia		sier to do business X Change making it more diffice GNI per capita (US\$)	5,180
Ease of doing business rank (1–190)	48	Ease of doing business score (0–100)	73.49	Population	7,022,268
Starting a business (rank)	40	Getting credit (rank)	60	Trading across borders (rank)	23
Score for starting a business (0–100)	92.59	Score for getting credit (0–100)	65.00	Score for trading across borders (0–100)	96.64
Procedures (number)	5	Strength of legal rights index (0–12)	6	Time to export	
Time (days)	5.5 2.2	Depth of credit information index (0–8) Credit bureau coverage (% of adults)	7 100.0	Documentary compliance (hours) Border compliance (hours)	2 4
Cost (% of income per capita) Minimum capital (% of income per capita)	0.0	Credit bureau coverage (% of adults) Credit registry coverage (% of adults)	0.0	Cost to export	4
William capital (70 of income per capita)	0.0	creative gray coverage (70 of addits)	0.0	Documentary compliance (US\$)	35
Dealing with construction permits (rank)	11	Protecting minority investors (rank)	83	Border compliance (US\$)	47
Score for dealing with construction permits (0–100)	84.42	Score for protecting minority investors (0–100)	56.67	Time to import	
Procedures (number) Time (days)	11 106	Extent of disclosure index (0–10) Extent of director liability index (0–10)	4 6	Documentary compliance (hours) Border compliance (hours)	3 4
Cost (% of warehouse value)	1.7	Ease of shareholder suits index (0–10)	5	Cost to import	4
Building quality control index (0-15)	14.0	Extent of shareholder rights index (0-10)	6	Documentary compliance (US\$)	35
		Extent of ownership and control index (0–10)	7	Border compliance (US\$)	52
Getting electricity (rank) Score for getting electricity (0–100)	70.01	Extent of corporate transparency index (0–10)	6	Enforcing contracts (rank)	65
Procedures (number)	70.01	Paying taxes (rank)	79	Score for enforcing contracts (0–100)	61.41
Time (days)	125	Score for paying taxes (0–100)	74.75	Time (days)	635
Cost (% of income per capita)	212.1	Payments (number per year)	33	Cost (% of claim value)	40.8
Reliability of supply and transparency of tariffs index (0–8)	5	Time (hours per year)	225.5	Quality of judicial processes index (0–18)	13.0
Registering property (rank)	55	Total tax and contribution rate (% of profit) Postfiling index (0–100)	36.6 91.09	Resolving insolvency (rank)	49
Score for registering property (0–100)	72.60	rostning index (o roo)	51.05	Score for resolving insolvency (0–100)	60.78
Procedures (number)	6			Time (years)	2.0
Time (days)	21			Cost (% of estate)	20.0
Cost (% of property value)	2.8			Recovery rate (cents on the dollar)	34.5
Quality of land administration index (0–30)	18.0			Strength of insolvency framework index (0–16)	13.5
SEYCHELLES	0.0	Sub-Saharan Africa	62.44	GNI per capita (US\$)	14,180
Ease of doing business rank (1–190)	96	Ease of doing business score (0–100)	62.41	Population	95,843
Starting a business (rank)	145	Getting credit (rank)	134	Trading across borders (rank)	95
Score for starting a business (0–100)	78.65	Score for getting credit (0–100)	35.00	Score for trading across borders (0–100)	71.79
Procedures (number) Time (days)	9 32	Strength of legal rights index (0–12) Depth of credit information index (0–8)	2 5	Time to export Documentary compliance (hours)	44
Cost (% of income per capita)	13.4	Credit bureau coverage (% of adults)	0.0	Border compliance (hours)	82
Minimum capital (% of income per capita)	0.0	Credit registry coverage (% of adults)	66.3	Cost to export	
				Documentary compliance (US\$)	115
Dealing with construction permits (rank)	118	Protecting minority investors (rank)	110	Border compliance (US\$)	332
Score for dealing with construction permits (0–100) Procedures (number)	65.50 16	Score for protecting minority investors (0–100) Extent of disclosure index (0–10)	50.00 4	Time to import Documentary compliance (hours)	33
Time (days)	138	Extent of disclosure fidex (0 10)	8	Border compliance (hours)	97
Cost (% of warehouse value)	0.3	Ease of shareholder suits index (0–10)	5	Cost to import	
Building quality control index (0–15)	6.0	Extent of shareholder rights index (0–10)	4	Documentary compliance (US\$)	93
Getting electricity (rank)	118	Extent of ownership and control index (0–10) Extent of corporate transparency index (0–10)	5 4	Border compliance (US\$)	341
Score for getting electricity (0–100)	64.30	extent of corporate transparency index (0–10)	4	Enforcing contracts (rank)	129
Procedures (number)	6	Paying taxes (rank)	31	Score for enforcing contracts (0–100)	51.25
Time (days)	77	Score for paying taxes (0–100)	84.72	Time (days)	915
Cost (% of income per capita)	377.7	Payments (number per year)	29	Cost (% of claim value)	15.4
Reliability of supply and transparency of tariffs index (0–8)	3	Time (hours per year) Total tax and contribution rate (% of profit)	85 30.1	Quality of judicial processes index (0–18)	6.5
Registering property (rank)	62	Postfiling index (0–100)	93.42	Resolving insolvency (rank)	73
Score for registering property (0–100)	70.75	, ,		Score for resolving insolvency (0–100)	52.18
Procedures (number)	4			Time (years)	2.0
Time (days)	33 7.0			Cost (% of estate)	11.0 38.9
Cost (% of property value) Quality of land administration index (0–30)	21.0			Recovery rate (cents on the dollar) Strength of insolvency framework index (0–16)	10.0
	2110	Cub Cabanan Africa		,	
SIERRA LEONE Ease of doing business rank (1–190)	163	Sub-Saharan Africa Ease of doing business score (0–100)	48.74	GNI per capita (US\$) Population	510 7,557,212
	55	`		·	
Starting a business (rank) Score for starting a business (0–100)	91.18	Getting credit (rank) Score for getting credit (0–100)	161 25.00	Trading across borders (rank) Score for trading across borders (0–100)	166 48.99
Procedures (number)	5	Strength of legal rights index (0–12)	5	Time to export	
Time (days)	8	Depth of credit information index (0–8)	0	Documentary compliance (hours)	72
Cost (% of income per capita)	8.4	Credit bureau coverage (% of adults)	0.0	Border compliance (hours)	55
Minimum capital (% of income per capita)	0.0	Credit registry coverage (% of adults)	1.6	Cost to export Documentary compliance (US\$)	227
Dealing with construction permits (rank)	182	Protecting minority investors (rank)	89	Border compliance (US\$)	552
Score for dealing with construction permits (0–100)	38.43	Score for protecting minority investors (0–100)	55.00	Time to import	
Procedures (number)	17	Extent of disclosure index (0–10)	6	Documentary compliance (hours)	137
Time (days) Cost (% of warehouse value)	182 21.4	Extent of director liability index (0–10) Ease of shareholder suits index (0–10)	8 6	Border compliance (hours) Cost to import	120
Building quality control index (0–15)	7.0	Extent of shareholder rights index (0–10)	5	Documentary compliance (US\$)	387
5 7,		Extent of ownership and control index (0-10)	2	Border compliance (US\$)	821
Getting electricity (rank)	178	Extent of corporate transparency index (0–10)	6		
Score for getting electricity (0–100)	31.70	Devine tours (reals)	00	Enforcing contracts (rank)	105
Procedures (number) Time (days)	8 82	Paying taxes (rank) Score for paying taxes (0–100)	72.97	Score for enforcing contracts (0–100) Time (days)	55.92 515
Cost (% of income per capita)	5,025.2	Payments (number per year)	34	Cost (% of claim value)	39.5
Reliability of supply and transparency of tariffs index (0–8)	0	Time (hours per year)	343	Quality of judicial processes index (0–18)	8.0
		Total tax and contribution rate (% of profit)	30.7	5 11 1 1	
					1.01
Registering property (rank)	167	Postfiling index (0–100)	95.41	Resolving insolvency (rank)	161
Score for registering property (0–100)	43.50	Postfiling index (0–100)	95.41	Score for resolving insolvency (0–100)	24.73
		Postfiling index (0–100)	95.41		
Score for registering property (0–100) Procedures (number)	43.50 7	Postfiling index (0–100)	95.41	Score for resolving insolvency (0–100) Time (years)	24.73 2.3

SINGAPORE		East Asia & Pacific	Keronii making it e	GNI per capita (US\$)	54,530
Ease of doing business rank (1–190)	2	Ease of doing business score (0–100)	85.24	Population	5,612,253
✓ Starting a business (rank)	3	Getting credit (rank)	32	Trading across borders (rank)	45
Score for starting a business (0–100)	98.23	Score for getting credit (0–100)	75.00	Score for trading across borders (0–100)	89.57
Procedures (number)	2	Strength of legal rights index (0–12)	8	Time to export	2
Time (days) Cost (% of income per capita)	1.5 0.4	Depth of credit information index (0–8) Credit bureau coverage (% of adults)	7 60.9	Documentary compliance (hours) Border compliance (hours)	2 10
Minimum capital (% of income per capita)	0.0	Credit registry coverage (% of adults)	0.0	Cost to export	
				Documentary compliance (US\$)	37
Dealing with construction permits (rank) Score for dealing with construction permits (0–100)	84.73	Protecting minority investors (rank) Score for protecting minority investors (0–100)	7 80.00	Border compliance (US\$) Time to import	335
Procedures (number)	10	Extent of disclosure index (0–10)	10	Documentary compliance (hours)	3
Time (days)	41	Extent of director liability index (0-10)	9	Border compliance (hours)	33
Cost (% of warehouse value) Building quality control index (0—15)	3.4 12.0	Ease of shareholder suits index (0–10) Extent of shareholder rights index (0–10)	9 7	Cost to import Documentary compliance (US\$)	40
Building quality control index (0–13)	12.0	Extent of ownership and control index (0–10)	5	Border compliance (US\$)	220
Getting electricity (rank)	16	Extent of corporate transparency index (0–10)	8		
Score for getting electricity (0–100)	91.33	Paris a Asses (male)	8	Enforcing contracts (rank)	1
Procedures (number) Time (days)	4 30	Paying taxes (rank) Score for paying taxes (0–100)	91.58	Score for enforcing contracts (0–100) Time (days)	84.53 164
Cost (% of income per capita)	23.3	Payments (number per year)	5	Cost (% of claim value)	25.8
Reliability of supply and transparency of tariffs index (0–8)	7	Time (hours per year)	64	Quality of judicial processes index (0–18)	15.5
Registering property (rank)	21	Total tax and contribution rate (% of profit) Postfiling index (0–100)	20.6 71.97	Resolving insolvency (rank)	27
Score for registering property (0–100)	83.14	r ostiming mack to 1007	, 1.5,	Score for resolving insolvency (0–100)	74.33
Procedures (number)	6			Time (years)	0.8
Time (days)	4.5			Cost (% of estate)	4.0
Cost (% of property value) Quality of land administration index (0–30)	2.9 28.5			Recovery rate (cents on the dollar) Strength of insolvency framework index (0—16)	88.8 8.5
	20.3	osso III II			
SLOVAK REPUBLIC Ease of doing business rank (1–190)	42	OECD high income Ease of doing business score (0–100)	75.17	GNI per capita (US\$) Population	16,610 5,439,892
				•	3,433,032
Starting a business (rank) Score for starting a business (0–100)	127 82.02	Getting credit (rank) Score for getting credit (0–100)	70.00	Trading across borders (rank) Score for trading across borders (0–100)	100.00
Procedures (number)	8	Strength of legal rights index (0–12)	70.00	Time to export	100.00
Time (days)	26.5	Depth of credit information index (0-8)	7	Documentary compliance (hours)	1
Cost (% of income per capita)	1.0	Credit bureau coverage (% of adults)	80.7	Border compliance (hours)	0
Minimum capital (% of income per capita)	16.4	Credit registry coverage (% of adults)	3.3	Cost to export Documentary compliance (US\$)	0
Dealing with construction permits (rank)	143	Protecting minority investors (rank)	95	Border compliance (US\$)	0
Score for dealing with construction permits (0–100)	59.34	Score for protecting minority investors (0–100)	53.33	Time to import	_
Procedures (number) Time (days)	14 300	Extent of disclosure index (0–10) Extent of director liability index (0–10)	3 4	Documentary compliance (hours) Border compliance (hours)	1 0
Cost (% of warehouse value)	0.2	Ease of shareholder suits index (0–10)	7	Cost to import	Ü
Building quality control index (0–15)	8.0	Extent of shareholder rights index (0-10)	6	Documentary compliance (US\$)	0
Catting all atuicity (could	47	Extent of ownership and control index (0–10)	6	Border compliance (US\$)	0
Getting electricity (rank) Score for getting electricity (0–100)	47 83.23	Extent of corporate transparency index (0–10)	6	✓ Enforcing contracts (rank)	47
Procedures (number)	5	Paying taxes (rank)	48	Score for enforcing contracts (0–100)	66.12
Time (days)	89	Score for paying taxes (0–100)	80.62	Time (days)	775
Cost (% of income per capita) Reliability of supply and transparency of tariffs index (0–8)	233.3 8	Payments (number per year) Time (hours per year)	8 192	Cost (% of claim value) Quality of judicial processes index (0–18)	20.5 13.5
reliability of supply and dansparency of tarins mack (o o)	0	Total tax and contribution rate (% of profit)	49.7	Quality of judicial processes mack to 107	15.5
Registering property (rank)	9	Postfiling index (0–100)	87.17	Resolving insolvency (rank)	42
Score for registering property (0–100) Procedures (number)	90.17			Score for resolving insolvency (0–100) Time (years)	66.90 4.0
Time (days)	16.5			Cost (% of estate)	18.0
Cost (% of property value)	0.0			Recovery rate (cents on the dollar)	48.8
Quality of land administration index (0–30)	25.5			Strength of insolvency framework index (0–16)	13.0
SLOVENIA		OECD high income		GNI per capita (US\$)	22,000
Ease of doing business rank (1–190)	40	Ease of doing business score (0–100)	75.61	Population	2,066,748
X Starting a business (rank)	38	Getting credit (rank)	112	Trading across borders (rank)	1
Score for starting a business (0–100) Procedures (number)	92.88	Score for getting credit (0–100) Strength of legal rights index (0–12)	45.00 3	Score for trading across borders (0–100) Time to export	100.00
Time (days)	8	Depth of credit information index (0–8)	6	Documentary compliance (hours)	1
Cost (% of income per capita)	0.0	Credit bureau coverage (% of adults)	0.0	Border compliance (hours)	0
Minimum capital (% of income per capita)	36.8	Credit registry coverage (% of adults)	100.0	Cost to export	0
Dealing with construction permits (rank)	120	Protecting minority investors (rank)	30	Documentary compliance (US\$) Border compliance (US\$)	0
Score for dealing with construction permits (0–100)	65.22	Score for protecting minority investors (0–100)	70.00	Time to import	_
Procedures (number)	17	Extent of disclosure index (0–10)	5	Documentary compliance (hours)	1
Time (days) Cost (% of warehouse value)	247.5 2.8	Extent of director liability index (0–10) Ease of shareholder suits index (0–10)	9	Border compliance (hours) Cost to import	0
Building quality control index (0–15)	13.0	Extent of shareholder rights index (0–10)	8	Documentary compliance (US\$)	0
	22	Extent of ownership and control index (0–10)	6	Border compliance (US\$)	0
Getting electricity (rank) Score for getting electricity (0—100)	23 89.19	Extent of corporate transparency index (0–10)	6	✓ Enforcing contracts (rank)	110
Procedures (number)	5	Paying taxes (rank)	41	Score for enforcing contracts (0–100)	54.82
Time (days)	38	Score for paying taxes (0–100)	83.27	Time (days)	1,160
Cost (% of income per capita) Reliability of supply and transparency of tariffs index (0–8)	99.5 8	Payments (number per year) Time (hours per year)	10 233	Cost (% of claim value) Quality of judicial processes index (0–18)	12.7 11.5
remodility of supply and darispatency of tallis illuex (0-6)	O	Total tax and contribution rate (% of profit)	31.0	eganity of Junicial Processes lines (0-10)	11.5
Registering property (rank)	56	Postfiling index (0–100)	80.03	Resolving insolvency (rank)	9
Score for registering property (0–100)	72.10 7			Score for resolving insolvency (0–100)	83.66
Procedures (number) Time (days)	50.5			Time (years) Cost (% of estate)	0.8 4.0
Cost (% of property value)	2.2			Recovery rate (cents on the dollar)	88.7
Quality of land administration index (0–30)	23.0			Strength of insolvency framework index (0–16)	11.5

Note: Most indicator sets refer to a case scenario in the largest business city of an economy, though for 11 economies the data are a population-weighted average for the two largest business cities. For some indicators a result of "no practice" may be recorded for an economy; see the data notes for more details. In starting a business, procedures (number), time (days) and cost (% of income per capita) are calculated as the average of both men and women. For the postfiling index, a result of "not applicable" may be recorded for an economy.

X Change making it more difficult to do business

SOLOMON ISLANDS		East Asia & Pacific	Reform making it eas	GNI per capita (US\$)	1,920
Ease of doing business rank (1–190)	115	Ease of doing business score (0–100)	59.17	Population	611,343
	98	Getting credit (rank)	99	•	
Starting a business (rank) Score for starting a business (0–100)	85.52	Score for getting credit (0–100)	50.00	Trading across borders (rank) Score for trading across borders (0–100)	160 53.45
Procedures (number)	7	Strength of legal rights index (0–12)	10	Time to export	55.15
Time (days)	9	Depth of credit information index (0–8)	0	Documentary compliance (hours)	60
Cost (% of income per capita)	28.1	Credit bureau coverage (% of adults)	3.4	Border compliance (hours)	110
Minimum capital (% of income per capita)	0.0	Credit registry coverage (% of adults)	0.0	Cost to export Documentary compliance (US\$)	257
Dealing with construction permits (rank)	53	Protecting minority investors (rank)	110	Border compliance (US\$)	257 630
Score for dealing with construction permits (0–100)	73.60	Score for protecting minority investors (0–100)	50.00	Time to import	050
Procedures (number)	13	Extent of disclosure index (0-10)	3	Documentary compliance (hours)	37
Time (days)	98	Extent of director liability index (0–10)	7	Border compliance (hours)	108
Cost (% of warehouse value)	1.2	Ease of shareholder suits index (0–10)	9	Cost to import	245
Building quality control index (0–15)	8.0	Extent of shareholder rights index (0–10) Extent of ownership and control index (0–10)	7 3	Documentary compliance (US\$) Border compliance (US\$)	215 740
Getting electricity (rank)	92	Extent of ownership and control index (0—10) Extent of corporate transparency index (0—10)	1	Border compliance (03\$)	740
Score for getting electricity (0–100)	72.58	,		Enforcing contracts (rank)	156
Procedures (number)	4	Paying taxes (rank)	38	Score for enforcing contracts (0–100)	43.49
Time (days)	53	Score for paying taxes (0–100)	83.81	Time (days)	497
Cost (% of income per capita) Reliability of supply and transparency of tariffs index (0–8)	1,238.9 3	Payments (number per year) Time (hours per year)	34 80	Cost (% of claim value) Quality of judicial processes index (0–18)	78.9 9.0
reliability of supply and transparency of tarins index (0–6)	3	Total tax and contribution rate (% of profit)	32.0	Quality of Judicial processes fildex (0–16)	9.0
Registering property (rank)	154	Postfiling index (0–100)	100.00	Resolving insolvency (rank)	144
Score for registering property (0–100)	47.38			Score for resolving insolvency (0–100)	31.88
Procedures (number)	10			Time (years)	1.0
Time (days)	86.5			Cost (% of estate)	38.0
Cost (% of property value)	4.7			Recovery rate (cents on the dollar)	24.4
Quality of land administration index (0–30)	11.0			Strength of insolvency framework index (0–16)	6.0
SOMALIA		Sub-Saharan Africa		GNI per capita (US\$)	461
Ease of doing business rank (1–190)	190	Ease of doing business score (0-100)	20.04	Population	14,742,523
Starting a business (rank)	188	Getting credit (rank)	186	Trading across borders (rank)	164
Score for starting a business (0–100)	46.37	Score for getting credit (0–100)	0.00	Score for trading across borders (0–100)	51.60
Procedures (number)	9	Strength of legal rights index (0–12)	0	Time to export	
Time (days)	70	Depth of credit information index (0–8)	0	Documentary compliance (hours)	73
Cost (% of income per capita) Minimum capital (% of income per capita)	195.2 0.0	Credit bureau coverage (% of adults) Credit registry coverage (% of adults)	0.0 0.0	Border compliance (hours) Cost to export	44
williman capital (70 of income per capita)	0.0	credit registry coverage (70 or addres)	0.0	Documentary compliance (US\$)	350
Dealing with construction permits (rank)	186	Protecting minority investors (rank)	190	Border compliance (US\$)	495
Score for dealing with construction permits (0–100)	0.00	Score for protecting minority investors (0–100)	0.00	Time to import	
Procedures (number)	no practice	Extent of disclosure index (0–10)	0	Documentary compliance (hours)	76
Time (days)	no practice	Extent of director liability index (0–10)	0	Border compliance (hours)	85
Cost (% of warehouse value) Building quality control index (0—15)	no practice no practice	Ease of shareholder suits index (0–10) Extent of shareholder rights index (0–10)	0	Cost to import Documentary compliance (US\$)	300
building quality control index (0-13)	no practice	Extent of shareholder rights index (0–10) Extent of ownership and control index (0–10)	0	Border compliance (US\$)	952
Getting electricity (rank)	187	Extent of corporate transparency index (0–10)	0		
Score for getting electricity (0–100)	0.00			Enforcing contracts (rank)	114
Procedures (number)	no practice	Paying taxes (rank)	190	Score for enforcing contracts (0–100)	54.58
Time (days)	no practice	Score for paying taxes (0–100)	0.00	Time (days)	575 21.4
Cost (% of income per capita) Reliability of supply and transparency of tariffs index (0–8)	no practice	Payments (number per year) Time (hours per year)	no practice no practice	Cost (% of claim value) Quality of judicial processes index (0–18)	4.5
reliability of supply and transparency of tarins index (or o)	no praetice	Total tax and contribution rate (% of profit)	no practice	quality of judicial processes mack to 107	4.5
Registering property (rank)	152	Postfiling index (0–100)	no practice	Resolving insolvency (rank)	168
Score for registering property (0–100)	47.87			Score for resolving insolvency (0–100)	0.00
Procedures (number)	5			Time (years)	no practice
Time (days) Cost (% of property value)	188 1.6			Cost (% of estate) Recovery rate (cents on the dollar)	no practice 0.0
Quality of land administration index (0–30)	7.5			Strength of insolvency framework index (0–16)	0.0
	7.5	Cult Calanna Africa		,	
SOUTH AFRICA Ease of doing business rank (1–190)	82	Sub-Saharan Africa Ease of doing business score (0–100)	66.03	GNI per capita (US\$) Population	5,430 56,717,156
Lase of doing business fallk (1-150)	02	Lase of doing business score (0-100)	00.03	ropulation	30,717,130
Starting a business (rank)	134	Getting credit (rank)	73	Trading across borders (rank)	143
Score for starting a business (0–100)	81.22	Score for getting credit (0–100)	60.00	Score for trading across borders (0–100)	59.64
Procedures (number) Time (davs)	7 40	Strength of legal rights index (0—12) Depth of credit information index (0—8)	5 7	Time to export Documentary compliance (hours)	68
Cost (% of income per capita)	0.2	Credit bureau coverage (% of adults)	67.3	Border compliance (hours)	92
Minimum capital (% of income per capita)	0.0	Credit registry coverage (% of adults)	0.0	Cost to export	32
				Documentary compliance (US\$)	55
Dealing with construction permits (rank)	96	Protecting minority investors (rank)	23	Border compliance (US\$)	1,257
Score for dealing with construction permits (0–100)	68.25	Score for protecting minority investors (0–100)	73.33	Time to import	36
Procedures (number) Time (days)	20 155	Extent of disclosure index (0–10) Extent of director liability index (0–10)	8 8	Documentary compliance (hours) Border compliance (hours)	36 87
Cost (% of warehouse value)	2.0	Ease of shareholder suits index (0–10)	8	Cost to import	8/
Building quality control index (0—15)	12.0	Extent of shareholder rights index (0–10)	8	Documentary compliance (US\$)	73
		Extent of ownership and control index (0-10)	7	Border compliance (US\$)	676
Getting electricity (rank)	109	Extent of corporate transparency index (0–10)	5	Fufundam contract (1)	
Score for getting electricity (0–100)	68.79	Paying taxes (reply)	4.0	Enforcing contracts (rank)	115
Procedures (number) Time (days)	5 109	Paying taxes (rank) Score for paying taxes (0–100)	46 81.13	Score for enforcing contracts (0–100) Time (days)	54.10 600
Cost (% of income per capita)	156.7	Payments (number per year)	7	Cost (% of claim value)	33.2
Reliability of supply and transparency of tariffs index (0–8)		Time (hours per year)	210	Quality of judicial processes index (0–18)	7.0
		Total tax and contribution rate (% of profit)	29.1		
Registering property (rank)	106	Postfiling index (0–100)	60.28	Resolving insolvency (rank)	66
Score for registering property (0–100)	59.32 7			Score for resolving insolvency (0–100)	54.49
Procedures (number)				Time (years)	2.0
Procedures (number) Time (days)				Cost (% of estate)	1R N
Time (days)	23			Cost (% of estate) Recovery rate (cents on the dollar)	18.0 34.5
				Cost (% of estate) Recovery rate (cents on the dollar) Strength of insolvency framework index (0–16)	18.0 34.5 11.5

SOUTH SUDAN		Sub-Saharan Africa	orm making it ea	asier to do business X Change making it more diff GNI per capita (US\$)	356
Ease of doing business rank (1–190)	185	Ease of doing business score (0–100)	35.34	Population	12,575,714
Starting a business (rank)	177	Getting credit (rank)	178	Trading across borders (rank)	180
Score for starting a business (0–100)	65.36	Score for getting credit (0–100)	10.00	Score for trading across borders (0–100)	26.19
Procedures (number)	12	Strength of legal rights index (0–12)	2	Time to export	
Time (days)	13	Depth of credit information index (0–8)	0	Documentary compliance (hours)	192
Cost (% of income per capita) Minimum capital (% of income per capita)	122.6 0.0	Credit bureau coverage (% of adults) Credit registry coverage (% of adults)	0.0	Border compliance (hours) Cost to export	146
Millimuni Capital (% of income per capita)	0.0	Credit registry coverage (% or addits)	0.0	Documentary compliance (US\$)	194
Dealing with construction permits (rank)	169	Protecting minority investors (rank)	180	Border compliance (US\$)	763
Score for dealing with construction permits (0–100)	52.73	Score for protecting minority investors (0–100)	26.67	Time to import	
Procedures (number)	23	Extent of disclosure index (0–10)	2	Documentary compliance (hours)	360
Time (days)	124	Extent of director liability index (0–10)	1	Border compliance (hours)	179
Cost (% of warehouse value) Building quality control index (0—15)	7.1 7.0	Ease of shareholder suits index (0–10) Extent of shareholder rights index (0–10)	5 2	Cost to import Documentary compliance (US\$)	350
Building quality control index (0–13)	7.0	Extent of smareholder rights index (0–10) Extent of ownership and control index (0–10)	3	Border compliance (US\$)	781
Getting electricity (rank)	187	Extent of ownership and control index (0 10) Extent of corporate transparency index (0–10)	3	border compilance (054)	701
Score for getting electricity (0–100)	0.00			Enforcing contracts (rank)	85
	no practice	Paying taxes (rank)	66	Score for enforcing contracts (0–100)	58.99
	no practice	Score for paying taxes (0–100)	76.75	Time (days)	228
	no practice	Payments (number per year)	37	Cost (% of claim value)	30.0
Reliability of supply and transparency of tariffs index (0–8)	no practice	Time (hours per year) Total tax and contribution rate (% of profit)	210 31.4	Quality of judicial processes index (0–18)	3.5
Registering property (rank)	179	Postfiling index (0–100)	95.87	Resolving insolvency (rank)	168
Score for registering property (0–100)	36.73	rostilling index (0=100)	33.07	Score for resolving insolvency (0–100)	0.00
Procedures (number)	7			Time (years)	no practice
Time (days)	48			Cost (% of estate)	no practice
Cost (% of property value)	14.6			Recovery rate (cents on the dollar)	0.0
Quality of land administration index (0–30)	5.0			Strength of insolvency framework index (0–16)	0.0
SPAIN		OECD high income		GNI per capita (US\$)	27,180
Ease of doing business rank (1–190)	30	Ease of doing business score (0–100)	77.68	Population	46,572,028
Starting a business (rank)	86	Getting credit (rank)	73	Trading across borders (rank)	1
Score for starting a business (0—100)	86.91	Score for getting credit (0–100)	60.00	Score for trading across borders (0–100)	100.00
Procedures (number)	7	Strength of legal rights index (0–12)	5	Time to export	100.00
Time (days)	12.5	Depth of credit information index (0–12)	7	Documentary compliance (hours)	1
Cost (% of income per capita)	4.0	Credit bureau coverage (% of adults)	15.7	Border compliance (hours)	0
Minimum capital (% of income per capita)	12.0	Credit registry coverage (% of adults)	67.7	Cost to export	
				Documentary compliance (US\$)	0
Dealing with construction permits (rank)	78	Protecting minority investors (rank)	30	Border compliance (US\$)	0
Score for dealing with construction permits (0–100)	70.60	Score for protecting minority investors (0–100)	70.00	Time to import	
Procedures (number)	13	Extent of disclosure index (0–10)	7	Documentary compliance (hours)	1
Time (days) Cost (% of warehouse value)	147 4.8	Extent of director liability index (0–10) Ease of shareholder suits index (0–10)	6 6	Border compliance (hours) Cost to import	0
Building quality control index (0–15)	11.0	Extent of shareholder rights index (0–10)	9	Documentary compliance (US\$)	0
building quality control mack (o 15)	11.0	Extent of smarrhine and control index (0–10)	5	Border compliance (US\$)	0
Getting electricity (rank)	48	Extent of corporate transparency index (0-10)	9		
Score for getting electricity (0–100)	83.00			Enforcing contracts (rank)	23
Procedures (number)	5	Paying taxes (rank)	34	Score for enforcing contracts (0–100)	70.90
Time (days)	95	Score for paying taxes (0–100)	84.58	Time (days)	510
Cost (% of income per capita)	96.4 8	Payments (number per year)	9 147.5	Cost (% of claim value)	17.2 11.5
Reliability of supply and transparency of tariffs index (0–8)	ō	Time (hours per year) Total tax and contribution rate (% of profit)	47.0	Quality of judicial processes index (0–18)	11.5
Registering property (rank)	58	Postfiling index (0–100)	93.60	Resolving insolvency (rank)	19
Score for registering property (0–100)	71.74	rostning mack (or roo)	33.00	Score for resolving insolvency (0–100)	79.10
Procedures (number)	6			Time (years)	1.5
Time (days)	13			Cost (% of estate)	11.0
Cost (% of property value)	6.1			Recovery rate (cents on the dollar)	77.3
Quality of land administration index (0–30)	22.5			Strength of insolvency framework index (0–16)	12.0
SRI LANKA		South Asia		GNI per capita (US\$)	3,840
Ease of doing business rank (1–190)	100	Ease of doing business score (0–100)	61.22	Population	21,444,000
Starting a business (rank)	83	Getting credit (rank)	124	Trading across borders (rank)	93
Score for starting a business (0–100)	87.87	Score for getting credit (0–100)	40.00	Score for trading across borders (0–100)	73.29
Procedures (number)	7	Strength of legal rights index (0–12)	2	Time to export	75.25
Time (days)	9	Depth of credit information index (0–8)	6	Documentary compliance (hours)	48
Cost (% of income per capita)	9.4	Credit bureau coverage (% of adults)	46.5	Border compliance (hours)	43
Minimum capital (% of income per capita)	0.0	Credit registry coverage (% of adults)	0.0	Cost to export	
				Documentary compliance (US\$)	58
✓ Dealing with construction permits (rank)	65	Protecting minority investors (rank)	38	Border compliance (US\$)	366
Score for dealing with construction permits (0–100) Procedures (number)	72.18 13	Score for protecting minority investors (0–100) Extent of disclosure index (0–10)	66.67 8	Time to import Documentary compliance (hours)	48
Time (days)	87	Extent of disclosure findex (0–10) Extent of director liability index (0–10)	5	Border compliance (hours)	72
Cost (% of warehouse value)	0.3	Ease of shareholder suits index (0–10)	7	Cost to import	12
Building quality control index (0–15)	6.0	Extent of shareholder rights index (0–10)	7	Documentary compliance (US\$)	283
		Extent of ownership and control index (0–10)	6	Border compliance (US\$)	300
Getting electricity (rank)	84	Extent of corporate transparency index (0-10)	7		
Score for getting electricity (0–100)	74.37			✓ Enforcing contracts (rank)	164
Procedures (number)		Paying taxes (rank)	141	Score for enforcing contracts (0–100)	41.16
Time (days) Cost (% of income per capita)	100 692.8	Score for paying taxes (0–100) Payments (number per year)	59.79 36	Time (days) Cost (% of claim value)	1,318 22.8
Reliability of supply and transparency of tariffs index (0–8)	692.8	Time (hours per year)	129	Quality of judicial processes index (0–18)	22.8 8.5
	U	Total tax and contribution rate (% of profit)	55.2	quality of judicial processes filder (b. 10)	0.5
✓ Registering property (rank)	140	Postfiling index (0–100)	49.31	Resolving insolvency (rank)	92
Score for registering property (0–100)	51.87	3		Score for resolving insolvency (0–100)	45.05
Procedures (number)	8			Time (years)	1.7
Time (days)	39			Cost (% of estate)	10.0
Cost (% of property value)	5.2			Recovery rate (cents on the dollar)	43.1
Quality of land administration index (0–30)	5.5			Strength of insolvency framework index (0–16)	7.0

✗ Change making it more difficult to do business

ST. KITTS AND NEVIS		Latin America & Caribbean	Neionii illakilig it eas	GNI per capita (US\$)	16,030
Ease of doing business rank (1–190)	140	Ease of doing business score (0–100)	54.36	Population	55,345
Starting a business (rank)	95	Getting credit (rank)	161	Trading across borders (rank)	68
Score for starting a business (0–100)	85.78	Score for getting credit (0–100)	25.00	Score for trading across borders (0–100)	81.04
Procedures (number) Time (days)	7 18.5	Strength of legal rights index (0–12) Depth of credit information index (0–8)	5 0	Time to export Documentary compliance (hours)	24
Cost (% of income per capita)	7.0	Credit bureau coverage (% of adults)	0.0	Border compliance (hours)	27
Minimum capital (% of income per capita)	0.0	Credit registry coverage (% of adults)	0.0	Cost to export	
5 H 14 (1)	47		422	Documentary compliance (US\$)	100
Score for dealing with construction permits (0–100)	47 74.62	Protecting minority investors (rank) Score for protecting minority investors (0–100)	122 48.33	Border compliance (US\$) Time to import	335
Procedures (number)	11	Extent of disclosure index (0–10)	40.55	Documentary compliance (hours)	33
Time (days)	105	Extent of director liability index (0-10)	8	Border compliance (hours)	37
Cost (% of warehouse value)	0.3	Ease of shareholder suits index (0–10)	8	Cost to import	00
Building quality control index (0–15)	7.0	Extent of shareholder rights index (0–10) Extent of ownership and control index (0–10)	4 1	Documentary compliance (US\$) Border compliance (US\$)	90 311
Getting electricity (rank)	102	Extent of ownership and control index (0—10) Extent of corporate transparency index (0—10)	4	Border compliance (033)	311
Score for getting electricity (0–100)	70.11	, , , , , , , , , , , , , , , , , , , ,		Enforcing contracts (rank)	51
Procedures (number)	4	Paying taxes (rank)	124	Score for enforcing contracts (0–100)	65.51
Time (days) Cost (% of income per capita)	18 234.2	Score for paying taxes (0–100) Payments (number per year)	64.41	Time (days) Cost (% of claim value)	578 26.6
Reliability of supply and transparency of tariffs index (0–8)	0	Time (hours per year)	203	Quality of judicial processes index (0–18)	11.5
,,,,		Total tax and contribution rate (% of profit)	49.7	ζ, , μ (- ·,	
Registering property (rank)	185	Postfiling index (0–100)	75.73	Resolving insolvency (rank)	168
Score for registering property (0–100)	28.80			Score for resolving insolvency (0–100)	0.00
Procedures (number)	6			Time (years)	no practice
Time (days) Cost (% of property value)	224 11.0			Cost (% of estate) Recovery rate (cents on the dollar)	no practice 0.0
Quality of land administration index (0–30)	9.0			Strength of insolvency framework index (0–16)	0.0
ST. LUCIA		Latin America & Caribbean		GNI per capita (US\$)	8,780
Ease of doing business rank (1–190)	93	Ease of doing business score (0–100)	63.02	Population	178.844
				·	00
Starting a business (rank) Score for starting a business (0–100)	70 89.18	Getting credit (rank) Score for getting credit (0–100)	161 25.00	Trading across borders (rank) Score for trading across borders (0–100)	90 73.87
Procedures (number)	5	Strength of legal rights index (0–12)	5	Time to export	73.07
Time (days)	11	Depth of credit information index (0-8)	0	Documentary compliance (hours)	19
Cost (% of income per capita)	18.4	Credit bureau coverage (% of adults)	0.0	Border compliance (hours)	27
Minimum capital (% of income per capita)	0.0	Credit registry coverage (% of adults)	0.0	Cost to export	(2)
Dealing with construction permits (rank)	32	Protecting minority investors (rank)	99	Documentary compliance (US\$) Border compliance (US\$)	63 718
Score for dealing with construction permits (0–100)	76.33	Score for protecting minority investors (0–100)	51.67	Time to import	710
Procedures (number)	14	Extent of disclosure index (0-10)	4	Documentary compliance (hours)	14
Time (days)	116	Extent of director liability index (0–10)	8	Border compliance (hours)	27
Cost (% of warehouse value) Building quality control index (0—15)	0.6 10.5	Ease of shareholder suits index (0–10) Extent of shareholder rights index (0–10)	8	Cost to import Documentary compliance (US\$)	98
building quality control index (0–13)	10.5	Extent of smareholder rights index (0–10) Extent of ownership and control index (0–10)	4	Border compliance (US\$)	842
Getting electricity (rank)	49	Extent of corporate transparency index (0–10)	3	border compliance (654)	0.2
Score for getting electricity (0–100)	82.97			Enforcing contracts (rank)	75
Procedures (number)	6	Paying taxes (rank)	73	Score for enforcing contracts (0–100)	59.67
Time (days) Cost (% of income per capita)	26 174.4	Score for paying taxes (0–100) Payments (number per year)	75.73 35	Time (days) Cost (% of claim value)	645 37.3
Reliability of supply and transparency of tariffs index (0–8)	7	Time (hours per year)	110	Quality of judicial processes index (0–18)	11.5
		Total tax and contribution rate (% of profit)	34.7		
Registering property (rank)	104	Postfiling index (0–100)	77.80	Resolving insolvency (rank)	130
Score for registering property (0–100) Procedures (number)	59.90 9			Score for resolving insolvency (0–100) Time (years)	35.89 2.0
Time (days)	17			Cost (% of estate)	9.0
Cost (% of property value)	7.2			Recovery rate (cents on the dollar)	43.5
Quality of land administration index (0–30)	18.5			Strength of insolvency framework index (0–16)	4.0
ST. VINCENT AND THE GRENADINES		Latin America & Caribbean		GNI per capita (US\$)	6,990
Ease of doing business rank (1–190)	130	Ease of doing business score (0–100)	56.35	Population	109,897
Starting a business (rank)	88	Getting credit (rank)	161	Trading across borders (rank)	81
Score for starting a business (0–100)	86.87	Score for getting credit (0–100)	25.00	Score for trading across borders (0–100)	77.35
Procedures (number) Time (days)	7 10	Strength of legal rights index (0–12) Depth of credit information index (0–8)	5 0	Time to export Documentary compliance (hours)	48
Cost (% of income per capita)	15.4	Credit bureau coverage (% of adults)	0.0	Border compliance (hours)	28
Minimum capital (% of income per capita)	0.0	Credit registry coverage (% of adults)	0.0	Cost to export	20
				Documentary compliance (US\$)	80
Dealing with construction permits (rank)	49	Protecting minority investors (rank)	99	Border compliance (US\$)	340
Score for dealing with construction permits (0–100) Procedures (number)	74.42 14	Score for protecting minority investors (0–100) Extent of disclosure index (0–10)	51.67 4	Time to import Documentary compliance (hours)	24
Time (days)	92	Extent of disclosure index (0 -10)	8	Border compliance (hours)	48
Cost (% of warehouse value)	0.1	Ease of shareholder suits index (0-10)	8	Cost to import	
Building quality control index (0–15)	8.0	Extent of shareholder rights index (0–10)	4	Documentary compliance (US\$)	90
Getting electricity (rank)	98	Extent of ownership and control index (0–10) Extent of corporate transparency index (0–10)	4	Border compliance (US\$)	540
Score for getting electricity (0–100)	71.16	Extent of corporate transparency index (0-10)	3	Enforcing contracts (rank)	56
Procedures (number)	3	Paying taxes (rank)	103	Score for enforcing contracts (0–100)	63.66
Time (days)	52	Score for paying taxes (0–100)	70.26	Time (days)	595
Cost (% of income per capita)	47.9	Payments (number per year)	36	Cost (% of claim value)	30.3
Reliability of supply and transparency of tariffs index (0–8)	0	Time (hours per year) Total tax and contribution rate (% of profit)	108 39.3	Quality of judicial processes index (0–18)	11.5
Registering property (rank)	171	Postfiling index (0–100)	63.89	Resolving insolvency (rank)	168
Score for registering property (0–100)	43.10			Score for resolving insolvency (0–100)	0.00
Procedures (number)	7			Time (years)	no practice
Time (days) Cost (% of property value)	47 11.8			Cost (% of estate) Recovery rate (cents on the dollar)	no practice 0.0
Quality of land administration index (0–30)	7.0			Strength of insolvency framework index (0–16)	0.0
,,					0.0

	SUDAN			Sub-Saharan Africa	Reform making it ea	GNI per capita (US\$)	2,379
	Ease of doing business rank (1–190)	162		Ease of doing business score (0–100)	48.84	Population	40,533,330
~	Starting a business (rank)	156	V	Getting credit (rank)	161	Trading across borders (rank)	185
	Score for starting a business (0–100)	76.35		Score for getting credit (0–100)	25.00	Score for trading across borders (0–100)	18.96
	Procedures (number) Time (days)	9.5 34.5		Strength of legal rights index (0–12) Depth of credit information index (0–8)	5 0	Time to export Documentary compliance (hours)	190
	Cost (% of income per capita)	20.9		Credit bureau coverage (% of adults)	3.1	Border compliance (hours)	180
	Minimum capital (% of income per capita)	0.0		Credit registry coverage (% of adults)	0.0	Cost to export	
	Dealing with construction permits (rank)	105	,	Protecting minority investors (rank)	168	Documentary compliance (US\$) Border compliance (US\$)	428 967
	Score for dealing with construction permits (0–100)	67.06		Score for protecting minority investors (0–100)	35.00	Time to import	307
	Procedures (number)	14		Extent of disclosure index (0-10)	3	Documentary compliance (hours)	132
	Time (days) Cost (% of warehouse value)	240 1.5		Extent of director liability index (0–10) Ease of shareholder suits index (0–10)	1 6	Border compliance (hours) Cost to import	144
	Building quality control index (0–15)	11.0		Extent of shareholder rights index (0—10)	5	Documentary compliance (US\$)	420
				Extent of ownership and control index (0-10)	3	Border compliance (US\$)	1,093
	Getting electricity (rank)	120 63.98		Extent of corporate transparency index (0–10)	3	✓ Enforcing contracts (rank)	144
	Score for getting electricity (0–100) Procedures (number)	5		Paying taxes (rank)	163	Score for enforcing contracts (0–100)	47.84
	Time (days)	70		Score for paying taxes (0–100)	51.80	Time (days)	810
	Cost (% of income per capita)	2,075.7		Payments (number per year)	42 180	Cost (% of claim value)	19.8
	Reliability of supply and transparency of tariffs index (0–8)	3		Time (hours per year) Total tax and contribution rate (% of profit)	45.4	Quality of judicial processes index (0–18)	4.0
	Registering property (rank)	93		Postfiling index (0–100)		✓ Resolving insolvency (rank)	118
	Score for registering property (0–100)	63.67				Score for resolving insolvency (0–100)	38.73
	Procedures (number)	6 11				Time (years)	2.0 20.0
	Time (days) Cost (% of property value)	2.6				Cost (% of estate) Recovery rate (cents on the dollar)	31.3
	Quality of land administration index (0–30)	5.5				Strength of insolvency framework index (0–16)	7.0
	SURINAME			Latin America & Caribbean		GNI per capita (US\$)	6,020
	Ease of doing business rank (1–190)	165		Ease of doing business score (0-100)	48.05	Population	563,402
	Starting a business (rank)	182		Getting credit (rank)	178	Trading across borders (rank)	87
	Score for starting a business (0–100)	60.71		Score for getting credit (0–100)	10.00	Score for trading across borders (0–100)	75.02
	Procedures (number)	8.5		Strength of legal rights index (0–12)	2	Time to export	12
	Time (days) Cost (% of income per capita)	66.5 93.4		Depth of credit information index (0–8) Credit bureau coverage (% of adults)	0.0	Documentary compliance (hours) Border compliance (hours)	12 84
	Minimum capital (% of income per capita)	0.0		Credit registry coverage (% of adults)	0.0	Cost to export	0.1
	5 P 44				450	Documentary compliance (US\$)	40
	Score for dealing with construction permits (rank)	114 66.37		Protecting minority investors (rank) Score for protecting minority investors (0–100)	168 35.00	Border compliance (US\$) Time to import	468
	Procedures (number)	10		Extent of disclosure index (0–10)	1	Documentary compliance (hours)	24
	Time (days)	223		Extent of director liability index (0–10)	0	Border compliance (hours)	48
	Cost (% of warehouse value) Building quality control index (0–15)	0.2 6.5		Ease of shareholder suits index (0–10) Extent of shareholder rights index (0–10)	6 8	Cost to import Documentary compliance (US\$)	40
	building quanty control index (0 15)	0.5		Extent of ownership and control index (0–10)	4	Border compliance (US\$)	658
	Getting electricity (rank)	138		Extent of corporate transparency index (0–10)	2		
	Score for getting electricity (0–100) Procedures (number)	58.21 4		Paying taxes (rank)	105	Enforcing contracts (rank) Score for enforcing contracts (0–100)	187 25.94
	Time (days)	113		Score for paying taxes (0–100)	69.44	Time (days)	1,715
	Cost (% of income per capita)	743.2		Payments (number per year)	30	Cost (% of claim value)	37.1
	Reliability of supply and transparency of tariffs index (0–8)	0		Time (hours per year) Total tax and contribution rate (% of profit)	199 27.9	Quality of judicial processes index (0–18)	3.5
	Registering property (rank)	160		Postfiling index (0–100)	48.39	Resolving insolvency (rank)	138
	Score for registering property (0–100)	45.95				Score for resolving insolvency (0–100)	33.80
	Procedures (number) Time (days)	6 46				Time (years) Cost (% of estate)	5.0 30.0
	Cost (% of property value)	13.7				Recovery rate (cents on the dollar)	7.6
	Quality of land administration index (0–30)	11.5				Strength of insolvency framework index (0–16)	9.5
	SWEDEN			OECD high income		GNI per capita (US\$)	52,590
	Ease of doing business rank (1–190)	12		Ease of doing business score (0–100)	81.27	Population	10,067,744
	Starting a business (rank)	18		Getting credit (rank)	85	Trading across borders (rank)	18
	Score for starting a business (0–100) Procedures (number)	94.69		Score for getting credit (0–100) Strength of legal rights index (0–12)	55.00 6	Score for trading across borders (0–100) Time to export	98.04
	Time (days)	7		Depth of credit information index (0–8)	5	Documentary compliance (hours)	1
	Cost (% of income per capita)	0.5		Credit bureau coverage (% of adults)	100.0	Border compliance (hours)	2
	Minimum capital (% of income per capita)	10.8		Credit registry coverage (% of adults)	0.0	Cost to export Documentary compliance (US\$)	40
	Dealing with construction permits (rank)	25		Protecting minority investors (rank)	33	Border compliance (US\$)	55
	Score for dealing with construction permits (0–100)	77.97		Score for protecting minority investors (0–100)	68.33	Time to import	
	Procedures (number)	8		Extent of disclosure index (0–10)	8	Documentary compliance (hours)	1
	Time (days) Cost (% of warehouse value)	117 2.0		Extent of director liability index (0–10) Ease of shareholder suits index (0–10)	4 7	Border compliance (hours) Cost to import	0
	Building quality control index (0–15)	9.0		Extent of shareholder rights index (0-10)	7	Documentary compliance (US\$)	0
	Cattion of attition (mall)	0		Extent of ownership and control index (0–10)	7	Border compliance (US\$)	0
	Getting electricity (rank) Score for getting electricity (0–100)	96.21		Extent of corporate transparency index (0–10)	8	Enforcing contracts (rank)	38
	Procedures (number)	3		Paying taxes (rank)	27	Score for enforcing contracts (0–100)	67.61
	Time (days)	52		Score for paying taxes (0–100)	85.28	Time (days)	483
	Cost (% of income per capita) Reliability of supply and transparency of tariffs index (0–8)	30.2 8		Payments (number per year) Time (hours per year)	6 122	Cost (% of claim value) Quality of judicial processes index (0–18)	30.4 12.0
				Total tax and contribution rate (% of profit)	49.1	quality or judicial processes mack to 10/	12.0
	Registering property (rank)	10		Postfiling index (0–100)	90.75	Resolving insolvency (rank)	17
	Score for registering property (0–100) Procedures (number)	90.11				Score for resolving insolvency (0–100) Time (years)	79.46 2.0
	Time (days)	7				Cost (% of estate)	9.0
	Cost (% of property value)	4.3				Recovery rate (cents on the dollar)	78.0
	Quality of land administration index (0–30)	27.5		city of an oconomy though for 11 oconomies th		Strength of insolvency framework index (0–16)	12.0

✗ Change making it more difficult to do business

SWITZERLAND		OECD high income	Reform making it eas	GNI per capita (US\$)	80,560
Ease of doing business rank (1–190)	38	Ease of doing business score (0–100)	75.69	Population	8,466,017
Starting a business (rank)	77	Getting credit (rank)	73	Trading across borders (rank)	39
Score for starting a business (0–100)	88.41	Score for getting credit (0–100)	60.00	Score for trading across borders (0–100)	91.79
Procedures (number) Time (days)	6 10	Strength of legal rights index (0–12) Depth of credit information index (0–8)	6 6	Time to export Documentary compliance (hours)	2
Cost (% of income per capita)	2.3	Credit bureau coverage (% of adults)	25.4	Border compliance (hours)	1
Minimum capital (% of income per capita)	25.0	Credit registry coverage (% of adults)	0.0	Cost to export	
				Documentary compliance (US\$)	75
Dealing with construction permits (rank)	69	Protecting minority investors (rank)	110	Border compliance (US\$)	201
Score for dealing with construction permits (0–100) Procedures (number)	71.75 13	Score for protecting minority investors (0–100) Extent of disclosure index (0–10)	50.00 0	Time to import Documentary compliance (hours)	2
Time (days)	156	Extent of director liability index (0–10)	5	Border compliance (hours)	1
Cost (% of warehouse value)	0.7	Ease of shareholder suits index (0-10)	5	Cost to import	
Building quality control index (0–15)	9.0	Extent of shareholder rights index (0–10)	8	Documentary compliance (US\$)	75
		Extent of ownership and control index (0–10)	5	Border compliance (US\$)	201
Getting electricity (rank) Score for getting electricity (0–100)	94.41	Extent of corporate transparency index (0–10)	7	Enforcing contracts (rank)	55
Procedures (number)	34.41	Paying taxes (rank)	20	Score for enforcing contracts (0–100)	64.09
Time (days)	39	Score for paying taxes (0–100)	87.66	Time (days)	598
Cost (% of income per capita)	58.1	Payments (number per year)	19	Cost (% of claim value)	24.0
Reliability of supply and transparency of tariffs index (0–8)	7	Time (hours per year)	63	Quality of judicial processes index (0–18)	10.5
D	4.5	Total tax and contribution rate (% of profit)	28.8	2 1	10
Registering property (rank)	16	Postfiling index (0–100)	83.21	Resolving insolvency (rank)	46
Score for registering property (0–100)	86.12			Score for resolving insolvency (0–100)	62.67
Procedures (number) Time (days)	4 16			Time (years) Cost (% of estate)	3.0 4.5
Cost (% of property value)	0.3			Recovery rate (cents on the dollar)	4.5
Quality of land administration index (0–30)	23.5			Strength of insolvency framework index (0–16)	12.0
SYRIAN ARAB REPUBLIC		Middle East & North Africa		GNI per capita (US\$)	1,037
Ease of doing business rank (1–190)	179	Ease of doing business score (0–100)	41.57	Population	18,269,868
				•	
Starting a business (rank)	136	Getting credit (rank)	175	Trading across borders (rank)	178
Score for starting a business (0–100)	80.99	Score for getting credit (0–100)	15.00	Score for trading across borders (0–100)	29.83
Procedures (number) Time (days)	7.5 15.5	Strength of legal rights index (0–12) Depth of credit information index (0–8)	1 2	Time to export	48
Cost (% of income per capita)	7.6	Credit bureau coverage (% of adults)	0.0	Documentary compliance (hours) Border compliance (hours)	84
Minimum capital (% of income per capita)	75.7	Credit bareau coverage (% of adults)	7.3	Cost to export	04
				Documentary compliance (US\$)	725
Dealing with construction permits (rank)	186	Protecting minority investors (rank)	95	Border compliance (US\$)	1,113
Score for dealing with construction permits (0–100)	0.00	Score for protecting minority investors (0–100)	53.33	Time to import	
	no practice	Extent of disclosure index (0–10)	7	Documentary compliance (hours)	149
	no practice	Extent of director liability index (0–10) Ease of shareholder suits index (0–10)	5 3	Border compliance (hours)	141
	no practice no practice	Extent of shareholder rights index (0–10)	6	Cost to import Documentary compliance (US\$)	742
ballaling quality control index (0 15)	no practice	Extent of shareholder rights index (0 10) Extent of ownership and control index (0–10)	5	Border compliance (US\$)	828
Getting electricity (rank)	158	Extent of corporate transparency index (0–10)	6	(/	
Score for getting electricity (0–100)	52.07			Enforcing contracts (rank)	161
Procedures (number)	5	Paying taxes (rank)	85	Score for enforcing contracts (0–100)	42.58
Time (days)	146	Score for paying taxes (0–100)	73.97	Time (days)	872
Cost (% of income per capita) Reliability of supply and transparency of tariffs index (0–8)	223.1 0	Payments (number per year) Time (hours per year)	20 336	Cost (% of claim value) Quality of judicial processes index (0–18)	29.3 4.0
reliability of supply and transparency of tanns index (0–8)	U	Total tax and contribution rate (% of profit)	42.7	Quality of Judicial processes fildex (0–16)	4.0
Registering property (rank)	157	Postfiling index (0–100)	92.20	Resolving insolvency (rank)	163
Score for registering property (0–100)	46.88	3 (,		Score for resolving insolvency (0–100)	21.10
Procedures (number)	4			Time (years)	4.1
Time (days)	48			Cost (% of estate)	16.0
Cost (% of property value)	28.0			Recovery rate (cents on the dollar)	10.2
Quality of land administration index (0–30)	10.5			Strength of insolvency framework index (0–16)	5.0
TAIWAN, CHINA		East Asia & Pacific		GNI per capita (US\$)	24,984
Ease of doing business rank (1–190)	13	Ease of doing business score (0–100)	80.90	Population	23,571,227
Starting a business (rank)	20	Getting credit (rank)	99	Trading across borders (rank)	58
Score for starting a business (0–100)	94.43	Score for getting credit (0–100)	50.00	Score for trading across borders (0–100)	84.94
Procedures (number)	3	Strength of legal rights index (0–12)	2	Time to export	
Time (days)	10	Depth of credit information index (0–8)	8	Documentary compliance (hours)	5
Cost (% of income per capita)	1.9	Credit bureau coverage (% of adults)	100.0	Border compliance (hours)	17
Minimum capital (% of income per capita)	0.0	Credit registry coverage (% of adults)	0.0	Cost to export Documentary compliance (US\$)	84
✓ Dealing with construction permits (rank)	2	✓ Protecting minority investors (rank)	15	Border compliance (US\$)	335
Score for dealing with construction permits (0–100)				Time to import	333
	87.11	Score for protecting minority investors (0–100)	75.00		4
Procedures (number)	87.11 10	Extent of disclosure index (0-10)	9	Documentary compliance (hours)	
Time (days)	87.11 10 82	Extent of disclosure index (0–10) Extent of director liability index (0–10)	9 5	Documentary compliance (hours) Border compliance (hours)	47
Time (days) Cost (% of warehouse value)	87.11 10 82 0.4	Extent of disclosure index (0–10) Extent of director liability index (0–10) Ease of shareholder suits index (0–10)	9 5 7	Documentary compliance (hours) Border compliance (hours) Cost to import	47
Time (days)	87.11 10 82	Extent of disclosure index (0–10) Extent of director liability index (0–10) Ease of shareholder suits index (0–10) Extent of shareholder rights index (0–10)	9 5 7 7	Documentary compliance (hours) Border compliance (hours) Cost to import Documentary compliance (US\$)	47 65
Time (days) Cost (% of warehouse value) Building quality control index (0–15)	87.11 10 82 0.4 13.0	Extent of disclosure index (0–10) Extent of director liability index (0–10) Ease of shareholder suits index (0–10) Extent of shareholder rights index (0–10) Extent of ownership and control index (0–10)	9 5 7 7 7	Documentary compliance (hours) Border compliance (hours) Cost to import	47
Time (days) Cost (% of warehouse value)	87.11 10 82 0.4	Extent of disclosure index (0–10) Extent of director liability index (0–10) Ease of shareholder suits index (0–10) Extent of shareholder rights index (0–10)	9 5 7 7	Documentary compliance (hours) Border compliance (hours) Cost to import Documentary compliance (US\$)	47 65
Time (days) Cost (% of warehouse value) Building quality control index (0–15) Getting electricity (rank) Score for getting electricity (0–100) Procedures (number)	87.11 10 82 0.4 13.0 8 96.32	Extent of disclosure index (0–10) Extent of director liability index (0–10) Ease of shareholder suits index (0–10) Extent of shareholder rights index (0–10) Extent of ownership and control index (0–10) Extent of corporate transparency index (0–10) Paying taxes (rank)	9 5 7 7 7 10	Documentary compliance (hours) Border compliance (hours) Cost to import Documentary compliance (US\$) Border compliance (US\$) Enforcing contracts (rank) Score for enforcing contracts (0–100)	47 65 340 11 75.11
Time (days) Cost (% of warehouse value) Building quality control index (0–15) Getting electricity (rank) Score for getting electricity (0–100) Procedures (number) Time (days)	87.11 10 82 0.4 13.0 8 96.32 3 22	Extent of disclosure index (0–10) Extent of director liability index (0–10) Ease of shareholder suits index (0–10) Extent of shareholder rights index (0–10) Extent of ownership and control index (0–10) Extent of corporate transparency index (0–10) Paying taxes (rank) Score for paying taxes (0–100)	9 5 7 7 7 10 29 85.10	Documentary compliance (hours) Border compliance (hours) Cost to import Documentary compliance (US\$) Border compliance (US\$) Enforcing contracts (rank) Score for enforcing contracts (0–100) Time (days)	47 65 340 11 75.11 510
Time (days) Cost (% of warehouse value) Building quality control index (0–15) Getting electricity (rank) Score for getting electricity (0–100) Procedures (number) Time (days) Cost (% of income per capita)	87.11 10 82 0.4 13.0 8 96.32 3 22 38.6	Extent of disclosure index (0–10) Extent of director liability index (0–10) Ease of shareholder suits index (0–10) Extent of shareholder rights index (0–10) Extent of somership and control index (0–10) Extent of corporate transparency index (0–10) Paying taxes (rank) Score for paying taxes (0–100) Payments (number per year)	9 5 7 7 7 10 29 85.10	Documentary compliance (hours) Border compliance (hours) Cost to import Documentary compliance (US\$) Border compliance (US\$) Enforcing contracts (rank) Score for enforcing contracts (0–100) Time (days) Cost (% of claim value)	47 65 340 11 75.11 510 18.3
Time (days) Cost (% of warehouse value) Building quality control index (0–15) Getting electricity (rank) Score for getting electricity (0–100) Procedures (number) Time (days)	87.11 10 82 0.4 13.0 8 96.32 3 22	Extent of disclosure index (0–10) Extent of director liability index (0–10) Ease of shareholder suits index (0–10) Extent of shareholder rights index (0–10) Extent of swnership and control index (0–10) Extent of corporate transparency index (0–10) Paying taxes (rank) Score for paying taxes (0–100) Payments (number per year) Time (hours per year)	9 5 7 7 7 10 29 85.10 11 221	Documentary compliance (hours) Border compliance (hours) Cost to import Documentary compliance (US\$) Border compliance (US\$) Enforcing contracts (rank) Score for enforcing contracts (0–100) Time (days)	47 65 340 11 75.11 510
Time (days) Cost (% of warehouse value) Building quality control index (0–15) Getting electricity (rank) Score for getting electricity (0–100) Procedures (number) Time (days) Cost (% of income per capita) Reliability of supply and transparency of tariffs index (0–8)	87.11 10 82 0.4 13.0 8 96.32 3 22 38.6 7	Extent of disclosure index (0–10) Extent of director liability index (0–10) Ease of shareholder suits index (0–10) Extent of shareholder rights index (0–10) Extent of swareholder rights index (0–10) Extent of corporate transparency index (0–10) Paying taxes (rank) Score for paying taxes (0–100) Payments (number per year) Time (hours per year) Total tax and contribution rate (% of profit)	9 5 7 7 7 10 29 85.10 11 221 34.6	Documentary compliance (hours) Border compliance (hours) Cost to import Documentary compliance (US\$) Border compliance (US\$) Enforcing contracts (rank) Score for enforcing contracts (0–100) Time (days) Cost (% of claim value) Quality of judicial processes index (0–18)	47 65 340 11 75.11 510 18.3 14.0
Time (days) Cost (% of warehouse value) Building quality control index (0–15) Getting electricity (rank) Score for getting electricity (0–100) Procedures (number) Time (days) Cost (% of income per capita) Reliability of supply and transparency of tariffs index (0–8) Registering property (rank)	87.11 10 82 0.4 13.0 8 96.32 3 22 38.6 7	Extent of disclosure index (0–10) Extent of director liability index (0–10) Ease of shareholder suits index (0–10) Extent of shareholder rights index (0–10) Extent of swnership and control index (0–10) Extent of corporate transparency index (0–10) Paying taxes (rank) Score for paying taxes (0–100) Payments (number per year) Time (hours per year)	9 5 7 7 7 10 29 85.10 11 221	Documentary compliance (hours) Border compliance (hours) Cost to import Documentary compliance (US\$) Border compliance (US\$) Enforcing contracts (rank) Score for enforcing contracts (0–100) Time (days) Cost (% of claim value) Quality of judicial processes index (0–18) Resolving insolvency (rank)	47 65 340 11 75.11 510 18.3 14.0
Time (days) Cost (% of warehouse value) Building quality control index (0–15) Getting electricity (rank) Score for getting electricity (0–100) Procedures (number) Time (days) Cost (% of income per capita) Reliability of supply and transparency of tariffs index (0–8)	87.11 10 82 0.4 13.0 8 96.32 3 22 38.6 7	Extent of disclosure index (0–10) Extent of director liability index (0–10) Ease of shareholder suits index (0–10) Extent of shareholder rights index (0–10) Extent of swareholder rights index (0–10) Extent of corporate transparency index (0–10) Paying taxes (rank) Score for paying taxes (0–100) Payments (number per year) Time (hours per year) Total tax and contribution rate (% of profit)	9 5 7 7 7 10 29 85.10 11 221 34.6	Documentary compliance (hours) Border compliance (hours) Cost to import Documentary compliance (US\$) Border compliance (US\$) Enforcing contracts (rank) Score for enforcing contracts (0–100) Time (days) Cost (% of claim value) Quality of judicial processes index (0–18)	47 65 340 11 75.11 510 18.3 14.0
Time (days) Cost (% of warehouse value) Building quality control index (0–15) Getting electricity (rank) Score for getting electricity (0–100) Procedures (number) Time (days) Cost (% of income per capita) Reliability of supply and transparency of tariffs index (0–8) Registering property (rank) Score for registering property (0–100) Procedures (number) Time (days)	87.11 10 82 0.4 13.0 8 96.32 3 22 38.6 7	Extent of disclosure index (0–10) Extent of director liability index (0–10) Ease of shareholder suits index (0–10) Extent of shareholder rights index (0–10) Extent of swareholder rights index (0–10) Extent of corporate transparency index (0–10) Paying taxes (rank) Score for paying taxes (0–100) Payments (number per year) Time (hours per year) Total tax and contribution rate (% of profit)	9 5 7 7 7 10 29 85.10 11 221 34.6	Documentary compliance (hours) Border compliance (hours) Cost to import Documentary compliance (US\$) Border compliance (US\$) Benforcing contracts (rank) Score for enforcing contracts (0–100) Time (days) Cost (% of claim value) Quality of judicial processes index (0–18) Resolving insolvency (rank) Score for resolving insolvency (0–100) Time (years) Cost (% of estate)	47 65 340 11 75.11 510 18.3 14.0 23 77.06 1.9 4.0
Time (days) Cost (% of warehouse value) Building quality control index (0–15) Getting electricity (rank) Score for getting electricity (0–100) Procedures (number) Time (days) Cost (% of income per capita) Reliability of supply and transparency of tariffs index (0–8) Registering property (rank) Score for registering property (0–100) Procedures (number)	87.11 10 82 0.4 13.0 8 96.32 3 22 38.6 7	Extent of disclosure index (0–10) Extent of director liability index (0–10) Ease of shareholder suits index (0–10) Extent of shareholder rights index (0–10) Extent of swareholder rights index (0–10) Extent of corporate transparency index (0–10) Paying taxes (rank) Score for paying taxes (0–100) Payments (number per year) Time (hours per year) Total tax and contribution rate (% of profit)	9 5 7 7 7 10 29 85.10 11 221 34.6	Documentary compliance (hours) Border compliance (hours) Cost to import Documentary compliance (US\$) Border compliance (US\$) Border compliance (US\$) Enforcing contracts (rank) Score for enforcing contracts (0–100) Time (days) Cost (% of claim value) Quality of judicial processes index (0–18) Resolving insolvency (rank) Score for resolving insolvency (0–100) Time (years)	47 65 340 11 75.11 510 18.3 14.0 23 77.06 1.9

TAJIKISTAN Ease of doing business rank (1–190)	126	Europe & Central Asia Ease of doing business score (0–100)	57.11	GNI per capita (US\$) Population	990 8,921,343
• • • • • • • • • • • • • • • • • • • •		-		•	
Starting a business (rank)	90.70	Getting credit (rank) Score for getting credit (0–100)	124 40.00	✓ Trading across borders (rank) Score for trading across borders (0–100)	148 59.06
Score for starting a business (0–100) Procedures (number)	90.70	Strength of legal rights index (0–12)	40.00	Time to export	59.00
Time (days)	11	Depth of credit information index (0–8)	7	Documentary compliance (hours)	66
Cost (% of income per capita)	18.0	Credit bureau coverage (% of adults)	44.9	Border compliance (hours)	5
Minimum capital (% of income per capita)	0.0	Credit registry coverage (% of adults)	0.0	Cost to export	
				Documentary compliance (US\$)	330
Dealing with construction permits (rank)	135	Protecting minority investors (rank)	38	Border compliance (US\$)	313
Score for dealing with construction permits (0–100)	61.26	Score for protecting minority investors (0–100)	66.67	Time to import	
Procedures (number)	25	Extent of disclosure index (0–10)	8	Documentary compliance (hours)	126
Time (days)	182	Extent of director liability index (0–10)	6	Border compliance (hours)	107
Cost (% of warehouse value)	2.0	Ease of shareholder suits index (0–10)	6	Cost to import Documentary compliance (US\$)	200
Building quality control index (0–15)	12.0	Extent of shareholder rights index (0–10) Extent of ownership and control index (0–10)	9	Border compliance (US\$)	260 223
Getting electricity (rank)	173	Extent of ownership and control index (0—10) Extent of corporate transparency index (0—10)	7	border compliance (03\$)	22.
Score for getting electricity (0–100)	34.74	Extent of corporate transparency mack (o 10)	,	Enforcing contracts (rank)	6
Procedures (number)	9	Paying taxes (rank)	136	Score for enforcing contracts (0–100)	62.56
Time (days)	133	Score for paying taxes (0–100)	61.35	Time (days)	430
Cost (% of income per capita)	893.0	Payments (number per year)	6	Cost (% of claim value)	25.
Reliability of supply and transparency of tariffs index (0–8)	0	Time (hours per year)	224	Quality of judicial processes index (0–18)	7.5
		Total tax and contribution rate (% of profit)	67.3		
Registering property (rank)	91	Postfiling index (0–100)	40.40	Resolving insolvency (rank)	14
Score for registering property (0–100)	63.86			Score for resolving insolvency (0–100)	30.9
Procedures (number)	5			Time (years)	1.3
Time (days)	36			Cost (% of estate)	9.0
Cost (% of property value)	2.9			Recovery rate (cents on the dollar)	34.2
Quality of land administration index (0–30)	7.5			Strength of insolvency framework index (0–16)	4.0
TANZANIA		Sub-Saharan Africa		GNI per capita (US\$)	90!
Ease of doing business rank (1–190)	144	Ease of doing business score (0–100)	53.63	Population	57,310,019
Starting a business (rank)	163	Getting credit (rank)	60	Trading across borders (rank)	183
Score for starting a business (0–100)	72.65	Score for getting credit (0–100)	65.00	Score for trading across borders (0–100)	20.2
Procedures (number)	10	Strength of legal rights index (0–12)	5	Time to export	20.2
Time (days)	27.5	Depth of credit information index (0–8)	8	Documentary compliance (hours)	9
Cost (% of income per capita)	58.7	Credit bureau coverage (% of adults)	6.0	Border compliance (hours)	9
Minimum capital (% of income per capita)	0.0	Credit registry coverage (% of adults)	0.0	Cost to export	51
William Capital (70 of income per capita)	0.0	creativegistry coverage (70 or addits)	0.0	Documentary compliance (US\$)	27
Dealing with construction permits (rank)	150	Protecting minority investors (rank)	131	Border compliance (US\$)	1,16
Score for dealing with construction permits (0–100)	57.10	Score for protecting minority investors (0–100)	45.00	Time to import	1,10
Procedures (number)	24	Extent of disclosure index (0–10)	2	Documentary compliance (hours)	240
Time (days)	184	Extent of director liability index (0-10)	6	Border compliance (hours)	402
Cost (% of warehouse value)	6.0	Ease of shareholder suits index (0-10)	8	Cost to import	
Building quality control index (0-15)	12.0	Extent of shareholder rights index (0-10)	4	Documentary compliance (US\$)	375
		Extent of ownership and control index (0-10)	2	Border compliance (US\$)	1,350
Getting electricity (rank)	83	Extent of corporate transparency index (0-10)	5		
Score for getting electricity (0–100)	74.61			Enforcing contracts (rank)	6
Procedures (number)	4	Paying taxes (rank)	167	Score for enforcing contracts (0–100)	61.6
Time (days)	105	Score for paying taxes (0–100)	50.85	Time (days)	515
Cost (% of income per capita)	775.2	Payments (number per year)	60	Cost (% of claim value)	14.
Reliability of supply and transparency of tariffs index (0–8)	5	Time (hours per year)	207	Quality of judicial processes index (0–18)	6.0
Registering property (rank)	146	Total tax and contribution rate (% of profit)	44.0 48.39	Resolving insolvency (rank)	111
Score for registering property (0–100)	50.14	Postfiling index (0–100)	40.39	Score for resolving insolvency (0–100)	39.0
Procedures (number)	8			Time (years)	3.0
Time (days)	67			Cost (% of estate)	22.0
Cost (% of property value)	5.2			Recovery rate (cents on the dollar)	20.3
Quality of land administration index (0–30)	7.5			Strength of insolvency framework index (0–16)	9.0
THAILAND		East Asia & Pacific		GNI per capita (US\$)	5,960
Ease of doing business rank (1–190)	27	Ease of doing business score (0–100)	78.45	Population	69.037.513
, , ,		, , , , , , , , , , , , , , , , , , ,		.,	
Starting a business (rank)	39	Getting credit (rank)	44	✓ Trading across borders (rank)	51
Score for starting a business (0–100)	92.72	Score for getting credit (0–100)	70.00	Score for trading across borders (0–100)	84.6
Procedures (number)	5	Strength of legal rights index (0–12)	7	Time to export	
Time (days)	4.5	Depth of credit information index (0–8)	7	Documentary compliance (hours)	1
Cost (% of income per capita)	3.1	Credit bureau coverage (% of adults)	60.2	Border compliance (hours)	4
Minimum capital (% of income per capita)	0.0	Credit registry coverage (% of adults)	0.0	Cost to export	0
Dealing with construction permits (rank)	67	Drotocting minority investors (rank)	15	Documentary compliance (US\$)	9
Score for dealing with construction permits (1–100)	71.86	Protecting minority investors (rank) Score for protecting minority investors (0–100)	75.00	Border compliance (US\$) Time to import	22
Procedures (number)	19	Extent of disclosure index (0–10)	75.00	Documentary compliance (hours)	
Time (days)	118	Extent of disclosure index (0–10) Extent of director liability index (0–10)	7	Border compliance (hours)	5
Cost (% of warehouse value)	0.7	Ease of shareholder suits index (0–10)	8	Cost to import	,
Building quality control index (0–15)	11.0	Extent of shareholder rights index (0–10)	6	Documentary compliance (US\$)	4
3 m - 9		Extent of shareholder rights mack (0 10) Extent of ownership and control index (0–10)	7	Border compliance (US\$)	23
Getting electricity (rank)	6	Extent of corporate transparency index (0–10)	7		
Score for getting electricity (0–100)	98.57			Enforcing contracts (rank)	3
Procedures (number)	3	✓ Paying taxes (rank)	59	Score for enforcing contracts (0–100)	67.9
Time (days)	30	Score for paying taxes (0–100)	77.72	Time (days)	42
Cost (% of income per capita)	40.4	Payments (number per year)	21	Cost (% of claim value)	16.
Reliability of supply and transparency of tariffs index (0–8)	8	Time (hours per year)	229	Quality of judicial processes index (0–18)	8
		Total tax and contribution rate (% of profit)	29.5		
Registering property (rank)	66	Postfiling index (0–100)	73.41	Resolving insolvency (rank)	2
	69.47			Score for resolving insolvency (0–100)	76.6
Score for registering property (0–100)				Time (years)	1
Score for registering property (0–100) Procedures (number)	5				
Score for registering property (0–100) Procedures (number) Time (days)	5 9			Cost (% of estate)	18.
Score for registering property (0–100)	5				18. 69. 12.

✗ Change making it more difficult to do business

	TIMOR-LESTE		East Asia & Pacific	Neiom making it e	GNI per capita (US\$)	1,790
	Ease of doing business rank (1–190)	178	Ease of doing business score (0–100)	41.60	Population	1,296,311
V	Starting a business (rank)	68	Getting credit (rank)	172	Trading across borders (rank)	104
	Score for starting a business (0–100)	89.41	Score for getting credit (0–100)	20.00	Score for trading across borders (0–100)	69.90
	Procedures (number) Time (days)	6 13	Strength of legal rights index (0—12) Depth of credit information index (0—8)	0	Time to export Documentary compliance (hours)	33
	Cost (% of income per capita)	0.6	Credit bureau coverage (% of adults)	0.0	Border compliance (hours)	96
	Minimum capital (% of income per capita)	0.2	Credit registry coverage (% of adults)	7.2	Cost to export	100
	Dealing with construction permits (rank)	161	Protecting minority investors (rank)	99	Documentary compliance (US\$) Border compliance (US\$)	100 350
	Score for dealing with construction permits (0–100)	55.33	Score for protecting minority investors (0-100)	51.67	Time to import	
	Procedures (number) Time (days)	16 207	Extent of disclosure index (0–10) Extent of director liability index (0–10)	5 4	Documentary compliance (hours) Border compliance (hours)	44 100
	Cost (% of warehouse value)	0.5	Ease of shareholder suits index (0–10)	5	Cost to import	100
	Building quality control index (0–15)	3.0	Extent of shareholder rights index (0–10)	8	Documentary compliance (US\$)	115
	Getting electricity (rank)	123	Extent of ownership and control index (0–10) Extent of corporate transparency index (0–10)	4 5	Border compliance (US\$)	410
	Score for getting electricity (0–100)	63.24	Extent of corporate dansparency mack (o 10)		Enforcing contracts (rank)	190
	Procedures (number)	3 93	Paying taxes (rank)	140	Score for enforcing contracts (0–100)	6.13 1,285
	Time (days) Cost (% of income per capita)	1,170.2	Score for paying taxes (0–100) Payments (number per year)	60.32 18	Time (days) Cost (% of claim value)	163.2
	Reliability of supply and transparency of tariffs index (0-8)	0	Time (hours per year)	276	Quality of judicial processes index (0–18)	2.5
	Registering property (rank)	187	Total tax and contribution rate (% of profit) Postfiling index (0—100)	11.2 1.38	Resolving insolvency (rank)	168
	Score for registering property (0–100)	0.00	rostilling index (0=100)	1.30	Score for resolving insolvency (0–100)	0.00
	Procedures (number)	no practice			Time (years)	no practice
	Time (days)	no practice			Cost (% of estate)	no practice
	Cost (% of property value) Quality of land administration index (0–30)	no practice no practice			Recovery rate (cents on the dollar) Strength of insolvency framework index (0–16)	0.0 0.0
	TOGO		Sub-Saharan Africa		GNI per capita (US\$)	610
	Ease of doing business rank (1–190)	137	Ease of doing business score (0–100)	55.20	Population	7,797,694
J	Starting a business (rank)	74	Getting credit (rank)	144	Trading across borders (rank)	129
Ť	Score for starting a business (0–100)	88.70	Score for getting credit (0–100)	30.00	Score for trading across borders (0–100)	63.66
	Procedures (number)	4	Strength of legal rights index (0–12)	6	Time to export	11
	Time (days) Cost (% of income per capita)	5.5 41.7	Depth of credit information index (0–8) Credit bureau coverage (% of adults)	0 0.4	Documentary compliance (hours) Border compliance (hours)	11 67
	Minimum capital (% of income per capita)	6.7	Credit registry coverage (% of adults)	0.6	Cost to export	
	Dealing with construction normite (rank)	133	Protecting minority investors (rank)	149	Documentary compliance (US\$)	25 163
~	Dealing with construction permits (rank) Score for dealing with construction permits (0–100)	61.79	Protecting minority investors (rank) Score for protecting minority investors (0–100)	40.00	Border compliance (US\$) Time to import	105
	Procedures (number)	11	Extent of disclosure index (0-10)	7	Documentary compliance (hours)	180
	Time (days) Cost (% of warehouse value)	163 8.5	Extent of director liability index (0–10) Ease of shareholder suits index (0–10)	1 5	Border compliance (hours) Cost to import	168
	Building quality control index (0–15)	8.0	Extent of shareholder rights index (0–10)	4	Documentary compliance (US\$)	252
		405	Extent of ownership and control index (0–10)	3	Border compliance (US\$)	612
~	Getting electricity (rank) Score for getting electricity (0–100)	105 69.96	Extent of corporate transparency index (0–10)	4	✓ Enforcing contracts (rank)	137
	Procedures (number)	3	✓ Paying taxes (rank)	172	Score for enforcing contracts (0–100)	49.02
	Time (days) Cost (% of income per capita)	66 2,979.8	Score for paying taxes (0–100) Payments (number per year)	47.33 49	Time (days) Cost (% of claim value)	488 47.5
	Reliability of supply and transparency of tariffs index (0–8)	2,373.0	Time (hours per year)	159	Quality of judicial processes index (0–18)	5.5
	Devictories and the first	127	Total tax and contribution rate (% of profit)	48.2	Bearing in a least to the section of	25
~	Registering property (rank) Score for registering property (0–100)	127 54.88	Postfiling index (0–100)	14.85	Resolving insolvency (rank) Score for resolving insolvency (0–100)	46.65
	Procedures (number)	5			Time (years)	3.0
	Time (days) Cost (% of property value)	84 5.9			Cost (% of estate) Recovery rate (cents on the dollar)	15.0 34.4
	Quality of land administration index (0–30)	9.5			Strength of insolvency framework index (0–16)	9.0
	TONGA		East Asia & Pacific		GNI per capita (US\$)	4,010
	Ease of doing business rank (1–190)	91	Ease of doing business score (0–100)	63.59	Population	108,020
	Starting a business (rank)	58	Getting credit (rank)	44	Trading across borders (rank)	94
	Score for starting a business (0–100)	90.88	Score for getting credit (0–100)	70.00	Score for trading across borders (0–100)	72.64
	Procedures (number) Time (days)	4 16	Strength of legal rights index (0—12) Depth of credit information index (0—8)	10 4	Time to export Documentary compliance (hours)	108
	Cost (% of income per capita)	6.5	Credit bureau coverage (% of adults)	23.3	Border compliance (hours)	52
	Minimum capital (% of income per capita)	0.0	Credit registry coverage (% of adults)	0.0	Cost to export	
	Dealing with construction permits (rank)	16	Protecting minority investors (rank)	140	Documentary compliance (US\$) Border compliance (US\$)	70 201
	Score for dealing with construction permits (0–100)	81.05	Score for protecting minority investors (0–100)	41.67	Time to import	201
	Procedures (number)	13	Extent of disclosure index (0–10)	3	Documentary compliance (hours)	72
	Time (days) Cost (% of warehouse value)	77 1.8	Extent of director liability index (0–10) Ease of shareholder suits index (0–10)	3	Border compliance (hours) Cost to import	26
	Building quality control index (0–15)	12.0	Extent of shareholder rights index (0-10)	2	Documentary compliance (US\$)	148
	Catting alactricity (rank)	00	Extent of ownership and control index (0–10)	2	Border compliance (US\$)	330
	Getting electricity (rank) Score for getting electricity (0–100)	90 73.18	Extent of corporate transparency index (0–10)	6	Enforcing contracts (rank)	94
	Procedures (number)	5	Paying taxes (rank)	100	Score for enforcing contracts (0–100)	57.32
	Time (days) Cost (% of income per capita)	42 83.0	Score for paying taxes (0–100) Payments (number per year)	70.56 30	Time (days) Cost (% of claim value)	350 30.5
	Reliability of supply and transparency of tariffs index (0–8)	3	Time (hours per year)	200	Quality of judicial processes index (0–18)	4.5
			Total tax and contribution rate (% of profit)	27.5		
	Registering property (rank) Score for registering property (0–100)	163 44.64	Postfiling index (0–100)	52.53	Resolving insolvency (rank) Score for resolving insolvency (0–100)	137 33.99
	Procedures (number)	4			Time (years)	2.7
	Time (days)	112			Cost (% of estate)	22.0 28.3
	Cost (% of property value) Quality of land administration index (0–30)	15.1 17.0			Recovery rate (cents on the dollar) Strength of insolvency framework index (0–16)	28.3 6.0
					J , , , , , , , , , , , , , , , , , , ,	

✔ Reform making it easier to do business
★ Change making it more difficult to do business

TRINIDAD AND TOBAGO			Latin America & Caribbean	Nelonii making it ea.	GNI per capita (US\$)	15,350
Ease of doing business rank (1–190)	105		Ease of doing business score (0–100)	60.81	Population Population	1,369,125
Starting a business (rank)	76		Getting credit (rank)	60	Trading across borders (rank)	130
Score for starting a business (0–100) Procedures (number)	88.57 7		Score for getting credit (0–100) Strength of legal rights index (0–12)	65.00 7	Score for trading across borders (0–100) Time to export	62.60
Time (days)	10.5		Depth of credit information index (0-8)	6	Documentary compliance (hours)	32
Cost (% of income per capita) Minimum capital (% of income per capita)	0.7 0.0		Credit bureau coverage (% of adults)	79.2	Border compliance (hours)	60
Minimum capital (% of income per capita)	0.0		Credit registry coverage (% of adults)	0.0	Cost to export Documentary compliance (US\$)	250
Dealing with construction permits (rank)	125		Protecting minority investors (rank)	57	Border compliance (US\$)	499
Score for dealing with construction permits (0–100) Procedures (number)	64.20 16		Score for protecting minority investors (0–100) Extent of disclosure index (0–10)	61.67 4	Time to import Documentary compliance (hours)	44
Time (days)	253		Extent of director liability index (0-10)	9	Border compliance (hours)	78
Cost (% of warehouse value) Building quality control index (0—15)	0.1 10.0		Ease of shareholder suits index (0–10) Extent of shareholder rights index (0–10)	8	Cost to import Documentary compliance (US\$)	250
			Extent of ownership and control index (0-10)	5	Border compliance (US\$)	635
Getting electricity (rank) Score for getting electricity (0–100)	41 84.30		Extent of corporate transparency index (0–10)	3	Enforcing contracts (rank)	174
Procedures (number)	4	X	Paying taxes (rank)	166	Score for enforcing contracts (0–100)	35.62
Time (days) Cost (% of income per capita)	61 199.0		Score for paying taxes (0–100) Payments (number per year)	50.97 39	Time (days) Cost (% of claim value)	1,340 33.5
Reliability of supply and transparency of tariffs index (0–8)	6		Time (hours per year)	210	Quality of judicial processes index (0–18)	8.0
Registering property (rank)	158		Total tax and contribution rate (% of profit) Postfiling index (0–100)	39.7 8.00	Resolving insolvency (rank)	77
Score for registering property (0–100)	46.66		rostning index (0=100)	8.00	Score for resolving insolvency (0–100)	48.48
Procedures (number)	9				Time (years)	2.5
Time (days) Cost (% of property value)	77 7.1				Cost (% of estate) Recovery rate (cents on the dollar)	25.0 26.2
Quality of land administration index (0–30)	11.0				Strength of insolvency framework index (0–16)	11.0
TUNISIA			Middle East & North Africa		GNI per capita (US\$)	3,500
Ease of doing business rank (1–190)	80		Ease of doing business score (0–100)	66.11	Population	11,532,127
✓ Starting a business (rank)	63		Getting credit (rank)	99	Trading across borders (rank)	101
Score for starting a business (0–100) Procedures (number)	90.23		Score for getting credit (0–100) Strength of legal rights index (0–12)	50.00 3	Score for trading across borders (0–100) Time to export	70.50
Time (days)	8		Depth of credit information index (0-8)	7	Documentary compliance (hours)	3
Cost (% of income per capita) Minimum capital (% of income per capita)	4.3 0.0		Credit bureau coverage (% of adults) Credit registry coverage (% of adults)	0.0 28.8	Border compliance (hours) Cost to export	50
	0.0			20.0	Documentary compliance (US\$)	200
Dealing with construction permits (rank)	77	~	Protecting minority investors (rank)	83	Border compliance (US\$)	469
Score for dealing with construction permits (0–100) Procedures (number)	70.66 17		Score for protecting minority investors (0–100) Extent of disclosure index (0–10)	56.67 6	Time to import Documentary compliance (hours)	27
Time (days)	95		Extent of director liability index (0-10)	7	Border compliance (hours)	80
Cost (% of warehouse value) Building quality control index (0—15)	5.9 12.0		Ease of shareholder suits index (0–10) Extent of shareholder rights index (0–10)	5 5	Cost to import Documentary compliance (US\$)	144
			Extent of ownership and control index (0-10)	4	Border compliance (US\$)	596
Getting electricity (rank) Score for getting electricity (0–100)	51 82.42		Extent of corporate transparency index (0–10)	7	Enforcing contracts (rank)	80
Procedures (number)	4	V	Paying taxes (rank)	133	Score for enforcing contracts (0–100)	59.33
Time (days) Cost (% of income per capita)	65 664.8		Score for paying taxes (0–100) Payments (number per year)	62.25 8	Time (days) Cost (% of claim value)	565 21.8
Reliability of supply and transparency of tariffs index (0–8)	6		Time (hours per year)	144	Quality of judicial processes index (0–18)	7.0
✓ Registering property (rank)	87		Total tax and contribution rate (% of profit) Postfiling index (0–100)	60.2 22.91	Resolving insolvency (rank)	67
Score for registering property (0–100)	64.89		rosaning mack (o 100)	22.51	Score for resolving insolvency (0–100)	54.19
Procedures (number) Time (days)	4 39				Time (years) Cost (% of estate)	1.3 7.0
Cost (% of property value)	6.1				Recovery rate (cents on the dollar)	51.3
Quality of land administration index (0–30)	13.0				Strength of insolvency framework index (0–16)	8.5
TURKEY	42		Europe & Central Asia	74.22	GNI per capita (US\$)	10,930
Ease of doing business rank (1–190)	43		Ease of doing business score (0–100)	74.33	Population	80,745,020
Starting a business (rank) Score for starting a business (0-100)	78 88.21	~	Getting credit (rank) Score for getting credit (0–100)	75.00	 Trading across borders (rank) Score for trading across borders (0–100) 	42 90.27
Procedures (number)	7		Strength of legal rights index (0–12)	7	Time to export	
Time (days) Cost (% of income per capita)	7 10.6		Depth of credit information index (0–8) Credit bureau coverage (% of adults)	8 0.0	Documentary compliance (hours) Border compliance (hours)	4 16
Minimum capital (% of income per capita)	0.0		Credit bureau coverage (% of adults) Credit registry coverage (% of adults)	77.7	Cost to export	10
✓ Dealing with construction permits (rank)	F0		Durate ation or minerality investors (cont.)	20	Documentary compliance (US\$)	55
Score for dealing with construction permits (rank)	59 73.19		Protecting minority investors (rank) Score for protecting minority investors (0–100)	71.67	Border compliance (US\$) Time to import	358
Procedures (number)	18		Extent of disclosure index (0-10)	9	Documentary compliance (hours)	3
Time (days) Cost (% of warehouse value)	103 3.9		Extent of director liability index (0–10) Ease of shareholder suits index (0–10)	5 6	Border compliance (hours) Cost to import	11
Building quality control index (0–15)	13.0		Extent of shareholder rights index (0-10)	8	Documentary compliance (US\$)	80
Getting electricity (rank)	60		Extent of ownership and control index (0–10) Extent of corporate transparency index (0–10)	7 8	Border compliance (US\$)	46
Score for getting electricity (0–100)	81.23				Enforcing contracts (rank)	19
Procedures (number) Time (days)	4 55	~	Paying taxes (rank) Score for paying taxes (0–100)	80 74.65	Score for enforcing contracts (0–100) Time (days)	71.78 609
Cost (% of income per capita)	389.5		Payments (number per year)	10	Cost (% of claim value)	24.9
Reliability of supply and transparency of tariffs index (0–8)	5		Time (hours per year) Total tax and contribution rate (% of profit)	170 40.9	Quality of judicial processes index (0–18)	15.0
x Registering property (rank)	39		Postfiling index (0–100)		Resolving insolvency (rank)	109
Score for registering property (0–100) Procedures (number)	76.58 6				Score for resolving insolvency (0–100) Time (years)	40.71 5.0
Time (days)	5				Cost (% of estate)	14.5
Cost (% of property value)	4.0				Recovery rate (cents on the dollar)	14.7
Quality of land administration index (0–30)	23.0		city of an economy though for 11 economies th		Strength of insolvency framework index (0–16)	10.5

✓ Reform making it easier to do business

✗ Change making it more difficult to do business

UGANDA		Sub-Saharan Africa	Neiom making it e	GNI per capita (US\$)	600
Ease of doing business rank (1–190)	127	Ease of doing business score (0–100)	57.06	Population	42,862,958
Starting a business (rank)	164	Getting credit (rank)	73	✓ Trading across borders (rank)	119
Score for starting a business (0–100)	72.25	Score for getting credit (0–100)	60.00	Score for trading across borders (0–100)	66.73
Procedures (number) Time (days)	13 24	Strength of legal rights index (0–12) Depth of credit information index (0–8)	5 7	Time to export Documentary compliance (hours)	24
Cost (% of income per capita)	33.6	Credit bureau coverage (% of adults)	6.6	Border compliance (hours)	59
Minimum capital (% of income per capita)	0.0	Credit registry coverage (% of adults)	0.0	Cost to export	103
Dealing with construction permits (rank)	145	Protecting minority investors (rank)	110	Documentary compliance (US\$) Border compliance (US\$)	102 209
Score for dealing with construction permits (0–100)	58.93	Score for protecting minority investors (0–100)	50.00	Time to import	
Procedures (number)	18	Extent of disclosure index (0–10)	3	Documentary compliance (hours)	96
Time (days) Cost (% of warehouse value)	114 8.1	Extent of director liability index (0–10) Ease of shareholder suits index (0–10)	5 7	Border compliance (hours) Cost to import	145
Building quality control index (0–15)	8.0	Extent of shareholder rights index (0–10)	4	Documentary compliance (US\$)	296
	475	Extent of ownership and control index (0–10)	5	Border compliance (US\$)	447
Getting electricity (rank) Score for getting electricity (0–100)	175 34.09	Extent of corporate transparency index (0–10)	6	Enforcing contracts (rank)	71
Procedures (number)	6	Paying taxes (rank)	87	Score for enforcing contracts (0–100)	60.60
Time (days)	66	Score for paying taxes (0–100)	73.10	Time (days)	490
Cost (% of income per capita) Reliability of supply and transparency of tariffs index (0–8)	7,513.6 0	Payments (number per year) Time (hours per year)	31 195	Cost (% of claim value) Quality of judicial processes index (0–18)	31.3 8.5
reliability of supply and transparency of tanns index (0–6)	U	Total tax and contribution rate (% of profit)	33.7	Quality of Judicial processes fluex (0–16)	0.5
Registering property (rank)	126	Postfiling index (0–100)	72.28	Resolving insolvency (rank)	112
Score for registering property (0–100)	54.99			Score for resolving insolvency (0–100)	39.89
Procedures (number)	10			Time (years)	2.2
Time (days) Cost (% of property value)	42 3.1			Cost (% of estate) Recovery rate (cents on the dollar)	29.5 39.3
Quality of land administration index (0–30)	10.5			Strength of insolvency framework index (0–16)	6.0
UKRAINE		Europe & Central Asia		GNI per capita (US\$)	2,388
Ease of doing business rank (1–190)	71	Ease of doing business score (0–100)	68.25	Population	44,831,159
Starting a business (rank)	56	Getting credit (rank)	32	✓ Trading across borders (rank)	78
Score for starting a business (0–100)	91.07	Score for getting credit (0–100)	75.00	Score for trading across borders (0–100)	77.62
Procedures (number)	6	Strength of legal rights index (0–12)	8	Time to export	
Time (days)	6.5 0.6	Depth of credit information index (0–8) Credit bureau coverage (% of adults)	7	Documentary compliance (hours) Border compliance (hours)	66 6
Cost (% of income per capita) Minimum capital (% of income per capita)	0.0	Credit bureau coverage (% of adults) Credit registry coverage (% of adults)	45.9 0.0	Cost to export	0
				Documentary compliance (US\$)	192
Dealing with construction permits (rank)		Protecting minority investors (rank)	72	Border compliance (US\$)	75
Score for dealing with construction permits (0–100) Procedures (number)	76.91 11	Score for protecting minority investors (0–100) Extent of disclosure index (0–10)	58.33 8	Time to import Documentary compliance (hours)	96
Time (days)	85	Extent of disclosure index (0 10)	2	Border compliance (hours)	32
Cost (% of warehouse value)	6.3	Ease of shareholder suits index (0–10)	6	Cost to import	
Building quality control index (0–15)	12.0	Extent of shareholder rights index (0–10) Extent of ownership and control index (0–10)	5 6	Documentary compliance (US\$) Border compliance (US\$)	162 100
Getting electricity (rank)	135	Extent of corporate transparency index (0–10)	8	Border compliance (03\$)	100
Score for getting electricity (0–100)	59.17			✓ Enforcing contracts (rank)	57
Procedures (number)	5	Paying taxes (rank)	54	Score for enforcing contracts (0–100)	63.59
Time (days) Cost (% of income per capita)	281 402.5	Score for paying taxes (0–100) Payments (number per year)	79.35 5	Time (days) Cost (% of claim value)	378 46.3
Reliability of supply and transparency of tariffs index (0–8)	6	Time (hours per year)	327.5	Quality of judicial processes index (0–18)	11.5
	63	Total tax and contribution rate (% of profit)	41.7	5 1	4.45
Registering property (rank) Score for registering property (0–100)	63 69.74	Postfiling index (0–100)	85.95	Resolving insolvency (rank) Score for resolving insolvency (0–100)	145 31.72
Procedures (number)	7			Time (years)	2.9
Time (days)	17			Cost (% of estate)	40.5
Cost (% of property value)	1.8			Recovery rate (cents on the dollar) Strength of insolvency framework index (0—16)	9.6
Quality of land administration index (0–30)	14.5				
UNITED ARAB EMIRATES				,	8.5
Face of doing business rank (1–190)	11	Middle East & North Africa	81.28	GNI per capita (US\$)	39,130
Ease of doing business rank (1–190)	11	Ease of doing business score (0–100)	81.28	GNI per capita (US\$) Population	39,130 9,400,145
✓ Starting a business (rank)	25	Ease of doing business score (0−100) ✓ Getting credit (rank)	44	GNI per capita (US\$) Population Trading across borders (rank)	39,130 9,400,145
✓ Starting a business (rank) Score for starting a business (0–100)		Ease of doing business score (0–100) Getting credit (rank) Score for getting credit (0–100)		GNI per capita (US\$) Population Trading across borders (rank) Score for trading across borders (0–100)	39,130 9,400,145
Starting a business (rank) Score for starting a business (0–100) Procedures (number) Time (days)	25 94.06 2.5 4	Fase of doing business score (0–100) Getting credit (rank) Score for getting credit (0–100) Strength of legal rights index (0–12) Depth of credit information index (0–8)	44 70.00 6 8	GNI per capita (US\$) Population Trading across borders (rank) Score for trading across borders (0–100) Time to export Documentary compliance (hours)	39,130 9,400,145 98 71.50
Starting a business (rank) Score for starting a business (0–100) Procedures (number) Time (days) Cost (% of income per capita)	25 94.06 2.5 4 22.8	Ease of doing business score (0–100) Getting credit (rank) Score for getting credit (0–100) Strength of legal rights index (0–12) Depth of credit information index (0–8) Credit bureau coverage (% of adults)	44 70.00 6 8 53.6	GNI per capita (US\$) Population Trading across borders (rank) Score for trading across borders (0–100) Time to export Documentary compliance (hours) Border compliance (hours)	39,130 9,400,145 98 71.50
Starting a business (rank) Score for starting a business (0–100) Procedures (number) Time (days)	25 94.06 2.5 4	Fase of doing business score (0–100) Getting credit (rank) Score for getting credit (0–100) Strength of legal rights index (0–12) Depth of credit information index (0–8)	44 70.00 6 8	GNI per capita (USS) Population Trading across borders (rank) Score for trading across borders (0–100) Time to export Documentary compliance (hours) Border compliance (hours) Cost to export	39,130 9,400,145 98 71.50 6 27
Starting a business (rank) Score for starting a business (0–100) Procedures (number) Time (days) Cost (% of income per capita) Minimum capital (% of income per capita) Dealing with construction permits (rank)	25 94.06 2.5 4 22.8 0.0	Ease of doing business score (0–100) Getting credit (rank) Score for getting credit (0–100) Strength of legal rights index (0–12) Depth of credit information index (0–8) Credit bureau coverage (% of adults) Credit registry coverage (% of adults) Protecting minority investors (rank)	70.00 6 8 53.6 10.8	GNI per capita (US\$) Population Trading across borders (rank) Score for trading across borders (0–100) Time to export Documentary compliance (hours) Border compliance (hours) Cost to export Documentary compliance (US\$) Border compliance (US\$)	39,130 9,400,145 98 71.50
Starting a business (rank) Score for starting a business (0–100) Procedures (number) Time (days) Cost (% of income per capita) Minimum capital (% of income per capita) Dealing with construction permits (rank) Score for dealing with construction permits (0–100)	25 94.06 2.5 4 22.8 0.0	Ease of doing business score (0–100) Getting credit (rank) Score for getting credit (0–100) Strength of legal rights index (0–12) Depth of credit information index (0–8) Credit bureau coverage (% of adults) Credit registry coverage (% of adults) Protecting minority investors (rank) Score for protecting minority investors (0–100)	70.00 6 8 53.6 10.8	GNI per capita (USS) Population Trading across borders (rank) Score for trading across borders (0–100) Time to export Documentary compliance (hours) Border compliance (hours) Cost to export Documentary compliance (USS) Border compliance (USS) Time to import	39,130 9,400,145 98 71.50 6 27 178 462
✓ Starting a business (rank) Score for starting a business (0–100) Procedures (number) Time (days) Cost (% of income per capita) Minimum capital (% of income per capita) Dealing with construction permits (rank) Score for dealing with construction permits (0–100) Procedures (number)	25 94.06 2.5 4 22.8 0.0 5 86.41	Ease of doing business score (0–100) Getting credit (rank) Score for getting credit (0–100) Strength of legal rights index (0–12) Depth of credit information index (0–8) Credit bureau coverage (% of adults) Credit registry coverage (% of adults) Protecting minority investors (rank) Score for protecting minority investors (0–100) Extent of disclosure index (0–10)	70.00 6 8 53.6 10.8 15 75.00	GNI per capita (USS) Population Trading across borders (rank) Score for trading across borders (0–100) Time to export Documentary compliance (hours) Border compliance (hours) Cost to export Documentary compliance (USS) Border compliance (USS) Time to import Documentary compliance (hours)	39,130 9,400,145 98 71.50 6 27 178 462
Starting a business (rank) Score for starting a business (0–100) Procedures (number) Time (days) Cost (% of income per capita) Minimum capital (% of income per capita) Dealing with construction permits (rank) Score for dealing with construction permits (0–100)	25 94.06 2.5 4 22.8 0.0	Ease of doing business score (0–100) Getting credit (rank) Score for getting credit (0–100) Strength of legal rights index (0–12) Depth of credit information index (0–8) Credit bureau coverage (% of adults) Credit registry coverage (% of adults) Protecting minority investors (rank) Score for protecting minority investors (0–100)	70.00 6 8 53.6 10.8	GNI per capita (USS) Population Trading across borders (rank) Score for trading across borders (0–100) Time to export Documentary compliance (hours) Border compliance (hours) Cost to export Documentary compliance (USS) Border compliance (USS) Time to import	39,130 9,400,145 98 71.50 6 27 178 462
✓ Starting a business (rank) Score for starting a business (0–100) Procedures (number) Time (days) Cost (% of income per capita) Minimum capital (% of income per capita) Dealing with construction permits (rank) Score for dealing with construction permits (0–100) Procedures (number) Time (days)	25 94.06 2.5 4 22.8 0.0 5 86.41 14 50.5	Ease of doing business score (0–100) Getting credit (rank) Score for getting credit (0–100) Strength of legal rights index (0–12) Depth of credit information index (0–8) Credit bureau coverage (% of adults) Credit registry coverage (% of adults) Protecting minority investors (rank) Score for protecting minority investors (0–100) Extent of director liability index (0–10) Ease of shareholder suits index (0–10) Extent of shareholder rights index (0–10)	70.00 6 8 53.6 10.8 75.00 10 9 4	GNI per capita (USS) Population Trading across borders (rank) Score for trading across borders (0–100) Time to export Documentary compliance (hours) Border compliance (hours) Cost to export Documentary compliance (USS) Border compliance (USS) Time to import Documentary compliance (hours) Border compliance (hours) Cost to import Documentary compliance (hours) Cost to import Documentary compliance (USS)	39,130 9,400,145 98 71.50 6 27 178 462 12 54
✓ Starting a business (rank) Score for starting a business (0–100) Procedures (number) Time (days) Cost (% of income per capita) Minimum capital (% of income per capita) Dealing with construction permits (rank) Score for dealing with construction permits (0–100) Procedures (number) Time (days) Cost (% of warehouse value) Building quality control index (0–15)	25 94.06 2.5 4 22.8 0.0 5 86.41 14 50.5 2.3	Ease of doing business score (0–100) Getting credit (rank) Score for getting credit (0–100) Strength of legal rights index (0–12) Depth of credit information index (0–8) Credit bureau coverage (% of adults) Credit registry coverage (% of adults) Protecting minority investors (rank) Score for protecting minority investors (0–100) Extent of disclosure index (0–10) Extent of director liability index (0–10) Extent of shareholder suits index (0–10) Extent of shareholder rights index (0–10) Extent of swareholder rights index (0–10) Extent of swareholder rights index (0–10) Extent of ownership and control index (0–10)	70.00 6 8 53.6 10.8 75.00 10 9 4 6 6	GNI per capita (USS) Population Trading across borders (rank) Score for trading across borders (0–100) Time to export Documentary compliance (hours) Border compliance (hours) Cost to export Documentary compliance (USS) Border compliance (USS) Time to import Documentary compliance (hours) Border compliance (hours) Cost to import	39,130 9,400,145 98 71.50 6 27 178 462 12 54
Starting a business (rank) Score for starting a business (0–100) Procedures (number) Time (days) Cost (% of income per capita) Minimum capital (% of income per capita) Dealing with construction permits (rank) Score for dealing with construction permits (0–100) Procedures (number) Time (days) Cost (% of warehouse value)	25 94.06 2.5 4 22.8 0.0 5 86.41 14 50.5 2.3	Ease of doing business score (0–100) Getting credit (rank) Score for getting credit (0–100) Strength of legal rights index (0–12) Depth of credit information index (0–8) Credit bureau coverage (% of adults) Credit registry coverage (% of adults) Protecting minority investors (rank) Score for protecting minority investors (0–100) Extent of director liability index (0–10) Ease of shareholder suits index (0–10) Extent of shareholder rights index (0–10)	70.00 6 8 53.6 10.8 75.00 10 9 4	GNI per capita (USS) Population Trading across borders (rank) Score for trading across borders (0–100) Time to export Documentary compliance (hours) Border compliance (hours) Cost to export Documentary compliance (USS) Border compliance (USS) Time to import Documentary compliance (hours) Border compliance (hours) Cost to import Documentary compliance (hours) Cost to import Documentary compliance (USS)	39,130 9,400,145 98 71.50 6 27 178 462 12 54
Starting a business (rank) Score for starting a business (0–100) Procedures (number) Time (days) Cost (% of income per capita) Minimum capital (% of income per capita) Dealing with construction permits (rank) Score for dealing with construction permits (0–100) Procedures (number) Time (days) Cost (% of warehouse value) Building quality control index (0–15) Getting electricity (rank) Score for getting electricity (0–100) Procedures (number)	25 94.06 2.5 4 22.8 0.0 5 86.41 14 50.5 2.3 15.0 1	Ease of doing business score (0–100) Getting credit (rank) Score for getting credit (0–100) Strength of legal rights index (0–12) Depth of credit information index (0–8) Credit bureau coverage (% of adults) Credit registry coverage (% of adults) Protecting minority investors (rank) Score for protecting minority investors (0–100) Extent of disclosure index (0–10) Extent of disclosure index (0–10) Extent of shareholder suits index (0–10) Extent of shareholder rights index (0–10) Extent of ownership and control index (0–10) Extent of corporate transparency index (0–10) Paying taxes (rank)	44 70.00 6 8 53.6 10.8 15 75.00 10 9 4 6 9 7	GNI per capita (US\$) Population Trading across borders (rank) Score for trading across borders (0–100) Time to export Documentary compliance (hours) Border compliance (hours) Cost to export Documentary compliance (US\$) Border compliance (US\$) Time to import Documentary compliance (hours) Cost to import Documentary compliance (hours) Border compliance (hours) Cost to import Documentary compliance (US\$) Border compliance (US\$) Border compliance (US\$) Score for enforcing contracts (0–100)	39,130 9,400,145 98 71.50 6 27 178 462 12 54 283 678
Starting a business (rank) Score for starting a business (0–100) Procedures (number) Time (days) Cost (% of income per capita) Minimum capital (% of income per capita) Dealing with construction permits (rank) Score for dealing with construction permits (0–100) Procedures (number) Time (days) Cost (% of warehouse value) Building quality control index (0–15) Getting electricity (rank) Score for getting electricity (0–100) Procedures (number) Time (days)	25 94.06 2.5 4 22.8 0.0 5 86.41 14 50.5 2.3 15.0 1 100.00 2	Ease of doing business score (0–100) Getting credit (rank) Score for getting credit (0–100) Strength of legal rights index (0–12) Depth of credit information index (0–8) Credit bureau coverage (% of adults) Credit registry coverage (% of adults) Protecting minority investors (rank) Score for protecting minority investors (0–100) Extent of disclosure index (0–10) Extent of director liability index (0–10) Extent of shareholder suits index (0–10) Extent of ownership and control index (0–10) Extent of compens transparency index (0–10) Extent of corporate transparency index (0–10) Paying taxes (rank) Score for paying taxes (0–100)	44 70.00 6 8 53.6 10.8 15 75.00 10 9 4 6 9 7	GNI per capita (USS) Population Trading across borders (rank) Score for trading across borders (0–100) Time to export Documentary compliance (hours) Border compliance (hours) Cost to export Documentary compliance (USS) Border compliance (USS) Time to import Documentary compliance (hours) Border compliance (hours) Border compliance (hours) Border compliance (hours) Cost to import Documentary compliance (USS) Border compliance (USS) Border compliance (USS) Border compliance (USS) Time (dSS) Border compliance (USS) Border compliance (USS) Border compliance (USS)	39,130 9,400,145 98 71.50 6 27 178 462 12 54 283 678 9 75.88 445
Starting a business (rank) Score for starting a business (0–100) Procedures (number) Time (days) Cost (% of income per capita) Minimum capital (% of income per capita) Dealing with construction permits (rank) Score for dealing with construction permits (0–100) Procedures (number) Time (days) Cost (% of warehouse value) Building quality control index (0–15) Getting electricity (rank) Score for getting electricity (0–100) Procedures (number) Time (days) Cost (% of income per capita)	25 94.06 2.5 4 22.8 0.0 5 86.41 14 50.5 2.3 15.0	Ease of doing business score (0–100) Getting credit (rank) Score for getting credit (0–100) Strength of legal rights index (0–12) Depth of credit information index (0–8) Credit bureau coverage (% of adults) Credit registry coverage (% of adults) Protecting minority investors (rank) Score for protecting minority investors (0–100) Extent of disclosure index (0–10) Extent of director liability index (0–10) Extent of shareholder suits index (0–10) Extent of ownership and control index (0–10) Extent of corporate transparency index (0–10) Paying taxes (rank) Score for paying taxes (0–100) Payments (number per year)	44 70.00 6 8 53.6 10.8 15 75.00 10 9 4 6 9 7 7	GNI per capita (USS) Population Trading across borders (rank) Score for trading across borders (0–100) Time to export Documentary compliance (hours) Border compliance (hours) Cost to export Documentary compliance (USS) Border compliance (USS) Time to import Documentary compliance (hours) Border compliance (hours) Border compliance (hours) Border compliance (hours) Border compliance (USS) Cost (% of claim value)	39,130 9,400,145 98 71.50 6 27 178 462 12 54 283 678 9 75.88 445 21.0
Starting a business (rank) Score for starting a business (0–100) Procedures (number) Time (days) Cost (% of income per capita) Minimum capital (% of income per capita) Dealing with construction permits (rank) Score for dealing with construction permits (0–100) Procedures (number) Time (days) Cost (% of warehouse value) Building quality control index (0–15) Getting electricity (rank) Score for getting electricity (0–100) Procedures (number) Time (days)	25 94.06 2.5 4 22.8 0.0 5 86.41 14 50.5 2.3 15.0 1 100.00 2	Ease of doing business score (0–100) Getting credit (rank) Score for getting credit (0–100) Strength of legal rights index (0–12) Depth of credit information index (0–8) Credit bureau coverage (% of adults) Credit registry coverage (% of adults) Protecting minority investors (rank) Score for protecting minority investors (0–100) Extent of disclosure index (0–10) Extent of director liability index (0–10) Extent of shareholder suits index (0–10) Extent of ownership and control index (0–10) Extent of compens transparency index (0–10) Extent of corporate transparency index (0–10) Paying taxes (rank) Score for paying taxes (0–100)	44 70.00 6 8 53.6 10.8 15 75.00 10 9 4 6 9 7	GNI per capita (USS) Population Trading across borders (rank) Score for trading across borders (0–100) Time to export Documentary compliance (hours) Border compliance (hours) Cost to export Documentary compliance (USS) Border compliance (USS) Time to import Documentary compliance (hours) Border compliance (hours) Border compliance (hours) Border compliance (hours) Cost to import Documentary compliance (USS) Border compliance (USS) Border compliance (USS) Border compliance (USS) Time (dSS) Border compliance (USS) Border compliance (USS) Border compliance (USS)	39,130 9,400,145 98 71.50 6 27 178 462 12 54 283 678 9 75.88 445
Starting a business (rank) Score for starting a business (0–100) Procedures (number) Time (days) Cost (% of income per capita) Minimum capital (% of income per capita) Dealing with construction permits (rank) Score for dealing with construction permits (0–100) Procedures (number) Time (days) Cost (% of warehouse value) Building quality control index (0–15) Getting electricity (rank) Score for getting electricity (0–100) Procedures (number) Time (days) Cost (% of income per capita) Reliability of supply and transparency of tariffs index (0–8) Registering property (rank)	25 94.06 2.5 4 22.8 0.0 5 86.41 14 50.5 2.3 15.0 1 100.00 2 10 0.0 8	Ease of doing business score (0–100) Getting credit (rank) Score for getting credit (0–100) Strength of legal rights index (0–12) Depth of credit information index (0–8) Credit bureau coverage (% of adults) Credit registry coverage (% of adults) Protecting minority investors (rank) Score for protecting minority investors (0–100) Extent of disclosure index (0–10) Extent of disclosure index (0–10) Extent of dishareholder suits index (0–10) Extent of shareholder rights index (0–10) Extent of comporate transparency index (0–10) Extent of corporate transparency index (0–10) Paying taxes (rank) Score for paying taxes (0–100) Payments (number per year) Time (hours per year)	44 70.00 6 8 53.6 10.8 15 75.00 10 9 4 6 6 9 7	GNI per capita (USS) Population Trading across borders (rank) Score for trading across borders (0–100) Time to export Documentary compliance (hours) Cost to export Documentary compliance (USS) Border compliance (USS) Time to import Documentary compliance (hours) Border compliance (hours) Cost to import Documentary compliance (hours) Border compliance (hours) Border compliance (USS) Border compliance (USS) Border compliance (USS) Border compliance (USS) Cost to import Documentary compliance (USS) Border compliance (USS) Cost (vimport) Correction contracts (rank) Score for enforcing contracts (0–100) Time (days) Cost (vimport) Cost (vimport) Cost (vimport) Cost (vimport) Resolving insolvency (rank)	39,130 9,400,145 98 71.50 6 27 178 462 12 54 283 678 9 75.88 445 21.0 14.0
Starting a business (rank) Score for starting a business (0–100) Procedures (number) Time (days) Cost (% of income per capita) Minimum capital (% of income per capita) Dealing with construction permits (rank) Score for dealing with construction permits (0–100) Procedures (number) Time (days) Cost (% of warehouse value) Building quality control index (0–15) Getting electricity (rank) Score for getting electricity (0–100) Procedures (number) Time (days) Cost (% of income per capita) Reliability of supply and transparency of tariffs index (0–8) Registering property (rank) Score for registering property (0–100)	25 94.06 2.5 4 22.8 0.0 5 86.41 14 50.5 2.3 15.0 1 100.00 2 10 0.0 8	Ease of doing business score (0–100) Getting credit (rank) Score for getting credit (0–100) Strength of legal rights index (0–12) Depth of credit information index (0–8) Credit bureau coverage (% of adults) Credit registry coverage (% of adults) Protecting minority investors (rank) Score for protecting minority investors (0–100) Extent of disclosure index (0–10) Extent of director liability index (0–10) Extent of shareholder suits index (0–10) Extent of shareholder rights index (0–10) Extent of compership and control index (0–10) Extent of corporate transparency index (0–10) Paying taxes (rank) Score for paying taxes (0–100) Payments (number per year) Time (hours per year) Time (hours per year) Total tax and contribution rate (% of profit)	44 70.00 6 8 53.6 10.8 15 75.00 10 9 4 6 9 7 7	GNI per capita (US\$) Population Trading across borders (rank) Score for trading across borders (0–100) Time to export Documentary compliance (hours) Border compliance (hours) Cost to export Documentary compliance (US\$) Border compliance (US\$) Time to import Documentary compliance (hours) Border compliance (hours) Cost to import Documentary compliance (hours) Cost to import Documentary compliance (US\$) Border compliance (US\$) Border compliance (US\$) Enforcing contracts (rank) Score for enforcing contracts (0–100) Time (days) Cost (% of claim value) Quality of judicial processes index (0–18) Resolving insolvency (rank) Score for resolving insolvency (0–100)	39,130 9,400,145 98 71.50 6 27 178 462 12 54 283 678 9 75.88 445 21.0 14.0
Starting a business (rank) Score for starting a business (0–100) Procedures (number) Time (days) Cost (% of income per capita) Minimum capital (% of income per capita) Dealing with construction permits (rank) Score for dealing with construction permits (0–100) Procedures (number) Time (days) Cost (% of warehouse value) Building quality control index (0–15) Getting electricity (rank) Score for getting electricity (0–100) Procedures (number) Time (days) Cost (% of income per capita) Reliability of supply and transparency of tariffs index (0–8) Registering property (rank)	25 94.06 2.5 4 22.8 0.0 5 86.41 14 50.5 2.3 15.0 1 100.00 2 10 0.0 8	Ease of doing business score (0–100) Getting credit (rank) Score for getting credit (0–100) Strength of legal rights index (0–12) Depth of credit information index (0–8) Credit bureau coverage (% of adults) Credit registry coverage (% of adults) Protecting minority investors (rank) Score for protecting minority investors (0–100) Extent of disclosure index (0–10) Extent of director liability index (0–10) Extent of shareholder suits index (0–10) Extent of shareholder rights index (0–10) Extent of compership and control index (0–10) Extent of corporate transparency index (0–10) Paying taxes (rank) Score for paying taxes (0–100) Payments (number per year) Time (hours per year) Time (hours per year) Total tax and contribution rate (% of profit)	44 70.00 6 8 53.6 10.8 15 75.00 10 9 4 6 9 7 7	GNI per capita (USS) Population Trading across borders (rank) Score for trading across borders (0–100) Time to export Documentary compliance (hours) Cost to export Documentary compliance (USS) Border compliance (USS) Time to import Documentary compliance (hours) Border compliance (hours) Cost to import Documentary compliance (hours) Border compliance (hours) Border compliance (USS) Border compliance (USS) Border compliance (USS) Border compliance (USS) Cost to import Documentary compliance (USS) Border compliance (USS) Cost (vimport) Correction contracts (rank) Score for enforcing contracts (0–100) Time (days) Cost (vimport) Cost (vimport) Cost (vimport) Cost (vimport) Resolving insolvency (rank)	39,130 9,400,145 98 71.50 6 27 178 462 12 54 283 678 9 75.88 445 21.0 14.0
Starting a business (rank) Score for starting a business (0–100) Procedures (number) Time (days) Cost (% of income per capita) Minimum capital (% of income per capita) Dealing with construction permits (rank) Score for dealing with construction permits (0–100) Procedures (number) Time (days) Cost (% of warehouse value) Building quality control index (0–15) Getting electricity (rank) Score for getting electricity (0–100) Procedures (number) Time (days) Cost (% of income per capita) Reliability of supply and transparency of tariffs index (0–8) Registering property (rank) Score for registering property (0–100) Procedures (number)	25 94.06 2.5 4 22.8 0.0 5 86.41 14 50.5 2.3 15.0 1 100.00 8	Ease of doing business score (0–100) Getting credit (rank) Score for getting credit (0–100) Strength of legal rights index (0–12) Depth of credit information index (0–8) Credit bureau coverage (% of adults) Credit registry coverage (% of adults) Protecting minority investors (rank) Score for protecting minority investors (0–100) Extent of disclosure index (0–10) Extent of director liability index (0–10) Extent of shareholder suits index (0–10) Extent of shareholder rights index (0–10) Extent of compership and control index (0–10) Extent of corporate transparency index (0–10) Paying taxes (rank) Score for paying taxes (0–100) Payments (number per year) Time (hours per year) Time (hours per year) Total tax and contribution rate (% of profit)	44 70.00 6 8 53.6 10.8 15 75.00 10 9 4 6 9 7 7	GNI per capita (USS) Population Trading across borders (rank) Score for trading across borders (0–100) Time to export Documentary compliance (hours) Border compliance (hours) Cost to export Documentary compliance (USS) Border compliance (USS) Time to import Documentary compliance (hours) Cost to import Documentary compliance (USS) Border compliance (USS) Border compliance (USS) Enforcing contracts (rank) Score for enforcing contracts (0–100) Time (days) Cost (% of claim value) Quality of judicial processes index (0–18) Resolving insolvency (rank) Score for resolving insolvency (0–100) Time (years)	39,130 9,400,145 98 71.50 6 27 178 462 12 54 283 678 9 75.88 445 21.0 14.0 75 49.67 3.2

✔ Reform making it easier to do business
★ Change making it more difficult to do business

Section processes content 1-10 94.50 9		UNITED KINGDOM		OECD high income		GNI per capita (US\$)	40,530
Secure Continues (Description 1945 194		Ease of doing business rank (1–190)	9	Ease of doing business score (0–100)	82.65	Population	66,022,273
Production juminary							
Temporary Company Co							93.76
Coct Cod Transport capab) Cod Cod Code							1
Minimum cyted Vertication permits is valid Social for centration permits is valid Social for spote permits Social for centration perm							
Decision with construction permits (lenk) 13 70 70 70 70 70 70 70 7							
Secret Cealing with contraction permits (Pr-100) 9.27 Secret is grower to extract in minute in measure (Pr-100) 1.1 December of declarate in the Child 1.1 Declarate in the Chil							
Perceits planeting 16							280
Time (pay)							2
Code Not observation where 1-10 Ease of Switzerfield mysis risk (p-1-10) 8 Code to import Switzerfield mysis risk (p-1-10) 8 Code to import Switzerfield mysis risk (p-1-10) 9 20 Switzerfield mysis risk (p-1-10) 9							
Building quality carebox (ref. 1675)							3
Getting electricity (seals)			9.0	Extent of shareholder rights index (0-10)	7		0
Some fing cattery gleichticky (1-10) 5-64 Paping taxes (1-10) 10 5-12 Paping taxes (1-10)						Border compliance (US\$)	0
Percentace (cumber) 3 Percentace (cumber) 50 66.05	~			Extent of corporate transparency index (0–10)	8	Fuf-using sector at (unit)	22
				Paving taxes (rank)	23		
Cool (see frame per copia) 2.3 Pagenetis (number per peas) 8 Coat (see frame where peas) 6.5 Pagenetis (number per peas) 100 1							
Total trans and contributions are (% of profit) 200 Section groupers (1010) 102 103							
Registring property (and) 42 Postfling index (0-100) 7-100 Recolving insolvency (antibolic process (number) 1-10 1		Reliability of supply and transparency of tariffs index (0–8)	8			Quality of judicial processes index (0–18)	15.0
Some for registring property (1-100) 75-38		5	40			5 11 1 1 (1)	4.4
Procedures (number)				Postfiling index (0=100)	/1.00		
Time (plays)							
Cost (6x of property value) As Recovery value (cents on the doublew) 8.53							
UNITED STATES Section of business rank (1-190) 8 Ease of doing business some (1-100) 8.2.75 Population 9.2.25 11.0 11.0 12.5 12.5 12							
Saming a business rank (1-190) 5 6 6 5 6 6 5 6 6 5 6 6							
Saming a business rank (1-190) 5 6 6 5 6 6 5 6 6 5 6 6		UNITED STATES		OFCD high income		GNI per capita (US\$)	58 270
Score for Starting a business (0-100) 9.20			8		82.75		
Score for Starting a business (0-100) 9.20		Starting a husiness (raph)	52	Gatting cradit (rank)	2	Trading across borders (rank)	26
Procedures (number) 6 Sarrength of legal rights index (6-12) 11 Time to expand 1.5							
Time (days)							32.01
Minimum capital (% of inforces per capita) 0.0 Cerdit registry coverage (% of adults) 0.0 Decumentary compliance (US\$) 6.0							1.5
Dealing with construction permits (annl) 26 Score for dealing with construction permits (annl) 72.88 Score for dealing with construction permits (annl) 72.88 Score for protecting minority investors (annl) 75. Score for dealing with construction permits (annl) 72.88 Score for protecting minority investors (annl) 75. Time to import 75. T			1.0		100.0		
Dealing with construction permits (annl.) 26 Store for detaining mixing with construction permits (annl.) 728 Store for protecting minority investors (annl.) 54 Store for detaining with construction permits (annl.) 15.8 Extent of disclosure index (6-10) 7.4 Documentary compliance (hours) 1.5 Store for getting with construction permits (annl.) 15.8 Store for getting with construction permits (annl.) 15.8 Store for getting with construction permits (annl.) 15.8 Store for getting electricity (rank) 15.9 Store for getting end getting property (rank) 15.8 Store for getting end getting property (rank) 15.2 Store for getting end getting		Minimum capital (% of income per capita)	0.0	Credit registry coverage (% of adults)	0.0		
Score for dealing with construction permits (0-100) 7.88 Score for protecting minority investors (0-10) 7.4 Score for protecting minority investors (0-10) 7.4 Score for clays) 80.6 Extent of disclosure index (0-11) 7.4 Score for clays) 80.6 Extent of disclosure index (0-11) 8.6 Score for complainer (bours) 7.5 Score for clays) 7.5 Score for complainer (bours) 7.5 Score for clays (0-10) 7.4 Score for genting quality control index (0-15) 7.5 Score for genting quality control index (0-15) 7.5 Score for genting placencricy (0-100) 8.1 8 Score for genting placencricy (0-100) 8.1 8 Score for genting placencricy (0-100) 8.2 8 Score for genting placencricy (0-100) 8.1 8 Score for genting placencricy (0-100) 8.2 8 Score for genting placencricy (0-100) 8.1 8 Score for genting placencricy (0-100) 8.2 8		5 P 24 4 2 2 4 (1)	2.5		50		
Procedures (number) 15.8 Extent of disclosure index (0-10) 8.6 Extent of director liability index (0-11) 8.6 Extent of director liability index (0-10) 8.6 Extent of director liability index (0-10) 9 Cost to import							1/5
Time (days)							7.5
Cost (% of variebouse value) 0.8 Ease of shareholders suits index (0-10) 9 Cost to import							
Section Sect				Ease of shareholder suits index (0-10)		Cost to import	
Score Scor		Building quality control index (0–15)	11.2				
Score for getting electricity (0-100) 82.15 Procedures (number) 4.8 Paying taxes (cank) 37 Score for emforing contracts (0-100) 72.61 Time (days) 8.9		Cotting electricity (rank)	ΕΛ			Border compliance (US\$)	1/5
Procedures (number)				extent of corporate transparency index (0–10)	5.4	Enforcing contracts (rank)	16
Time (days)				Paying taxes (rank)	37		
Reliability of supply and transparency of tariffs index (0-8)							
Registering property (rank) 38 Score for registering property (rank) 76.87 Procedures (number) 76.87 Procedures (number) 4.4 Films (days) 15.2 Packing index (0-100) 17.6 Packing index (0-100) Packing index (0-1							
Registering property (rank) 38		Reliability of supply and transparency of tariffs index (0–8)	7.2			Quality of judicial processes index (0–18)	13.8
Score for residening property (0-100) 76.87 76.87 77.00 77.0		Registering property (rapk)	38			Resolving insolvency (rank)	3
Procedures (number)				rostning index (o roo)	54.04		
Cost (% of property value) Quality of land administration index (0–30) 17.6 Latin America & Caribbean URUGUAY Ease of doing business rank (1–190) 55 Ease of doing business rank (1–190) 55 Ease of doing business rank (1–190) 55 Ease of doing business straing a business (rank) 55 Core for starting a business (rank) 55 Core for starting a business (rank) 56 Getting credit (rank) 57.14 Procedures (rumber) 57.14 Procedures (rumber) 58 Store for dealing with construction permits (rank) 58 Core for transparency of tariffs index (0–10) 59 Cost (% of warehouse value) 10 Cost (% of income per capita) 10 Cost (% of warehouse value) 10 Cost (% of income per capita) 10 Cost (% of warehouse value) 10 Cost (% of income per capita) 10 Cost (% of income per capita) 10 Cost (% of of warehouse value) 10 Cost (% of income per capita) 10 Cost (% of of warehouse value) 11 Ease of shareholder suits index (0–10) 12 Extent of director liability index (0–10) 13 Cost (% of income per capita) 14 Border compliance (USS) 15 Border compliance (USS) 16 Cost (% of income per capita) 17 Cost (% of income per capita) 18 Cost (% of income per capita) 18 Cost (% of income per capita) 19 Cost (% of of otale) 10 Cost (% of otale) 1							
Quality of land administration index (0−30) 17.6							
Starting a business (rank (1-190) 95 Ease of doing business score (0-100) 62.60 Population 3,456,750							
Starting a business (rank)			17.6				
Starting a business (rank) 65 Score for starting a business (pank) 89.78 Score for starting a business (pank) 89.78 Score for getting credit (pank) 50.00 Score for trading across borders (pank) 57.14			0.5		62.60		
Score for starting a business (0-100) 89.78 Score for getting credit (0-100) 60.00 Score for trading across borders (0-100) 57.14		Ease of doing business rank (1–190)	95	Ease of doing business score (0–100)	62.60	Population	3,456,750
Procedures (number) 5 Strength of legal rights index (0−12) 4 Time to export Time (days) 6.5 Depth of credit information index (0−8) 8 Documentary compliance (hours) 24 Cost (% of income per capita) 22.6 Credit breau coverage (% of adults) 100.0 Border compliance (hours) 96 Minimum capital (% of income per capita) 0.0 Credit tregistry coverage (% of adults) 100.0 Cost to export Documentary compliance (buss) 231 Dealing with construction permits (rank) 155 Protecting minority investors (rank) 132 Border compliance (buss) 1,038 Score for dealing with construction permits (ank) 155 Protecting minority investors (rank) 132 Border compliance (US\$) 1,038 Score for dealing with construction permits (ank) 155 Protecting minority investors (rank) 132 Border compliance (US\$) 1,038 Score for dealing with construction permits (ank) 21 Extent of disclosure index (0−10) 3 Documentary compliance (buss) 6 Cost (% of warehouse value) 1.1 Ease of shareholder indits index (0−10) 8 Cost to							
Time (days) 6.5 Depth of credit information index (0-8) 8 Documentary compliance (hours) 24 Cost (% of income per capita) 22.6 Credit bureau coverage (% of adults) 100.0 Border compliance (hours) 96 Minimum capital (% of income per capita) 0.0 Credit registry coverage (% of adults) 100.0 Cost to export 100.0 Cost to export 100.0 Credit registry coverage (% of adults) 100.0 Cost to export 100.0 Credit registry coverage (% of adults) 100.0 Cost to export 100.0 Cost to export 100.0 Cost to export 100.0 Credit registry coverage (% of adults) 100.0 Cost to export 100.0 Credit registry coverage (% of adults) 100.0 Cost to export 100.0 Credit registry coverage (% of adults) 100.0 Cost to export 100.0 Credit registry coverage (% of adults) 100.0 Cost to export 100.0 Credit registry coverage (% of adults) 100.0 Cost to export 100.0 Credit registry coverage (% of adults) 100.0 Cost to export 100.0 Credit registry coverage (% of adults) 100.0 Cost to export 100.0 Credit registry coverage (% of adults) 100.0 Cost to export 100.0 Credit registry coverage (% of adults) 100.0 Cost to export 100.0 Credit registry coverage (% of adults) 100.0 Cost to export 100.0 Credit registry coverage (% of adults) 100.0 Credit registry coverage (% of adults) 100.0 Cost (% of or adults) 100.0 Credit registry coverage (% of adults) 100.0 Cost (% of income per capita) 10.0 Credit registry coverage (% of adults) 100.0 Credit							57.14
Cost (% of income per capita) Minimum capital (% of income per capita) Dealing with construction permits (rank) Score for dealing with construction permits (0-100) Score for							24
Minimum capital (% of income per capita) Dealing with construction permits (rank) Score for dealing with construction permits (control director) Procedures (number) Time (days) Procedures (number) Score for getting electricity (rank) Procedures (number) Score for getting electricity (oncome per capita) Procedures (number) Score for getting electricity (oncome per capita) Procedures (number) Score for getting property (rank) Score for paying taxes (oncome per capita) Registering property (rank) Score for registering property (0ncome per capita) Pocedures (number) Score for protecting minority investors (control) Score for getting electricity (rank) Score for enforcing contracts (control) Score for enforcing contracts (control) Score for enforcing contracts (control) Score for resolving inso							
Dealing with construction permits (rank) 155							30
Dealing with construction permits (rank) 155 Score for dealing with construction permits (0-100) 56.44 Score for precedures (number) 21 Extent of disclosure index (0-10) 3 Documentary compliance (hours) 72		a seption (). I missing per copies,	5.0				231
Procedures (number) 21 Extent of disclosure index (0-10) 3 Documentary compliance (hours) 72 Time (days) 251 Extent of director liability index (0-10) 4 Border compliance (hours) 6 Cost (% of warehouse value) 1.1 Ease of shareholder sindex (0-10) 8 Cost to import Building quality control index (0-15) 9.0 Extent of shareholder rights index (0-10) 5 Documentary compliance (US\$) 285 Extent of swareholder rights index (0-10) 5 Border compliance (US\$) 285 Extent of ownership and control index (0-10) 5 Border compliance (US\$) 500 Getting electricity (rank) 55 Extent of corporate transparency index (0-10) 1 Score for getting electricity (0-100) 82.12 Procedures (number) 5 Paying taxes (rank) 100 Cost (% of income per capita) 10.7 Payments (number per year) 20 Cost (% of claim value) 23.2 Reliability of supply and transparency of tariffs index (0-8) 6 Time (hours per year) 163 Quality of judicial processes index (0-18) 8.0 Registering property (rank) 115 Postfiling index (0-100) 52.96 Procedures (number) 9 Postfiling index (0-100) 52.96 Procedures (number) 9 Fostfiling index (0-100) 52.96 Procedures (number) 7.0 Cost (% of property value) 7.0	V					Border compliance (US\$)	
Time (days) 251 Extent of director liability index (0-10) 4 Border compliance (hours) 6							
Cost (% of warehouse value) Building quality control index (0–15) Building quality control index (0–15) Building quality control index (0–15) Extent of shareholder rights index (0–10) Extent of shareholder rights index (0–10) Extent of ownership and control index (0–10) Score for getting electricity (rank) Score for getting electricity (0–100) 82.12 Procedures (number) Time (days) Cost (% of income per capita) Reliability of supply and transparency of tariffs index (0–8) Registering property (rank) Score for registering property (rank) Score for registering property (0–100) Score for resolving insolvency (0–100) Resolvency rate (cents on the dollar) 43.2							
Building quality control index (0–15) Building quality control index (0–15) Building quality control index (0–10) Extent of shareholder rights index (0–10) Extent of ownership and control index (0–10) Score for getting electricity (rank) Score for getting electricity (0–100) Procedures (number) Time (days) Reliability of supply and transparency of tariffs index (0–8) Registering property (rank) Score for registering property (0–100) Score for resolving insolvency (0–100) Score for estate) Cost (% of estate) Cost (% of estate) Resolvery rate (cents on the dollar) 43.2							ь
Extent of ownership and control index (0-10) 5 Getting electricity (rank) 55 Score for getting electricity (0-100) 82.12 Procedures (number) 5 Time (days) 48 Registering property (rank) 115 Score for registering property (0-100) 52.26 Registering property (0-100) 57.59 Procedures (number) 66 Registering property (0-100) 57.59 Procedures (number) 7.0 Registering property (0-100) 57.59 Procedures (number) 66 Cost (% of property value) 7.0 Extent of ownership and control index (0-10) 5 Extent of ownership and control index (0-10) 5 Extent of ownership and control index (0-10) 5 Extent of ownership and control index (0-10) 1 Extent of corporate transparency index (0-10) 1 Enforcing contracts (rank) 100 Score for enforcing contracts (0-100) 56.29 Time (days) 70.31 Time (days) 70 Score for resolving invalue) 23.2 Resolving insolvency (rank) 70 Score for resolving insolvency (cank) 70 Score for resolving insolvency (-100) 52.96 Time (years) 1.8 Time (years) 1.8 Regoult of extent 90.00 10.0							285
Score for getting electricity (0–100) 82.12 Procedures (number) 5 Paying taxes (rank) 101 Score for enforcing contracts (lank) 7.52 Cost (% of income per capita) 10.7 Reliability of supply and transparency of tariffs index (0–8) 6 Time (hours per year) 20 Cost (% of claim value) 23.2 Reliability of supply and transparency of tariffs index (0–8) 115 Registering property (rank) 115 Score for registering property (vank) 115 Postfiling index (0–100) 49.54 Procedures (number) 9 Filine (days) 66 Cost (% of property value) 7.0 Cost (% of property value) 7.0 Recidence for paying taxes (o–100) 70.31 Time (days) 100 Score for registering property (vank) 7.0 Recovery rate (cents on the dollar) 43.2		□ 40 · V · · · · · · · · · · · · · · · · ·		Extent of ownership and control index (0-10)			
Procedures (number) 5 Paying taxes (rank) 101 Score for enforcing contracts (0–100) 56.29 Time (days) 48 Score for paying taxes (0–100) 70.31 Time (days) 725 Cost (% of income per capita) 10.7 Payments (number preyar) 20 Cost (% of claim value) 23.2 Reliability of supply and transparency of tariffs index (0–8) 6 Time (hours per year) 163 Quality of judicial processes index (0–18) 8.0 Registering property (rank) 115 Postfiling index (0–100) 49.54 Resolving insolvency (rank) 70 Score for registering property (0–100) 57.59 Procedures (number) 9 Time (days) 66 Cost (% of property value) 7.0 Registering property value) 7.0				Extent of corporate transparency index (0–10)	1		
Time (days) 48 Score for paying taxes (0–100) 70.31 Time (days) 725 Cost (% of income per capita) 10.7 Payments (number per year) 20 Cost (% of claim value) 23.2 Reliability of supply and transparency of tariffs index (0–8) 6 Time (hours per year) 163 Quality of judicial processes index (0–18) 8.0 Registering property (rank) 115 Postfiling index (0–100) 49.54 Resolving insolvency (rank) 70 Score for registering property (0–100) 57.59 Procedures (number) 9 Time (days) 66 Cost (% of property value) 7.0 Recovery rate (cents on the dollar) 43.2				Paring torres (real)	101		
Cost (% of income per capita) Reliability of supply and transparency of tariffs index (0–8) Registering property (rank) Registering property (number) Score for registering property (0–100) Frocedures (number) Procedures (number) 9 Frocedures (number) 9 From (days) Cost (% of claim value) 10.7 Payments (number per year) 10.8 Time (hours per year) 10.8 Total tax and contribution rate (% of profit) 41.8 Postfiling index (0–100) 49.54 Resolving insolvency (rank) Score for resolving insolvency (0–100) 52.96 Time (years) 1.8 Cost (% of estate) 7.0 Recovery rate (cents on the dollar) 43.2							
Reliability of supply and transparency of tariffs index (0–8) 6 Time (hours per year) 163 Quality of judicial processes index (0–18) 8.0 Total tax and contribution rate (% of profit) 41.8 Registering property (rank) 115 Postfiling index (0–100) 49.54 Resolving insolvency (rank) 70 Score for registering property (0–100) 57.59 Procedures (number) 9 Time (days) 66 Cost (% of property value) 7.0 Cost (% of property value) 7.0 Recovery rate (cents on the dollar) 43.2							
Total tax and contribution rate (% of profit) Registering property (rank) Score for registering property (0–100) 57.59 Procedures (number) 1							
Score for registering property (0–100) 57.59 Score for resolving insolvency (0–100) 52.96 Procedures (number) 9 Time (years) 1.8 Time (days) 66 Cost (% of estate) 7.0 Cost (% of property value) 7.0 Recovery rate (cents on the dollar) 43.2				Total tax and contribution rate (% of profit)	41.8		
Procedures (number) 9 Time (years) 1.8 Time (days) 66 Cost (% of estate) 7.0 Cost (% of property value) 7.0 Recovery rate (cents on the dollar) 43.2				Postfiling index (0–100)	49.54		
Time (days) 66 Cost (% of estate) 7.0 Cost (% of property value) 7.0 Recovery rate (cents on the dollar) 43.2							
Cost (% of property value) 7.0 Recovery rate (cents on the dollar) 43.2							
		Quality of land administration index (0–30)	22.5			Strength of insolvency framework index (0–16)	9.5

✓ Reform making it easier to do business

✗ Change making it more difficult to do business

UZBEKISTAN		Europe & Central Asia	Ketorm making it eas	GNI per capita (US\$)	1,980
Ease of doing business rank (1–190)	76	Ease of doing business score (0–100)	67.40	Population	32,387,200
Starting a business (rank)	12	Getting credit (rank)	60		165
Score for starting a business (0–100) Procedures (number)	95.79 3	Score for getting credit (0–100) Strength of legal rights index (0–12)	65.00 6	Score for trading across borders (0–100) Time to export	49.79
Time (days)	4	Depth of credit information index (0-8)	7	Documentary compliance (hours)	96
Cost (% of income per capita)	3.1	Credit bureau coverage (% of adults)	42.7	Border compliance (hours)	112
Minimum capital (% of income per capita)	0.0	Credit registry coverage (% of adults)	0.0	Cost to export Documentary compliance (US\$)	292
Dealing with construction permits (rank)	134	✓ Protecting minority investors (rank)	64	Border compliance (US\$)	278
Score for dealing with construction permits (0–100)	61.37	Score for protecting minority investors (0–100)	60.00	Time to import	174
Procedures (number) Time (days)	17 246	Extent of disclosure index (0–10) Extent of director liability index (0–10)	8	Documentary compliance (hours) Border compliance (hours)	174 111
Cost (% of warehouse value)	3.3	Ease of shareholder suits index (0-10)	7	Cost to import	
Building quality control index (0–15)	11.0	Extent of shareholder rights index (0–10)	6	Documentary compliance (US\$)	292
Getting electricity (rank)	35	Extent of ownership and control index (0–10) Extent of corporate transparency index (0–10)	5 7	Border compliance (US\$)	278
Score for getting electricity (0–100)	86.05			Enforcing contracts (rank)	41
Procedures (number) Time (days)	4 88	✓ Paying taxes (rank) Score for paying taxes (0–100)	76.92	Score for enforcing contracts (0–100) Time (days)	67.26 225
Cost (% of income per capita)	705.2	Payments (number per year)	10	Cost (% of claim value)	20.5
Reliability of supply and transparency of tariffs index (0–8)	8	Time (hours per year)	181	Quality of judicial processes index (0–18)	6.0
Registering property (rank)	71	Total tax and contribution rate (% of profit) Postfiling index (0–100)	32.1 48.17	Resolving insolvency (rank)	91
Score for registering property (0–100)	66.60	rostning index (o roo)	40.17	Score for resolving insolvency (0–100)	45.21
Procedures (number)	9			Time (years)	2.0
Time (days)	46			Cost (% of estate)	10.0
Cost (% of property value) Quality of land administration index (0–30)	1.1 18.5			Recovery rate (cents on the dollar) Strength of insolvency framework index (0–16)	37.6 8.0
. ,	10.5	East Asia & Pacific		GNI per capita (US\$)	2,920
VANUATU Ease of doing business rank (1–190)	94	East Asia & Pacific Ease of doing business score (0–100)	62.87	Population	2,920
Starting a business (rank)	132	Getting credit (rank)	32	Trading across borders (rank)	147
Score for starting a business (0–100)	81.52	Score for getting credit (0–100)	75.00	Score for trading across borders (0–100)	59.13
Procedures (number)	7	Strength of legal rights index (0-12)	11	Time to export	
Time (days)	18	Depth of credit information index (0–8)	4	Documentary compliance (hours)	72
Cost (% of income per capita) Minimum capital (% of income per capita)	42.0 0.0	Credit bureau coverage (% of adults) Credit registry coverage (% of adults)	12.2 0.0	Border compliance (hours) Cost to export	38
		creatingsay coverage (10 of addits)		Documentary compliance (US\$)	190
Dealing with construction permits (rank)	147	Protecting minority investors (rank)	110	Border compliance (US\$)	709
Score for dealing with construction permits (0–100) Procedures (number)	58.09 14	Score for protecting minority investors (0–100) Extent of disclosure index (0–10)	50.00 5	Time to import Documentary compliance (hours)	48
Time (days)	124	Extent of disclosure index (0—10) Extent of director liability index (0—10)	6	Border compliance (hours)	126
Cost (% of warehouse value)	7.3	Ease of shareholder suits index (0–10)	5	Cost to import	
Building quality control index (0–15)	5.0	Extent of shareholder rights index (0–10) Extent of ownership and control index (0–10)	8 2	Documentary compliance (US\$) Border compliance (US\$)	183 681
Getting electricity (rank)	107	Extent of ownership and control index (0—10) Extent of corporate transparency index (0—10)	4	Border compliance (03\$)	001
Score for getting electricity (0–100)	69.05			Enforcing contracts (rank)	136
Procedures (number) Time (days)	4 120	Paying taxes (rank) Score for paying taxes (0–100)	58 77.85	Score for enforcing contracts (0–100) Time (days)	49.27 430
Cost (% of income per capita)	1,035.1	Payments (number per year)	31	Cost (% of claim value)	56.0
Reliability of supply and transparency of tariffs index (0–8)	4	Time (hours per year)	120	Quality of judicial processes index (0–18)	6.5
Registering property (rank)	79	Total tax and contribution rate (% of profit) Postfiling index (0–100)	8.5 69.04	Resolving insolvency (rank)	98
Score for registering property (0–100)	65.64	rostning index (o roo)	05.04	Score for resolving insolvency (0–100)	43.10
Procedures (number)	4			Time (years)	2.6
Time (days)	58 7.0			Cost (% of estate)	38.0 45.2
Cost (% of property value) Quality of land administration index (0–30)	18.5			Recovery rate (cents on the dollar) Strength of insolvency framework index (0–16)	6.0
VENEZUELA, RB		Latin America & Caribbean		GNI per capita (US\$)	8,132
Ease of doing business rank (1–190)	188	Ease of doing business score (0–100)	30.61	Population	31,977,065
Starting a business (rank)	190	Getting credit (rank)	124	Trading across borders (rank)	187
Score for starting a business (0–100)	25.00	Score for getting credit (0–100)	40.00	Score for trading across borders (0–100)	7.93
Procedures (number) Time (days)	20 230	Strength of legal rights index (0–12) Depth of credit information index (0–8)	1 7	Time to export Documentary compliance (hours)	528
Cost (% of income per capita)	391.3	Credit bureau coverage (% of adults)	36.6	Border compliance (hours)	288
Minimum capital (% of income per capita)	0.0	Credit registry coverage (% of adults)	0.0	Cost to export	
Dealing with construction permits (rank)	152	Protecting minority investors (rank)	180	Documentary compliance (US\$) Border compliance (US\$)	375 1,250
Score for dealing with construction permits (0–100)	56.88	Score for protecting minority investors (0–100)	26.67	Time to import	1,230
Procedures (number)	11	Extent of disclosure index (0-10)	3	Documentary compliance (hours)	1,090
Time (days) Cost (% of warehouse value)	434 3.7	Extent of director liability index (0–10) Ease of shareholder suits index (0–10)	2	Border compliance (hours) Cost to import	240
Building quality control index (0–15)	10.5	Extent of shareholder rights index (0–10)	2	Documentary compliance (US\$)	400
		Extent of ownership and control index (0-10)	3	Border compliance (US\$)	1,500
Getting electricity (rank) Score for getting electricity (0–100)	186 16.85	Extent of corporate transparency index (0–10)	3	Enforcing contracts (rank)	148
Procedures (number)	6	Paying taxes (rank)	189	Score for enforcing contracts (0–100)	46.89
		Score for paying taxes (0–100)	15.35	Time (days)	720
Time (days)	208		7.0		
Time (days) Cost (% of income per capita)	17,659.2	Payments (number per year)	70 792	Cost (% of claim value) Quality of judicial processes index (0–18)	43.7 7.0
Time (days)			70 792 64.6	Cost (% of claim value) Quality of judicial processes index (0–18)	7.0
Time (days) Cost (% of income per capita) Reliability of supply and transparency of tariffs index (0–8) Registering property (rank)	17,659.2 0	Payments (number per year) Time (hours per year)	792	Quality of judicial processes index (0–18) Resolving insolvency (rank)	7.0 165
Time (days) Cost (% of income per capita) Reliability of supply and transparency of tariffs index (0–8) Registering property (rank) Score for registering property (0–100)	17,659.2 0 138 51.92	Payments (number per year) Time (hours per year) Total tax and contribution rate (% of profit)	792 64.6	Quality of judicial processes index (0–18) Resolving insolvency (rank) Score for resolving insolvency (0–100)	7.0 165 18.63
Time (days) Cost (% of income per capita) Reliability of supply and transparency of tariffs index (0–8) Registering property (rank) Score for registering property (0–100) Procedures (number) Time (days)	17,659.2 0 138 51.92 9 52	Payments (number per year) Time (hours per year) Total tax and contribution rate (% of profit)	792 64.6	Quality of judicial processes index (0–18) Resolving insolvency (rank) Score for resolving insolvency (0–100) Time (years) Cost (% of estate)	7.0 165
Time (days) Cost (% of income per capita) Reliability of supply and transparency of tariffs index (0–8) Registering property (rank) Score for registering property (0–100) Procedures (number)	17,659.2 0 138 51.92 9	Payments (number per year) Time (hours per year) Total tax and contribution rate (% of profit)	792 64.6	Quality of judicial processes index (0–18) Resolving insolvency (rank) Score for resolving insolvency (0–100) Time (years)	7.0 165 18.63 4.0

✔ Reform making it easier to do business
★ Change making it more difficult to do business

	VIETNAM		East Asia & Pacific	Neiom making it ea	GNI per capita (US\$)	2,170
	Ease of doing business rank (1–190)	69	Ease of doing business score (0–100)	68.36	Population	95,540,800
V	Starting a business (rank)	104	Getting credit (rank)	32	Trading across borders (rank)	100
	Score for starting a business (0–100)	84.82	Score for getting credit (0–100)	75.00	Score for trading across borders (0–100)	70.83
	Procedures (number) Time (days)	8 17	Strength of legal rights index (0–12) Depth of credit information index (0–8)	8 7	Time to export Documentary compliance (hours)	50
	Cost (% of income per capita)	5.9	Credit bureau coverage (% of adults)	29.5	Border compliance (hours)	55
	Minimum capital (% of income per capita)	0.0	Credit registry coverage (% of adults)	54.8	Cost to export	
	D - I'	21	D	00	Documentary compliance (US\$)	139
	Dealing with construction permits (rank) Score for dealing with construction permits (0–100)	79.05	Protecting minority investors (rank) Score for protecting minority investors (0–100)	89 55.00	Border compliance (US\$) Time to import	290
	Procedures (number)	10	Extent of disclosure index (0–10)	7	Documentary compliance (hours)	76
	Time (days)	166	Extent of director liability index (0-10)	4	Border compliance (hours)	56
	Cost (% of warehouse value)	0.7	Ease of shareholder suits index (0–10)	2	Cost to import	100
	Building quality control index (0–15)	12.0	Extent of shareholder rights index (0–10) Extent of ownership and control index (0–10)	7 6	Documentary compliance (US\$) Border compliance (US\$)	183 373
	Getting electricity (rank)	27	Extent of corporate transparency index (0–10)		border compilance (054)	3.3
	Score for getting electricity (0–100)	87.94			Enforcing contracts (rank)	62
	Procedures (number) Time (days)	4 31	✓ Paying taxes (rank) Score for paying taxes (0–100)	131 62.87	Score for enforcing contracts (0–100) Time (days)	62.07 400
	Cost (% of income per capita)	1,087.3	Payments (number per year)	10	Cost (% of claim value)	29.0
	Reliability of supply and transparency of tariffs index (0-8)	7	Time (hours per year)	498	Quality of judicial processes index (0–18)	7.5
			Total tax and contribution rate (% of profit)	37.8		
	Registering property (rank)	71.00	Postfiling index (0–100)	49.08	Resolving insolvency (rank)	133
	Score for registering property (0–100) Procedures (number)	71.09 5			Score for resolving insolvency (0–100) Time (years)	34.93 5.0
	Time (days)	53.5			Cost (% of estate)	14.5
	Cost (% of property value)	0.6			Recovery rate (cents on the dollar)	21.3
	Quality of land administration index (0–30)	14.0			Strength of insolvency framework index (0–16)	7.5
	WEST BANK AND GAZA		Middle East & North Africa		GNI per capita (US\$)	3,180
	Ease of doing business rank (1–190)	116	Ease of doing business score (0–100)	59.11	Population	4,684,777
	Starting a business (rank)	171	Getting credit (rank)	22	Trading across borders (rank)	54
	Score for starting a business (0–100)	69.36	Score for getting credit (0–100)	80.00	Score for trading across borders (0–100)	86.67
	Procedures (number) Time (days)	10.5 43.5	Strength of legal rights index (0–12) Depth of credit information index (0–8)	8	Time to export Documentary compliance (hours)	72
	Cost (% of income per capita)	43.5 47.0	Credit bureau coverage (% of adults)	0.0	Border compliance (hours)	72 6
	Minimum capital (% of income per capita)	0.0	Credit registry coverage (% of adults)	21.0	Cost to export	· ·
					Documentary compliance (US\$)	80
	Dealing with construction permits (rank)	157	Protecting minority investors (rank)	161	Border compliance (US\$)	51
	Score for dealing with construction permits (0–100) Procedures (number)	56.15 20	Score for protecting minority investors (0–100 Extent of disclosure index (0–10)	38.33	Time to import Documentary compliance (hours)	45
	Time (days)	108	Extent of disclosure fidex (0 -10)	5	Border compliance (hours)	6
	Cost (% of warehouse value)	14.4	Ease of shareholder suits index (0-10)	6	Cost to import	
	Building quality control index (0–15)	12.0	Extent of shareholder rights index (0–10)	2	Documentary compliance (US\$)	85
	Getting electricity (rank)	85	Extent of ownership and control index (0–10) Extent of corporate transparency index (0–10)		Border compliance (US\$)	50
	Score for getting electricity (0–100)	74.16	Extent of corporate transparency index (0-10,	, ,	Enforcing contracts (rank)	123
	Procedures (number)	5	Paying taxes (rank)	107	Score for enforcing contracts (0–100)	52.51
	Time (days)	47	Score for paying taxes (0–100)	68.92	Time (days)	540
	Cost (% of income per capita) Reliability of supply and transparency of tariffs index (0–8)	1,614.8 5	Payments (number per year) Time (hours per year)	28 168	Cost (% of claim value) Quality of judicial processes index (0–18)	27.0 4.0
	reliability of supply and transparency of tallits index (0–6)	J	Total tax and contribution rate (% of profit)	15.3	Quality of Judicial processes fildex (0–16)	4.0
V	Registering property (rank)	84	Postfiling index (0–100)	35.72	Resolving insolvency (rank)	168
	Score for registering property (0–100)	65.04			Score for resolving insolvency (0–100)	0.00
	Procedures (number)	7 35			Time (years) Cost (% of estate)	no practice
	Time (days) Cost (% of property value)	3.0			Recovery rate (cents on the dollar)	no practice 0.0
	Quality of land administration index (0–30)	14.0			Strength of insolvency framework index (0–16)	0.0
	YEMEN, REP.		Middle East & North Africa		GNI per capita (US\$)	791
	Ease of doing business rank (1–190)	187	Ease of doing business score (0–100)	32.41	Population	28,250,420
	Starting a business (rank)	175	Getting credit (rank)	186	Trading across borders (rank)	189
	Score for starting a business (0–100)	67.01	Score for getting credit (0–100)	0.00	Score for trading across borders (0–100)	0.00
	Procedures (number)	6.5	Strength of legal rights index (0–12)	0	Time to export	
	Time (days) Cost (% of income per capita)	40.5 118.8	Depth of credit information index (0–8) Credit bureau coverage (% of adults)	0 0.0	Documentary compliance (hours) Border compliance (hours)	no practice no practice
	Minimum capital (% of income per capita)	0.0	Credit registry coverage (% of adults)	1.3	Cost to export	no pidetice
					Documentary compliance (US\$)	no practice
	Dealing with construction permits (rank)	186	Protecting minority investors (rank)	132	Border compliance (US\$)	no practice
	Score for dealing with construction permits (0–100) Procedures (number)	0.00 no practice	Score for protecting minority investors (0–100 Extent of disclosure index (0–10)	43.33	Time to import Documentary compliance (hours)	no practice
	Time (days)	no practice	Extent of director liability index (0–10)	4	Border compliance (hours)	no practice
	Cost (% of warehouse value)	no practice	Ease of shareholder suits index (0-10)	3	Cost to import	·
	Building quality control index (0–15)	no practice	Extent of shareholder rights index (0–10)	5	Documentary compliance (US\$)	no practice
	Getting electricity (rank)	187	Extent of ownership and control index (0–10) Extent of corporate transparency index (0–10)		Border compliance (US\$)	no practice
	Score for getting electricity (0–100)	0.00	and or corporate durisparency mack (0 10)		Enforcing contracts (rank)	139
	Procedures (number)	no practice	Paying taxes (rank)	83	Score for enforcing contracts (0–100)	48.52
	Time (days)	no practice	Score for paying taxes (0–100)	74.13	Time (days)	645
	Cost (% of income per capita) Reliability of supply and transparency of tariffs index (0–8)	no practice	Payments (number per year) Time (hours per year)	44 248	Cost (% of claim value) Quality of judicial processes index (0–18)	30.0 4.0
	remaining of supply and dansparency of tailits index (0-6)	no practice	Total tax and contribution rate (% of profit)	26.6	Quality of Judicial processes flues (0-10)	4. ∪
	Registering property (rank)	81	Postfiling index (0–100)	96.34	Resolving insolvency (rank)	157
	Score for registering property (0–100)	65.18			Score for resolving insolvency (0–100)	25.89
	Procedures (number) Time (days)	6 19			Time (years) Cost (% of estate)	3.0 15.0
	Cost (% of property value)	1.8			Recovery rate (cents on the dollar)	19.1
	Quality of land administration index (0–30)	7.0			Strength of insolvency framework index (0–16)	5.0

✓ Reform making it easier to do business

✗ Change making it more difficult to do business

ZAMBIA		Sub-Saharan Africa		GNI per capita (US\$)	1,300
Ease of doing business rank (1–190)	87	Ease of doing business score (0–100)	65.08	Population	17,094,130
` '		` ` `		·	
Starting a business (rank)	102	Getting credit (rank)	3	Trading across borders (rank)	153
Score for starting a business (0–100)	85.07	Score for getting credit (0–100)	95.00	Score for trading across borders (0–100)	56.88
Procedures (number)	7	Strength of legal rights index (0–12)	11	Time to export	
Time (days)	8.5	Depth of credit information index (0–8)	8	Documentary compliance (hours)	96
Cost (% of income per capita)	32.8	Credit bureau coverage (% of adults)	10.9	Border compliance (hours)	120
Minimum capital (% of income per capita)	0.0	Credit registry coverage (% of adults)	0.0	Cost to export	200
Design with a section of the feet of	70	Post of a still a soul of a still of a state	110	Documentary compliance (US\$)	200
Dealing with construction permits (rank)	70 71.65	Protecting minority investors (rank) Score for protecting minority investors (0–100)	110 50.00	Border compliance (US\$) Time to import	370
Score for dealing with construction permits (0–100) Procedures (number)	10	Extent of disclosure index (0–10)	50.00	Documentary compliance (hours)	72
Time (days)	189	Extent of disclosure index (0–10) Extent of director liability index (0–10)	6	Border compliance (hours)	120
Cost (% of warehouse value)	2.6	Ease of shareholder suits index (0–10)	7	Cost to import	120
Building quality control index (0–15)	10.0	Extent of shareholder rights index (0–10)	5	Documentary compliance (US\$)	175
building quality control index (0-15)	10.0	Extent of shareholder rights findex (0–10) Extent of ownership and control index (0–10)	4	Border compliance (US\$)	380
Getting electricity (rank)	128	Extent of ownership and control index (0–10) Extent of corporate transparency index (0–10)	4	Border compliance (03\$)	300
Score for getting electricity (0–100)	61.22	Extent of corporate transparency index (0-10)		✓ Enforcing contracts (rank)	130
Procedures (number)	5	Paying taxes (rank)	17	Score for enforcing contracts (0–100)	50.82
Time (days)	117	Score for paying taxes (0–100)	88.71	Time (days)	611
Cost (% of income per capita)	2,329.1	Payments (number per year)	11	Cost (% of claim value)	38.7
Reliability of supply and transparency of tariffs index (0–8)	2,329.1	Time (hours per year)	164	Quality of judicial processes index (0–18)	6.5
reliability of supply and transparency of tarilis index (0=0)	4	Total tax and contribution rate (% of profit)	15.6	Quality of Judicial processes fluex (0-16)	0.5
Registering property (rank)	150	Postfiling index (0–100)	85.94	Resolving insolvency (rank)	99
Score for registering property (0–100)	49.06	rostning index (o 100)	05.54	Score for resolving insolvency (0–100)	42.42
Procedures (number)	49.06				
	45			Time (years) Cost (% of estate)	1.0 9.0
Time (days)				Recovery rate (cents on the dollar)	
Cost (% of property value) Quality of land administration index (0–30)	9.7 7.0			Strength of insolvency framework index (0–16)	49.8 5.0
	7.0			Strength of hisolvency framework index (0–16)	
ZIMBABWE		Curlo Calanana Africa			
		Sub-Saharan Africa		GNI per capita (US\$)	910
Ease of doing business rank (1–190)	155	Ease of doing business score (0–100)	50.44	Population	910 16,529,904
` ` `	155	Ease of doing business score (0–100)	50.44	Population	
✓ Starting a business (rank)	176	Ease of doing business score (0−100) ✓ Getting credit (rank)		Population Trading across borders (rank)	16,529,904
` ` `		Ease of doing business score (0−100) ✓ Getting credit (rank) Score for getting credit (0−100)	85	Population	16,529,904 157
✓ Starting a business (rank) Score for starting a business (0–100)	176 66.48	Ease of doing business score (0−100) ✓ Getting credit (rank) Score for getting credit (0−100) Strength of legal rights index (0−12)	85 55.00	Population Trading across borders (rank) Score for trading across borders (0–100) Time to export	16,529,904 157
✓ Starting a business (rank) Score for starting a business (0–100) Procedures (number)	176 66.48 9	Ease of doing business score (0−100) ✓ Getting credit (rank) Score for getting credit (0−100)	85 55.00 5	Population Trading across borders (rank) Score for trading across borders (0–100)	16,529,904 157 54.34
✓ Starting a business (rank) Score for starting a business (0–100) Procedures (number) Time (days)	176 66.48 9 32	Ease of doing business score (0–100) Getting credit (rank) Score for getting credit (0–100) Strength of legal rights index (0–12) Depth of credit information index (0–8)	85 55.00 5 6	Population Trading across borders (rank) Score for trading across borders (0–100) Time to export Documentary compliance (hours)	16,529,904 157 54.34 99
✓ Starting a business (rank) Score for starting a business (0–100) Procedures (number) Time (days) Cost (% of income per capita)	176 66.48 9 32 110.7	Ease of doing business score (0−100) ✓ Getting credit (rank) Score for getting credit (0−100) Strength of legal rights index (0−12) Depth of credit information index (0−8) Credit bureau coverage (% of adults)	85 55.00 5 6 33.6	Population Trading across borders (rank) Score for trading across borders (0–100) Time to export Documentary compliance (hours) Border compliance (hours)	16,529,904 157 54.34 99
✓ Starting a business (rank) Score for starting a business (0–100) Procedures (number) Time (days) Cost (% of income per capita)	176 66.48 9 32 110.7	Ease of doing business score (0−100) ✓ Getting credit (rank) Score for getting credit (0−100) Strength of legal rights index (0−12) Depth of credit information index (0−8) Credit bureau coverage (% of adults)	85 55.00 5 6 33.6	Population Trading across borders (rank) Score for trading across borders (0–100) Time to export Documentary compliance (hours) Border compliance (hours) Cost to export	16,529,904 157 54.34 99 88
Starting a business (rank) Score for starting a business (0–100) Procedures (number) Time (days) Cost (% of income per capita) Minimum capital (% of income per capita)	176 66.48 9 32 110.7 0.0	Ease of doing business score (0−100) ✓ Getting credit (rank) Score for getting credit (0−100) Strength of legal rights index (0−12) Depth of credit information index (0−8) Credit bureau coverage (% of adults) Credit registry coverage (% of adults) Protecting minority investors (rank) Score for protecting minority investors (0−100)	85 55.00 5 6 33.6 7.1	Population Trading across borders (rank) Score for trading across borders (0–100) Time to export Documentary compliance (hours) Border compliance (hours) Cost to export Documentary compliance (USS)	16,529,904 157 54.34 99 88 170
✓ Starting a business (rank) Score for starting a business (0–100) Procedures (number) Time (days) Cost (% of income per capita) Minimum capital (% of income per capita) ✓ Dealing with construction permits (rank) Score for dealing with construction permits (0–100) Procedures (number)	176 66.48 9 32 110.7 0.0 176 48.55 10	Ease of doing business score (0–100) ✓ Getting credit (rank) Score for getting credit (0–100) Strength of legal rights index (0–12) Depth of credit information index (0–8) Credit bureau coverage (% of adults) Credit registry coverage (% of adults) Protecting minority investors (rank) Score for protecting minority investors (0–100) Extent of disclosure index (0–10)	85 55.00 5 6 33.6 7.1 95 53.33 8	Population Trading across borders (rank) Score for trading across borders (0–100) Time to export Documentary compliance (hours) Border compliance (hours) Cost to export Documentary compliance (US\$) Border compliance (US\$) Time to import Documentary compliance (hours)	16,529,904 157 54.34 99 88 170 285
✓ Starting a business (rank) Score for starting a business (0–100) Procedures (number) Time (days) Cost (% of income per capita) Minimum capital (% of income per capita) ✓ Dealing with construction permits (rank) Score for dealing with construction permits (0–100) Procedures (number) Time (days)	176 66.48 9 32 110.7 0.0 176 48.55 10 208	Ease of doing business score (0−100) ✓ Getting credit (rank) Score for getting credit (0−100) Strength of legal rights index (0−12) Depth of credit information index (0−8) Credit bureau coverage (% of adults) Credit registry coverage (% of adults) Protecting minority investors (rank) Score for protecting minority investors (0−100) Extent of disclosure index (0−10) Extent of director liability index (0−10)	85 55.00 5 6 33.6 7.1 95 53.33 8	Population Trading across borders (rank) Score for trading across borders (0–100) Time to export Documentary compliance (hours) Border compliance (hours) Cost to export Documentary compliance (US\$) Border compliance (US\$) Time to import Documentary compliance (hours) Border compliance (hours)	16,529,904 157 54.34 99 88 170 285
Starting a business (rank) Score for starting a business (0–100) Procedures (number) Time (days) Cost (% of income per capita) Minimum capital (% of income per capita) Dealing with construction permits (rank) Score for dealing with construction permits (0–100) Procedures (number) Time (days) Cost (% of warehouse value)	176 66.48 9 32 110.7 0.0 176 48.55 10 208 22.7	Ease of doing business score (0−100) ✓ Getting credit (rank) Score for getting credit (0−100) Strength of legal rights index (0−12) Depth of credit information index (0−8) Credit bureau coverage (% of adults) Credit registry coverage (% of adults) Protecting minority investors (rank) Score for protecting minority investors (0−100) Extent of disclosure index (0−10) Extent of director liability index (0−10) Ease of shareholder suits index (0−10)	85 55.00 5 6 33.6 7.1 95 53.33 8 2	Population Trading across borders (rank) Score for trading across borders (0–100) Time to export Documentary compliance (hours) Border compliance (hours) Cost to export Documentary compliance (US\$) Border compliance (US\$) Time to import Documentary compliance (hours) Border compliance (hours) Cost to import	16,529,904 157 54.34 99 88 170 285 81 228
✓ Starting a business (rank) Score for starting a business (0–100) Procedures (number) Time (days) Cost (% of income per capita) Minimum capital (% of income per capita) ✓ Dealing with construction permits (rank) Score for dealing with construction permits (0–100) Procedures (number) Time (days)	176 66.48 9 32 110.7 0.0 176 48.55 10 208	Ease of doing business score (0−100) ✓ Getting credit (rank) Score for getting credit (0−100) Strength of legal rights index (0−12) Depth of credit information index (0−8) Credit bureau coverage (% of adults) Credit registry coverage (% of adults) Protecting minority investors (rank) Score for protecting minority investors (0−100) Extent of director liability index (0−10) Ease of shareholder suits index (0−10) Extent of shareholder sights index (0−10) Extent of shareholder rights index (0−10)	85 55.00 5 6 33.6 7.1 95 53.33 8 2 5 7	Population Trading across borders (rank) Score for trading across borders (0–100) Time to export Documentary compliance (hours) Border compliance (hours) Cost to export Documentary compliance (US\$) Border compliance (US\$) Time to import Documentary compliance (hours) Border compliance (hours) Cost to import Documentary compliance (hours) Cost to import Documentary compliance (US\$)	16,529,904 157 54.34 99 88 170 285 81 228
✓ Starting a business (rank) Score for starting a business (0–100) Procedures (number) Time (days) Cost (% of income per capita) Minimum capital (% of income per capita) ✓ Dealing with construction permits (rank) Score for dealing with construction permits (0–100) Procedures (number) Time (days) Cost (% of warehouse value) Building quality control index (0–15)	176 66.48 9 32 110.7 0.0 176 48.55 10 208 22.7 10.0	Fase of doing business score (0−100) ✓ Getting credit (rank) Score for getting credit (0−100) Strength of legal rights index (0−12) Depth of credit information index (0−8) Credit bureau coverage (% of adults) Credit registry coverage (% of adults) Protecting minority investors (rank) Score for protecting minority investors (0−100) Extent of disclosure index (0−10) Extent of director liability index (0−10) Extent of shareholder suits index (0−10) Extent of shareholder rights index (0−10) Extent of swareholder index (0−10) Extent of swareholder index (0−10) Extent of swareholder index (0−10)	85 55.00 5 6 33.6 7.1 95 53.33 8 2 5 7	Population Trading across borders (rank) Score for trading across borders (0–100) Time to export Documentary compliance (hours) Border compliance (hours) Cost to export Documentary compliance (US\$) Border compliance (US\$) Time to import Documentary compliance (hours) Border compliance (hours) Cost to import	16,529,904 157 54.34 99 88 170 285 81 228
Starting a business (rank) Score for starting a business (0–100) Procedures (number) Time (days) Cost (% of income per capita) Minimum capital (% of income per capita) Poealing with construction permits (rank) Score for dealing with construction permits (0–100) Procedures (number) Time (days) Cost (% of warehouse value) Building quality control index (0–15) Getting electricity (rank)	176 66.48 9 32 110.7 0.0 176 48.55 10 208 22.7 10.0	Ease of doing business score (0−100) ✓ Getting credit (rank) Score for getting credit (0−100) Strength of legal rights index (0−12) Depth of credit information index (0−8) Credit bureau coverage (% of adults) Credit registry coverage (% of adults) Protecting minority investors (rank) Score for protecting minority investors (0−100) Extent of director liability index (0−10) Ease of shareholder suits index (0−10) Extent of shareholder sights index (0−10) Extent of shareholder rights index (0−10)	85 55.00 5 6 33.6 7.1 95 53.33 8 2 5 7 5 5	Population Trading across borders (rank) Score for trading across borders (0–100) Time to export Documentary compliance (hours) Border compliance (hours) Cost to export Documentary compliance (US\$) Border compliance (US\$) Time to import Documentary compliance (hours) Border compliance (hours) Cost to import Documentary compliance (hours) Border compliance (hours) Cost to import Documentary compliance (US\$) Border compliance (US\$)	16,529,904 157 54.34 99 88 170 285 81 228 150 562
Starting a business (rank) Score for starting a business (0–100) Procedures (number) Time (days) Cost (% of income per capita) Minimum capital (% of income per capita) Dealing with construction permits (rank) Score for dealing with construction permits (0–100) Procedures (number) Time (days) Cost (% of warehouse value) Building quality control index (0–15) Getting electricity (rank) Score for getting electricity (0–100)	176 66.48 9 32 110.7 0.0 176 48.55 10 208 22.7 10.0	Ease of doing business score (0−100) ✓ Getting credit (rank) Score for getting credit (0−100) Strength of legal rights index (0−12) Depth of credit information index (0−8) Credit bureau coverage (% of adults) Credit registry coverage (% of adults) Protecting minority investors (rank) Score for protecting minority investors (0−100) Extent of disclosure index (0−10) Extent of director liability index (0−10) Extent of shareholder suits index (0−10) Extent of shareholder rights index (0−10) Extent of corporate transparency index (0−10)	85 55.00 5 6 33.6 7.1 95 53.33 8 2 5 7	Population Trading across borders (rank) Score for trading across borders (0–100) Time to export Documentary compliance (hours) Cost to export Documentary compliance (US\$) Border compliance (US\$) Time to import Documentary compliance (hours) Border compliance (hours) Cost to import Documentary compliance (hours) Border compliance (hours) Cost to import Documentary compliance (US\$) Border compliance (US\$) Finorcing contracts (rank)	16,529,904 157 54.34 99 88 170 285 81 228 150 562
✓ Starting a business (rank) Score for starting a business (0–100) Procedures (number) Time (days) Cost (% of income per capita) Minimum capital (% of income per capita) ✓ Dealing with construction permits (rank) Score for dealing with construction permits (0–100) Procedures (number) Time (days) Cost (% of warehouse value) Building quality control index (0–15) Getting electricity (rank) Score for getting electricity (0–100) Procedures (number)	176 66.48 9 32 110.7 0.0 176 48.55 10 208 22.7 10.0	Fase of doing business score (0−100) ✓ Getting credit (rank) Score for getting credit (0−100) Strength of legal rights index (0−12) Depth of credit information index (0−8) Credit bureau coverage (% of adults) Credit registry coverage (% of adults) Protecting minority investors (rank) Score for protecting minority investors (0−100) Extent of disclosure index (0−10) Extent of director liability index (0−10) Extent of shareholder suits index (0−10) Extent of ownership and control index (0−10) Extent of corporate transparency index (0−10) Paying taxes (rank)	85 55.00 5 6 33.6 7.1 95 53.33 8 2 5 7 5 5	Trading across borders (rank) Score for trading across borders (0–100) Time to export Documentary compliance (hours) Border compliance (hours) Cost to export Documentary compliance (US\$) Border compliance (US\$) Time to import Documentary compliance (hours) Border compliance (hours) Cost to import Documentary compliance (US\$) Border compliance (US\$) Enforcing contracts (rank) Score for enforcing contracts (0–100)	16,529,904 157 54.34 99 88 170 285 81 228 150 562 168 39.66
✓ Starting a business (rank) Score for starting a business (0-100) Procedures (number) Time (days) Cost (% of income per capita) Minimum capital (% of income per capita) ✓ Dealing with construction permits (rank) Score for dealing with construction permits (0-100) Procedures (number) Time (days) Cost (% of warehouse value) Building quality control index (0-15) Getting electricity (rank) Score for getting electricity (0-100) Procedures (number) Time (days)	176 66.48 9 32 110.7 0.0 176 48.55 10 208 22.7 10.0	Ease of doing business score (0−100) ✓ Getting credit (rank) Score for getting credit (0−100) Strength of legal rights index (0−12) Depth of redit information index (0−8) Credit bureau coverage (% of adults) Credit registry coverage (% of adults) Protecting minority investors (rank) Score for protecting minority investors (0−100) Extent of disclosure index (0−10) Extent of director liability index (0−10) Extent of shareholder rights index (0−10) Extent of cownership and control index (0−10) Extent of comporate transparency index (0−10) Extent of corporate transparency index (0−10) Paying taxes (rank) Score for paying taxes (0−100)	85 55.00 5 6 33.6 7.1 95 53.33 8 2 5 7 5 5 145 58.71	Population Trading across borders (rank) Score for trading across borders (0–100) Time to export Documentary compliance (hours) Border compliance (hours) Cost to export Documentary compliance (US\$) Border compliance (US\$) Time to import Documentary compliance (hours) Border compliance (hours) Cost to import Documentary compliance (hours) Border compliance (hours) Cost to import Documentary compliance (US\$) Border compliance (US\$) Sore for enforcing contracts (rank) Score for enforcing contracts (0–100) Time (days)	16,529,904 157 54.34 99 88 170 285 81 228 150 562 168 39.66 410
Starting a business (rank) Score for starting a business (0–100) Procedures (number) Time (days) Cost (% of income per capita) Minimum capital (% of income per capita) Dealing with construction permits (rank) Score for dealing with construction permits (0–100) Procedures (number) Time (days) Cost (% of warehouse value) Building quality control index (0–15) Getting electricity (rank) Score for getting electricity (0–100) Procedures (number) Time (days) Cost (% of income per capita)	176 66.48 9 32 110.7 0.0 176 48.55 10 208 22.7 10.0 166 44.81 6 106 2,631.5	Ease of doing business score (0−100) ✓ Getting credit (rank) Score for getting credit (0−100) Strength of legal rights index (0−12) Depth of credit information index (0−8) Credit bureau coverage (% of adults) Credit registry coverage (% of adults) Protecting minority investors (rank) Score for protecting minority investors (0−100) Extent of disclosure index (0−10) Extent of director liability index (0−10) Extent of shareholder sults index (0−10) Extent of shareholder rights index (0−10) Extent of comperate transparency index (0−10) Extent of corporate transparency index (0−10) Paying taxes (rank) Score for paying taxes (0−100) Payments (number per year)	85 55.00 5 6 33.6 7.1 95 53.33 8 2 5 7 5 5 5 5	Population Trading across borders (rank) Score for trading across borders (0−100) Time to export Documentary compliance (hours) Cost to export Documentary compliance (US\$) Border compliance (US\$) Time to import Documentary compliance (hours) Border compliance (hours) Border compliance (hours) Cost to import Documentary compliance (US\$) Border compliance (US\$) ✓ Enforcing contracts (rank) Score for enforcing contracts (0−100) Time (days) Cost (% of claim value)	16,529,904 157 54.34 99 88 170 285 81 228 150 562 168 39.66 410 83.1
Starting a business (rank) Score for starting a business (0–100) Procedures (number) Time (days) Cost (% of income per capita) Minimum capital (% of income per capita) Perocedures (number) Time (days) Cost (% of with construction permits (rank) Score for dealing with construction permits (0–100) Procedures (number) Time (days) Cost (% of warehouse value) Building quality control index (0–15) Getting electricity (rank) Score for getting electricity (0–100) Procedures (number) Time (days)	176 66.48 9 32 110.7 0.0 176 48.55 10 208 22.7 10.0	Ease of doing business score (0–100) ✓ Getting credit (rank) Score for getting credit (0–100) Strength of legal rights index (0–12) Depth of credit information index (0–8) Credit bureau coverage (% of adults) Credit registry coverage (% of adults) Protecting minority investors (rank) Score for protecting minority investors (0–100) Extent of disclosure index (0–10) Extent of director liability index (0–10) Extent of shareholder suits index (0–10) Extent of ownership and control index (0–10) Extent of corporate transparency index (0–10) Paying taxes (rank) Score for paying taxes (0–100) Payments (number per year) Time (hours per year)	85 55.00 5 6 33.6 7.1 95 53.33 8 2 5 7 5 5 5 5 5 5 5 5 5 5 5 5 5	Population Trading across borders (rank) Score for trading across borders (0–100) Time to export Documentary compliance (hours) Border compliance (hours) Cost to export Documentary compliance (US\$) Border compliance (US\$) Time to import Documentary compliance (hours) Border compliance (hours) Cost to import Documentary compliance (hours) Border compliance (hours) Cost to import Documentary compliance (US\$) Border compliance (US\$) Sore for enforcing contracts (rank) Score for enforcing contracts (0–100) Time (days)	16,529,904 157 54.34 99 88 170 285 81 228 150 562 168 39.66 410
✓ Starting a business (rank) Score for starting a business (0−100) Procedures (number) Time (days) Cost (% of income per capita) Minimum capital (% of income per capita) ✓ Dealing with construction permits (rank) Score for dealing with construction permits (0−100) Procedures (number) Time (days) Cost (% of warehouse value) Building quality control index (0−15) Getting electricity (rank) Score for getting electricity (0−100) Procedures (number) Time (days) Cost (% of income per capita) Reliability of supply and transparency of tariffs index (0−8)	176 66.48 9 32 110.7 0.0 176 48.55 10 208 22.7 10.0 166 44.81 6 6 106 2,631.5	Ease of doing business score (0–100) ✓ Getting credit (rank) Score for getting credit (0–100) Strength of legal rights index (0–12) Depth of credit information index (0–8) Credit bureau coverage (% of adults) Credit registry coverage (% of adults) Protecting minority investors (rank) Score for protecting minority investors (0–100) Extent of disclosure index (0–10) Extent of director liability index (0–10) Extent of shareholder rights index (0–10) Extent of cownership and control index (0–10) Extent of covership and control index (0–10) Extent of corporate transparency index (0–10) Paying taxes (rank) Score for paying taxes (0–100) Payments (number per year) Time (hours per year) Total tax and contribution rate (% of profit)	85 55.00 5 6 33.6 7.1 95 53.33 8 2 5 7 5 5 5 145 58.71 51 242 31.6	Population Trading across borders (rank) Score for trading across borders (0–100) Time to export Documentary compliance (hours) Border compliance (hours) Cost to export Documentary compliance (US\$) Border compliance (US\$) Time to import Documentary compliance (hours) Border compliance (hours) Cost to import Documentary compliance (US\$) Border compliance (US\$) ** Enforcing contracts (rank) Score for enforcing contracts (0–100) Time (days) Cost (% of claim value) Quality of judicial processes index (0–18)	16,529,904 157 54.34 99 88 170 285 81 228 150 562 168 39.66 410 83.1 6.5
✓ Starting a business (rank) Score for starting a business (0–100) Procedures (number) Time (days) Cost (% of income per capita) Minimum capital (% of income per capita) ✓ Dealing with construction permits (rank) Score for dealing with construction permits (0–100) Procedures (number) Time (days) Cost (% of warehouse value) Building quality control index (0–15) Getting electricity (rank) Score for getting electricity (0–100) Procedures (number) Time (days) Cost (% of income per capita) Reliability of supply and transparency of tariffs index (0–8) Registering property (rank)	176 66.48 9 32 110.7 0.0 176 48.55 10 208 22.7 10.0 166 44.81 6 106 2,631.5 0	Ease of doing business score (0–100) ✓ Getting credit (rank) Score for getting credit (0–100) Strength of legal rights index (0–12) Depth of credit information index (0–8) Credit bureau coverage (% of adults) Credit registry coverage (% of adults) Protecting minority investors (rank) Score for protecting minority investors (0–100) Extent of disclosure index (0–10) Extent of director liability index (0–10) Extent of shareholder suits index (0–10) Extent of ownership and control index (0–10) Extent of corporate transparency index (0–10) Paying taxes (rank) Score for paying taxes (0–100) Payments (number per year) Time (hours per year)	85 55.00 5 6 33.6 7.1 95 53.33 8 2 5 7 5 5 5 5 5 5 5 5 5 5 5 5 5	Population Trading across borders (rank) Score for trading across borders (0−100) Time to export Documentary compliance (hours) Border compliance (hours) Cost to export Documentary compliance (US\$) Border compliance (US\$) Time to import Documentary compliance (hours) Border compliance (hours) Border compliance (hours) Cost to import Documentary compliance (US\$) Border compliance (US\$) Border compliance (US\$) ✓ Enforcing contracts (rank) Score for enforcing contracts (0−100) Time (days) Cost (% of claim value) Quality of judicial processes index (0−18) Resolving insolvency (rank)	16,529,904 157 54.34 99 88 170 285 81 228 150 562 168 39.66 410 83.1 6.5
✓ Starting a business (rank) Score for starting a business (0–100) Procedures (number) Time (days) Cost (% of income per capita) Minimum capital (% of income per capita) ✓ Dealing with construction permits (rank) Score for dealing with construction permits (0–100) Procedures (number) Time (days) Cost (% of warehouse value) Building quality control index (0–15) Getting electricity (rank) Score for getting electricity (0–100) Procedures (number) Time (days) Cost (% of income per capita) Reliability of supply and transparency of tariffs index (0–8) Registering property (rank) Score for registering property (0–100)	176 66.48 9 32 110.7 0.0 176 48.55 10 208 22.7 10.0 166 44.81 6 106 2,631.5 0	Ease of doing business score (0–100) ✓ Getting credit (rank) Score for getting credit (0–100) Strength of legal rights index (0–12) Depth of credit information index (0–8) Credit bureau coverage (% of adults) Credit registry coverage (% of adults) Protecting minority investors (rank) Score for protecting minority investors (0–100) Extent of disclosure index (0–10) Extent of director liability index (0–10) Extent of shareholder rights index (0–10) Extent of cownership and control index (0–10) Extent of covership and control index (0–10) Extent of corporate transparency index (0–10) Paying taxes (rank) Score for paying taxes (0–100) Payments (number per year) Time (hours per year) Total tax and contribution rate (% of profit)	85 55.00 5 6 33.6 7.1 95 53.33 8 2 5 7 5 5 5 145 58.71 51 242 31.6	Trading across borders (rank) Score for trading across borders (0–100) Time to export Documentary compliance (hours) Border compliance (hours) Cost to export Documentary compliance (US\$) Border compliance (US\$) Time to import Documentary compliance (hours) Border compliance (hours) Cost to import Documentary compliance (US\$) Border compliance (US\$) Border compliance (US\$) Sore for enforcing contracts (rank) Score for enforcing contracts (0–100) Time (days) Cost (% of claim value) Quality of judicial processes index (0–18) Resolving insolvency (rank) Score for resolving insolvency (0–100)	16,529,904 157 54.34 99 88 170 285 81 228 150 562 168 39.66 410 83.1 6.5
✓ Starting a business (rank) Score for starting a business (0−100) Procedures (number) Time (days) Cost (% of income per capita) Minimum capital (% of income per capita) ✓ Dealing with construction permits (rank) Score for dealing with construction permits (0−100) Procedures (number) Time (days) Cost (% of warehouse value) Building quality control index (0−15) Getting electricity (rank) Score for getting electricity (0−100) Procedures (number) Time (days) Cost (% of income per capita) Reliability of supply and transparency of tariffs index (0−8) Registering property (rank) Score for registering property (0−100) Procedures (number)	176 66.48 9 32 110.7 0.0 176 48.55 10 208 22.7 10.0 166 44.81 6 6 106 2,631.5 0	Ease of doing business score (0–100) ✓ Getting credit (rank) Score for getting credit (0–100) Strength of legal rights index (0–12) Depth of credit information index (0–8) Credit bureau coverage (% of adults) Credit registry coverage (% of adults) Protecting minority investors (rank) Score for protecting minority investors (0–100) Extent of disclosure index (0–10) Extent of director liability index (0–10) Extent of shareholder rights index (0–10) Extent of cownership and control index (0–10) Extent of covership and control index (0–10) Extent of corporate transparency index (0–10) Paying taxes (rank) Score for paying taxes (0–100) Payments (number per year) Time (hours per year) Total tax and contribution rate (% of profit)	85 55.00 5 6 33.6 7.1 95 53.33 8 2 5 7 5 5 5 145 58.71 51 242 31.6	Trading across borders (rank) Score for trading across borders (0–100) Time to export Documentary compliance (hours) Border compliance (hours) Cost to export Documentary compliance (US\$) Border compliance (US\$) Time to import Documentary compliance (hours) Cost to import Documentary compliance (hours) Border compliance (hours) Cost to import Documentary compliance (US\$) Border compliance (US\$) W Enforcing contracts (rank) Score for enforcing contracts (0–100) Time (days) Cost (% of daim value) Quality of judicial processes index (0–18) Resolving insolvency (rank) Score for resolving insolvency (0–100) Time (years)	16,529,904 157 54.34 99 88 170 285 81 228 150 562 168 39.66 410 83.1 6.5 159 25.34 3.3
✓ Starting a business (rank) Score for starting a business (0-100) Procedures (number) Time (days) Cost (% of income per capita) Minimum capital (% of income per capita) ✓ Dealing with construction permits (rank) Score for dealing with construction permits (0-100) Procedures (number) Time (days) Cost (% of warehouse value) Building quality control index (0-15) Getting electricity (rank) Score for getting electricity (0-100) Procedures (number) Time (days) Cost (% of income per capita) Reliability of supply and transparency of tariffs index (0-8) Registering property (rank) Score for registering property (0-100) Procedures (number) Time (days)	176 66.48 9 32 110.7 0.0 176 48.55 10 208 22.7 10.0 166 44.81 6 106 2,631.5 0 109 58.20 5 36	Ease of doing business score (0–100) ✓ Getting credit (rank) Score for getting credit (0–100) Strength of legal rights index (0–12) Depth of credit information index (0–8) Credit bureau coverage (% of adults) Credit registry coverage (% of adults) Protecting minority investors (rank) Score for protecting minority investors (0–100) Extent of disclosure index (0–10) Extent of director liability index (0–10) Extent of shareholder rights index (0–10) Extent of cownership and control index (0–10) Extent of covership and control index (0–10) Extent of corporate transparency index (0–10) Paying taxes (rank) Score for paying taxes (0–100) Payments (number per year) Time (hours per year) Total tax and contribution rate (% of profit)	85 55.00 5 6 33.6 7.1 95 53.33 8 2 5 7 5 5 5 145 58.71 51 242 31.6	Trading across borders (rank) Score for trading across borders (0−100) Time to export Documentary compliance (hours) Border compliance (hours) Cost to export Documentary compliance (US\$) Border compliance (US\$) Time to import Documentary compliance (hours) Border compliance (hours) Cost to import Documentary compliance (hours) Border compliance (hours) Cost to import Documentary compliance (US\$) Border compliance (US\$) Enforcing contracts (rank) Score for enforcing contracts (0−100) Time (days) Cost (% of claim value) Quality of judicial processes index (0−18) Resolving insolvency (rank) Score for resolving insolvency (0−100) Time (years) Cost (% of estate)	16,529,904 157 54.34 99 88 170 285 81 228 150 562 1688 39.66 410 83.1 6.5 159 25.34 3.3 22.0
✓ Starting a business (rank) Score for starting a business (0−100) Procedures (number) Time (days) Cost (% of income per capita) Minimum capital (% of income per capita) ✓ Dealing with construction permits (rank) Score for dealing with construction permits (0−100) Procedures (number) Time (days) Cost (% of warehouse value) Building quality control index (0−15) Getting electricity (rank) Score for getting electricity (0−100) Procedures (number) Time (days) Cost (% of income per capita) Reliability of supply and transparency of tariffs index (0−8) Registering property (rank) Score for registering property (0−100) Procedures (number)	176 66.48 9 32 110.7 0.0 176 48.55 10 208 22.7 10.0 166 44.81 6 6 106 2,631.5 0	Ease of doing business score (0–100) ✓ Getting credit (rank) Score for getting credit (0–100) Strength of legal rights index (0–12) Depth of credit information index (0–8) Credit bureau coverage (% of adults) Credit registry coverage (% of adults) Protecting minority investors (rank) Score for protecting minority investors (0–100) Extent of disclosure index (0–10) Extent of director liability index (0–10) Extent of shareholder rights index (0–10) Extent of cownership and control index (0–10) Extent of covership and control index (0–10) Extent of corporate transparency index (0–10) Paying taxes (rank) Score for paying taxes (0–100) Payments (number per year) Time (hours per year) Total tax and contribution rate (% of profit)	85 55.00 5 6 33.6 7.1 95 53.33 8 2 5 7 5 5 5 145 58.71 51 242 31.6	Trading across borders (rank) Score for trading across borders (0–100) Time to export Documentary compliance (hours) Border compliance (hours) Cost to export Documentary compliance (US\$) Border compliance (US\$) Time to import Documentary compliance (hours) Cost to import Documentary compliance (hours) Border compliance (hours) Cost to import Documentary compliance (US\$) Border compliance (US\$) W Enforcing contracts (rank) Score for enforcing contracts (0–100) Time (days) Cost (% of daim value) Quality of judicial processes index (0–18) Resolving insolvency (rank) Score for resolving insolvency (0–100) Time (years)	16,529,904 157 54.34 99 88 170 285 81 228 150 562 168 39.66 410 83.1 6.5 159 25.34 3.3

Note: Most indicator sets refer to a case scenario in the largest business city of an economy, though for 11 economies the data are a population-weighted average for the two largest business cities. For some indicators a result of "no practice" may be recorded for an economy; see the data notes for more details. In starting a business, procedures (number), time (days) and cost (% of income per capita) are calculated as the average of both men and women. For the postfiling index, a result of "not applicable" may be recorded for an economy.

DOING BUSINESS 2019



Acknowledgments

Data collection and analysis for *Doing Business 2019* were conducted by a team led by Santiago Croci Downes (Program Manager, *Doing Business*) under the general direction of Rita Ramalho (Senior Manager, Global Indicators Group, Development Economics). Overall guidance for the preparation of the report was provided by Shantayanan Devarajan (Senior Director, Development Economics and Acting Chief Economist of the World Bank Group).

The project was managed with the support of Adrian Gonzalez, Nan Jiang, Valentina Saltane and Hulya Ulku. Other team members included Nadine Abi Chakra, Ahmad Famm AlKhuzam, Jean Arlet, Lucia Arnal Rodriguez, Yuriy Valentinovich Avramov, Elodie Mathilde Raymonde Bataille, Erica Bosio, Liliya F Bulgakova, Édgar Chávez, Maria-Magdalena Chiquier, Cyriane Marie Coste, Najah Nina Dannaoui, Marie Lily Delion, Ina Dodica, Varun Eknath, Viktoriya Ereshchenko, Cecile Ferro, Dorina Peteva Georgieva, Pelayo Gonzalez-Escalada Mena, Fatima Al Zahra Abdulrahim Hewaidi, Maksym lavorskyi, Herve Kaddoura, Klaus Adolfo Koch-Saldarriaga, Khrystyna L. Kushnir, Olga Kuzmina, Iryna Lagodna, Nicole Anouk Leger, Joseph Antoine Lemoine, Tiziana Londero, Silvia Carolina Lopez Rocha, Raman Maroz, Tamar Matiashvili, Nikiforos Meletiadis, Margherita Mellone, Nuno Filipe Mendes Dos Santos, Frederic Meunier, Joanna Nasr, Marie-Jeanne

Ndiaye, Albert Nogues i Comas, Nadia Novik, Enrique Orellana Tamez, Rabah Ounissi, Esperanza Pastor Nuñez De Castro, Madwa-Nika Phanord-Cadet, Marion Pinto, Oleksandra Popova, Maria Antonia Quesada Gámez, Parvina Rakhimova, Andrea Nathalie Reyes Benjumea, Julie Anne Ryan, Jayashree Srinivasan, Mihaela Stangu, Erick Tjong, Judit Trasancos Rodriguez, Farrukh Umarov, Yulia Borisovna Valerio, Maria Adelaida Vélez Posada, Rongpeng (Tiffany) Yang, Marilyne Florence Mafoboue Youbi, Inés Zabalbeitia Múgica, Yasmin Zand and Mugiao (Chloe) Zhang. Vadim Abanin, Abigail Adu-Daako, Bassey Bassey Akpan, Alec Michael Albright, Hisham Mohammed J Alhawal, Meer Ako Ali, Ogma Dessirama Bale, Millan Redwan Bederu, Kimberly Krystal Blake, Irina Bondarenko, Damien Matthias Valentin Boucher, Santi Calvo Cano, Haoua Cisse Coulibaly, Dominique Fritz Deshommes, Minori Ito, Eva Solange Labbe, Eric Matthew Larger, Xueyang Li, Songezo Mabece, Vlagyiszlav Makszimov, Angela Marotti de Sciarra, Carolina Nugnes, Adjoua Marie-Pascale Nzi, Alexia Pimbli, Frida Irina Stukanow Dominguez, Bertrand Olivier Teirlinck, Sofia Terragni, Carol Marina Tojeiro, Anthony Paul Winszman, Cai Xu, Deepika Omprakash Yadav and Li Yuan assisted in the months before publication.

The online service of the *Doing Business* database is managed by Rajesh



Ammassamveettil, Varun Doiphode, Ana Cristina Santos Felix, Fengsheng Huang, Arun Chakravarthi Nageswaran, Smita Ramchandra Patil, Kamalesh Sengaonkar, Shrikant Bhaskar Shinde and Vinod Thottikkatu. The *Doing Business 2019* outreach strategy is managed by Indira Chand, with support from World Bank Group communications colleagues at headquarters and around the world.

The team is grateful for the valuable comments provided by colleagues, both within and outside the World Bank Group, and for the guidance provided by World Bank Group Executive Directors. The team would especially like to acknowledge the comments and guidance of Miah Rahmat Ali, Jean Francois Arvis, Shihab Ansari Azhar, Karim Ouled Belayachi, Maurizio Bussolo, Fernando Dancausa, Laura Sagnori Diniz, Simeon Djankov, Makhtar Diop, David Evans, Kenechukwu Maria Ezemenari, Jorge Familiar Calderon, Enrique Fanta Ivanovic, Ana Margarida Fernandes, Manuela V. Ferro, Melissa Fossberg, William John Gain, Caren Grown, Iva I. Hamel, Lucia C. Hanmer, Georgia Harley, Caroline

Heider, Zahid Hussain, Yoichiro Ishihara, Gerard Kambou, Jennifer L. Keller, Claire A. Kfouri, Aphichoke Kotikula, Charles Kunaka, Andres Federico Martinez, Catherine Kadennyeka Masinde, Hideki Matsunaga, Saiyed Shabih Ali Mohib, Mahmoud Mohieldin, Peter J. Mousley, Tatiana Nenova, Akihiko Nishio, Antonio Nucifora, Tigran Parvanyan, William Welsh Paterson, Gael J. R. F. Raballand, Seila Redzepi, Federica Saliola, Hartwig Schafer, Sylvia Solf, Amy L. Stilwell, Andrew H.W. Stone, David M. Theis, Hans Timmer, Julien Vilguin, Alessio Zanelli, Christina Katharina Wiederer and Albert G. Zeufack.

The paying taxes project was conducted in collaboration with PwC, led by Stef van Weeghel.

Bronwen Brown edited the manuscript. Corporate Visions, Inc. designed the report and the graphs.

Doing Business would not be possible without the expertise and generous input of a network of more than 13,800 local partners, including legal experts,

business consultants, accountants, freight forwarders, government officials and other professionals routinely administering or advising on the relevant legal and regulatory requirements in the 190 economies covered. Contact details for local partners are available on the *Doing Business* website at http://www.doingbusiness.org.

The names of the local partners wishing to be acknowledged individually are listed below. The global and regional contributors listed are firms that have completed multiple questionnaires in their various offices around the world.

GLOBAL CONTRIBUTORS

ADVOCATES FOR INTERNATIONAL DEVELOPMENT

BAKER MCKENZIE

BDO

DELOITTE

DENTONS

DLA PIPER

EVERSHEDS SUTHERLAND

EY

GRANT THORNTON

GRATA INTERNATIONAL

IUS LABORIS—ALLIANCE OF LABOR, EMPLOYMENT,

BENEFITS AND PENSIONS LAW FIRMS

JOHN W. FFOOKS & CO.

KPMG

LEX MUNDI, ASSOCIATION OF INDEPENDENT LAW FIRMS

PWC1

REED SMITH LLP

RUSSELL BEDFORD INTERNATIONAL

SHEARMAN & STERLING LLP

TALAL ABU-GHAZALEH LEGAL (TAG-LEGAL)

WHITE & CASE LLP

REGIONAL CONTRIBUTORS

A.P. MOLLER—MAERSK GROUP

AL TAMIMI & COMPANY

ARIAS LAW

ASHURST LLP

ASSOCIATION OF CONSUMER CREDIT INFORMATION SUPPLIERS (ACCIS)

INFORMATION SUPPLIERS (ACC

BOGA & ASSOCIATES

CENTIL LAW DFDI

FERRERE ABOGADOS

GARCÍA & BODÁN

GARRIGUES

GIDE LOYRETTE NOUEL

MAYER BROWN

MIRANDA & ASSOCIADOS

NORTON ROSE SCHOENHERR

SORAINEN

TRANSUNION INTERNATIONAL

AFGHANISTAN

DA AFGHANISTAN BRESHNA SHERKAT

INVEST-ONE CORPS INC.

Taqi Ud Din Ahmad A.F. FERGUSON & CO. CHARTERED ACCOUNTANTS, A MEMBER FIRM OF PWC NETWORK

Najibullah Ahmadi SKYWARDS CONSTRUCTION COMPANY

Zulfiqar Ali Khan AFGHANISTAN INTERNATIONAL BANK Shaheryar Aziz
A.F. FERGUSON & CO.
CHARTERED ACCOUNTANTS,
A MEMBER FIRM OF
PWC NETWORK

Ghufran Babakarkhail BRAND SUPER CONSTRUCTION COMPANY

Sara Balagh
KAKAR ADVOCATES

Mazhar Bangash
RIAA BARKER GILLETTE AFG

Nadia Bazidwal THE ASIA FOUNDATION

Sultan Maqsood Fazel

QADERDAN ELECTRICITY

COMPANY

Mohammad Erfan Habib

Abdul Hameed Sahak
DA AFGHANISTAN BANK

Khalid Hatam

RIAA BARKER GILLETTE AFG

Hussain Ali Hekmat IKMAL ENGINEERING CONSTRUCTION COMPANY

Sanzar Kakar AFGHANISTAN HOLDING GROUP Abdul Nafay Khaleeq MOBY GROUP AFGHANISTAN

M. Wisal Khan LEGAL ORACLES Thomas Kraemer

KAKAR ADVOCATES

Khalid Massoudi

MASNAD LAW FIRM

Abdul Qayoum Mohammadi SKYWARDS CONSTRUCTION COMPANY

Mohammad Jawad Moradi AFGHANISTAN INTERNATIONAL BANK

Abdul Nasir Mudaser AFGHANISTAN LAWYERS INTERNATIONAL

Atif Mufassir DELOITTE YOUSUF ADIL, CHARTERED ACCOUNTANTS

Babu Nambarath ABU-GHAZALEH INTELLECTUAL PROPERTY (AGIP)

Saqib Naseer
A.F. FERGUSON & CO.
CHARTERED ACCOUNTANTS,
A MEMBER FIRM OF
PWC NETWORK

Abdul Nasser Nazari RAINBOW CONSULTING SERVICES

Tariq Nazarwall
DEHSABZ CITY DEVELOPMENT
AUTHORITY, INDEPENDENT
BOARD OF KABUL NEW
CITY DEVELOPMENT

Zahidullah Omarzai RIAA BARKER GILLETTE AFG

Habibullah Pirzada ACCL INTERNATIONAL

Habiburahman Qaderdan QADERDAN ELECTRICITY COMPANY

laser Raiz

SAHIL RAEZ ENGINEERING SERVICES LTD.

Ahmad Rashid KABUL MUNICIPALITY

Abdul Wahid Rizwanzai RIAA BARKER GILLETTE AFG

Abdul Sami Saber
DA AFGHANISTAN BANK

Ali Saberi IKMAL ENGINEERING CONSTRUCTION COMPANY

Zahid Safi RIAA BARKER GILLETTE AFG Abdul Nasser Sahak
DA AFGHANISTAN BANK

Ferdous Samim
AFGHAN TAAK INC.

Mohammad Ismail Shahid LEX FERGHANA ADVOCATS & LEGAL CONSULTANTS

Aali Shan Ahmed ICON TRADING AND FORWARDING COMPANY

Khesraw Shinwari

KABUL MUNICIPALITY
Haris Syed Raza
GERRY'S DNATA PVT. LTD.

Mohammad Taimur Taimur DA AFGHANISTAN BANK

Mohammad Khalid Tayeb KANDA FRUIT

Najibullah Wardak MINISTRY OF FINANCE

Abdul Salam Zahed

AFGHANISTAN INVESTMENT
SUPPORT AGENCY

Rohullah Zarif ACCL INTERNATIONAL

ALBANIA

WOLF THEISS

Iris Ago GENERAL DIRECTORATE OF TAXATION

Artur Asllani TONUCCI & PARTNERS

Artan Babaramo GENERAL DIRECTORATE OF TAXATION

Ledia Beçi

Renis Bega HOXHA, MEMI & HOXHA

Boiken Bendo BENDO LAW, ADVOCATES & LEGAL CONSULTANTS

Armando Bode BOGA & ASSOCIATES

Genc Boga BOGA & ASSOCIATES

Artan Bozo
BOZO & ASSOCIATES

Njazuela Braholli GJIKA & ASSOCIATES

Megi Caushi

AVANNTIVE CONSULTING
SH.P.K.

Eriona Dobrovoda AECO CONSULTING

Eniana Dupi AECO CONSULTING

Besnik Duraj DRAKOPOULOS LAW FIRM

Ana Dylgjeri BANK OF ALBANIA Sokol Elmazaj BOGA & ASSOCIATES

Pranvera Fagu (Behushi) ALBANIAN NATIONAL BUSINESS CENTER Dorina Fezollari

AVANNTIVE CONSULTING
SH P K

Lisjana Fusha ALB BB AUDITING LTD.

Lorena Gega PRICEWATERHOUSECOOPERS AUDIT SH.P.K.

Enida Gerxholli REGISTRY OF SECURITY PLEDGES

Gjergji Gjika GJIKA & ASSOCIATES Aurela Gjokutaj AL-TAX CENTER Eduart Gjokutaj AL-TAX CENTER

Valbona Gjonçari

BOGA & ÁSSÓCIATES Klaid Goga DIAMANT LOGISTICS

Shirli Gorenca
KALO & ASSOCIATES
Elvis Gosnishti
ALB BB AUDITING LTD.

Mateo Gosnishti
ALB BB AUDITING LTD.

Esa Hala ABKONS

Ergys Hasani GJIKA & ASSOCIATES

Florian Hasko
TASHKO PUSTINA—ATTORNEYS

Eris Hoxha ABKONS

Shpati Hoxha HOXHA, MEMI & HOXHA Elira Hroni

KALO & ASSOCIATES
Belinda Ikonomi

Evis Jani GJIKA & ASSOCIATES

Brunilda Jegeni REGISTRY OF SECURITY PLEDGES

Ilir Johollari

HOXHA, MEMI & HOXHA
Bledar Kabashi
MINISTRY OF JUSTICE

Oltion Kaçani GJIKA & ASSOCIATES Miranda Kapllani

BENIMPEX & CO.

Aldi Kareco BOGA & ASSOCIATES

Olta Kaziaj AVANNTIVE CONSULTING SH P K

Qirjako Kocollari

Ilda Koja GENERAL DIRECTORATE OF TAXATION

Flamur Kuçi ADVICE Renata Leka BOGA & ASSOCIATES

^{1. &}quot;PwC" refers to the network of member firms of PricewaterhouseCoopers International Limited (PwCIL), or, as the context requires, individual member firms of the PwC network. Each member firm is a separate legal entity and does not act as agent of PwCIL or any other member firm. PwCIL does not provide any services to clients. PwCIL is not responsible or liable for the acts or omissions of any of its member firms nor can it control the exercise of their professional judgment or bind them in any way. No member firm is responsible or liable for the acts or omissions of any other member firm nor can it control the exercise of another member firm's professional judgment or bind another member firm or PwCIL in any way.

Sara Leka BOGA & ASSOCIATES

BENDO LAW, ADVOCATES & LEGAL CONSULTANTS

Petraq Lika OSHEE (OPERATORI I SHPERNDARJES SE ENERGJISE ELEKTRIKE)

Arbër Lloshi OPTIMA LEGAL AND FINANCIAL

Tetis Lubonja MINISTRY OF JUSTICE

Marlind Maksuti
PRICEWATERHOUSECOOPERS
AUDIT SH.P.K.

Andi Memi HOXHA, MEMI & HOXHA

Romeo Merruko KALO & ASSOCIATES

Aigest Milo
KALO & ASSOCIATES

Orgita Milo BOGA & ASSOCIATES

Krista Moco ABKONS

Eno Muja BOGA & ASSOCIATES

Ina Mullaj *ABKONS*

Kristo Myridinas PRICEWATERHOUSECOOPERS AUDIT SH.P.K.

Trojan Pavllovski BOGA & ASSOCIATES

Loreta Peci PRICEWATERHOUSECOOPERS AUDIT SH.P.K.

Romina Pere ALB BB AUDITING LTD.

Krisela Qirushi

Alban Shanaj TASHKO PUSTINA—ATTORNEYS

Ardjana Shehi AA+ PARTNERS LEGAL & CONSULTING

Elda Shuraja Jonida Skendaj BOGA & ASSOCIATES

Ketrin Topçiu BOZO & ASSOCIATES LAW FIRM

Rudina Toto CO-PLAN

Alketa Uruçi BOGA & ASSOCIATES

Irv Vaso KALO & ASSOCIATES

Gerhard Velaj BOGA & ASSOCIATES

Migena Vrioni

GENER2

Flavia Xhafo
KALO & ASSOCIATES

Donald Xhelili FIRST COURT OF TIRANA

Enida Zeneli BOZO & ASSOCIATES LAW FIRM

ALGERIA

Mohamed Nadir Aissani
PWC ALGERIA

Samit Ait-Amar CABINET AIT-AMAR

Salima Aloui LAW FIRM GOUSSANEM & ALOUI

Arab Aoudj CABINET D'AUDIT ET DE CONTRÔLE DES COMPTES

Djelloul Aouidette UNION NATIONALE DES TRANSITAIRES ET COMMISSIONNAIRES ALGÉRIENS (UNTCA)

Mohamed Atbi ETUDE NOTARIALE MOHAMED ATBI

Djamila Azzouz

CABINET D'AUDIT AZZOUZ—

CORRESPONDENT OF RUSSELL

BEDFORD INTERNATIONAL

Salim Azzouz

CABINET D'AUDIT AZZOUZ—

CORRESPONDENT OF RUSSELL

BEDFORD INTERNATIONAL

Smail Bazizi

COMMISSION DE REGULATION
DE L'ELECTRICITE ET DU GAZ

Yannil Belbachir
FARES GROUP LAW FIRM

Hind Belhachmi
LPA-CGR AVOCATS

Hassan Djamel Belloula CABINET BELLOULA

Tayeb Belloula CABINET BELLOULA

Abdelghani Benaired CABINET DU MAÎTRE ABDELGHANI BENAIRED

Abdelouahab Benali TRANSIT MOUHOUB KAMAL

Anis Benissad

LANOUAR PARTNERS

Aniss Benmeradi
CABINET MEGUELLATI

Hind Benmiloud
BENMILOUD AVOCATS

Meriem Benmouloud AGENCE NATIONALE DU CADASTRE

Djamila Berkane MINISTRY OF JUSTICE

Rachid Berredane CHAMBRE NATIONALE DES NOTAIRES

Abdelhakim Bettache L'ASSEMBLÉE POPULAIRE COMMUNALE D'ALGER CENTRE

Adnane Bouchaib
BOUCHAIB LAW FIRM

Murb Boudali MINISTÈRE DE L'ÉNERGIE

Hamid Boughenou BECOME SCP

Rachida Boughenou BECOME SCP

Nourdine Bouhatmi MAERSK LOGISTICS Djoulene Boukedroune

THOMPSON & KNIGHT LLP Abderrahmane Bourkaib FID ACCOUNTING SARL Youcef Bouzouad DIRECTION GÉNÉRALE DES DOUANES

Merouane Chabane SOCIÉTÉ DE DISTRIBUTION DE L'ELECTRICITÉ ET DU GAZ D'ALGER (SDA)

Mohand Larbi Ikram Chikhi MI I CHIKHI

Diamel Chorfi

Abdallah Deramchi
CABINET D'AUDIT AZZOUZ—
CORRESPONDENT OF RUSSELL
REDEORD INTERNATIONAL

Mohamed Riad Deramchi CABINET D'AUDIT AZZOUZ— CORRESPONDENT OF RUSSELL BEDFORD INTERNATIONAL

Said Dib BANQUE D'ALGÉRIE

Ahmed Djouadi LAW FIRM HADJ-HAMOU & DJOUADI—ASSOCIATE OFFICE OF DENTONS

Hamil Faidi STUDIO A

Aouam Fatiha

Omar Fouchane SARL GLOBTAINER LOGISTIQUE ALGERIE

Julien Gontier GIDE LOYRETTE NOUEL, MEMBER OF LEX MUNDI

Mohamed Lahbib Goubi BANQUE D'ALGÉRIE

Khaled Goussanem LAW FIRM GOUSSANEM & ALOUI

Mohamed El-Amine Haddad CABINET DE MAÎTRE AMINE HADDAD

Tidjani Hassan Haddam *CNAS*

Samir Hamouda CABINET D'AVOCATS SAMIR HAMOUDA

Mustapha Hamza HAMZA LAW OFFICE

Issaad M. Hand MINISTÈRE DES FINANCES—DIRECTION GÉNÉRALE DES IMPÔTS

Halim Karabadji SOCIÉTÉ DE DISTRIBUTION DE L'ELECTRICITÉ ET DU GAZ D'ALGER (SDA)

Moussaoui Karim CAISSE NATIONALE DE SÉCURITÉ SOCIALE DES NON SALARIÉS

Yamina Kebir LAW OFFICE OF YAMINA KEBIR

Abdelmalek Kherbachene LANOUAR PARTNERS

Samy Laghouati GIDE LOYRETTE NOUEL, MEMBER OF LEX MUNDI

Mohamed Seghir Lakhdari LAKHDARI CABINET D'AVOCATS

Mouenis Lakhdari LAKHDARI CABINET D'AVOCATS

Mohamed Lanouar LANOUAR PARTNERS

Harous Madjid PWC ALGERIA Sandra Mechta CENTRE NATIONAL DU REGISTRE DU COMMERCE

Sofiane Meguellati
CABINET MEGUELLATI

Tahar Melakhessou NOTAIRE MELAKHESSOU

Ayoub Melizi *AMA*

Aliane Meziane
CABINET
SELLOU—CHERNIKH—ALIANE

Mouraia M'hamed MINISTÈRE DE L'ÉNERGIE

Mohamed Mokrane MINISTÈRE DES FINANCES— DIRECTION GÉNÉRALE DU DOMAINE NATIONAL

Hassane Nait Ibrahim SARL GLOBTAINER LOGISTIQUE ALGERIE

Hamid Ould Hocine STUDIO A

Wissam Ramdani FARES GROUP LAW FIRM

Malika Redouani PWC ALGERIA

Rabhi Saddek ACCOUNTANT

Lazhar Sahbani PWC ALGERIA

Madiha Silini LPA-CGR AVOCATS

Sarah Soubrah-Chouiter THOMPSON & KNIGHT LLP

Abbas Turqui AVOCAT

Nourredine Yahi CABINET YAHI

Hassan Yassine THOMPSON & KNIGHT LLP

ANGOLA

TRANSMIX
Luís Andrade
PWC ANGOLA

Jeanine Batalha Ferreira PWC PORTUGAL

Guilherme Carreira

Luis Filipe Carvalho

ADCA LAW FIRM, MEMBER

OF DLA PIPER AFRICA GROUP

Jaime Carvalho Esteves PWC PORTUGAL Inês Barbosa Cunha

PWC PORTUGAL

Alwin Leon Das FAMS TRANSITÁRIOS LDA

AVM ADVOGADOS
Alexandre Fernandes

Patricia Dias

AFBS PARTNERS
Luís Fraústo Varona
ABREU ADVOGADOS

Alberto Galhardo Simões MIRANDA & ASSOCIADOS

Yuri Ganga CFA

Rita Lufinha Borges MIRANDA & ASSOCIADOS António Manuel da Silva INSTITUTO REGULADOR DOS SERVIÇOS DE ELECTRICIDADE E ÁGLIAS (IRSEA)

Rute Martins Santos

Arcelio Matias ARCÉLIO INÁCIO DE ALMEIDA MATIAS—ARDIA-PRESTAÇÃO DE SERVIÇOS E CONSULTORIA, LDA

Rui Mayer CUATRECASAS, GONÇALVES PEREIRA, RL (PORTUGAL)

Vanessa Mendes

Marcos Neto
BANCO NACIONAL DE ANGOLA

Catarina Neto Fernandes
ADCA ADVOGADOS ANGOLA

Janota Nzogi ENERGY AND WATER MINISTRY

Júlio Pascoal ENDE-EP

Alexandre Pegado ALEXANDRE PEGADO— ESCRITÓRIO DE ADVOGADOS

Joaquim Piedade UNICARGAS

André Miguel Pitéu RANSITEX ANGOLA

Laurinda Prazeres Cardoso LEAD ADVOGADOS

José Quarta INSTITUTO REGULADOR DOS SERVIÇOS DE ELECTRICIDADE E ÁGUAS (IRSEA)

Antonio Sanchez

Cláudia Santos Malaquias MIRANDA & ASSOCIADOS

Sandra Saraiva GABINETE LEGAL ANGOLA—ADVOGADOS

Bruno Serejo ELA—EXPERT LEGAL ASSISTANCE

Dinamukueno Lukie Sérgio OLICARGO ANGOLA SA

Tatiana Serrão FBL ADVOGADOS Gervásio Simão

GEPLI ANGOLA

Beatriz Calcida Soares
Catumbela

Daniela Tavares Nunes ABREU ADVOGADOS

Elsa Tchicanha GABINETE LEGAL ANGOLA—ADVOGADOS

Cristina Teixeira PWC ANGOLA Kiluange Tiny

CFA

Ricardo Veloso RICARDO VELOSO & ADVOGADOS ASSOCIADOS

António Vicente Marques AVM ADVOGADOS

ANTIGUA AND BARBUDA

ANTIGUA & BARBUDA INTELLECTUAL PROPERTY & COMMERCE OFFICE (ABIPCO)

INLAND REVENUE DEPARTMENT

MINISTRY OF LABOR

Vernon Bird SURVEY AND MAPPING DIVISION

Raju Boddu ANTIGUA & BARBUDA CUSTOMS & EXCISE DIVISION

Neil Coates GRANT THORNTON

Nkosi Cochrane DEVELOPMENT CONTROL AUTHORITY

Brian D'Ornellas OBM INTERNATIONAL, ANTIGUA LTD.

John Fuller
JOHN F. FULLER & CO.

E. Ann Henry HENRY & BURNETTE

Craig Jacas STAPLETON CHAMBERS

Wendy Jackson MEDICAL BENFITS SCHEME

Colin John Jenkins
CJC + ASSOCIATES INC.

Hugh C. Marshall MARSHALL & CO.

David Matthias ANTIGUA BARBUDA SOCIAL SECURITY BOARD

Jason Peters ANTIGUA PUBLIC UTILITIES AUTHORITY (APUA)

Septimus A. Rhudd RHUDD & ASSOCIATES

Stacy A. Richards-Roach RICHARDS & CO.

Sharon Simmons

Owren Smith
DEVELOPMENT CONTROL
AUTHORITY

Frederick Southwell
DEVELOPMENT CONTROL
AUTHORITY

ARGENTINA

Lucas Abal RIVERA & ASOCIADOS

Ignacio Acedo GONZALEZ & FERRARO MILA

Dolores Acosta MITRANI CABALLERO & RUIZ MORENO

Osvaldo Alonso GOBIERNO DE LA CIUDAD DE BUENOS AIRES

Tomás M. Araya M. & M. BOMCHIL

Nicolás Arida RATTAGAN, MACCHIAVELLO AROCENA & PEÑA ROBIROSA ABOGADOS

Natalia Artmann ALFARO ABOGADOS

Ariadna Artopoulos

María Fernanda Arturi CENTRAL BANK OF ARGENTINA

Alejo Baca Castex

Ricardo Balestra
M. & M. BOMCHIL

Gonzalo Carlos Ballester
J.P. O'FARRELL ABOGADOS

Néstor J. Belgrano M. & M. BOMCHIL

Martin Boldes
SECRETARÍA GENERAL DEL
GOBIERNO DE LA CIUDAD
DE BUENOS AIRES

Pilar Etcheverry Boneo MARVAL, O'FARRELL & MAIRAL, MEMBER OF LEX MUNDI

Ignacio Fernández Borzese LUNA REQUENA & FERNÁNDEZ BORZESE TAX LAW FIRM

Laura Huertas Buraglia MITRANI CABALLERO & RUIZ MORENO

Damián Burgio SALAVERRI | BURGIO | WETZLER MALBRÁN

Fabiola Busto Blanco GONZALEZ & FERRARO MILA

Adriana Paola Caballero WIENER SOTO CAPARRÓS

Delfina Calabro ESTUDIO BECCAR VARELA

Javier Canosa CANOSA ABOGADOS

Federico Carenzo LEONHARDT & DIETL

Gabriela Carissimo ALFARO ABOGADOS

Mariano E. Carricart BADENI, CANTILO, LAPLACETTE & CARRICART

Gustavo Casir GONZALEZ & FERRARO MILA

Luciano Cativa LUNA REQUENA & FERNÁNDEZ BORZESE TAX LAW FIRM

Hector Osvaldo Chomer JUZGADO DE PRIMERA INSTANCIA EN LO COMERCIAL

Agustín Comastri G. BREUER

Agueda Crespo UNION INTERNACIONAL DEL NOTARIADO

Roberto H. Crouzel ESTUDIO BECCAR VARELA

Gabriel de Albadalejo ECOVIS ARGENTINA RAMOGNINO, DE ALBALADEJO & ASOCIADOS SC

Oscar Alberto del Río CENTRAL BANK OF ARGENTINA

Noelia Aldana Di Stéfano J.P. O'FARRELL ABOGADOS

Dana Eizner SEVERGNINI, ROBIOLA, GRINBERG & TOMBEUR

Pablo Ferraro Mila GONZALEZ & FERRARO MILA

Diego M. Fissore G. BREUER

María Victoria Funes M. & M. BOMCHIL

Eduardo Galleazzi

ARCHITECT

Martín Gastaldi ESTUDIO BECCAR VARELA

Javier M. Gattó Bicain CANDIOTI GATTO BICAIN & OCANTOS

Giselle Rita Geuna ALFARO ABOGADOS Juan José Glusman PWC ARGENTINA

Gonzalo María Gros J.P. O'FARRELL ABOGADOS

Eduardo Guglielmini MINISTRY OF ENERGY AND MINING

Federico Guillermo Absi G. BREUER

Maria del Pilar Gutierrez LEONHARDT, DIETL, GRAF & VON DER FECHT

Paula Hertel DIRECCIÓN GENERAL DE REGISTRO DE OBRAS Y CATASTRO (CITY OF BUENOS AIRES)

Gabriela Hidalgo

Fabián Hilal CASELLA & HILAL ABOGADOS

Daniel Intile RUSSELL BEDFORD ARGENTINA—MEMBER OF RUSSELL BEDFORD INTERNATIONAL

Edgardo Isola M. & M. BOMCHIL

Nicolás Jaca Otaño RATTAGAN, MACCHIAVELLO AROCENA & PEÑA ROBIROSA ABOGADOS

Luciano José Nístico J.P. O'FARRELL ABOGADOS

Andrea Junquera CANDIOTI GATTO BICAIN & OCANTOS

Federico Leonhardt LEONHARDT, DIETL, GRAF & VON DER FECHT

Eduardo Lerner ENTE NACIONAL REGULADOR DE LA ELECTRICIDAD (ENRE)

Pilar Lodewyckx Hardy ESTUDIO BECCAR VARELA

Marcelo López INSPECCIÓN GENERAL DE JUSTICIA

Veronica Lopreite AGENCIA GUBERNAMENTAL DE CONTROL

Juan Manuel Magadan PWC ARGENTINA

Maria Jimena Martinez Costa MITRANI CABALLERO & RUIZ MORENO

Julián Melis CANDIOTI GATTO BICAIN & OCANTOS

Julián Michel RATTAGAN, MACCHIAVELLO AROCENA & PEÑA ROBIROSA ABOGADOS

María Fernanda Mierez ESTUDIO BECCAR VARELA

Diego Minerva MITRANI CABALLERO & RUIZ MORENO

Walter Minetti DAMCO

Jorge Miranda CLIPPERS SA

Pedro Nicholson ESTUDIO BECCAR VARELA Alfredo Miguel O'Farrell MARVAL, O'FARRELL & MAIRAL, MEMBER OF LEX MUNDI

Gabriela E. Orsini SENTIDO COMÚN

Laura Piedrahita Abella RIVERA & ASOCIADOS

Alejandro Poletto ESTUDIO BECCAR VARELA

Enrique Pugliano ORGANIZACIÓN VERAZ SA COMERCIAL DE MANDATOS E INFORMES IN AFFILIATION WITH FOLIIFAX INC.

María Clara Pujol WIENER SOTO CAPARRÓS

Julio R. Martinez MITRANI CABALLERO & RUIZ MORENO

Rafael Ramognino ECOVIS ARGENTINA RAMOGNINO, DE ALBALADEJO & ASOCIADOS SC

Natalia Rauchberger MITRANI CABALLERO & RUIZ MORENO

Federico José Reibestein REIBESTEIN & ASOCIADOS

Juan Manuel Reyes Santa Cruz PLANOSNET. COM CONSULTORIA MUNICIPAL

Julio Cesar Rivera RIVERA & ASOCIADOS

Matías Rivera SALAVERRI | BURGIO | WETZLER MALBRÁN

Gustavo Robino WIENER SOTO CAPARRÓS

Sebastián Rodrigo *ALFARO ABOGADOS*Ignacio Rodriguez

PWC ARGENTINA
Julián Andrés Rodríguez
J.P. O'FARRELL ABOGADOS

Teodoro Rodríguez Cáceres

Juan Ignacio Ruiz ALFARO ABOGADOS

Diego Salaverri SALAVERRI | BURGIO | WETZLER MALBRÁN

Luz María Salomón J.P. O'FARRELL ABOGADOS

Juan Martin Salvadores de Arzuaga DE DIOS & GOYENA ABOGADOS CONSULTORES

Gonzalo J. Sanchez SANCHEZ, LUPI & ASOCIADOS

Pablo F. Sanchez Costa MARVAL, O'FARRELL & MAIRAL, MEMBER OF LEX MUNDI

Ignacio Sanchez Vaqueiro GONZALEZ & FERRARO MILA

Ramiro Santurio LEONHARDT, DIETL, GRAF & VON DER FECHT

Patricia Sassaroli PAJARITO TRADING SRL

Enrique Schinelli LEONHARDT, DIETL, GRAF & VON DER FECHT

Carolina Serra ESTUDIO BECCAR VARELA Maria Shakespear ESTUDIO BECCAR VARELA

Federico Sosa ESTUDIO BECCAR VARELA

Maria Florencia Sota Vazquez ALFARO ABOGADOS

Pablo Staszewski STASZEWSKI & ASSOCIATES

Ricardo Tavieres PWC ARGENTINA

María Paula Terrel Adolfo Tombolini RUSSELL BEDFORD ARGENTINA—MEMBER OF RUSSELL BEDFORD INTERNATIONAL

Valentina Toquier M. & M. BOMCHIL

María Paola Trigiani ALFARO ABOGADOS

María Victoria Tuculet
M. & M. BOMCHIL

Emilio Beccar Varela ESTUDIO BECCAR VARELA

Abraham Viera PLANOSNET.COM CONSULTORIA MUNICIPAL

Germán Wetzler Malbrán SALAVERRI | BURGIO | WETZLER MALBRÁN

Roberto Wiman GREEN INGENIERÍA

Joaquín Emilio Zappa J.P. O'FARRELL ABOGADOS

ARMENIA

ELECTRIC NETWORKS

MINISTRY OF ECONOMY

Mher Aghabekyan YEREVAN MUNICIPALITY

Sergey Aghinyan

Mike Ahern PWC KAZAKHSTAN

Anait Akhumyan MINISTRY OF URBAN DEVELOPMENT

Makar Arakelyan SATI FREIGHT FORWARDING CJSC

Amalia Artemyan PARADIGMA ARMENIA CJSC

Zaruhi Arzuamnyan LEGELATA

Hayk Asatryan YEREVAN MUNICIPALITY

Sedrak Asatryan CONCERN-DIALOG LAW FIRM

Alen Assaturian URBAN UNIT LLC

PWC ARMENIA
David Babayan
HORIZON 95

Ella Atovan

Karapet Badalyan

ALL T CONSULTING CJSC

Anushik Baghdasaryan

AVENUE CONSULTING GROUP
Artur Balyan
LEGAL WAVE LAW OFFICE LTD.

Hrachia Berberyan AGRARIAN FARMER'S ASSOCIATION OF ARMENIA Artur Buduryan LEGELATA

Aharon Chilingaryan
PARADIGMA ARMENIA CISC

Arsen Chitchyan
THE COLLEGIUM OF
BUSINESS-MANAGERS'
BANKRUPTCY—SRO

Tatevik Danielyan
ARLEX INTERNATIONAL CJSC

Azat Dunamalyan ARSHINBANK CJSC

Aikanush Edigaryan TRANS-ALLIANCE

Gagik Galstyan HORIZON 95

Shoghik Gharibyan KPMG

Arsen Ghazaryan UNION OF MANUFACTURERS AND BUSINESSMEN (EMPLOYERS) OF ARMENIA

Hasmik Ghukasyan GRANT THORNTON LLP

Gayane Grigoryan
GRANT THORNTON LLP

Mihran Grigoryan

AVENUE CONSULTING GROUP

Narek Grigoryan THE STATE COMMITTEE OF REAL PROPERTY CADASTRE OF THE GOVERNMENT OF THE REPUBLIC OF ARMENIA

Tigran Grigoryan

AVENUE CONSULTING GROUP

Tigran K. Grigoryan ASSEMBLING AND ARRANGING ENTERPRISE OF ELECTROTECHNICAL EQUIPMENT ELECTROSEVKAMONTAG

Alla Hakhnazaryan

Gevorg Hakobyan ELAWPHANT LAW FIRM

Edgar Hambaryan

Hasmik Harutyunyan PWC ARMENIA

Artak Hovakimyan BIG ENERGO LLC

Arthur Hovhannisyan MINISTRY OF JUSTICE

Vahan Hovsepyan

Andranik Kasaryan YEREVAN MUNICIPALITY

Georgi Khachatryan AVENUE CONSULTING GROUP

Rafik Khachatryan KPMG

Sargis Manukyan YEREVAN MUNICIPALITY

Gor Margaryan LEGELATA

Nshan Martirosyan MINISTRY OF URBAN DEVELOPMENT

Lilit Matevosyan

Nshan Matevosyan ARLEX INTERNATIONAL CJSC

Eduard Mesropyan JINJ ENGINEERING AND CONSULTING Hovhannes Mesropyan JINJ ENGINEERING AND CONSULTING

Eleonora Mkrtchyan CENTRAL BANK OF ARMENIA

Lilit Movsisyan STATE REVENUE COMMITTEE OF THE GOVERNMENT OF THE REPUBLIC OF ARMENIA

Rajiv Nagri GLOBALINK LOGISTICS GROUP

Narine Nersisyan

Aram Orbelyan CONCERN-DIALOG LAW FIRM

Naira Petrosyan PARADIGMA ARMENIA CJSC

Sarhat Petrosyan
URBANLAB YEREVAN

Suren Petrosyan
SP CONSULTING LLC

Hayk Pogosyan
ARSARQTEX LLC

Nare Sahakyan ARSHINBANK CJSC

Thomas Samuelian
ARLEX INTERNATIONAL CJSC

Gor Shahbazyan PWC ARMENIA

Maria Stepanyan PROFTAX

Aleksey Sukoyan COURT OF FIRST INSTANCE

Hakob Tadevosyan GRANT THORNTON LLP

Arevik Tarzyan AVITA LLC

Armen Tumanyan INTELEC INTELLIGENT ELECTRICAL SOLUTIONS

Nerses Yeritsyan CENTRAL BANK OF ARMENIA

Hmayak Yezekyan GLOBAL LOGISTICS

Aram Zakaryan ACRA CREDIT BUREAU

AUSTRALIA

HILL SHIRE CITY COUNCIL

TREASURY OF AUSTRALIA

Mariam Azzo CLAYTON UTZ, MEMBER OF LEX MUNDI

Michael Barnett PWC AUSTRALIA

Rosanna Bartlett

ATTORNEY-GENERAL'S

DEPARTMENT

Harold Bolitho
KING & WOOD MALLESONS

Lynda Brumm PWC AUSTRALIA

Pete Calleja PWC AUSTRALIA

MH SDN BHD

Andrea Castle WHITE & CASE AUSTRALIA

Amanda Coneyworth
FERRIER HODGSON

Mark Dalby OFFICE OF STATE REVENUE, NSW TREASURY

Kristy Dixon

MARQUE LAWYERS

Philip Harvey
KING & WOOD MALLESONS

Morgan Kelly FERRIER HODGSON MH SDN BHD

Nathanael Kitingan MACPHERSON + KELLEY LAWYERS

Felicia Lal
MAROLIE I AWYERS

Angus Luffman EQUIFAX

John Martin THOMSON GEER

Mitchell Mathas MATHASLAW

Barnaby Matthews WHITE & CASE AUSTRALIA

Nicholas Mavrakis CLAYTON UTZ, MEMBER OF LEX MUNDI

Mark Maxwell FUSION INDUSTRIES PTY LTD.

Georgia McGrath
MAROUE LAWYERS

Aaron McKenzie MARQUE LAWYERS

Gordon McNeil AGRACOM PTY LIMITED

Abdur Mohamed

Edmond Park CLAYTON UTZ, MEMBER OF LEX MUNDI

Michael Piotrowicz ATTORNEY-GENERAL'S DEPARTMENT

Wesley Rogers
MARQUE LAWYERS

Dean Schiller
FAYMAN INTERNATIONAL
PTY. LTD.

Ruwan Senanayake

Bob Sparshatt EOUIFAX

Damian Sturzaker MARQUE LAWYERS

Michael Sweeney LEE GREEN & CO.

Simon Truskett

CLAYTON UTZ, MEMBER
OF LEX MUNDI

Bruce Whittaker ASHURST LLP

Amanda Wu ASHURST LLP

AUSTRIA

MINISTRY FOR SCIENCE, RESEARCH AND ECONOMY

ÖFFENTLICHER NOTAR MMAG. DR. ARNO WEIGAND

Thomas Bareder OESTERREICHISCHE NATIONAL BANK

NATIONAL BANK

Constantin Benes

Markus Bitterl GRAF & PITKOWITZ RECHTSANWÄLTE GMBH

Ludwig Bittner ÖSTERREICHISCHE NOTARIATSKAMMER Georg Brandstetter BRANDSTETTER, BAURECHT, PRITZ & PARTNER RECHTSANWÄLTE KG

Manfred Buric FEDERAL MINISTRY OF CONSTITUTIONAL AFFAIRS, REFORM, DEREGULATION AND JUSTICE

Sonja Bydlinski MINISTRY OF JUSTICE

Martin Ebner

Martin Eckel
TAYLORWESSING
E|N|W|C NATLACEN
WALDERDORFF CANCOLA
RECHTSANWÄLTE GMBH

Agnes Eigner BRANDSTETTER, BAURECHT, PRITZ & PARTNER RECHTSANWÄLTE KG

Julius Ernst BFV

Tibor Fabian BINDER GRÖSSWANG RECHTSANWÄLTE GMBH

Julian Feichtinger CHSH CERHA HEMPEL SPIEGELFELD HLAWATI, MEMBER OF LEX MUNDI

Leopold Ferch GRAF & PITKOWITZ RECHTSANWÄLTE GMBH

Christina Frist

Ferdinand Graf GRAF & PITKOWITZ RECHTSANWÄLTE GMBH

Andreas Hable BINDER GRÖSSWANG RECHTSANWÄLTE GMBH

Sebastian Haensse GRAF & PITKOWITZ RECHTSANWÄLTE GMBH

Herbert Herzig AUSTRIAN CHAMBER OF COMMERCE

Alexander Hofmann LAWYER

Armin Immervoll
MINISTRY OF FINANCE

Alexander Isola GRAF & PITKOWITZ RECHTSANWÄLTE GMBH

Rudolf Kaindl KAINDL DUERR SCHULLER-KOEHLER ANTENREITER & PARTNER CIVIL LAW NOTARIES

Amith Gururaj Karanth PPC INSULATORS AUSTRIA GMBH

Margarete Kinz PWC AUSTRIA

Alexander Klauser BRAUNEIS KLAUSER PRÄNDL RECHTSANWÄLTE GMBH

Christian Köttl MINISTRY OF FINANCE

Rudolf Krickl PWC AUSTRIA

Michaela Krist CHSH CERHA HEMPEL SPIEGELFELD HLAWATI, MEMBER OF LEX MUNDI

Georg Lenger BREEZE PROJECT AUSTRIA GMBH Peter Madl SCHOENHERR

Johannes Mrazek AUSTRIAN REGULATORY AUTHORITY

Gerhard Muggenhuber BEV—FEDERAL OFFICE OF METROLOGY & SURVEYING

Nikolaus Neubauer

Christopher Peitsch CHSH CERHA HEMPEL SPIEGELFELD HLAWATI, MEMBER OF LEX MUNDI

Thomas Rosenthaler SCWP SCHINDHELM AUSTRIA

Edwin Scharf
SCWP SCHINDHELM AUSTRIA

Georg Schima KUNZ SCHIMA WALLENTIN RECHTSANWÄLTE OG, MEMBER OF IUS LABORIS

Stephan Schmalzl STARLINGER MAYER

Daniel Schmidt BINDER GRÖSSWANG RECHTSANWÄLTE GMBH

Ernst Schmidt ALPERN & PRINZ

David Seid GRAF & PITKOWITZ RECHTSANWÄLTE GMBH

Helmut Sprongl
AUSTRIAN REGULATORY
AUTHORITY

Thomas Trettnak CHSH CERHA HEMPEL SPIEGELFELD HLAWATI, MEMBER OF LEX MUNDI

Birgit Vogt-Majarek KUNZ SCHIMA WALLENTIN RECHTSANWÄLTE OG, MEMBER OF IUS LABORIS

Gerhard Wagner
KSV1870 INFORMATION GMBH

Lukas A. Weber BRAUNEIS KLAUSER PRÄNDL RECHTSANWÄLTE GMBH

Stefan Weileder GRAF & PITKOWITZ RECHTSANWÄLTE GMBH

Elisabeth Zehetner-Piewald AUSTRIAN CHAMBER OF COMMERCE

A7FRBAIJAN

AZERSUN

CENTER FOR ANALYSIS
OF ECONOMIC REFORMS
AND COMMUNICATION

MINISTRY OF EMERGENCY SITUATIONS, STATE AGENCY FOR CONTROL OVER CONSTRUCTION SAFETY

Aygun Abbasova MICHAEL WILSON &

PARTNERS LTD.

Parviz Abdullayev
PWC AZERBAIJAN

Husniyye Abdullayeva MINISTRY OF TAXES

Khosrov Agaev AKKORD ASC

Chingiz Agarzaev Mike Ahern PWC KAZAKHSTAN Ilham Ahmedov
BAKU ADMINISTRATIVEECONOMICAL COURT NO. 1

Zulfiya Akchurina GRATA INTERNATIONAL

Iftikhar Akhundov MINISTRY OF TAXES

Azer Alive

Aykhan Asadov BM MORRISON PARTNERS LLC

Zhala Asgarli MGB LAW OFFICES

Ismail Askerov MGB LAW OFFICES

Natavan Baghirova

Jamal Baghirov
BM MORRISON PARTNERS LLC

BM MORRISON PARTNERS LLC
Farid Bakhshivev

GRATA INTERNATIONAL
Emil Bashirov

GRATA INTERNATIONAL

Khayyam Bayramov JUDICIAL SERVICES AND SMART INFRASTRUCTURE PROJECT, WB AND MOJ

Orkhan Beydiyev CASPIAN LEGAL CENTER

Eyyub Fataliyev PWC AZERBAIJAN

Tural Feyzullayev COLLATERAL REGISTRY

Pari Gasımli CASPIAN LEGAL CENTER

Arif Guliyev PWC AZERBAIJAN

Ramin Gurbanov BAKU CITY YASAMAL DISTRICT COURT

Fatima Gurbanova PWC AZERBAIJAN

Elchin Habibov AZERBAIJAN CREDIT BUREAU LLC

Arzu Hajiyeva FY

Kamala Hajiyeva *EY*

Seymur Hasanov FINANCIAL MARKETS SUPERVISORY AUTHORITY

Lala Hasanova MGB LAW OFFICES

Kamal Huseynli MGB LAW OFFICES

Elmar Huseynov BLUE WATER SHIPPING LTD.

Ruhiyya Isayeva

Gadir Ismayilov AZERISHIQ OJSC

Delara Israfilova BM MORRISON PARTNERS LLC

Zaki Jabiyev

Aladdin A. Jafarov BAKU CITY YASAMAL DISTRICT COURT

Ummi Jalilova GRATA INTERNATIONAL

Anar Janmammadov MGB LAW OFFICES

Bahar Kavuzova PWC AZERBAIJAN Sabina Kerimova

Elshad Khanalibayli THE STATE COMMITTEE ON PROPERTY ISSUES

Elnur Mammadov

Elshad Mammadov THE STATE COMMITTEE ON PROPERTY ISSUES

Sahib Mammadov CITIZENS' LABOUR RIGHTS PROTECTION LEAGUE

Zaur Mammadov

llgar Mehti *EKVITA*

Rauf Memmedov AZERBAIJAN CUSTOMS COMMITTEE

Telman Memmedov MINISTRY OF TAXES

Elkhan Mikayilov SECTOR OF ASSISTANT SERVICE OF THE PRESIDENT OF AZERBAIJAN REPUBLIC ON ECONOMIC REFORMS

Farhad Mirzayev BM MORRISON PARTNERS LLC

Ruslan Mirzayev ADREM ATTORNEYS

Zahir Mirzoev MID 17

Aynur Musayeva EXPERT SM LTD.

Altay Mustafayev ALTAY MUSTAFAYEV LAW & TAX

Ikram Mutallimov BUSINESS SERVICE CENTRE

Farid Nabili CASPIAN LEGAL CENTER

Sabina Orujova DENTONS Almaz Quliyeva MINISTRY OF TAXES

Mehri Rzayeva BM MORRISON PARTNERS LLC

Leyla Safarova BM MORRISON PARTNERS LLC

Mustafa Salamov

BM MORRISON PARTNERS LLC

Nazim Shukurov AUDIT AZERBAIJAN

Sona Taghiyeva

Anar A. Umudov ALIBI PROFESSIONAL LEGAL & CONSULTING SERVICES

Kamil Valiyev MGB LAW OFFICES

Ilkin Veliyev MINISTRY OF TAXES

Michael Wilson MICHAEL WILSON & PARTNERS LTD.

Sevil Yahyayeva EKVITA

Javid Yusifov CASPIAN LEGAL CENTER

Ulvia Zeynalova-Bockin DENTONS

BAHAMAS, THE BAHAMAS CUSTOMS

RBC ROYAL BANK

Tara A. Archer-Glasgow HIGGS & JOHNSON

Sonia Brown GRAPHITE ENGINEERING LTD.

Gregory Cleare HOLOWESKO PARTNERS LTD.

Kimberley Cleare PWC BAHAMAS Myles Culmer

BDO

Kandice Davis UTILITIES REGULATION & COMPETITION AUTHORITY

Craig G. Delancy MINISTRY OF WORKS & TRANSPORT

Amos J. Ferguson Jr. FERGUSON ASSOCIATES & PLANNERS

Michael Forsythe
IMPORT EXPORT BROKERS LTD.

Wendy Forsythe IMPORT EXPORT BROKERS LTD.

Vann P. Gaitor HIGGS & JOHNSON

Darren Ginns SMG CONSTRUCTION

Craig Gomez BAKER TILLY GOMEZ Audley Hanna Jr.

HIGGS & JOHNSON
Whitney Heastie

BAHAMAS POWER AND LIGHT

Evelyn Holowesko HOLOWESKO PYFROM FLETCHER

Christopher Jenkins LENNOX PATON

Juan Lopez *KPMG*

Edward J. Marshall II GRAHAM THOMPSON ATTORNEYS

Mike Maura APD LIMITED

Wayne R. Munroe MUNROE & ASSOCIATES

Andrew G.S. O'Brien II GLINTON | SWEETING | O'BRIEN

Lindsy Pinder PINDER'S CUSTOMS BROKERAGE

Prince Rahming PWC BAHAMAS

Alvan Rolle ALVAN K. ROLLE & ASSOCIATES CO. LTD.

Rochelle Sealy PWC BAHAMAS Merrit A. Storr PROVIDENCE LAW

Burlington Strachan
BAHAMAS POWER AND LIGHT

Michele Thompson

Simon Townend KPMG

Dana C. Wells GRAHAM THOMPSON ATTORNEYS

BAHRAIN

Ahmed Abbas Abdulla HASSAN RADHI & ASSOCIATES Ahmed Abdulla MINISTRY OF WORKS, MUNICIPALITIES AND URBAN PLANNING

Mahmood Al Asheeri THE BENEFIT COMPANY

Latifa Al Mutawa

Salem Al Quti MINISTRY OF WORKS, MUNICIPALITIES AND URBAN PLANNING

Waleed Al Sabbagh BAHRAIN CUSTOMS

Ali Al Sadeq THE BENEFIT COMPANY

Noor Al Taraif ZU'BI & PARTNERS ATTORNEYS & LEGAL CONSULTANTS

Mohamed Al-Ahmadi MINISTRY OF INDUSTRY, COMMERCE AND TOURISM

Ali Alalawi MINISTRY OF INDUSTRY, COMMERCE AND TOURISM

Jameel Al-Alawi MINISTRY OF INDUSTRY, COMMERCE AND TOURISM

Dana Alghareeb HAYA RASHED AL KHALIFA

Rehab Al-Hashimi MINISTRY OF WORKS, MUNICIPALITIES AND URBAN PLANNING

Ramzan Alnoaimi JUDICIAL AND LEGAL STUDIES INSTITUTE

Lulwa Alzain Shehhaz Ameen

AGILITY LOGISTICS

Nada Azmi BAHRAIN ECONOMIC DEVELOPMENT BOARD

Laverne Bacaser

Jenan Banahi

Piyush Bhandari INTUIT MANAGEMENT CONSULTANCY

Laith Damer TALAL ABU-GHAZALEH LEGAL (TAG-LEGAL)

Ayman El Ghonem TALAL ABU-GHAZALEH LEGAL (TAG-LEGAL)

Qays H. Zu'bi Zu'BI & PARTNERS ATTORNEYS & LEGAL CONSULTANTS

Najma Hassan MINISTRY OF WORKS, MUNICIPALITIES AND URBAN PLANNING

Hessa Hussain THE BENEFIT COMPANY

Noora Janahi HASSAN RADHI & ASSOCIATES

Jawad HabibJawad BDO

Ali Maki MINISTRY OF INDUSTRY, COMMERCE AND TOURISM

Omar Manassaki ZU'BI & PARTNERS ATTORNEYS & LEGAL CONSULTANTS Ali Marhoon
MINISTRY OF INDUSTRY,
COMMERCE AND TOURISM

Eman Omar ZU'BI & PARTNERS ATTORNEYS & LEGAL CONSULTANTS

Mohamed Qurban KANOO SHIPPING—YUSUF BIN AHMED KANOO WLL

Hassan Ali Radhi HASSAN RADHI & ASSOCIATES

Naji Sabt SURVEY AND LAND REGISTRATION BUREAU

Bidoor Saif HAYA RASHED AL KHALIFA

Manar Swar MINISTRY OF WORKS, MUNICIPALITIES AND URBAN PLANNING

Baiju Thomas AGILITY LOGISTICS

Mohamed Toorani
DLA PIPER

Aseel Zimmo SUPREME JUDICIAL COUNCIL

BANGLADESH

BANGLADESH FREIGHT FORWARDERS ASSOCIATION—CHITTAGONG

BANGLADESH FREIGHT FORWARDERS ASSOCIATION—DHAKA

CHITTAGONG DEVELOPMENT AUTHORITY

DHAKA CUSTOMS AGENTS ASSOCIATION

DHAKA ELECTRICITY SUPPLY COMPANY LTD. (DESCO)

MINISTRY OF COMMERCE Ahmed Nadim Abdullah FM ASSOCIATES

Darras Abdullah
TANJIB ALAM AND ASSOCIATES

S.M. Abid Ur Rahman
TANJIB ALAM AND ASSOCIATES

Akib Adnan
PUBALI CONSTRUCTION
CO. LTD.

Munir Uddin Ahamed
WAC LOGISTICS LIMITED

Suprim Ahammed RAHMAN RAHMAN HUQ, KPMG IN BANGLADESH

Faria Ahmad

AKHTAR IMAM & ASSOCIATES

ACE ADVISORY
Junayed Ahmed Chowdhury

Montakim Ahmed

VERTEX CHAMBERS

Mohamed Nasir Uddin
Al Mamun

AIR SEA GLOBAL FREIGHT LTD. Sayeed Abdullah Al Mamun Khan

A.S. & ASSOCIATES

K.M. Tanjib-Ul Alam TANJIB ALAM AND ASSOCIATES

Shajib Mahmood Alam COUNSELS LAW PARTNERS Emran Ali LAND REGISTRATION DIRECTORATE, MINISTRY OF LAW, JUSTICE & PARLIAMENTARY AFFAIRS

Mohamed Azaher Ali Khan LAND REGISTRATION DIRECTORATE, MINISTRY OF LAW, JUSTICE & PARLIAMENTARY AFFAIRS

Sayed Anwar Hossain SAYED ANWAR HOSSAIN AND ASSOCIATES

Mohammad Arif Uddin ADVOCATE

Mohamed Asadul Islam DIRECTORATE OF REGISTRATION, MINISTRY OF LAW, JUSTICE AND PARLIAMENTARY AFFAIRS

Jennifer Ashraf

Arunima Dutta Aurni FAROOQ AND ASSOCIATES

Nirod Baran Biswas LAND REGISTRATION DIRECTORATE, MINISTRY OF LAW, JUSTICE & PARLIAMENTARY AFFAIRS

A.S.A. Bari A.S. & ASSOCIATES

Kapil Basu PRICEWATERHOUSECOOPERS PVT. LTD.

Sushmita Basu PRICEWATERHOUSECOOPERS PVT. LTD.

Md. Halim Bepari HAFIZ AND HAQUE SOLICITORS

Asif Bin Anwar GRAYS CHAMBERS

Mir Osman Bin Nasim

Nirmal Chandra Sarker INDUSTRIAL ENGINEERING & SERVICES

Paavan Chhabra HEALY CONSULTANTS GROUP PLC

A.H.M. Belal Chowdhury FM ASSOCIATES

Abul Kashem Chowdhurv

Fahim Chowdhury PUBALI CONSTRUCTION CO. LTD.

M.A. Sami W. Chowdhury ADVOCARE LAW INTERNATIONAL

Mohammed Chowdhury
ANCHOR LOGISTICS

Shabnaz Chowdhury

Swad Chowdhury
CELESTIAL

Titu Dey BT LOGISTICS LTD.

Mohannad F. Bhuiyan GRAYS CHAMBERS

Dewan Faisal
A.S. & ASSOCIATES

Imtiaz Farooq AHMED AND FAROOQ LP

Abdullah Faruque FACULTY OF LAW, UNIVERSITY OF CHITTAGONG

Osman Goni OGR LEGAL A.K.M. Fazlul Haque HUSSAIN FARHAD & CO.

Mohammad Saiful Haque ACCORD CHAMBERS

Mohammad Harun-or-Rashid REGISTRAR, JOINT STOCK COMPANIES & FIRMS

Muhammad Tanvir Hashem Munim

MUNIM & ASSOCIATES

Sk. Abid Hossain EDISON GROUP

Mamorej Hossen
DESIGN AND CONSULTANCY
SERVICES

Faria Huq
A.S. & ASSOCIATES
M. Farhad Hussain
HUSSAIN FARHAD & CO.

Mohamed Ibrahim Khalil JURAL ACUITY

Tahsin Iftekhar
JOINT DISTRICT JUDGE COURT

Rashna Imam AKHTAR IMAM & ASSOCIATES

Quazi Mahmud Iman (Bilu) CFS SERVICES

Ashiq Imran FIALKA

Arif Imtiaz Jafar Iqbal *LAW OPTIMA*

Aminur Islam LEX JURIS

Ashraful Islam
RAJUK (CAPITAL CITY
DEVELOPMENT AUTHORITY
OF BANGLADESH)

Md. Aminul Islam
CITY APPAREL-TEX CO.

Md. Monjurul Islam BANGLADESH FRUITS, VEGETABLES & ALLIED PRODUCTS EXPORTERS ASSOCIATION

Md. Saiful Islam

Muhammad Shafiqul Islam REGISTRAR, JOINT STOCK COMPANIES & FIRMS

Maeesha Islam Dhusharima GRAYS CHAMBERS

Abdul Jabbar A.S. & ASSOCIATES

Mohammed Jabbar DBL GROUP

Mohamed Jobaer Iqbal PRONAYON

Ahsanul Kabir KABIR & ASSOCIATES

Meah Mohammed Kausar Alam THE LEGAL EDGE

Jabed Kawsar PRONAYON

Abdul Monem Khan VERTEX CHAMBERS

Ahammed Abdullah Khan ADVOCARE LAW INTERNATIONAL

Anwar A. Khan

Mashfiqul Haque Khan

Md. Mydul H. Khan LEX JURIS

Rukhsana Khan LEX JURIS

Suhan Khan
ACCORD CHAMBERS

Monsura Khatun BANGLADESH BANK

Mohamed Abdul Kuddus Abid CPDI.

Santosh Kumar Pandit REGISTRAR, JOINT STOCK COMPANIES & FIRMS

Dipak Kumar Sarker DIRECTORATE OF REGISTRATION, MINISTRY OF LAW, JUSTICE AND PARLIAMENTARY AFFAIRS

Sarjean Rahman Lian FM ASSOCIATES

Kazi Mahboob

A. WAHAB & CO.

Rashi Mittal HEALY CONSULTANTS GROUP PLC

Minhaz Mohamed Shakil INDUSTRIAL ENGINEERING

Md. Moniruzzaman THE LAW COUNSEL

Ahmed Mustafiz LAND REGISTRATION DIRECTORATE, MINISTRY OF LAW, JUSTICE & PARLIAMENTARY AFFAIRS

Yasmin Nazma LAND REGISTRATION DIRECTORATE, MINISTRY OF LAW, JUSTICE & PARI IAMENTARY AFFAIRS

Mohamed M. Nurul Islam PRONAYON

Bikash Chandra Paul BT LOGISTICS LTD.

Tanvir Quader
VERTEX CHAMBERS

Habibur Rahaman A.S. & ASSOCIATES

Al Amin Rahman FM ASSOCIATES

Habiba Rahman
SELF FASHION LIMITED

Md. Sayeedur Rahman HUSSAIN FARHAD & CO.

Md. Tameem Rahman

Rafinur Rahman
COUNSELS LAW PARTNERS

Shahana Rahman RAHMAN'S CHAMBERS

Mohammed Rakibur Rahman Khan

E-CUBE DESIGN
Rony Deb Nath Rajib

KR TECH SOLUTION Mir Raisa Rakiba

Badhan Roy RAHMAN'S CHAMBERS

Ridi Rubaiyat TANJIB ALAM AND ASSOCIATES

Md. Salim Sardar ADVOCATE

Mohammed Shahiduzzaman Kiron E-CUBE DESIGN Nazia Sher OBITER DICTUM

Imran Siddiq THE LAW COUNSEL

Sakib Sikder JURAL ACUITY

Shakhawat Sumon SHODESH SHIPPING & LOGISTIC COMPANY

Rupam Talukdar THE LAWYERS' UNIT

Sarwar Uddin HUSSAIN FARHAD & CO.

Abdul Wahab A. WAHAB & CO. Nurul Wahab A. WAHAB & CO.

Munshi Mohammad Wakid

Sabrina Zarin FM ASSOCIATES

BARBADOS

CLARKE GITTENS FARMER

Alicia Archer ARTEMIS LAW Patricia Boyce

Patricia Boyce EVERSON R. ELCOCK & CO. LTD.

Andrew F. Brathwaite KPMG BARBADOS

Rosalind Bynoe BCF ATTORNEYS-AT-LAW

De'quan Carmichael KPMG BARBADOS Trevor A. Carmichael

CHANCERY CHAMBERS

Adrian Carter
THE BARBADOS LIGHT AND
POWER COMPANY LTD.

Berkeley Clark
BJS CUSTOMS SERVICE INC.

Heather A. Clarke CORPORATE AFFAIRS AND INTELLECTUAL PROPERTY OFFICE

Adrian W. Cummins

Ryan Omari Drakes Gloria Eduardo PWC BARBADOS

Adrian M. Elcock

EVERSON R. ELCOCK

& CO. LTD.

Antonio Elcock

EVERSON R. ELCOCK

& CO. LTD.

Andrew C. Ferreira
CHANCERY CHAMBERS

Louis Forde
BARBADOS CUSTOMS BROKERS
& CLERKS ASSOCIATION

Sharalee Gittens
CHANCERY CHAMBERS

Marianne Greenidge KPMG BARBADOS

Liza A. Harridyal-Sodha HARRIDYAL-SODHA & ASSOCIATES

Rudy Headley TOWN AND COUNTRY DEVELOPMENT PLANNING OFFICE Jomo Crowther McGlinne Hope ARTEMIS I AW

Nicholas Hughes

Keisha N. Hyde Porchetta HARRIDYAL-SODHA & ASSOCIATES

Marva Kirton CORPORATE AFFAIRS AND INTELLECTUAL PROPERTY OFFICE

Taylor Laurayne

Louisa Lewis-Ward KPMG BARBADOS

Ruan C. Martinez BM + CO.

Percy Murrell BIG P. CUSTOMS BROKERS AND AIR SEA AND LAND TRANSPORT INC.

Laurel Odle PWC BARBADOS

Rohan Pennegan KPMG BARBADOS

David Prestwich PWC BARBADOS

Alrick Scott VIRTUS LEGAL

Thayreesha Singh LEX CARIBBEAN

Heather Tull DAVID KING & CO. ATTORNEYS-AT-LAW

Jason Wilkinson CARRINGTON & SEALY

Stephen Worme
THE BARBADOS LIGHT AND
POWER COMPANY LTD.

BELARUS

MINISTRY OF ECONOMY

Vyacheslav Anatolyevich Abramov STATE PROPERTY COMMITTEE OF THE REPUBLIC OF BELARUS

Victoria Akhmetova

Denis Aleinikov ALEINIKOV & PARTNERS

Vladyko Denis Alexandrovich DEPARTMENT FOR CONTROL AND SUPERVISION OF CONSTRUCTION IN MINSK OF THE STATE COMMITTEE FOR STANDARDIZATION

Olga Andryjeuskaja

Alexey Anischenko

Natalia Anoshka PETERKA & PARTNERS Kirill Viktorovich Bakinovsky

JSC BELGAZPROMBANK Tomasz Baranczyk

PWC POLAND

Anastasia Belenkevich
FBK BEL—PKF INTERNATIONAL

Vladimir Bely ABLE LOGISTICS LLC

Elena Belyakova PARADA + PARTNERS Dmitry Bokhan VERKHOVODKO & PARTNERS LLC

Alexander Botian BOROVTSOV & SALEI

Alexander Buzo EGOROV PUGINSKY AFANASIEV & PARTNERS (EPA&P)

Sergey Anatolyevich Cherepok JSC BELGAZPROMBANK

Ivan Ivanovich Cherniy JSC BELGAZPROMBANK

Eugenia Chetverikova PWC BELARUS

Sergey Chistyakov STEPANOVSKI, PAPAKUL & PARTNERS ATTORNEYS-AT-LAW

Aliaksandr Danilevich

DANILEVICH & VOLOZHINETS

Svetlana Dashuk VMP VLASOVA MIKHEL AND PARTNERS LAW OFFICE

Sergey Demianenko VERKHOVODKO & PARTNERS LLC

Vadim Dubitski
VVK LEGAL SERVICES

Svetlana Duhovich NATIONAL BANK OF THE REPUBLIC OF BELARUS

Pavel Dzik JSC DEVELOPMENT BANK OF THE REPUBLIC OF BELARUS

Tatsiana Fadzeyeva

Aleksey Fedorinchik

JSC BELGAZPROMBANK

Aliaksei Fidzek PWC BELARUS

Alexei Filinovich TES DKM GROUP IEC ENERGY COMPANY GMBH

Vladimir Mikhailovich Ganzya DEPARTMENT FOR CONTROL AND SUPERVISION OF CONSTRUCTION IN MINSK OF THE STATE COMMITTEE FOR STANDARDIZATION

Pavel Gaponov PETERKA & PARTNERS

Maria Golovko ARZINGER & PARTNERS INTERNATIONAL LAW FIRM

Vladimir Gordienko MINSK CABLE (ELECTRICAL) NETWORK

Nikolai Gorelik ARZINGER & PARTNERS INTERNATIONAL LAW FIRM

Andrei Grigorovich

JSC BELGAZPROMBANK

Elena Hmeleva VERKHOVODKO & PARTNERS LLC

Antonina Ivanova ANTONINA IVANOVA LEGAL PRACTICE

Vital Kalyada VVK LEGAL SERVICES

Ulyana Kavalionak BNT LEGAL & TAX

Yurij Kazakevitch RÖDL & PARTNER, BELARUS

Dmitry Khalimonchyk
SOFTCLUB LLC

Evgeny Khodkin YUKON LEGAL COMPANY

Mikhail Khodosevich ARZINGER & PARTNERS INTERNATIONAL LAW FIRM

Alexandre Khrapoutski SYSOUEV, BONDAR, KHRAPOUTSKI SBH LAW OFFICE

Sergey Khromov VERKHOVODKO & PARTNERS LLC

Siarhei Khvastovich ANTI-RECESSIONARY CONSULTING LLC

Ekaterina Kishchuk EGOROV PUGINSKY AFANASIEV & PARTNERS (EPA&P)

Tatiana Klochko LOVTSOV KLOCHKO & PARTNERS

Nina Knyazeva VERKHOVODKO & PARTNERS LLC

Alexander Kononov GRANT THORNTON

Aleksandr Korniyevich FONDOVYI KAPITAL INVESTMENT COMPANY

Nadezhda Koroleva SYSOUEV, BONDAR, KHRAPOUTSKI SBH LAW OFFICE

Alexander Korsak ARZINGER & PARTNERS INTERNATIONAL LAW FIRM

Ekaterina Kostinevich

Mikhail Y. Kostyukov ATTORNEY-AT-LAW

Yuriy Kozikov BOROVTSOV & SALEI

Julia Krivorot EGOROV PUGINSKY AFANASIEV & PARTNERS (EPA&P)

Maksym Lashkevich SPRAVA CONSULTING

Pavel Leshchynski LESHCHYNSKI SMOLSKI LEGAL OFFICE

Inna Leus
MINISTRY OF JUSTICE

Boris Levin POLAR LOGISTICS

Yuliya Liashenko VMP VLASOVA MIKHEL AND PARTNERS LAW OFFICE

Alexander Ließem BNT LEGAL & TAX

Hleb Lliukovich EGOROV PUGINSKY AFANASIEV & PARTNERS (EPA&P)

Valery Lovtsov LOVTSOV KLOCHKO & PARTNERS

Ekaterina Lukyanova STATE COMMITTEE FOR REAL ESTATE REGISTRATION

Svetlana Luzgina BDO

Sergei Makarchuk CHSH CERHA HEMPEL SPIEGELFELD HLAWATI BELARUS

Natalya Makhanek GRANT THORNTON Maksim Maksimov VERKHOVODKO & PARTNERS LLC

Viktor Marinitch RÖDL & PARTNER, BELARUS

Andrei Martinovich

JSC DEVELOPMENT BANK OF
THE REPUBLIC OF BELARUS

Elena Mashonskaya ARZINGER & PARTNERS INTERNATIONAL LAW FIRM

Sergey Mashonsky ARZINGER & PARTNERS INTERNATIONAL LAW FIRM

Aleksei Mikhailov ARZINGER & PARTNERS INTERNATIONAL LAW FIRM

Anna Miritskaya BNT LEGAL & TAX

Yulia Mironchyk ARZINGER & PARTNERS INTERNATIONAL LAW FIRM

Aleksandr Sergeevich Moiseenko MINSK STATE EXECUTIVE COMMITTEE, BUSINESS REGISTRY

Anastasia Morgun BOROVTSOV & SALEI LAW FIRM SLC

Helen Mourashko REVERA

Veronika Mozolevskaia JSC DEVELOPMENT BANK OF THE REPUBLIC OF BELARUS

Valentina Nazaruk MINISTRY OF ARCHITECTURE AND CONSTRUCTION

Saman Negaresh
BOROVTSOV & SALEI
Valentina Neizvestnaya

RSM BEL AUDIT
Alexey Nesterenko
PARADA + PARTNERS

Anatoly Nichkasov MINISTRY OF ARCHITECTURE AND CONSTRUCTION

Dragoslava Nikich DANA HOLDINGS

Aleksandr Nikityuk STEPANOVSKI, PAPAKUL & PARTNERS ATTORNEYS-AT-LAW

Sergey Odintsov SCHNEIDER GROUP

Elena Orda NATIONAL BANK OF THE REPUBLIC OF BELARUS

Anna Orlovich

VERKHOVODKO &

PARTNERS LLC

Tatiana Ostrovskaya KPMG

Pavel Pankratov BRAND & PARTNER

Galina Grigoryevna Pavlova MINISTRY OF ARCHITECTURE AND CONSTRUCTION

Veronika Pavlovskaya ARZINGER & PARTNERS INTERNATIONAL LAW FIRM

Katsiaryna Pedo REVERA

Veronica Perepelitsa VMP VLASOVA MIKHEL AND PARTNERS LAW OFFICE Alexander Sergeevich Petrash MINSK CITY AGENCY FOR STATE REGISTRATION AND LAND CADASTRE

Igor Petukhov VERKHOVODKO & PARTNERS LLC

Dzina Pinchuk

Victor Pleonkin NATIONAL BANK OF THE REPUBLIC OF BELARUS

Vadim Poleschuk CHSH CERHA HEMPEL SPIEGELFELD HLAWATI BELARUS

Valery Porshnev BELENERGO

Tatyana Pozdneeva VMP VLASOVA MIKHEL AND PARTNERS LAW OFFICE

Kirill Prihodko ARZINGER & PARTNERS INTERNATIONAL LAW FIRM

Olga Rybakovskaya MINISTRY OF ENERGY

Illia Salei BOROVTSOV & SALEI

Vassili I. Salei BOROVTSOV & SALEI

Elena Sapego STEPANOVSKI, PAPAKUL & PARTNERS ATTORNEYS-AT-LAW

Irina Savchenko
PETERKA & PARTNERS

Dmitriy Igorevich Semenkevich MINISTRY OF ARCHITECTURE AND CONSTRUCTION

Sergei Senchuk STATE COMMITTEE FOR REAL ESTATE REGISTRATION

Vadzim Senkin MINSK CABLE (ELECTRICAL) NETWORK

Anna Shalimo
VERKHOVODKO &
PARTNERS I I C

Alexander Petrovich Shilenkov DEPARTMENT FOR CONTROL AND SUPERVISION OF CONSTRUCTION IN MINSK OF THE STATE COMMITTEE FOR STANDARNIZATION

Alexander Shkodin

Yuliya Shuba BOROVTSOV & SALEI

Natalia Shulzhenko SCHNEIDER GROUP

Artur Silivonchyk SYSOUEV, BONDAR, KHRAPOUTSKI SBH LAW OFFICE

Maksim Slepitch ARZINGER & PARTNERS INTERNATIONAL LAW FIRM

Danila Smolski LESHCHYNSKI SMOLSKI LEGAL OFFICE

Vitaliy Sorokin NATIONAL BANK OF THE REPUBLIC OF BELARUS

Igor Starovoytov MINISTRY OF LABOR AND SOCIAL PROTECTION Klim Stashevsky

ARZINGER & PARTNERS

INTERNATIONAL LAW FIRM

Vladzimir Sukalo

Alla Sundukova MINISTRY OF TAXES AND DUTIES

Natalia Talai VMP VLASOVA MIKHEL AND PARTNERS LAW OFFICE

Vassily Tarasevich

Dmitriy Teltsov TELTSOV AND PARTNERS

Dmitry Tihno
PWC BELARUS

Nikita Tolkanitsa CHSH CERHA HEMPEL SPIEGELFELD HLAWATI BELARUS

Andrey Tolochko REVERA

Elizaveta Trakhalina ARZINGER & PARTNERS INTERNATIONAL LAW FIRM

Nikita Nikolayevich Trosko VMP VLASOVA MIKHEL AND PARTNERS LAW OFFICE

Fiodar Tsurko

Andrei Nikolaevich Tukin
Dennis Turovets
EGOROV PUGINSKY AFANASIEV

Ruslan Ulasavets RUP BELENERGOSETPROEKT

& PARTNERS (EPA&P)

Sviatlana Valuyeva STEPANOVSKI, PAPAKUL & PARTNERS ATTORNEYS-AT-LAW

Pavel Velishkevich GRANT THORNTON

Irina Veremeichuk VERKHOVODKO & PARTNERS LLC

Igor Verkhovodko VERKHOVODKO & PARTNERS LLC

Dmitry Viltovsky ARZINGER & PARTNERS INTERNATIONAL LAW FIRM

Viktor Vladimirovich Yatsko ECONOMIC COURT OF MINSK

Ekaterina Zabello VMP VLASOVA MIKHEL AND PARTNERS LAW OFFICE

MINISTRY OF ENERGY Ekaterina Zheltonoga VERDICT LAW OFFICE

Vadzim Zakreuski

Maksim Zhukov SYSOUEV, BONDAR, KHRAPOUTSKI SBH LAW OFFICE

Maxim Znak
BOROVTSOV & SALEI

Nadia Znak BOROVTSOV & SALEI

BELGIUM

ALLEN & OVERY LLP BELGIUM

Hubert André-Dumont

Matthias Bastiaen PWC

Mériem Bennari PIERSTONE BRUSSELS Luc Bontinck NATIONAL PLEDGE REGISTRY I BELGIAN FEDERAL PUBLIC SERVICE FINANCES

Patrick Boone PWC

Thierry Bosly WHITE & CASE

Hakim Boularbah LIEDEKERKE WOLTERS WAELBROECK KIRKPATRICK, MEMBER OF LEX MUNDI

Stan Brijs NAUTADUTILH

Sara Cappelle MONARD LAW

François-Guillaume Caspar NAUTADUTILH

Martijn De Meulemeester PWC

Didier De Vliegher NAUTADUTILH

Hélène Deroubaix LOYENS & LOEFF

Camille Dümm NATIONAL BANK OF BELGIUM

David DuPont ASHURST LLP Jürgen Egger

LAGA Harry Eliaerts

NAUTADUTILH

Alain François EUBELIUS ATTORNEYS

Frederick Geldhof MCGUIREWOODS LLP

Pierre-Yves Gillet CABINET D'ARCHITECTE

Conny Grenson
EUBELIUS ATTORNEYS

Jean-Luc Hagon NAUTADUTILH Glenn Hansen LAGA

Julien Hislaire LIEDEKERKE WOLTERS WAELBROECK KIRKPATRICK, MEMBER OF LEX MUNDI

Sophie Jacmain NAUTADUTILH

Robberts Jacobs LOYENS & LOEFF

Evelien Jamaels
CROWELL & MORING

Stéphanie Kervyn de Meerendré DEMINOR SA

Laurent Lantonnois WHITE & CASE

Marianne Laruelle Axel Maeterlinck

SIMONT BRAUN Giulia Mauri PIERSTONE BRUSSELS

Pascale Moreau

PWC

Koen Panis LOYENS & LOEFF

Emmanuel Plasschaert CROWELL & MORING

Johan Poedts SIBELGA Aurélie Pollie NAUTADUTILH

Werner Rens FEDERAL PUBLIC SERVICE FINANCE

Eric Schmitz PWC

Frédéric Souchon

Timothy Speelman

MCGUIREWOODS LLP

Bernard Thuysbaert DEMINOR SA Lydia Tsioli WHITE & CASE

Bram Van Cauwenberge NAUTADUTILH

Jan Van Celst DLA PIPER UK LLP Gill Van Damme PWC

Bart Van Rossum B.T.V.

Thierry Van Sinay CONSEIL INTERNATIONAL DU NOTARIAT BELGE

Maxime Verheyden EUBELIUS ATTORNEYS

Robert Vermetten
TRANSPORT & PROJECT
LOGISTICS

Katrien Vorlat MONARD LAW

Bram Vuylsteke NOTARY BRAM VUYLSTEKE

Tom Wallyn *PWC*

Luc Weyts CONSEIL INTERNATIONAL DU NOTARIAT BELGE

Dirk Wouters
WOUTERS, VAN MERODE
& CO. BEDRIJFSREVISOREN
BVBA—MEMBER OF RUSSELL
BEDFORD INTERNATIONAL

Nicola Zenoni ASHURST LLP

BELIZE

Emil Arguelles
ARGUELLES & COMPANY LLC

Mikhail Arguelles MIKHAIL ARGUELLES & ASSOCIATES

José A. Bautista PKF INTERNATIONAL

Derek Courtenay
Christopher Coye
COURTENAY COYE LLP

Ana Maria Espat STRUKTURE ARCHITECTS

Ken Gough Joseph Hamilton

WESTRAC LTD.

Russell Longsworth

CARIBBEAN SHIPPING AGENCIES LTD.

Andrew Marshalleck BARROW & CO. ATTORNEYS-AT-LAW

Tania Moody BARROW & WILLIAMS Herman Pastor MINISTRY OF LABOUR, LOCAL GOVERNMENT AND RURAL DEVELOPMENT

Estevan Perera ESTEVAN PERERA & COMPANY LLP

Sharon Pitts-Robateau PITTS, PITTS & ASSOCIATES

Aldo Reyes REYES RETREAGE LLP Wilfred Rhaburn

W. RHABURN CONSULTING

Saidi Vaccaro

ARGUELLES & COMPANY LLC

Darlene Margaret Vernon

VERNON & LOCHAN

C. Phillip Waight
WAIGHT & ASSOCIATES

Lisa Zayden BDO BELIZE LLP

BENIN

RCFAO

ETUDE MAÎTRE KOTCHOFA FAÏHUN

GUOCE

JOHN W. FFOOKS & CO.

Modeste Abiala BOLLORÉ TRANSPORT & LOGISTICS

Abdou Kabir Adoumbou CABINET MAÎTRE SAKARIYAOU NOURO-GUIWA

Maxime Ahonako
CABINET D'AVOCATS

Désiré H. Aïhou FADESP/UAC

Michel Kouvi Akognon BÉNIN GOLD CASHEW INDUSTRIES

Rafikou Agnila Alabi CABINET MAÎTRE RAFIKOU ALABI

Victor K. Ananouh MINISTÈRE DU CADRE DE VIE ET DU DÉVELOPPEMENT DURABLE

Charles Badou CABINET D'AVOCATS CHARLES BADOU

Magloire Daoudou CABINET DES EXPERTS ASSOCIÉS—CEA SARL

Michel Degbo SOCIÉTÉ BÉNINOISE D'ENERGIE ELECTRIQUE

Moussa-Fils Djibril AGENCE NATIONALE DU DOMAINE ET DU FONCIER (ANDF)

Nadine Dossou Sakponou CABINET ROBERT M. DOSSOU

Rodrigue Dossou-Togbe

Djakaridja Fofana PWC CÔTE D'IVOIRE

Hounnou Ghislain Comlan MINISTÈRE DU CADRE DE VIE ET DU DÉVELOPPEMENT DURABLE

Christel A. Gomez
CABINET KEPHA CONSULTANTS

Ogoudjé César Guegni CABINET D'AVOCATS CHARLES BADOU William Kodjoh-Kpakpassou TRIBUNAL DE COMMERCE DE COTONOU

Victorien D. Kougblenou AGENCE NATIONALE DU DOMAINE ET DU FONCIER (ANDF)

Carelle Kounou

Alain René Kpetehoto CABINET ARTECH

Cassime Lassissi

Taïrou Mama SOCIÉTÉ INTERNATIONALE DE TRANSIT TOURÉ

Severin-Maxime Quenum CABINET SPA BABA BODY, OUFNUM FT SAMBAOU

Hugues Sagbadja AGENCE NATIONALE DU DOMAINE ET DU FONCIER (ANDF)

Alexandrine Falilatou Saizonou-Bedie CABINET D'AVOCATS ALEXANDRINE F. SAIZONOU-BEDIE

Olagnika Salam OFFICE NOTARIAL OLAGNIKA SALAM

Adegbindin Saliou CABINET DES EXPERTS ASSOCIÉS—CEA SARL

Alidou Sare AGENCE NATIONALE DU DOMAINE ET DU FONCIER (ANDF)

Narcisse Justin Soglo ORDRE NATIONAL DES ARCHITECTES ET URBANISTES

Yessoufou Tanda MINISTÈRE DU CADRE DE VIE ET DU DÉVELOPPEMENT DURABLE

Gilles Togan MAERSK BENIN SA

Joseph Désiré Tokanhan ORDRE NATIONAL DES ARCHITECTES ET URBANISTES

Victorin Yehouenou CABINET DES EXPERTS ASSOCIÉS—CEA SARL

BHUTAN

CONSTRUCTION
ASSOCIATION OF BHUTAN

MINISTRY OF FINANCE

THIMPHU CITY CORPORATION

Manoj Bhujhel BHUTAN POWER CORPORATION LTD.

Sonam Chophel CREDIT INFORMATION BUREAU OF BHUTAN

Chhimi Dema BHUTAN CONSULTANCY SERVICES

Samten Dhendup NATIONAL LAND COMMISSION SECRETARIAT

Kencho Dorji LEKO PACKERS

Phuntsho Dorji DEPARTMENT OF REVENUE AND CUSTOMS

Thinley Dorji
BHUTAN POWER
CORPORATION LTD.

Ugyen Dorji UD PARTNERS

Kencho Galey BHUTAN CARBIDE & CHEMICALS LTD.

Sonam Gyeltshen BHUTAN POWER CORPORATION LTD.

Jit Bdr Labor

BHUTAN CARBIDE &

CHEMICALS LTD.

Chencho T. Namgay

DRUK HOLDING AND INVESTMENTS

Tenzin Namgay NATIONAL LAND COMMISSION SECRETARIAT

Tashi Penjor MINISTRY OF ECONOMIC AFFAIRS

Parishad Rai BHUTAN SILICON METAL PRIVATE LIMITED

Joshua Rasaily
CLUES AND COLLEGUE

Jamyang Sherab

GARUDA LEGAL SERVICES

Neelam Thapa LEKO PACKERS

Dorji Tshering
BHUTAN POWER
CORPORATION LTD.

Gem Tshering
BHUTAN POWER
CORPORATION LTD

Sonam Tshering
BHUTAN POWER
CORPORATION LTD

Karma Tshewang

Kinley Wangdi CREDIT INFORMATION BUREAU OF BHUTAN

Sonam Wangdi MINISTRY OF LABOUR AND HUMAN RESOURCES

Karma Yeshey MINISTRY OF ECONOMIC AFFAIRS

BOLIVIA

ADUANA NACIONAL DE BOLIVIA

PWC ROLIVIA

Fernando Aguirre BUFETE AGUIRRE SOC. CIV.

Carolina Aguirre Urioste
BUFETE AGUIRRE SOC. CIV.

René Alcázar AUTORIDAD DE SUPERVISIÓN DEL SISTEMA FINANCIERO

Richard César Alcócer Garnica AUTORIDAD DE FISCALIZACIÓN Y CONTROL SOCIAL DE ELECTRICIDAD (AE)

Daniela Aragonés Cortez SANJINÉS & ASOCIADOS— ABOGADOS

María Pía Arce WÜRTH BEDOYA COSTA DU RELS ABOGADOS

Andrea Valeria Arce Gallardo FERREIRA URQUIDI ABOGADOS

Pamela Armaza A. R. LOGISTICS BOLIVIA Geovanni Armaza R. A. R. LOGISTICS BOLIVIA

Ronald Armaza R. A. R. LOGISTICS BOLIVIA

Daniel Arredondo MORENO BALDIVIESO ESTUDIO DE ABOGADOS

Johnny Arteaga Chavez DIRECCIÓN GENERAL DE TIERRAS DE SANTA CRUZ

Pedro Asturizaga AUTORIDAD DE SUPERVISIÓN DEL SISTEMA FINANCIERO

Leonardo Azurduy Saunero QUINTANILLA, SORIA & NISHIZAWA SOC. CIV.

Raúl A. Baldivia BALDIVIA UNZAGA & ASOCIADOS

Maria del Carmen Ballivián C.R. & F. ROJAS ABOGADOS, MEMBER OF LEX MUNDI

Mauricio Becerra de la Roca Donoso BECERRA DE LA ROCA DONOSO & ASOCIADOS

Hugo Berthin BDO BERTHIN AMENGUAL & ASOCIADOS

Andrea Bollmann SALAZAR SALAZAR & ASOCIADOS

Iby Bueno
SALAZAR SALAZAR
& ASOCIADOS

Walter B. Calla Cardenas COLEGIO DEPARTAMENTAL DE ARQUITECTOS DE LA PAZ

Grisett Carrasco Guerra C.R. & F. ROJAS ABOGADOS, MEMBER OF LEX MUNDI

Gunnar Colombo Aguilera
FAST TRANSPORT TRADING

Asdrúval Columba Jofre AC CONSULTORES LEGALES

Syntia Cuentas Zeballos SALAZAR SALAZAR & ASOCIADOS

Jose Diaz

DM CONSULTORES LEGALES

Jose Luis Diaz Romero SERVICIOS GENERALES EN ELECTRICIDAD Y CONSTRUCCIÓN (SGEC)

Carlos Ferreira Vásquez FERREIRA URQUIDI ABOGADOS

Sergio Godoy AUTORIDAD DE SUPERVISIÓN DEL SISTEMA FINANCIERO

Alejandra Guevara

GUEVARA & GUTIÉRREZ SC Primitivo Gutiérrez

GUEVARA & GUTIÉRREZ SC

Johanna Karen Herrera Rossel

Juan Carlos Ibañez Pereyra

Jorge Luis Inchauste GUEVARA & GUTIÉRREZ SC

Rodrigo Jiménez-Cusicanqui FERRERE ABOGADOS

Paola Justiniano Arias SANJINÉS & ASOCIADOS— ABOGADOS

Julio César Landívar Castro GUEVARA & GUTIÉRREZ SC Omar Martinez Velasquez AUTORIDAD DE FISCALIZACIÓN Y CONTROL SOCIAL DE ELECTRICIDAD (AE)

Oscar Antonio Plaza Ponte Sosa BURO DE INFORMACIÓN INFOCENTER SA

Tito Quinteros RUSSELL BEDFORD INTERNATIONAL

Joaquín Rodríguez AUTORIDAD DE FISCALIZACIÓN Y CONTROL SOCIAL DE ELECTRICIDAD (AE)

Mariela Rojas Mendieta BURO DE INFORMACIÓN INFOCENTER SA

Sergio Salazar-Arce SALAZAR SALAZAR & ASOCIADOS

Sergio Salazar-Machicado SALAZAR SALAZAR & ASOCIADOS

Sandra Salinas C.R. & F. ROJAS ABOGADOS, MEMBER OF LEX MUNDI

Raúl Sanjinés Elizagoyen SANJINÉS & ASOCIADOS— ABOGADOS

Carla Saracho
WBC ABOGADOS SRL

Jorge N. Serrate WÜRTH BEDOYA COSTA DU RELS ABOGADOS

Diego Tamayo WÜRTH BEDOYA COSTA DU RELS ABOGADOS

A. Mauricio Torrico Galindo QUINTANILLA, SORIA & NISHIZAWA SOC. CIV.

BOSNIA AND HERZEGOVINA

Senad Aganović FERK (REGULATORY COMMISSION FOR ENERGY IN THE FEDERATION OF BOSNIA AND HERZEGOVINA)

Goran Babić

Jasmin Bešo FERK (REGULATORY COMMISSION FOR ENERGY IN THE FEDERATION OF BOSNIA AND HERZEGOVINA)

Bojana Bošnjak-London MARIĆ & CO. LAW FIRM

Mubera Brkovic PWC BOSNIA AND HERZEGOVINA

Jakub Butkovic MOFTER—OFFICE FOR COORDINATION OF PAYMENT SYSTEM IN AGR AND RD

Zlatko Čengić UNIONINVEST D.D.

Berina Coko

Slaven Dizdar MARIĆ & CO. LAW FIRM

Višnja Dizdarević MARIĆ & CO. LAW FIRM

Mehmed Drino EKI D.O.O. ZENICA

Amina Dugum

Feđa Dupovac ADVOKATSKO DRUŠTVO SPAHO D.O.O. SARAJEVO Dina Grebo CHAMBER OF ECONOMY OF SARAJEVO CANTON

Arijana Hadžiahmetović-Softić MARIĆ & CO. LAW FIRM

Hajrudin Hadzimehanović MINISTRY OF FINANCE

Kemal Hadžimusić CHAMBER OF ECONOMY OF SARAJEVO CANTON

Nermina Hadziosmanovich PWC BOSNIA AND HERZEGOVINA

Lejla Hasanović HUSKIC LAW OFFICE

Zijad Hasović KOMORA REVIZORA FBIH

Amir Husić LAGERMAX AED BOSNA I HERZEGOWINA D.O.O.

Nusmir Huskić HUSKIC LAW OFFICE

Emir Ibisevic

DELOITTE ADVISORY

SERVICES D.O.O.

Arela Jusufbasić-Goloman LAWYERS' OFFICE TKALCIC-DULIC, PREBANIC & JUSUFBASIC-GOLOMAN

Harun Kahvedžić

PUBLIC EMPLOYMENT OFFICE

OF ZENICA-DOBOJ CANTON

AND LINIVERSITY IN ZENICA

Selma Kahvedžić REGIONAL HOSPITAL OF ZENICA-DOBOJ CANTON

Nedžada Kapidžić

Amila Karic PKF INTERNATIONAI

Sejda Kruščica-Fejzić JP ELEKTROPRIVREDA BIH PODRUŽNICA ELEKTRODISTRIBUCIJA SARAJEVO

Emil Kučković LRC CREDIT BUREA

Mirsad Madesko ENOVA D.O.O.

Muamer Mahmutovic CHAMBER OF ECONOMY OF SARAJEVO CANTON

Nebojsa Makaric ATTORNEY-AT-LAW OFFICE LAWYERS RUZICA TOPIC, NEBOJSA MAKARIC, SASA TOPIC

Branko Marić MARIĆ & CO. LAW FIRM

Mejrima Memić-Drino PUBLIC EMPLOYMENT OFFICE OF ZENICA-DOBOJ CANTON

Emir Naimkadić JP ELEKTROPRIVREDA BIH PODRUŽNICA ELEKTRODISTRIBUCIJA SARAJEVO

Monija Nogulic FERK (REGULATORY COMMISSION FOR ENERGY IN THE FEDERATION OF BOSNIA AND HERZEGOVINA)

Aida Plivac PWC BOSNIA AND HERZEGOVINA Lejla Popara

Olodar Prebanić LAWYERS' OFFICE TKALCIC-DULIC, PREBANIC & JUSUFBASIC-GOLOMAN

Đorđe Racković CENTRAL BANK OF BOSNIA AND HERZEGOVINA

Predrag Radovanović MARIĆ & CO. LAW FIRM

Branka Rajicic
PRICEWATERHOUSECOOPERS
CONSULTING D.O.O.

Sanja Saf UNIONINVEST D.D.

Hasib Salkić JUMP LOGISTICS D.O.O.

Arjana Selimić JP ELEKTROPRIVREDA BIH PODRUŽNICA ELEKTRODISTRIBUCIJA SARAJEVO

Nihad Sijerčić

Ivona Soce FERK (REGULATORY COMMISSION FOR ENERGY IN THE FEDERATION OF BOSNIA AND HERZEGOVINA)

Emir Spaho

ADVOKATSKO DRUŠTVO

SPAHO D O O SARAJEVO

Mehmed Spaho ADVOKATSKO DRUŠTVO SPAHO D.O.O. SARAJEVO

Selma Spaho Dupova ADVOKATSKO DRUŠTVO SPAHO D.O.O. SARAJEVO

Hamdo Tinjak MINISTRY OF FOREIGN TRADE AND ECONOMIC RELATIONS

Bojana Tkalčić-Djuli LAWYERS' OFFICE TKALCIC-DULIC, PREBANIC & JUSUFBASIC-GOLOMAN

Sasa Topic ATTORNEY-AT-LAW OFFICE LAWYERS RUZICA TOPIC, NEBOJSA MAKARIC, SASA TOPIC

Ružica Topić ATTORNEY-AT-LAW OFFICE LAWYERS RUZICA TOPIC, NEBOJSA MAKARIC, SASA TOPIC

Edin Zametica DERK (STATE ELECTRICITY REGULATORY COMMISSION)

BOTSWANA

BOTSWANA UNIFIED REVENUE SERVICE (BURS)

Gorata Bontle Kgafela

Andrew Chifedi ANDREWS REMOVAL & FREIGHT

One Damane

MODIMO & ASSOCIATES

Vasie Hager PWC BOTSWANA

Akheel Jinabhai DESAI LAW GROUP

Julius Mwaniki Kanja CHIBANDA, MAKGALEMELE & CO. We-Bathu Kwele CHIBANDA, MAKGALEMELE & CO.

Naledi Leepile PWC BOTSWANA

Queen Letshabo RAHIM KHAN & COMPANY

City Mata TECTURA INTERNATIONAL BOTSWANA

Mercia Bonzo Makgalemele CHIBANDA, MAKGALEMELE & CO

Abdool Rahim Mhlanga RAHIM KHAN & COMPANY

Ntandoyakhe Mhlanga RAHIM KHAN & COMPANY

Abel Walter Modimo

Khumo Morupisi KUA MOSI ENTERPRISES PTY 1TD

Petros Mosholombe BOTSWANA POWER CORPORATION

Robert Mpabanga TRANSUNION BOTSWANA (PTY) LTD.

Walter Mushi
COLLINS NEWMAN & CO.

Gasepale Nametso SLIGHT SHIFT PTY. LTD.

Kwadwo Osei-Ofei OSEI-OFEI SWABI & CO.

Fred Phiri DALGLIESH LINDSAY GROUP ARCHITECTS

Karen Phiri ARMSTRONGS ATTORNEYS

Butler Phirie PWC BOTSWANA

Tonderai Ruwambara ARCHITECTS INTERNATIONAL

Hlompho Seikano OSEI-OFEI SWABI & CO.

Piyush Sharma PIYUSH SHARMA ATTORNEYS Moemedi J. Tafa

ARMSTRONGS ATTORNEYS
Girlie Tobedza
CHIRANDA

MAKGALEMELE & CO.
Nilusha Weeraratne
PWC BOTSWANA

BRA7II

ASSOCIAÇÃO NACIONAL DOS EXPORTADORES DE CEREAIS—ANEC

BRAZIL LOG

STIL—SOCIEDADE TÉCNICA DE INSTALAÇÕES LTDA

Ligia A. Riberio RAYES & FAGUNDES ADVOGADOS

Juliana Abreu PRESIDÊNCIA DA REPÚBLICA DO BRASIL

Antônio Aires

Luiz Albieri ALBIERI E ASSOCIADOS

Victor Almeida ROLIM, VIOTTI & LEITE CAMPOS Maria Lúcia Almeida Prado e Silva DEMAREST ADVOGADOS

Flávia Cristina Altério KLA-KOURY LOPES ADVOGADOS

Leila Alves DE LUCA, DERENUSSON, SCHUTTOFF E AZEVEDO ADVOGADOS

Max Amador DE LUCA, DERENUSSON, SCHUTTOFF E AZEVEDO ADVOGADOS

Mariana Amorim Arruda RAYES & FAGUNDES ADVOGADOS

Ivana Amorim de Coelho Bomfim MACHADO, MEYER, SENDACZ E OPICE ADVOGADOS

Luiza Andrade FAVERET | LAMPERT ADVOGADOS

Victor Arantes PWC BRAZIL

Gabriel Araujo GABRIEL SANTOS ARAUJO SOCIEDADE IND. DE ADVOCACIA

Gianvito Ardito
PINHEIRO NETO ADVOGADOS

Thomaz Arruda PINHEIRO NETO ADVOGADOS

Antonia Azambuja MACHADO, MEYER, SENDACZ E OPICE ADVOGADOS

Matheus Azevedo Bastos de Oliveira DEMAREST ADVOGADOS

Josef Azulay BARBOSA, MÜSSNICH & ARAGÃO ADVOGADOS

Bruno Balduccini
PINHEIRO NETO ADVOGADOS

Rodrigo Baraldi dos Santos BARALDI ADVOCACIA EMPRESARIAL

Priscyla Barbosa VEIRANO ADVOGADOS

Thiago Barbosa MACHADO ASSOCIADOS ADVOGADOS E CONSULTORES

Matheus Barcelos BARBOSA, MÜSSNICH & ARAGÃO ADVOGADOS

Sergio Basso AES ELETROPAULO

Leonardo Bastos Carvalho LETECH ENGENHARIA

Júlio Henrique Batista GUERRA E BATISTA ADVOGADOS

Roberto Bekierman FRAGA, BEKIERMAN E CRISTIANO ADVOGADOS

Gilberto Belleza
BELLEZA & BATALHA C.
DO LAGO ARQUITETOS
ASSOCIADOS

Marcello Bernardes
PINHEIRO NETO ADVOGADOS

Angela Berteli JUNTA COMERCIAL DO ESTADO DE SÃO PAULO Camila Biral Vieira da Cunha Martins DEMAREST ADVOGADOS

Rodrigo Bittencourt ULHÔA CANTO, REZENDE E GUERRA-ADVOGADOS

Alexander Blanco de Oliveira WORLD LINE FREIGHT FORWARDER LTDA

Amir Bocayuva Cunha BARBOSA, MÜSSNICH & ARAGÃO ADVOGADOS

Gianluca Borges DE LUCA, DERENUSSON, SCHUTTOFF E AZEVEDO ADVOGADOS

Mellina Bortoli Caliman
PINHEIRO NETO ADVOGADOS

Diana Braga Nascimento Toscani BRAGA NASCIMENTO F 7IIIO I AW FIRM

Leonardo Brandão EY SERVIÇOS TRIBUTÁRIOS SS

Natalia Brasil Correa da Silva

Natalia Brassaloti VELLA PUGLIESE BUOSI GUIDONI

Lycia Braz Moreira FRAGA, BEKIERMAN E CRISTIANO ADVOGADOS

Lucas Bretones
PINHEIRO NETO ADVOGADOS

Sergio Bronstein
VEIRANO ADVOGADOS

João Henrique Brum DOMINGES E. PINHO CONTADORES

Marcus Brumano

DEMAREST ADVOGADOS

Frederico Buosi VELLA PUGLIESE BUOSI GUIDONI

Renata C. de Oliveira RAYES & FAGUNDES ADVOGADOS

Luciana Cabral MAZARS BRASIL

Murilo Caldeira Germiniani MACHADO, MEYER, SENDACZ E OPICE ADVOGADOS

Raíssa Campelo
PINHEIRO NETO ADVOGADOS

Renato Canizares

DEMAREST ADVOGADOS

Luiz Henrique Capeli BRAZILIAN ELECTRICITY REGULATORY AGENCY (ANEEL)

Angelino Caputo e Oliveira *ABTRA*—*ASSOCIAÇÃO BRASILEIRA DE TERMINAIS E RECINTOS*

Alexandre de Carvalho

Caroline Carvalho
PWC BRAZIL

Roberto Castro MACHADO, MEYER, SENDACZ E OPICE ADVOGADOS

José Chão CONSELHO REGIONAL DE ENGENHARIA DO ESTADO DE SAO PAULO

Décio Claro ADM DO BRASIL LTDA Fabiano Coelho RECEITA FEDERAL DO BRASIL

Ricardo E. Vieira Coelho PINHEIRO NETO ADVOGADOS

Roberta Coelho de Souza Batalha DEMAREST ADVOGADOS

Vivian Coelho dos Santos Breder ULHÔA CANTO, REZENDE

E GUERRA-ADVOGADOS
Celso Contin

ARAÚJO E POLICASTRO ADVOGADOS

Luiz Felipe Cordeiro CHEDIAK, LOPES DA COSTA, CRISTOFARO, MENEZES CÔRTES ADVOGADOS

Marcel Cordeiro PWC BRAZIL

Bernardo Costa VEIRANO ADVOGADOS

Pedro Costa BARBOSA, MÜSSNICH & ARAGÃO ADVOGADOS

Francisco Coutinho PINHEIRO GUIMARÃES ADVOGADOS

Bruno Henrique Coutinho de Aguiar RAYES & FAGUNDES ADVOGADOS

Maria Cibele Crepaldi Affonso dos Santos COSTA E TAVARES PAES SOCIEDADE DE ADVOGADOS

Marcelo Leonardo Cristiano FRAGA, BEKIERMAN E CRISTIANO ADVOGADOS

Camilla Cunha BARBOSA, MÜSSNICH & ARAGÃO ADVOGADOS

Giovana Cunha JUNTA COMERCIAL DO ESTADO DE SÃO PAULO

Rodrigo da Costa Dantas

Carlos da Costa e Silva Filho VIEIRA, REZENDE E GUERREIRO ADVOGADOS

Pedro da Cunha e Silva de Carvalho VELLA PUGLIESE BUOSI GUIDONI

Juliana da Silva DE LUCA, DERENUSSON, SCHUTTOFF E AZEVEDO ADVOGADOS

Gustavo Dalbosco COSTA E TAVARES PAES SOCIEDADE DE ADVOGADOS

Orlando Dalcin PWC BRAZIL

Sergio de Aguiar SHEARMAN & STERLING LLP

João Luis Ribeiro de Almeida DEMAREST ADVOGADOS

Luis Rodrigo de Almeida VISEU CUNHA ORICCHIO ADVOGADOS

Raphael De Campos Martins PINHEIRO GUIMARÃES ADVOGADOS

Rodrigo de Castro VEIRANO ADVOGADOS Otavio Augusto De Farias Carratu GUERRA E BATISTA ADVOGADOS

Carlos De Jesus GOVERNO FEDERAL

João Claudio De Luca Junior DE LUCA, DERENUSSON, SCHUTTOFF E AZEVEDO ADVOGADOS

Auro de Moraes CONSELHO REGIONAL DE ENGENHARIA DO ESTADO DE SAO PAULO

Beatriz Gross Bueno de Moraes Gomes de Sá DE VIVO, WHITAKER E CASTRO ADVOGADOS

Daniela de Pontes Andrade LOBO & DE RIZZO ADVOGADOS

Gabriela Dell Agnolo de Carvalho ZEIGLER E MENDONÇA DE BARROS SOCIEDADE DE ADVOGADOS (ZMB)

Gilberto Deon Corrêa Junior SOUTO, CORREA, CESA, LUMMERTZ & AMARAL ADVOGADOS

Eduardo Depassier LOESER E PORTELA ADVOGADOS

Claudia Derenusson Riedel DE LUCA, DERENUSSON, SCHUTTOFF E AZEVEDO ADVOGADOS

Cristiano Dias COSTA E TAVARES PAES SOCIEDADE DE ADVOGADOS

Giselle Dias Rodrigues Oliveira de Barros

Wagner Douglas Dockhorn

Murilo Domene DEMAREST ADVOGADOS

José Ricardo dos Santos Luz Júnior BRAGA NASCIMENTO E ZILIO LAW FIRM

Kledson Cesar dos Santos Turra CONSELHO REGIONAL DE ENGENHARIA E AGRONOMIA DE SÃO PAULO

Leticia Duek CHEDIAK, LOPES DA COSTA, CRISTOFARO, MENEZES CÔRTES ADVOGADOS

Brigida Melo e Cruz Gama Filho PINHEIRO NETO ADVOGADOS

Maria Edith Dos Santos CONSELHO REGIONAL DE ENGENHARIA DO ESTADO DE SAO PAULO

Marcelo Elias PINHEIRO GUIMARÃES ADVOGADOS

Bruna Esch BARBOSA, MÜSSNICH & ARAGÃO ADVOGADOS

Gabriel Esteves MACHADO, MEYER, SENDACZ E OPICE ADVOGADOS

João Paulo F.A. Fagundes RAYES & FAGUNDES ADVOGADOS

Vanessa Felício VEIRANO ADVOGADOS Carlos Fernando Brasil Chaves

Hanna Ferraz PWC BRAZIL

Marilia Ferreira de Miranda TABELIÁ DE NOTAS E PROTESTO DE SANTA BRANCA

Gabriella Ferreira do Nascimento

Guilherme Filardi DE LUCA, DERENUSSON, SCHUTTOFF E AZEVEDO ADVOGADOS

Nadio Filho SMX LOGISTICS

Alessandra Fonseca de Morais PINHEIRO NETO ADVOGADOS

Julian Fonseca Peña Chediak CHEDIAK, LOPES DA COSTA, CRISTOFARO, MENEZES CÔRTES ADVOGADOS

Luiz Carlos Fraga FRAGA, BEKIERMAN E CRISTIANO ADVOGADOS

Rafael Gagliardi DEMAREST ADVOGADOS

Joseph Harry Eloi Gallardetz Neto DEMAREST ADVOGADOS

Lucia Garbuglio COSTA E TAVARES PAES SOCIEDADE DE ADVOGADOS

Rodrigo Garcia da Fonseca FONSECA E SALLES LIMA ADVOGADOS ASSOCIADOS

Daniel Giacomini BRAGA NASCIMENTO E ZILIO LAW FIRM

Wilson Gimenez DATAMÉTODO GESTÃO CONTÁBIL SS LTDA

Luiz Marcelo Góis BARBOSA, MÜSSNICH & ARAGÃO ADVOGADOS

Uipiquer Gomes
MAZARS BRASIL

Amanda Gomide
MACHADO ASSOCIADOS
ADVOGADOS E CONSULTORES

Diógenes Gonçalves PINHEIRO NETO ADVOGADOS

Renata Gonçalves
HALLIBURTON PRODUTOS LTDA
Willian Gonçalves Ribeiro

PINHEIRO NETO ADVOGADOS Natália Alves Graton

DEMAREST ADVOGADOS Eduardo Ferraz Guerra GUERRA E BATISTA

ADVOGADOS

Marco Guerra KÖNIG DO BRASIL CARGA INTERNACIONAL LTDA

Raphael Guerra KÖNIG DO BRASIL CARGA INTERNACIONAL LTDA

Antonio Carlos Guidoni Filho VELLA PUGLIESE BUOSI GUIDONI

Andrey Guimarães Duarte

Luiza Heck CASTRO, BARROS, SOBRAL, GOMES ADVOGADOS

Luis Hiar LEFOSSE ADVOGADOS Flavio Kelner RAF ARQUITETURA E PLANFIAMENTO LTDA

William Kim SHEARMAN & STERLING LLP

Breno Kingma VIEIRA, REZENDE E GUERREIRO ADVOGADOS

Fernando Koury Lopes KLA-KOURY LOPES ADVOGADOS

Laila Kurati SERASA SA

Everaldo Lacerda 8º OFÍCIO DE NOTAS

Sergio André Laclau VEIRANO ADVOGADOS

Daniel Lago Rodrigues REGISTRO DE IMÓVEIS DE TABOÃO DA SERRA

Claudio Lampert FAVERET | LAMPERT ADVOGADOS

André Laza MACHADO ASSOCIADOS ADVOGADOS E CONSULTORES

José Augusto Leal CASTRO, BARROS, SOBRAL, GOMES ADVOGADOS

André Leão COSTA E TAVARES PAES SOCIEDADE DE ADVOGADOS

Alexandre Leite Ribeiro do Valle

VM&L SOCIEDADE DE ADVOGADOS Charles Lenzi

AES ELETROPAULO

Karina Lerner BARBOSA, MÜSSNICH & ARAGÃO ADVOGADOS

Caio Lima LEFOSSE ADVOGADOS

Rafael Lins e Silva Nascimento COSTA E TAVARES PAES SOCIEDADE DE ADVOGADOS

Maury Lobo de Athayde CHAVES, GELMAN, MACHADO, GILBERTO E BARBOZA

Letícia Lucas BARALDI ADVOCACIA EMPRESARIAL

Marina Maccabelli DEMAREST ADVOGADOS

Tiago Machado Cortez KLA-KOURY LOPES ADVOGADOS

Pedro Maciel LEFOSSE ADVOGADOS

Sandro Maciel Carvalho

Lucilena Madaleno EY SERVIÇOS TRIBUTÁRIOS SS

Renato G.R. Maggio MACHADO, MEYER, SENDACZ E OPICE ADVOGADOS

Gláucia Mara Coelho MACHADO, MEYER, SENDACZ E OPICE ADVOGADOS

Johnatan Maranhão PINHEIRO NETO ADVOGADOS

Manuel Marinho
PWC BRAZIL

Demades Mario Castro

Ana Marra EY SERVIÇOS TRIBUTÁRIOS SS Renata Martins de Oliveira MACHADO, MEYER, SENDACZ F OPICE ADVOGADOS

Estêvão Massumi Takemura CONSELHO REGIONAL DE ENGENHARIA DO ESTADO DE SAO PAULO

Roberta R. Matheus C. Lobo LEFOSSE ADVOGADOS

Gisela Mation
MACHADO, MEYER, SENDACZ
E OPICE ADVOGADOS

Eduardo Augusto Mattar PINHEIRO GUIMARÃES ADVOGADOS

Gustavo Mattos VELLA PUGLIESE BUOSI GUIDONI

Marcelo Mattos VEIRANO ADVOGADOS

Davi Medina Vilela VIEIRA, REZENDE E GUERREIRO ADVOGADOS

Fabíola Meira de Almeida Santos BRAGA NASCIMENTO E 71110 I AW FIRM

Aloysio Meirelles de Miranda ULHÔA CANTO, REZENDE E GUERRA-ADVOGADOS

Adlilon Melo PWC BRAZIL

Adriano Mendes ASSIS E. MENDES ADVOGADOS

Camila Mendes Vianna Cardoso KINCAID | MENDES VIANNA ADVOGADOS

Luis Gustavo Miranda ROLIM, VIOTTI & LEITE CAMPOS

Sartori Molino CONSELHO REGIONAL DE ENGENHARIA DO ESTADO DE SAO PAULO

Leonardo Monçores ASSOCIAÇÃO DOS REGISTRADORES IMOBILIÁRIOS DO RIO DE JANEIRO

Everton Gabriel Monezzi BRAGA NASCIMENTO E ZILIO LAW FIRM

Álvaro Moraes TRANSBRASA

Guilherme Mota MACHADO, MEYER, SENDACZ E OPICE ADVOGADOS

Luciana Moura Lima LOBO & DE RIZZO ADVOGADOS

lan Muniz VEIRANO ADVOGADOS

Fernanda Nakada LOESER E PORTELA ADVOGADOS

Marcelo Natale
DELOITTE TOUCHE TOHMATSU

Jorge Nemr LEITE, TOSTO E BARROS

Rosy Nery Guimarães RN ARQUITETURA

Walter Nimir ZEIGLER E MENDONÇA DE BARROS SOCIEDADE DE ADVOGADOS (ZMB) Sofia Nobrega Reato

Antonio Henrique Noronha FAVERET | LAMPERT ADVOGADOS

Vitor Novo LEITE, TOSTO E BARROS

Renata O. de Cavalcante RAYES & FAGUNDES ADVOGADOS

Michael O'Connor GUERRA E BATISTA ADVOGADOS

Evany Oliveira PWC BRAZIL

Felipe Oliveira VEIRANO ADVOGADOS

João Oliveira VEIRANO ADVOGADOS

Lidia Amalia Oliveira Ferranti VM&L SOCIEDADE DE ADVOGADOS

Eduardo Ono Terashima DEMAREST ADVOGADOS

David Orsini BARALDI ADVOCACIA EMPRESARIAL

Rogério Rabelo Peixoto BANCO CENTRAL DO BRASIL

Glauco Eduardo Pereira Cortez CONSELHO REGIONAL DE ENGENHARIA E AGRONOMIA DE SÃO PAULO

Marcio Pereira Filho COSTA E TAVARES PAES SOCIEDADE DE ADVOGADOS

Nivio Perez dos Santos NEW-LINK COM. EXT. LTDA

Claudio Pieruccetti VIEIRA, REZENDE E GUERREIRO ADVOGADOS

Antonio Claudio Pinto da Fonseca CONSTRUTORA MG LTDA

Renata Pisaneschi MACHADO ASSOCIADOS ADVOGADOS E CONSULTORES

Cássia Pizzotti DEMAREST ADVOGADOS

Renato Poltronieri

DEMAREST ADVOGADOS

Durval Araulo Portela Filho PWC BRAZIL

Tiago Porto VEIRANO ADVOGADOS

Antonio Celso Pugliese VELLA PUGLIESE

BUOSI GUIDONI Ana Paula Rabello FAVERET | LAMPERT

ADVOGADOS

Ronaldo Rayes

RAYES & FAGUNDES

ADVOGADOS

Matheus Rector

PINHFIRO GUIMARĀFS

ADVOGADOS

Marília Rennó CHEDIAK, LOPES DA COSTA, CRISTOFARO, MENEZES CÔRTES ADVOGADOS

Elisa Rezende VEIRANO ADVOGADOS

Ligia Ribeiro RAYES & FAGUNDES ADVOGADOS Laura Ribeiro Vissotto

Luis Fernando Riskalla LEITE, TOSTO E BARROS ADVOGADOS

Guilherme Rizzo Amaral VEIRANO ADVOGADOS

Henrique Rodrigues Cima LOBO & DE RIZZO ADVOGADOS

Fabiana Rodrigues da Fonseca RAYES & FAGUNDES ADVOGADOS

Maria João Rolim ROLIM, VIOTTI & LEITE CAMPOS

José Luiz Rossi SERASA SA

Luciano Rossi PINHEIRO NETO ADVOGADOS

Gustavo Rotta

DELOITTE TOUCHE TOHMATSU

Luis Augusto Roux Azevedo DE LUCA, DERENUSSON, SCHUTTOFF E AZEVEDO ADVOGADOS

Jorge Roylei Kou VELLA PUGLIESE BUOSI GUIDONI

Petrus Ruff PWC BRAZIL

BANCO CENTRAL DO BRASIL

Heber Sacramento PINHEIRO GUIMARÃES ADVOGADOS

Isabela Salhani Ferrari MACHADO, MEYER, SENDACZ E OPICE ADVOGADOS

Cristina Salvador BARALDI ADVOCACIA EMPRESARIAL

Rodrigo Sanchez

Franklin Santos ADM DO BRASIL LTDA

Priscilla Saraiva ULHÔA CANTO, REZENDE E GUERRA-ADVOGADOS

Denis Sarak BRAGA NASCIMENTO E ZILIO LAW FIRM

João Felipe Sartini FAVERET | LAMPERT ADVOGADOS

Fabiana Schiavon

Julia Schulz Rotenberg DEMAREST ADVOGADOS

Sabine Schuttoff

DE LUCA, DERENUSSON,
SCHUTTOFF E AZEVEDO
ADVOGADOS

Erik Sernik VELLA PUGLIESE BUOSI GUIDONI

Juliane Serrano EY SERVIÇOS TRIBUTÁRIOS SS

Donizetti Antonio Silva DAS CONSULTORIA

Antonio Laercio Silva Rehem PRESIDÊNCIA DA REPÚBLICA FEDERATIVA DO BRASIL

Michel Siqueira Batista VIEIRA, REZENDE E GUERREIRO ADVOGADOS Isadora Soares de Almeida Varella CHAVES, GELMAN, MACHADO,

GILBERTO E BARBOZA
Eduardo de Abreu Sodré
RAYES & FAGUNDES

Lívia Sousa Borges Leal DEMAREST ADVOGADOS

ADVOGADOS

Walter Stuber WALTER STUBER CONSULTORIA JURÍDICA

Adriano Sutto VEIRANO ADVOGADOS

Rodrigo Takano MACHADO, MEYER, SENDACZ E OPICE ADVOGADOS

Celina Teixeira 18° OFICIO DE NOTAS

Rodrigo Teixeira LOBO & DE RIZZO ADVOGADOS

Verônica Teixeira
PWC BRAZIL

Paulo Teixeira Fernandes ROLIM, VIOTTI & LEITE CAMPOS

Carlos Augusto Texeira da Silva

Gisele Trindade VELLA PUGLIESE BUOSI GUIDONI

Juliana Turini VELLA PUGLIESE BUOSI GUIDONI

Ticiana Valdetaro Bianchi Ayala CHEDIAK, LOPES DA COSTA, CRISTOFARO, MENEZES CÔRTES ADVOGADOS

Luiz Fernando Valente De Paiva

PINHEIRO NETO ADVOGADOS
Christiane Valese
RAYES & FAGUNDES
ADVOGADOS

Beatriz Vasconcellos PWC BRAZIL

Ronaldo C. Veirano VEIRANO ADVOGADOS

Maria Tereza Vellano
AES ELETROPAULO
Ademilson Viana

DEMAREST ADVOGADOS Marcelo Viegas MAR & MAR ENGENHARIA

Victoria Villela Boacnin
PINHEIRO NETO ADVOGADOS

Eduardo Vital Chaves RAYES & FAGUNDES ADVOGADOS

Rafael Vitelli Depieri José Carlos Wahle VEIRANO ADVOGADOS

Flavio Yoshida Rayes & Fagundes Advogados

BRUNFI DARUSSAI AM

ARKITEK IBRAHIM BDO CHARTERED

ACCOUNTANTS BRUNEI
Zainon Abang
LANDS DEPARTMENT,
MINISTRY OF DEVELOPMENT

Amiruddin Abdul Aziz

Nur Shahreena Abdullah TABUNG AMANAH PEKERJA

Saharana Ahmad LANDS DEPARTMENT, MINISTRY OF DEVELOPMENT

Hajah Norajimah Haji Aji DEPARTMENT OF LABOR, MINISTRY OF HOME AFFAIRS

Erma Ali Rahman REGISTRY OF COMPANIES & BUSINESS NAMES

Ekaterina Azizova HEALY CONSULTANTS GROUP PLC

Nadiah Azmansham ENERGY AND INDUSTRY DEPARTMENT

Mohammed Roaizan bin Haji Johari *AUTORITI MONETARI BRUNEI DARUSSALAM*

Kasmat Bin Hj Kaling NBT (BRUNEI)

Mahri Bin Hj Latif

GEMILANG LATIF ASSOCIATES

Jonathan Cheok
CHEOK ADVOCATES
& SOLICITORS

Pohin Chook

Danny Chua BRUNEI TRANSPORTING COMPANY

Wong Chung Hong W. CHUNG HONG SDN BHD

Saiful Adilin Edin REGISTRY OF COMPANIES & BUSINESS NAMES

Nina Jasmine Haji Bahrin AUTORITI MONETARI BRUNEI DARUSSALAM

Norzanah Hambali LANDS DEPARTMENT, MINISTRY OF DEVELOPMENT

Hj Abdullah Hj Ahmad ABDULLAH AHMAD ARCHITECTS

Hjh Siti Radhiah Hj Mohd Yusof *AUTORITI MONETARI*

BRUNEI DARUSSALAM Norizzah Hazirah Hj Awg

Hussin DEPARTMENT OF LABOR, MINISTRY OF HOME AFFAIRS

Zuleana Kassim LEE CORPORATEHOUSE ASSOCIATES

Farah Kong AUTORITI MONETARI BRUNEI DARUSSALAM

Kin Chee Lee LEE CORPORATEHOUSE ASSOCIATES

Simon Leong LKA KONSULT SDN BHD

Kathy Lim C H WILLIAMS TALHAR

& WONG SDN BHD
Kelvin Lim

REIVIN LIM RIDZLAN LIM ADVOCATES & SOLICITORS

Muhammad Billy Lim Abdul Aziz *ARKITEK REKAJAYA*

Adhfarul Maz Adanan TABUNG AMANAH PEKERJA Ghazalin Mokti LANDS DEPARTMENT, MINISTRY OF DEVELOPMENT

Harold Ng CCW PARTNERSHIP

Ahmad Norhayati SEPAKAT SETIA PERUNDING ENGINEERING CONSULTANT

Andrew Ong Teck Wee CCW PARTNERSHIP

E-Rue Peng

Dayang Hajah Rahayu Dato Paduka Haji Abdul Razak DARUSSALAM ASSETS SDN BHD

Veronica K. Rajakanu ZULS PARTNERS LAW OFFICE

Wong Shu Ah
BMS ENGINEERING &
PARTNERS SDN BHD

Yvonne Sim

Shran Singh
GLAMCO AVIATION SDN

Aidah Suleiman AUTORITI MONETARI BRUNEI DARUSSALAM

Bernard Tan Thiam Swee

Amanda Ting Ting Tiu Pheng

ARKITEK TING Cecilia Wong TRICOR (B) SDN BHD

Relinda Yeo

Soon Teck Yu PETAR PERUNDING SDN BHD

Zulina Zainal Abidin ROYAL CUSTOMS AND EXCISE DEPARTMENT

BULGARIA

Svetlin Adrianov PENKOV, MARKOV & PARTNERS

Venelin Aleksiev LEGALEX LAW OFFICE

Petko Angelov

GUGUSHEV & PARTNERS
Stefan Angelov
V CONSULTING BULGARIA

Martin Atanasov SOFIA MUNICIPALITY

Ina Bankovska
KINKIN & PARTNERS

Anelia Batleva LEGALEX LAW OFFICE

Mileslava Bogdanova-Misheva TSVETKOVA BEBOV KOMAREVSKI

Svilena Bogdantchova ORBIT

Christopher Christov PENEV LLP

Nikolay Cvetanov PENKOV, MARKOV & PARTNERS

Ralitza Damyanova DELCHEV & PARTNERS LAW FIRM

Maria Danailova DANAILOVA, TODOROV AND PARTNERS LAW FIRM

Emil Delchev DELCHEV & PARTNERS LAW FIRM Kostadinka Deleva GUGUSHEV & PARTNERS

Valeria Dieva KALAIDJIEV & GEORGIEV

George Dimitrov

DIMITROV, PETROV & CO.

Alexandra Doytchinova SCHOENHERR

Silvia Dulevska
BUI GARIAN NATIONAL BANK

Genadi Enchev BULGARIAN ASSOCIATION OF SHIP BROKERS AND AGENTS

Zornitsa Genova CEZ DISTRIBUTION BULGARIA AD, MEMBER OF CEZ GROUP

Ralitsa Gougleva

DJINGOV, GOUGINSKI,

KYUTCHUKOV & VELICHKOV

Katerina Gramatikova

DOBREV & LYUTSKANOV

Anastasiya Grunova TSVETKOVA BEBOV KOMAREVSKI

Hristian Gueorguiev

DINOVA RUSEV & PARTNERS

Stefan Gugushev
GUGUSHEV & PARTNERS

Orlin Hadjiiski PWC BULGARIA

Hristina Hristova DHL EXPRESS BULGARIA

Velyana Hristova PENKOV, MARKOV & PARTNERS

Krasimira Ignatova PWC BULGARIA

lliya lliev PRIMORSKA AUDIT COMPANY—MEMBER OF RUSSELL BEDFORD INTERNATIONAL

Ginka Iskrova

Rossen Ivanov ARSOV, NATCHEV, GANEVA

Miglena Ivanova PWC BULGARIA

Vesela Kabatliyska DINOVA RUSEV & PARTNERS

Angel Kalaidjiev KALAIDJIEV & GEORGIEV

Mina Kapsazova PWC BULGARIA

Desislava Karpulska PWC BULGARIA

Ivelin Kiosev ELECTROGETZ LTD.

Hristina Kirilova KAMBOUROV & PARTNERS

Violeta Kirova BOYANOV & CO.

Rebeka Kleytman WOLF THEISS Nikolay Kolev

BOYANOV & CO. Rada Koleva PWC BULGARIA

Ilya Komarevski TSVETKOVA BEBOV KOMAREVSKI

Yavor Kostov ARSOV, NATCHEV, GANEVA Yordan Kostov YORDAN KOSTOV LAW OFFICE

Zisis Kotsias

Dilyana Krasteva DINOVA RUSEV & PARTNERS

Boris Krastevitch DANAILOVA, TODOROV AND PARTNERS LAW FIRM

Stephan Kyutchukov DJINGOV, GOUGINSKI, KYUTCHUKOV & VELICHKOV

Teodora Lalova PENEV LLP

Nina Lazarova REGISTRY AGENCY OF BULGARIA

Jordan Manahilov
BULGARIAN NATIONAL BANK

Ivan Marinov

DELCHEV & PARTNERS

I AW FIRM

Elena Marinova

BUI GARIAN NATIONAL BANK

Magi Markova SBA BULGARIAN LTD.

Dimitrinka Metodieva GUGUSHEV & PARTNERS

Slavi Mikinski LEGALEX LAW OFFICE

Yordan Minkov DINOVA RUSEV & PARTNERS

Yordanka Mravkova REGISTRY AGENCY OF BUI GARIA

Vladimir Natchev ARSOV, NATCHEV, GANEVA

Yordan Naydenov BOYANOV & CO.

Hristo Nihrizov

DIMITROV, PETROV & CO.

Alexander Nikolov ORBIT

Elitsa Nikolova-Dimitrova

Nadezhda Palankova GUGUSHEV & PARTNERS

Maria Pashalieva PENKOV, MARKOV & PARTNERS

Ilian Petkov

Teodora Popova PENEV LLP

Bozhko Poryazov DELCHEV & PARTNERS LAW FIRM

Ivan Punev
DJINGOV, GOUGINSKI,
KYUTCHUKOV & VELICHKOV

Nikolay Radev KINKIN & PARTNERS

Silvia Ribanchova SCHOENHERR

Konstantin Rizov GYUROV & RIZOV LAW OFFICE

Milen Rusev

DINOVA RUSEV & PARTNERS

Andrea Ruzheva

SOFIA MUNICIPALITY

Aneta Sarafova

DANAILOVA, TODOROV

AND PARTNERS LAW FIRM

Boiko Sekiranov SOFIA MUNICIPALITY

Julian Spassov MCGREGOR & PARTNERS

Krum Stanchev ELIA PLC

Pencho Stanchev DIMITROV, PETROV & CO.

Nina Stoeva LEGALEX LAW OFFICE

Roman Stoyanov PENKOV, MARKOV & PARTNERS

Donka Stoyanova DIMITROV, PETROV & CO.

Vessela Tcherneva-Yankova V CONSULTING BULGARIA

Yordan Terziev

ARSOV. NATCHEV. GANEVA

Aleksandrina Terziyska

GUGUSHEV & PARTNERS

Kaloyan Todorov

DANAILOVA, TODOROV

AND PARTNERS LAW FIRM

Svilen Todorov
TODOROV & DOYKOVA
LAW FIRM

Toma Tomov

DOBREV & LYUTSKANOV

Dilyana Tsoleva

KIŃKIN & PARTNERS Georgi Tzvetkov DJINGOV, GOUGINSKI, KYUTCHUKOV & VELICHKOV

Jasmina Uzova WOLF THEISS

Miroslav Varnaliev
UNIMASTERS LOGISTICS PLC

Mariana Velichkova TSVETKOVA BEBOV KOMAREVSKI

Nedyalka Vylcheva

DELCHEV & PARTNERS

I AW FIRM

Monika Yaneva KALAIDJIEV & GEORGIEV

lliyana Zhoteva REGISTRY AGENCY OF BUI GARIA

BURKINA FASO

BCEAO

CABINET KAM ET SOME CREDITINFO VOLO

Pierre Abadie

CARINET PIERRE ARADIE

Arsène Bazi AB ENERGIE Boukary Boly SOCIÉTÉ D'EXPORTATION

DU FASO (SEFA)
Dieudonne Bonkoungou
SCPA THEMIS-B

Vincent Kabore DIRECTION DES GREFFES MINISTÈRE DE LA JUSTICE, DES DROITS HUMAINS ET DE LA PROMOTION CIVIQUE

Sansan Césaire Kambou CABINET D'ARCHITECTURE AGORA BURKINA

Armand Kpoda SCPA THEMIS-B Eloi Nombré UNION NATIONALE DES PRODUCTEURS D'ANACARDE

Mamadou Ouattara CHAMBRE DE COMMERCE ET D'INDUSTRIE DU BURKINA FASO (CCI BF)

André Ouedraogo CABINET BONKOUNGOU

Madina Ouedraogo BUREAU D'ASSISTANCE À LA CONSTRUCTION (BAC) SARL

Martin Ouedraogo UNION INTERNATIONALE DE NOTARIAT

N. Henri Ouedraogo DIRECTION GÉNÉRALE DES IMPÔTS

Oumarou Ouedraogo CABINET OUEDRAOGO

Thierry Ismael Ouedraogo DIRECTION GÉNÉRALE DU TRÉSOR ET DE LA COMPTABILITÉ PUBLIQUE

Yassia Ouedraogo UCOBAM

Roger Omer Ouédraogo ASSOCIATION PROFESSIONNELLE DES TRANSITAIRES & COMMISSIONNAIRES EN DOUANE AGRÉES

Sawadogo W. Pulchérie MINISTÈRE DE LA JUSTICE— TRIBUNAL D'INSTANCE DE OUAGADOUGOU

Hermann Lambert Sanon GROUPE HAGE

Boureima Sawadogo CABINET SANOU SOUNGALO

Moussa Ousmane Sawadogo DIRECTION GÉNÉRALE DES IMPÔTS

Abdoul Aziz Son CABINET PIERRE ABADIE

Hyppolite Tapsoba MINISTÈRE DE LA JUSTICE— TRIBUNAL D'INSTANCE DE OUAGADOUGOU

Alassane Tiemtore AUTORITÉ DE RÉGULATION DU SOUS-SECTEUR DE L'ELECTRICITÉ (ARSE)

Aude Andrée Marie Toé CABINET D'AVOCATS ME FRANCELINE TOÉ-BOUDA

Franceline Toé-Bouda CABINET D'AVOCATS ME FRANCELINE TOÉ-BOUDA

Yacouba Traoré COMMUNE DE OUAGADOUGOU

Bouba Yaguibou SCPA YAGUIBOU & ASSOCIÉS

BURUNDI

AGENCE DE PROMOTION DES INVESTISSEMENTS

Cyprien Bigirimana MINISTÈRE DE LA JUSTICE

Adolphe Birehanisenge *PSD*

Jean-Marie Bukware GUICHET UNIQUE DE CRÉATION D'ENTREPRISE

Léonard Gacuko MINISTÈRE DE LA JUSTICE Joseph Gitonyotsi

Ange-Dorine Irakoze
RUBEYA & CO. ADVOCATES

Brice Irakoze
TRUST JURIS CHAMBERS

Richard Kaderi AFRICAN PROMOTION COMPANY (APROCO)

Josélyne Kaneza BURUNDI LEGAL SPACE

Désiré Manirakiza CONSORTIUM DES COOPÉRATIVES DE CAFÉICULTEURS (COCOCA)

Ben Ali Massoundi BGMB

Anatole Miburo CABINET DE MAÎTRE ANATOLE MIBURO

Vera Mutoni TRUST JURIS CHAMBERS

Yvan Mutoni TRUST JURIS CHAMBERS

Horace Ncutiyumuheto NCUTI LAW FIRM & CONSULTANCY

Adelaïde Ndayirorere BANQUE DE LA RÉPUBLIQUE DU BURUNDI

Désiré Ndayizeye

Francoise Ngozirazana SOGESTAL

Samuel Nibitanga SOGESTAL KIRIMIRO

Emery Ninganza CHRISTIAN AID

Régine-Mireille Niyongabo RUBEYA & CO. ADVOCATES

Audace Niyonzima OFFICE BURUNDAIS DES RECETTES

Elliot Njejimana TRUST JURIS CHAMBERS

Laurent Nkurikiye BUCOFCO

Janvier Nsengiyumva J&P GENERAL COMPANY

Gilbert Ntiyankundiye GCFA

Patrick-Didier Nukuri BURUNDI LEGAL SPACE

Déogratias Nzemba AVOCAT À LA COUR

Hubert Jacques Nzigamasabo ABUTIP

Willy Rubeya RUBEYA & CO. ADVOCATES

Benjamin Rufagari GPO PARTNERS BURUNDI, A CORRESPONDENT FIRM OF DELOITTE

Fabien Segatwa
ETUDE ME SEGATWA

Gabriel Sinarinzi
CABINET ME GABRIEL SINARINZI

CABO VERDE

Tiago Albuquerque Dias DELOITTE

Bruno Andrade Alves PWC PORTUGAL José Manuel Andrade NÚCLEO OPERACIONAL DA SOCIEDADE DE INFORMAÇÃO

Luís Filipe Bernardo

Constantino Cabral MTCV CABO VERDE

Susana Caetano PWC PORTUGAL

Paulo Câmara SÉRVULO & ASSOCIADOS

llídio Cruz ILIDIO CRUZ & ASSOCIADOS—SOCIEDADE DE ADVOGADOS RL

Paulo David UBAGO GROUP— FRESCOMAR, SA

Manuel de Pina SAMP—SOCIEDADES DE ADVOGADOS

Daniel Delgado INLOGISTICS—AGÊNCIA DE NAVEGAÇÃO E TRANSITÁRIOS SA

Dúnia Delgado PWC PORTUGAL

Jorge Lima Delgado Lopes CONSULTOR GOVERNAÇÃO ELETRÓNICA

Amanda Fernandes ILIDIO CRUZ & ASSOCIADOS—SOCIEDADE DE ADVOGADOS RL

Brites Fernandes
PMAR CABO VERDE

Solange Furtado Sanches SF&LB, SOCIEDADE DE ADVOGADOS, RL

Tomás Garcia Vasconcelos DELOITTE

Joana Gomes Rosa ADVOCACIA—CONSULTORIA

António Gonçalves CV LEXIS ADVOGADOS

Ana Cristina Hopfer Almada D. HOPFFER ALMADA & ASSOCIADOS

Avdesh Kumar JMD TRADING, LDA

Mirco Lima PISO—SOC. DE IMOBILIÁRIA E CONTRUÇÕES, LDA

Teresa Livramento Monteiro DULCE LOPES, SOLANGE LISBOA RAMOS, TERESA LIVRAMENTO MONTEIRO-SOCIEDADE DE ADVOGADOS

Ana Cristina Lopes Semedo BANCO DE CABO VERDE

João Medina EDGE—INTERNATIONAL LAWYERS

Wanderleya Nascimento SAMP—SOCIEDADES DE ADVOGADOS Alexandra Nunes

PWC PORTUGAL

João Pereira FPS

Luis Quinta BINTER CABO VERDE, SA

Rita Ramos LAND REGISTRY

Rafael Rocha Fernandes MUNICIPALITY OF PRAIA José Rui de Sena AGÊNCIA DE DESPACHO ADUANEIRO FERREIRA E SENA LDA

Lanre Smith BOM SPEC, LDA Armindo Sousa

José Spinola FPS

Frantz Tavares
INOVE—CONSULTORES
EMPRESARIAIS

Liza Vaz DIREÇÃO NACIONAL DE RECEITAS DO ESTADO

Leendert Verschoor PWC PORTUGAL

CAMBODIA

SCIARONI & ASSOCIATES

TROIS S (CAMBODGE)
LOGISTICS SOLUTION

Seng Bun Huy
MAR ASSOCIATES

Buth Bunsayha ACLEDA BANK PLC

Michel Cassagnes

ARCHETYPE GROUP CAMBODIA

Sokpheng Chao

Eaknguon Chea

Phanin Cheam MUNICIPALITY OF PHNOM PENH BUREAU OF URBAN AFFAIRS

Heng Chhay
R&T SOK & HENG LAW OFFICE

Sao Elen Chhe SOK SIPHANA & ASSOCIATES

Ouk Chittra ELECTRICITÉ DU CAMBODGE (EDC)

Sothea Chrek CREDIT BUREAU (CAMBODIA) CO. LTD.

Sandra D'Amico HR INC. (CAMBODIA) CO. LTD.

Martin Desautels DFDL MEKONG (CAMBODIA) CO. LTD. Monyrith Eng

HML LAW GROUP & CONSULTANTS

Javier Esquivel SOK SIPHANA & ASSOCIATES

Darwin Hem BNG LEGAL

Pagnawat Heng P&A ASIA LAW OFFICE

ARCHETYPE GROUP CAMBODIA

Max Howlett

KPMG CAMBODIA LTD. Hans Hwang SOK XING & HWANG

Xing Jiajia SOK XING & HWANG

Leap Kang HML LAW GROUP & CONSULTANTS

Sophorne Kheang DFDL MEKONG (CAMBODIA) CO. LTD. Sang Kimchheang ACLEDA BANK PLC

Sieng Komira SECURED TRANSACTIONS FILING OFFICE

Kunthy Koy KN LEGAL CONSULTING

Neam Koy KN LEGAL CONSULTING

Chanra Kuoch DFDL MEKONG (CAMBODIA) CO. LTD.

Alex Larkin VDB LOI

Souhuoth Leng
P&A ASIA LAW OFFICE

PISES MAO HR INC. (CAMBODIA) CO. LTD.

Samvutheary Mao HML LAW GROUP &

CONSULTANTS
Sadao Matsubara
HBS I AW

Nimmith Men

ARBITRATION COUNCIL
FOUNDATION

Seilakboth Mom
SOK XING & HWANG

Sophanny Mom
ARBITRATION COUNCIL

Nith Niteyana SOK SIPHANA & ASSOCIATES

Clint O'Connell DFDL MEKONG (CAMBODIA) CO. LTD.

Sokhour Oeng PWC CAMBODIA

Sothearoath Oeur CREDIT BUREAU (CAMBODIA) CO. LTD.

Sophea Om ACLEDA BANK PLC

Lungdy Ouk R&T SOK & HENG LAW OFFICE

Song Phannou ACLEDA BANK PLC

Sokvirak Pheang PWC CAMBODIA Seng Piseth

GENERAL DEPARTMENT OF TAXATION

Sok Ren Polina SOK SIPHANA & ASSOCIATES Pagnavattey Pon

CREDIT BUREAU (CAMBODIA) CO. LTD. Robert Porter

VDB LOI

Allen Prak
P&A ASIA LAW OFFICE

Borapyn Py DFDL MEKONG (CAMBODIA) CO. LTD.

Matthew Rendall SOK SIPHANA & ASSOCIATES

Navinth Rethda R&T SOK & HENG LAW OFFICE

Chris Robinson DFDL MEKONG (CAMBODIA) CO. LTD.

Somarith Sam ELECTRICITÉ DU CAMBODGE (EDC) Kem Saroeung SECURED TRANSACTIONS FILING OFFICE

Neak Seakirin
NEAK LAW OFFICE

Dara Sen SOK SIPHANA & ASSOCIATES

Leung Seng VDB LOI

Samyith Seng HR INC. (CAMBODIA) CO. LTD.

Chanraksa Soeung
P&A ASIA LAW OFFICE

Lor Sok SOK XING & HWANG

Suy Sokha HR INC. (CAMBODIA) CO. LTD.

Sum Sokhamphou

Saran Song AMRU RICE (CAMBODIA) CO. LTD.

Neou Sonika SOK SIPHANA & ASSOCIATES

Tiv Sophonnora R&T SOK & HENG LAW OFFICE

Samnangvathana Sor DFDL MEKONG (CAMBODIA) CO. LTD.

Sinoun Sous DFDL MEKONG (CAMBODIA) CO. LTD.

Nget Sovannith
P&A ASIA LAW OFFICE

David Symansky HR INC. (CAMBODIA) CO. LTD.

Kang Thavy DFDL MEKONG (CAMBODIA) CO. LTD.

Heng Thy
PWC CAMBODIA

Hem Tola HR INC. (CAMBODIA) CO. LTD.

Bakleang Try HBS LAW

Victoria Varela DFDL MEKONG (CAMBODIA) CO. LTD.

Daniel Wein DFDL MEKONG (CAMBODIA) CO. LTD.

Potim Yun VDB LOI

Sophal Yun DFDL MEKONG (CAMBODIA) CO. LTD.

CAMEROON

ENEO CAMEROUN ETUDE ME ETOKE

Stanley Abane THE ABENG LAW FIRM

Armelle Silvana Abel Piskopanis MONDE JURIDIQUE ET FISCAL (MOJUFISC)

Roland Abeng THE ABENG LAW FIRM

Tocke Adrien DGI CAMEROON (DIRECTION GÉNÉRALE DES IMPÔTS DU CAMEROUN)

Elisabeth Ajamen BEAC SIÈGE Oscar Alegba

Marie Viviane Ambella Bikoula TAMFU & CO. LAW FIRM

Rosine Pauline Amboa MONDE JURIDIQUE ET FISCAL (MOJUFISC)

Queenta Asibong THE ABENG LAW FIRM

Cyrano Atoka CABINET FRANCINE NYOBE

Louis Désiré Côme Awono ARCHI BUSINESS SARL

Lolita Bakala Mpessa CAMEROUN AUDIT INTERNATIONAL (CAC INTERNATIONAL)

Jean-Marie Vianney Bendégué IG/MINDCAF

Pierre Bertin Simbafo BICEC

Sidonie Biog CABINET FRANCINE NYOBE

Eric Biwole

Xavier Martial Biwoli Ayissi CABINET FRANCINE NYOBE

Isidore Biyiha
GUICHET UNIQUE DES
OPERATIONS DU COMMERCE
EXTERIEUR-GIE

Miafo Bonny Bonn BONNY BONN ENTERPRISES

David Boyo BOYO & PATIMARK LLP

Fabien Bungong TAMFU & CO. LAW FIRM

David Bwemba WEST AFRIA MARINE SOLUTIONS

Paul Marie Djamen MOBILE TELEPHONE NETWORKS CAMEROON (MTN)

Aurélien Djengue Kotte CABINET EKOBO

Laurent Dongmo JING & PARTNERS

William Douandji ARCHITECT AND PARTNERS

Ebot Elias Arrey
ARC CONSULTANTS LTD.

Marie Marceline Enganalim ETUDE ME ENGANALIM MARCELINE

Cédric Enyime VANTURE CONSULTING

Lucien Essomba CHAMBRE D'AGRICULTURE OUEST

Hyacinthe Clément Fansi Ngamou NGASSAM, FANSI & MOUAFO AVOCATS ASSOCIÉS

Isabelle Fomukong CABINET D'AVOCATS FOMUKONG

Blaise Fondja

Edwin Fongod

Sorelle Fonssouo Mogo JING & PARTNERS

Nicaise Ibohn Bata THE ABENG LAW FIRM Paul T. Jing JING & PARTNERS

Charles Kooh THE ABENG LAW FIRM

Jean-Aime Kounga THE ABENG LAW FIRM

Merlin Arsene Kouogang SOCIÉTÉ QUIFEUROU

Michel-Antoine Mben NGASSAM, FANSI & MOUAFO AVOCATS ASSOCIÉS

Jacques Mbongue Eboa CABINET D'AVOCATS GÉRARD WOLBER

Ivan Mélachéo
VANTURE CONSULTING

Mungu Mirabel THE ABENG LAW FIRM

A.D. Monkam ETUDE DE NOTAIRE WO'O

Danielle Moukouri D. MOUKOURI & PARTNERS LAW FIRM

Marcelin Yoyo Ndoum ETUDE DE NOTAIRE WO'O

Bernard Ngaibe THE ABENG LAW FIRM

Virgile Ngassam Njiké NGASSAM, FANSI & MOUAFO AVOCATS ASSOCIÉS

Bénédicte Ngoso CABINET FRANCINE NYOBE

Dieu le Fit Nguiyan UNIVERSITÉ DE DOUALA

Marie-Andrée Ngwe CABINET MAÎTRE MARIE ANDRÉE NGWE

Urbain Nini Teunda

George Njangtang CONTEC SARL

Benga Nomen Christopher EXPRESS CARGO

Christian Obama MONDE JURIDIQUE ET FISCAL (MOJUFISC)

Carine Obama Fossey MONDE JURIDIQUE ET FISCAL (MOJUFISC)

Jacob Oben
JING & PARTNERS

Jasmine Ouethy
MUEKE A DOUALA
AU CAMEROUN

Yasmine Passam JING & PARTNERS

llias Poskipanis MONDE JURIDIQUE ET FISCAL (MOJUFISC)

Bolleri Pym *UNIVERSITÉ DE DOUALA*

Claude Simo CL AUDIT ET CONSEI

Tristel Richard Tamfu Ngarka TAMFU & CO. LAW FIRM

Lise Tchamejieu Tchoudenou TAMFU & CO. LAW FIRM

Gael Tchouba CITADEL LAW FIRM

Chrétien Toudjui AFRIQUE AUDIT CONSEIL BAKER TILLY Bergerele Reine Tsafack Dongmo MONDE JURIDIQUE ET FISCAL (MOJUFISC)

Tanwie Walson Emmanuel TALAL ABU-GHAZALEH ORGANIZATION (TAG-ORG)

CANADA

TRANSUNION CANADA
WHITE & CASE LLP

Robert Anton OSLER, HOSKIN & HARCOURT LLP

David Bish TORYS LLP Paul Boshyk

MCMILLAN LLP
Heather Cameron

WHITE & CASE

Tairroyn Childs

BLAKE, CASSELS & GRAYDON,
MEMBER OF LEX MUNDI

John Craig FASKEN MARTINEAU DUMOULIN LLP

David Dell

Kim Deochand CORPORATIONS CANADA

Salima Fakirani BLAKE, CASSELS & GRAYDON, MEMBER OF LEX MUNDI

Isabelle Foley
CORPORATIONS CANADA

Robert Frazer BLAKE, CASSELS & GRAYDON, MEMBER OF LEX MUNDI

Paul Gasparatto
ONTARIO ENERGY BOARD

Attila Gaspardy PWC CANADA

Christopher Gillespsie

Talia Gordner
BLANEY MCMURTRY LLP

Sabina Han FASKEN MARTINEAU DUMOULIN LLP

Sheldon Hotzwik PWC CANADA

John J. Humphries TORONTO CITY HALL

MCMILLAN LLP Avneet Jaswal FASKEN MARTINEAU

DUMOULIN LLP
Andrew Kent
MCMILLAN LLP

A. Max Jarvie

Joshua Kochath
COMAGE CONTAINER LINES

Kyle Lambert MCMILLAN LLP

Eric Leinveer BLAKE, CASSELS & GRAYDON, MEMBER OF LEX MUNDI

Jon A. Levin FASKEN MARTINEAU DUMOULIN LLP

Alex Liszka IBI GROUP INC.

Catherine MacInnis IBI GROUP INC.

Mike Maodus
BLAKE, CASSELS & GRAYDON,
MEMBER OF LEX MUNDI

James McClary
BENNETT JONES LLP

Matthew Merkley BLAKE, CASSELS & GRAYDON, MEMBER OF LEX MUNDI

Garth Murray BLAKE, CASSELS & GRAYDON, MEMBER OF LEX MUNDI

FASKEN MARTINEAU DUMOULIN LLP William Northcote

Ronald Nobrega

William Northcote
SHIBLEY RIGHTON LLP
Fric Paton

PWC CANADA

Yonatan Petel

MCMILIAN LIP

Martin Pinard

Syed Shah
PWC CANADA

Kay She BENNETT JONES LLP

John Tobin TORYS LLP

Shane Todd FASKEN MARTINEAU DUMOULIN LLP

Rebecca Torrance BLAKE, CASSELS & GRAYDON, MEMBER OF LEX MUNDI

Peter van Dijk PWC CANADA

Eleanor Vaughan OSLER, HOSKIN & HARCOURT LLP

Sharon Vogel SINGLETON URQUHART REYNOLDS VOGEL

Andrew Wang BLAKE, CASSELS & GRAYDON, MEMBER OF LEX MUNDI

Andrea White SHIBLEY RIGHTON LLP

CENTRAL AFRICAN REPUBLIC

GUICHET UNIQUE DE FORMALITÉS DES ENTREPRISES (GUFE)

Elisabeth Ajamen BEAC SIÈGE

Jean Christophe Bakossa L'ORDRE CENTRAFRICAIN DES ARCHITECTES

Blaise Banguitoumba ENERCA (ENERGIE CENTRAFRICAINE)

Emile Doraz-Serefessenet CABINET NOTAIRE DORAZ-SEREFESSENET Jacques Eboule

SDV LOGISTICS

Laurent Hankoff
ENERCA (ENERGIE
CENTRAFRICAINE)

Vincent Kotuba Kaunzy-Kossin OFFICE NOTARIAL DE MAÎTRE KOTUBA KAUNZY-KOSSIN

Théodore Lawson AUDIT RÉVISION COMPTABLE CABINET LAWSON & ASSOCIÉS Jean Paul Maradas Nado MINISTÈRE DE L'URBANISME

Timothee M'beto

Serge Médard Missamou CLUB OHADA RÉPUBLIQUE CENTRAFRICAINE

Mauricette Monthe-Psimhis CABINET D'AVOCATS & JURISTES ASSOCIÉS

Yves Namkomokoina TRIBUNAL DE COMMERCE DE BANGUI

Marcellin Ngondang MINISTÈRE DES FINANCES— DIRECTION GÉNÉRALE DES IMPÔTS ET DES DOMAINES

Jean Baptiste Nouganga BUREAU COMPTABLE FISCAL—CABINET NOUGANGA

Rigo-Beyah Parse CABINET PARSE

Arielle Razafimahefa JOHN W. FFOOKS & CO.

Venant Paul Sadam CABINET D'AVOCATS & JURISTES ASSOCIÉS

Bruno Sambia AGENCE CENTRAFRICAINE POUR LA FORMATION PROFESSIONNELLE ET L'EMPLOI (A.C.F.P.E.)

Bandiba Max Symphorien CLUB OHADA RÉPUBLIQUE CENTRAFRICAINE

Volana Sandra Zakariasy JOHN W. FFOOKS & CO.

CHAD

Abdelkerim Ahmat BOLLORÉ LOGISTICS ET TRANSPORT

Elisabeth Ajamen BEAC SIÈGE

Thomas Dingamgoto CABINET THOMAS DINGAMGOTO

Mahamat Ousman Djidda ARCHITECTURAL

Germain Djomian ETUDE ME DJOMIAN GERMAIN

Francis Kadjilembaye
CABINET THOMAS
DINGAMGOTO

Prosper Kemayou TRANSIMEX TCHAD SA

Mahamat Kikigne

Gisèle Madji PRICEWATERHOUSECOOPERS TAX & LEGAL SARL

Béchir Madet OFFICE NOTARIAL

Toudjoum M. Massiel OFFICE NOTARIAL

Simeon Mbailassem

Theodore Mossengar PRICEWATERHOUSECOOPERS TAX & LEGAL SARL

Adam Moustapha SERVICES DES DOMAINES ET DE LA CONSERVATION FONCIÈRE

Abakar Adam Nassour STMT (GROUPE SNER)

Hayatte N'Djiaye
PROFESSION LIBÉRALE

Josue Ngadjadoum LAWYER

Guy Emmanuel Ngankam PRICEWATERHOUSECOOPERS TAX & LEGAL SARL

Issa Ngarmbassa ETUDE ME ISSA NGAR MBASSA

Joseph Pagop Noupoué EY JURIDIQUE ET FISCAL TCHAD

Nissaouabé Passang ETUDE ME PASSANG

Anselme Patipéwé Njiakin EY JURIDIQUE ET FISCAL TCHAD

Diane Sobmeka Pofinet SOCIÉTÉ CIVILE PROFESSIONNELLE PADARE & GONFOULI

Tahina Nathalie Rajaonarivelo JOHN W. FFOOKS & CO.

Arielle Razafimahefa

JOHN W. FFOOKS & CO.

Ahmat Senoussi ARCHITECTURAL

Abakar Ousman Sougui DIRECTION DE LA PROMOTION ECONOMIQUE ET DU SECTEUR PRIVÉ

Ledoux Tchiapi

Nadine Tinen Tchadgoum PRICEWATERHOUSECOOPERS TAX & LEGAL SARL

Masrangue Trahogra

CABINET D'AVOCATS ASSOCIÉS

Mahamat Tahir Youssouf Nahar GUICHET UNIQUE DE CRÉATION D'ENTREPRISE

Patedjore Zoukalne MINISTÈRE DE L'URBANISME, DE L'HABITAT, DES AFFAIRES FONCIÈRES ET DES DOMAINES

CHILE

COLEGIO DE INGENIEROS DE CHILE

Leticia Acosta Aguirre REDLINES GROUP

María Paz Aguirre CHIRGWIN LARRETA PEÑAFIEL

Manuel Alcalde CAREY Y CÍA LTDA

Richard Alvarado Carrasco ILS CHILE

Luis Avello PWC CHILE

Jorge Belmar Fuentes BBL ARQUITECTOS

Jorge Benitez Urrutia URREJOLA Y CIA

María José Bernal PHILIPPI PRIETOCARRIZOSA FERRERO DU & URÍA

Mario Bezanilla ALCAÍNO ABOGADOS

Marcelo Cáceres Jara CACERESTUDIO ARQUITECTURA

Raimundo Camus Varas YRARRÁZAVAL, RUIZ-TAGLE, GOLDENBERG, LAGOS & SILVA

Jerónimo Carcelén CARCELÉN, DESMADRYL, GUZMÁN &TAPIA Héctor Carrasco SUPERINTENDENCIA DE BANCOS E INSTITUCIONES FINANCIERAS DE CHILE

María Jesus Carrasco URENDA, RENCORET, ORREGO Y DÖRR

Juan Luis Castellon NÚÑEZ MUÑOZ ABOGADOS

Isaac Cea ICEA PROYECTOS E INSTALACIONES ELECTRICAS

Andrés Chirgwin CHIRGWIN LARRETA PEÑAFIEL

Gonzalo Cordero MORALES, BESA & CÍA LTDA

Francisca Corti CAREY Y CÍA LTDA

Angélica de la Carrera CAREY Y CÍA LTDA Francisco De Sarratea

PWC CHILE

Jorge Donoso ENEL DISTRIBUCIÓN CHILE SA

Gonzalo Errázuriz URENDA, RENCORET, ORREGO Y DÖRR

Matías Errázuriz URENDA, RENCORET, ORREGO Y DÖRR

Gonzalo Falcón CAREY Y CÍA LTDA

Claudio Farias Ibanez ARQUITECTO A DOMICILIO

Pablo Fuentes PWC CHILE

Cristián Garcia-Huidobro BOLETÍN DE INFORMACIONES COMERCIALES

Silvio Geroldi Iglesias GEROARO

Marcelo Giovanazzi ALCAÍNO ABOGADOS

Diego González MORALES, BESA & CÍA LTDA

Xavier Guijón MENA Y GUIJÓN

Cristian Hermansen Rebolledo ACTIC CONSULTORES

Daniela Hirsch

ALBAGLI ZALIASNIK

AROGADOS

Javier Hurtado CÁMARA CHILENA DE LA CONSTRUCCIÓN

Fernando Jamarne Banduc ALESSANDRI ATTORNEYS

Javiera Kunstmann PHILIPPI PRIETOCARRIZOSA FERRERO DU & URÍA

Tomás Landeta URENDA, RENCORET, ORREGO Y DÖRR

Ignacio Larraín PHILIPPI PRIETOCARRIZOSA FERRERO DU & URÍA

Paulina Lasen CARCELÉN, DESMADRYL, GUZMÁN &TAPIA

Veronica Latorre B. CORPORACIÓN DE DESARROLLO TECNOLÓGICO

Michel Laurie PWC CHILE Jose Luis Letelier CARIOLA DIEZ PEREZ-COTAPOS

Rose Marie Longhi QUINTANILLA & BUSEL NIEDMANN

Marcos Magasich Airola MAGASICH & CÍA

Raul Montero
ALESSANDRI ATTORNEYS
AT LAW

Oscar Andres Moraga Campos DISPROYEC SPA

Jessica Morales PHILIPPI PRIETOCARRIZOSA FERRERO DU & URÍA Carmen Morales Melzer

CAMRO Raúl Muñoz Prieto

RED RAMSA Egon Neumann

N & V CONSULTING
Pablo Novoa Fernández
CARIOLA DIEZ PEREZ-COTAPOS

Rodrigo Nuñez CAMPOS DE CHILE

Alberto Oltra

DHL GLOBAL FORWARDING

Sergio Orrego URENDA, RENCORET, ORREGO Y DÖRR

Gerardo Ovalle Mahns YRARRÁZAVAL, RUIZ-TAGLE, GOLDENBERG, LAGOS & SILVA

Orlando Palominos MORALES, BESA & CÍA LTDA

Daniela Pfeffer CAREY Y CÍA LTDA

Jessica Power
CAREY Y CÍA LTDA

Alberto Pulido A. PHILIPPI PRIETOCARRIZOSA FERRERO DU & URÍA

Felipe Rencoret URENDA, RENCORET, ORREGO Y DÖRR

Gonzalo Rencoret URENDA, RENCORET, ORREGO Y DÖRR

Ricardo Reyes JR ARQUITECTOS

Ignacio Riffo
CHIRGWIN LARRETA PEÑAFIEL

Macarena Riquelme QUINTANILLA & BUSEL NIEDMANN

Mariela Riquelme CAREY Y CÍA LTDA

Alejandra Risso CAREY Y CÍA LTDA

Constanza Rodriguez PHILIPPI PRIETOCARRIZOSA FERRERO DU & URÍA

María Isabel Rojas QUINTANILLA & BUSEL NIEDMANN

Edmundo Rojas García CONSERVADOR DE BIENES RAÍCES Y COMERCIO DE SANTIAGO

Nelson Contador Rosales NELSON CONTADOR Y CIA. ABOGADOS

Jaime Salinas PHILIPPI PRIETOCARRIZOSA FERRERO DU & URÍA Hugo Sánchez Ramírez SUPERINTENDENCIA DE INSOLVENCIA Y REEMPRENDIMIENTO

Andrés Sanfuentes PHILIPPI PRIETOCARRIZOSA FERRERO DU & URÍA

Rodrigo Sanhueza Torres MORALES, BESA & CÍA LTDA

Francisco Selamé PWC CHILE Andrés Siles URENDA, RENCORET, ORREGO Y DÖRR

Marcela Silva PHILIPPI PRIETOCARRIZOSA FERRERO DU & URÍA

Oscar Silva Álvarez MAGASICH & CÍA

Luis Fernando Silva Ibañez YRARRÁZAVAL, RUIZ-TAGLE, GOLDENBERG, LAGOS & SILVA

Alan Smith SMITH Y CÍA

Mario Tapia CARCELÉN, DESMADRYL, GUZMÁN &TAPIA

Carlos Torres
REDLINES GROUP

Albert D. Valbuena G.

Francisca Valenzuela QUINTANILLA & BUSEL NIFDMANN

Nicolás Velasco Jenschke SUPERINTENDENCIA DE INSOLVENCIA Y REEMPRENDIMIENTO

Antonia Vial

Tomás Vidal CARIOLA DIEZ PEREZ-COTAPOS

Gonzalo Villazon NÚÑEZ MUÑOZ ABOGADOS

Tomás Wolff Alemparte PHILIPPI PRIETOCARRIZOSA FERRERO DU & URÍA

Sergio Yávar GUERRERO OLIVOS

Arturo Yrarrázaval Covarrubias YRARRÁZAVAL, RUIZ-TAGLE, GOLDENBERG, LAGOS & SILVA

Jean Paul Zalaquett ENEL DISTRIBUCIÓN CHILE SA

Barbara Zlatar CARIOLA DIEZ PEREZ-COTAPOS

CHINA

BEIJING CHAOYANG DISTRICT DEVELOPMENT AND REFORM COMMISSION

BEIJING GATE POWER ENGINEERING CO. LTD.

BEIJING HUASHANG TONGXIANG POWER SUPPLY INSTALLATION ENGINEERING CO. LTD.

BEIJING JINGDIAN ELECTRIC POWER DESIGN CO. LTD.

BEUING MINGYAO TONGDA POWER ENGINEERING DESIGN CO. LTD. BEUING SHUINGSHAN DISTRICT FLECTRIC

BEIJING SHIJINGSHAN DISTRICT ELECTRIC ACCIDENT EMERGENCY COMMAND OFFICE BEIJING XIĂNG TÖNG METAL PROCESSING PLANTS

BEIJING XIDU REAL ESTATE DEVELOPMENT CO. LTD.

DFHFNG LAW OFFICES

DONGJIE GROUP

HUAIROU DEVELOPMENT AND REFORM COMMISSION

MENTOUGOU DISTRICT DEVELOPMENT AND REFORM COMMISSION

MENTOUGOU DISTRICT SHANTYTOWN TRANSFORMATION AND CONSTRUCTION CENTER

SHANGHAI DONGSONG ΗΕΔΙΤΗCΔRE & TECHNOLOGY CO. LTD.

SHANGHAI HUASHUI TOORAN CERTIFIED TAX AGENT OFFICE

SHANGHAI JIAI IANG CPAS LIMITED

SHANGHAI ORIGIN SUPPLY CHAIN MANAGEMENT

SHANGHAI XUNNIU INVESTMENT MANAGEMENT

CO. LTD. SHINEWING INTERNATIONAL

Bing Bai CHINA IPPR INTERNATIONAL **ENGINEERING**

COMPANY LIMITED Russell Brown

LEHMANBROWN Shuhuai Cai FANGDA PARTNERS

Xiaomeng Cai SINOTRAÑS AIR TRANSPORTATION DEVELOPMENT CO. LTD.

Gui Ying Cao BEIJING PINGGU DISTRICT DEVELOPMENT AND REFORM COMMISSION

Qiang Chai CHINA INSTITUTE OF REAL ESTATE APPRAISERS AND AGENTS

Cong Chen SHANGHAI XIANGSHAN CERTIFIED TAX AGENCY CO. LTD.

Elliott Youchun Chen JUNZEJUN LAW OFFICES

Holly Chen KUANGZHENG CPAS

lian Chen Jie Chen

JUNHE LAW OFFICE

Jie Chen SHANGHAI LINFANG CERTIFIED PUBLIC ACCOUNTANTS CO. LTD.

lun Chen SHANGHAI CITY DEVELOPMENT LAW FIRM

Mingging Chen JUNHE LAW OFFICE

Shijie Chen SHANGHAI CONSTRUCTION ENGINEERING MANAGEMENT CO. LTD.

Shuo Chen JIN MAO PARTNERS Summit F. Chen **DENTONS CHINA**

Xiaofeng Chen BEIJING HUANZHONG & PARTNERS

Xinping Chen ZHÖNĞ LUN LAW FIRM

Neelesh Datir AI BIFA

Yingjie Deng
PU DONG LAW OFFICE

Michael Diaz Jr. DIAZ, REUS & TARG, LLP

Yuyuan Ding JUNHE LAW OFFICE, MEMBER OF LEX MUNDI

Zhitong Ding CREDIT REFERENCE CENTER OF PEOPLE'S BANK OF CHINA

Tony Dong

KING & WOOD MALLESONS

Aivin Du BOSS & YOUNG ATTORNEYS-AT-LAW

Lijing Du JUNHE LAW OFFICE

Yifeng Fang SHANGHAI LINFANG CERTIFIED PUBLIC ACCOUNTANTS CO. LTD.

Yuan Fang GENERAL ADMINISTRATION OF CUSTOMS

Herbert Fei Hongbo PU DONG LAW OFFICE

Hui Fena MIYUN DISTRICT MUNICIPAL MANAGEMENT COMMITTEE

Yandong Fon BEIJING HOSPITAL

Rorrym Gao ANGELA WANG & CO.

Yuan Gao EAST & CONCORD PARTNERS

Xiangwen Ge JINGTIAN & GONGCHENG

Bina Gona Sherry Gong HOGÁN LOVELLS

Feng Guan KING & WOOD MALLESONS

James Guan
KING & WOOD MALLESONS

Chun Guo WALTON DESIGN & CONSULTING ENGINEERING

HARDEN, WELLS & SMITH

Shuquan He SHANGHAI UNIVERSITY

Chen Heng EAST CHINA ENERGY REGULATORY BUREAU

Zhang Hongyuan KING & WOOD MALLESONS

Xuefei (Faye) Hou BMW CHINA AUTOMOTIVE TRADING LTD.

Jin Hu SHANGHAI MUNICIPAL REAL ESTATE REGISTRATION BUREAU

JINGTIAN & GONGCHENG

Ziyan Huang JÚNHE LAW OFFICE, MEMBER OF LEX MUNDI

Wilson Huo ZHONG LUN LAW FIRM

Hui li CHINA IPPR INTERNATIONAL **ENGINEERING** COMPANY LIMITED

Nuo Ji FANGDA PARTNERS

Haiyu Jiang CHINA IPPR INTERNATIONAL ENGINEERING

COMPANY LIMITED Liangdong Jiang BEIJING YONGLIAN WEIYE ELECTRICITY

CONSTRUCTION COMPANY Xinyan Jiang JINGTIAN & GONGCHENG

KING & WOOD MALLESONS

Zheyuan Jin SHÅNGHAI CITY DEVELOPMENT LAW FIRM

Yu Jingsi BEIJING KANGDA LAW FIRM

Tao Jingzhou DECHERT LLP

Jiang Junlu KING & WOOD MALLESONS

He Keren ZHONG LUN LAW FIRM

Kenneth Kong LLINKS LAW OFFICES Ioana Kraft

EUROPEAN UNION CHAMBER OF COMMERCE IN CHINA

DELOITTE

Kay Lau ANGELA WANG & CO.

Xiaoying Le FANGDA PARTNERS Huixin (Fiona) Lee WHITE & CASE

Zhèng Lee CENTRAL MILITARY COMMISSION ADMINISTRATION BURFAU

Jack Kai Lei KUNLUN LAW FIRM

FANGDA PARTNERS Audry Li

ZHONG LUN LAW FIRM Baojie Li

BEIJING NEWST SECRETARY ACCOUNTING CO. LTD.

CREDIT INFORMATION SYSTEM BUREAU, PEOPLE'S BANK OF CHINA

Chuan Li TIANJIN JINTONG CUSTOMS BROKER CO. LTD.

David (Dawei) Li STE INTERNATIONAL LOGISTICS CO. LTD.

Dingnan Li SHĂNGHAI LINFANG CERTIFIED PUBLIC
ACCOUNTANTS CO. LTD. Juan Li CHINA INSTITUTE OF REAL ESTATE APPRAISERS AND AGENTS

Qing Li

JUNHE LAW OFFICE

Rachel Li ZHONG LUN LAW FIRM

Raymond Li SHANGHAI AMASSFREIGHT LOGISTIC CO. LTD.

Shuai Li

INKOPOWER CO. LTD.

Ying Li

TIANJIN JINTONG CUSTOMS BROKER CO. LTD.

Zhi Qiang Li JIN MAO PARTNERS

Bixiao Li W&C LAW FIRM

Todd Liao MORGAN, LEWIS & **BOCKIUS LLP**

Lin Lin

SHANGHAI XINGYA CUSTOMS BROKERS CO. LTD.

Meifeng Lin BEIJING GUANGDING LAW FIRM

Michael Lin PINSENT MASONS

Kuang Lingquing
EAST & CONCORD PARTNERS

Ellen Liu MAYER BROWN JSM

Grace Liu

RUSSELL BEDFORD HUA-ANDER CPAS—MEMBER OF RUSSELL REDEORD INTERNATIONAL

ZHONG LUN LAW FIRM

Keer Liu

KING & WOOD MALLESONS

Nina Liu JUNHE LAW OFFICE, MEMBER OF LEX MUNDI

JUNHE LAW OFFICE

Shibo Liu KING & WOOD MALLESONS

Tianren Liu WHITE & CASE Yanvan Liu KUNLUN LAW FIRM

Yunchun Liu

Lucy Lu KING & WOOD MALLESONS

Shao Hong Lu DENTONS CHINA

Xiaofang Lu Frank Luo SHANGHAI ZHOUHE INTERATIONAL TRADE CO. LTD.

Peixin Luo

Sha Luo CHANCE & BRIDGE PARTNERS

Xiaomin Luo PENGYUAN CREDIT SERVICES CO. LTD.

Xin Luo SHANGHAI XINGYA CUSTOMS BROKERS CO. LTD.

Honali Ma JUNHE LAW OFFICE Miles Ma FANGDA PARTNERS

Xiao Mingwei SHANGHAI ECONOMIC AND INFORMATION COMMISSION

Matthew Mui PWC CHINA

Jinlin Nan ZHONG LUN LAW FIRM

Peter Ng PWC CHINA

Xiaochen Ni EUROPEAN UNION CHAMBER OF COMMERCE IN CHINA

Lei Niu

ZHONG LUN LAW FIRM Peng Pan

KING & WOOD MALLESONS Wang Pei KING & WOOD AND

MALLESONS Rongqiang Peng BEIJING SHUNYI DISTRICT DEVELOPMENT AND REFORM

COMMISSION POWER OFFICE

Xuanting Qi FANGDA PARTNERS

Anthony Qiao ZHONG LUN LAW FIRM

Dan Qiao BEIJING ZHONGRUIYUEHUA TAX ADVISORY CO. LTD. Yang Oin CHINA COUNCIL FOR

THE PROMOTION OF INTERNATIONAL TRADE Frank Ou

DENTONS CHINA Wenxin (Crystal) Qu BEIJING BOYUEJINCHENG INTERNATIONAL LOGISTICS COMPANY

Yan (Cindy) Ren ADP TIANJIN INTERNATIONAL TRANSPORTATION CO. LTD.

Cindy Rong INTFÍ CHINA

Juan Shang LANTAI PARTNERS Liang Shao SHANGHAI MUNICIPAL ELECTRIC POWER COMPANY

Hong (Helen) Shi FANGDA PARTNERS

Junjie Shi SHANGHAI JIAYOU ELECTRIC POWER CO.

Tina Shi MAYER BROWN JSM

Ruiqiu Song KING & WOOD MALLESONS Zhongchun Song

SHANGHAI CITY DEVELOPMENT LAW FIRM lian Sun ELECTRIC POWER RELIABILITY

MANAGEMENT CENTER, NATIONAL ENERGY **ADMINISTRATION**

Xiaobo Sun GENERAL ADMINISTRATION OF CLISTOMS

Yufan Sun JUNHE LAW OFFICE

Zhuochao Sun EAST-CONCORD PARTNERS Peng Tan
FANGDA PARTNERS

Gongyuan Tang JUNZEJUN LAW OFFICES

Li Tang BEIJING JINCHENGTONGDA LAW FIRM

Thomas Tang
JUNZEJUN LAW OFFICES

Xiuming Tao
JUNZEJUN LAW OFFICES

Terence Tung
MAYER BROWN JSM
Vivien Wei Tuo
DENTONS CHINA

Angela Wang

ANGELA WANG & CO.

Ariel Wang
CHANCE & BRIDGE PARTNERS

Dora Wang MORGAN, LEWIS & BOCKIUS LLP

Guoqi Wang RUSSELL BEDFORD HUA-ANDER CPAS—MEMBER OF RUSSELL BEDFORD INTERNATIONAL

Hongyue Wang ZF CHASSIS SYSTEM (BEIJING) CO. LTD.

Jessica Wang J & BACH INTERNATIONAL LOGISTICS CO. LTD.

Jiannan Wang CHINA RAILWAY URBAN CONSTRUCTION GROUP CO. LTD.

Jinghua Wang JUNHE LAW OFFICE

Junwei Wang CHINA CONSTRUCTION THIRD ENGINEERING BUREAU CO. LTD.

Keke Wang *W&H*

Lian Wang SHANGHAI XINZHU REAL ESTATE CO. LTD.

Lihua Wang JUNHE LAW OFFICE

Lingqi Wang FANGDA PARTNERS

Rock Wang FANGDA PARTNERS

Shuning Wang JUNHE LAW OFFICE

Shutong Wang BEIJING ZHONGRUIYUEHUA TAX ADVISORY CO. LTD.

Sterling Wang SHANGHAI JUNTAI ENTERPRISE CONSULTANCY AND MANAGEMENT CO. LTD.

Thomas Wang BOSS & YOUNG ATTORNEYS-AT-LAW

Xiaolei Wang CREDIT REFERENCE CENTER OF PEOPLE'S BANK OF CHINA

Xuehua Wang BEIJING HUANZHONG & PARTNERS

Yufang Wang FANGDA PARTNERS Xiaovong Wáng

Xiaoyong Wáng BEIJING JINKE JINBI REAL ESTATE CO. LTD. Tan Weihong GUANTAO LAW FIRM

Charles Wu GRANDALL LAW FIRM

Cheng Wu SHANGHAI AUTOMOBILE IMPORT & EXPORT CO. LTD.

Jiayin Wu BOSS & YOUNG ATTORNEYS-AT-LAW

Yanping Wu MANDO (BEIJING) AUTOMOTIVE CHASSIS SYSTEM CO. LTD.

Jin Xhexian ZHONG LUN LAW FIRM

Lily Xiao BOSS & YOUNG ATTORNEYS-AT-LAW

Lin Xiaoyu BEIJING ZHW LAW FIRM

Sun Xiaozhe GRANDALL LAW FIRM

Chengning Xie CC INTERNATIONAL CONSULTING LIMITED

Qiurong Xie ZHONG YIN LAW FIRM

Xiaosong Xie BEIJING HUANZHONG & PARTNERS

Xiaohong Xiong PENGYUAN CREDIT SERVICES CO. LTD.

Bruce Xu KPMG ADVISORY (CHINA) LIMITED

Guojian Xu BOSS & YOUNG ATTORNEYS-AT-LAW

Hang Xu FANGDA PARTNERS

Jin Xu BEIJING JIANFANG WEIYE CONSTRUCTION ENGINEERING CO. LTD.

Joyce Xu ZHONG LUN LAW FIRM

Lisa Xu SHANGHAI GREATMICRO LOGISTICS TECHNOLOGY CO. LTD.

Yinghai Xu SINOTRANS SHANGHAI INTERNATIONAL FORWARDING CO. LTD.

Yuan Xu SHANDONG STARMEN CO. LTD.

Zhengbin Xu J & BACH INTERNATIONAL LOGISTICS CO. LTD.

Lily Yang SHANGHAI AMASSFREIGHT LOGISTIC CO. LTD.

Ming Yang BEIJING JINGDIAN ELECTRIC POWER ENGINEERING DESIGN CO. LTD.

Qin Yang *KUNLUN LAW FIRM* Tianyao Yang

LEHMANBROWN
Xiaoya Yang
BEIJING HYUNDAI
MOTOR COMPANY

Yu Ning Yang Yuan Yang

CREDIT REFERENCE CENTER OF PEOPLE'S BANK OF CHINA

Yue Yang ARCHITECTURAL DESIGN AND RESEARCH INSTITUTE OF TONGJI UNIVERSITY

Qiang Yao DONGBANG CHEMICAL (SHANGHAI) CO. LTD.

Xiuchao Yin DENTONS CHINA

Jun Ying SHANGHAI XINHAI CUSTOMS BROKERS COMPANY

Minjian You CO-EFFORT LAW FIRM

Chengzh Yu *GRANDALL LAW FIRM*

Hang Yu SIEMENS CHINA

Paula Yu GRANDALL LAW FIRM

Weifeng David Yu Jianan Yuan JUNHE LAW OFFICE

Qiong Yuan JUNHE LAW OFFICE

Tony Zang SHANGHAI DAKING GLOBAL LOGISTICS CO. LTD.

Ming (Owen) Zhai QINGDAO BONDEX LOGISTICS CO. LTD.

Biao Zhang TIANJIN CHANNELTON LOGISTICS CO. LTD.

Gavin Zhang ZHONG LUN LAW FIRM

Jessica Zhang PWC CHINA

Jing Zhang SHANGHAI RECODE SUPPLY CHAIN MANAGEMENT

Kitty Zhang PWC CHINA

Lei Zhang SHANGHAI AMASSFREIGHT LOGISTIC CO. LTD.

Tao (Tom) Zhang GENERAL ADMINISTRATION OF CUSTOMS

Xin Zhang GLOBAL LAW OFFICE

Yi Zhang KING & WOOD MALLESONS

Young Zhang BEIJING XINHAI CUSTOMS CLEARANCE CO. LTD.

Zhengliang Zhang SHANGHAI ASIAN DEVELOPMENT INTERNATIONAL TRANSPORT PUDONG CO. LTD. (ADP)

Xingjian Zhao DIAZ, REUS & TARG, LLP

Fei Zheng JUNHE LAW OFFICE, MEMBER OF LEX MUNDI

Mei Zheng VOLKSWAGEN GROUP IMPORT (CHINA) CO. LTD. Chen Zhong
ADMINISTRATION FOR
INDUSTRY AND COMMERCE
OF XICHENG DISTRICT
(MOVABLE REGISTRATION)

Junpeng Zhong ZHONG LUN LAW FIRM

Fred Zhou JLCD LAW

Rong Zhou JINTAI LAW FIRM

Tian Lin Zhou DENTONS CHINA

Wen Zhou BEIJING WEIHENG LAW FIRM

Xiujuan Zhōu BEIJING CHAOYANG POWER INDUSTRIAL DEVELOPMENT CO. LTD.

Christina Zhu
HOGAN LOVELLS
Kevin Zhu

DELOITTE Kewei Zhu BEIJING ZHENGDONG

ELECTRONIC POWER
GROUP CO. LTD.
Li Zhu

GLOBAL LAW OFFICE

Ning Zhu
CHANCE & BRIDGE PARTNERS

Simon Zhu
SIMMONS & SIMMONS LLP

Weina Zhu DENTONS CHINA

Wenhui Zhu PU DONG LAW OFFICE

William Zhu SHANGHAI DAYAN INVESTMENT CONSULTING CO. LTD.

Chen Ziming
CHINA IPPR INTERNATIONAL
ENGINEERING
COMPANY LIMITED

Delong Zou JUNHE LAW OFFICE

Roy Zou HOGAN LOVELLS

COLOMBIA

EINCE LTDA

FEDERACIÓN NACIONAL DE CAFETEROS DE COLOMBIA

Enrique Álvarez JOSÉ LLOREDA CAMACHO & CO.

Santiago Arango JOSÉ LLOREDA CAMACHO & CO.

Alexandra Arbeláez Cardona RUSSELL BEDFORD COLOMBIA—MEMBER OF RUSSELL BEDFORD INTERNATIONAL

Patricia Arrázola-Bustillo GÓMEZ-PINZÓN ZULETA ABOGADOS SA

Cesar Barajas PARRA RODRÍGUEZ ABOGADOS SAS

Luis Alfredo Barragán BRIGARD & URRUTIA, MEMBER OF LEX MUNDI

Santiago Barrientos PARRA RODRÍGUEZ ABOGADOS SAS Aurora Barroso Charry PARRA RODRÍGUEZ ABOGADOS SAS

Claudia Benavides Galvis

Andres Bernal REAL CARGA LTDA Diana Bernal

REAL CARGA LTDA
Javier Blel Bitar
PWC COLOMBIA

Joe Ignacio Bonilla Gálvez MUÑOZ TAMAYO & ASOCIADOS

Juan Pablo Bonilla Sabogal POSSE HERRERA RUIZ

Martha Bonnet
CAVELIER ABOGADOS

Omar Sebastián Cabrera PWC COLOMBIA

Carolina Camacho POSSE HERRERA RUIZ

Maria Paula Camacho CAMACOL

Samuel Cano JOSÉ LLOREDA CAMACHO & CO.

Juan Diego Cano Garcia ASOCIACIÓN NACIONAL DE COMERCIO EXTERIOR—ANALDEX

Darío Cárdenas DENTONS CÁRDENAS & CÁRDENAS

Natalia Caroprese JOSÉ LLOREDA CAMACHO & CO.

Carlos Carvajal JOSÉ LLOREDA CAMACHO & CO.

Luis Miguel Carvajal CODENSA SA ESP

Elvin Chirivi

Felipe Cuberos PHILIPPI PRIETOCARRIZOSA FERRERO DU & URÍA

Lyana De Luca BRIGARD & URRUTIA, MEMBER OF LEX MUNDI

Maria Fernanda Diaz Chacon BAKER MCKENZIE

Javier Díaz Molina ASOCIACIÓN NACIONAL DE COMERCIO EXTERIOR—ANALDEX

Dagoberto Esquivia Agames DIRECCIÓN DE IMPUESTOS Y ADUANAS NACIONALES

Juan Camilo Fandiño-Bravo DENTONS CÁRDENAS & CÁRDENAS

Carlos Fradique-Méndez BRIGARD & URRUTIA, MEMBER OF LEX MUNDI

Luis Gallo Medina GALLO MEDINA ABOGADOS ASOCIADOS

CODENSA SA ESP Paola Garzón Montes GÓMEZ-PINZÓN ZULETA

Wilman Garzón

ABOGADOS SA Juliana Gomez PHILIPPI PRIETOCARRIZOSA

FERRERO DU & URÍA

Giovanni Andres Gomez Camelo ASOCIACIÓN NACIONAL DE COMERCIO EXTERIOR—ANALDEX

Carlos Jair Gómez Guzmán PARRA RODRÍGUEZ ABOGADOS SAS

Hugo Gonzalez CAVELIER ABOGADOS

Sandra Liliana Gutiérrez RUSSELL BEDFORD COLOMBIA—MEMBER OF RUSSELL BEDFORD INTERNATIONAL

Santiago Gutiérrez JOSÉ LLOREDA CAMACHO & CO.

William Rene Gutierrez Oregon INSTITUTO COLOMBIANO AGROPECUARIO

Thomas Holguin BRIGARD & URRUTIA, MEMBER OF LEX MUNDI

Carlos Mario Lafaurie Escorce PWC COLOMBIA

Nubia Lamprea CODENSA SA ESP

Jorge Lara-Urbaneja LARA CONSULTORES

Margarita Llorente Carreño AMARILO SA

Ernesto López DENTONS CÁRDENAS & CÁRDENAS

William Marín PRODUCTOS FAMILIA

Alejandro Medina PHILIPPI PRIETOCARRIZOSA FERRERO DU & URÍA

Juan Camilo Medina Contreras PWC COLOMBIA

Juan Felipe Morales Acosta JOSÉ LLOREDA CAMACHO & CO.

Luis Gabriel Morcillo-Méndez BRIGARD & URRUTIA, MEMBER OF LEX MUNDI

Milton Ariel Moreno PWC COLOMBIA

Juan Carlos Moreno Peralta RODRÍGUEZ, RETAMOSO & ASOCIADOS SAS

Francisco Javier Morón López PARRA RODRÍGUEZ ABOGADOS SAS

Adriana Carolina Ospina Jiménez BRIGARD & URRUTIA, MEMBER OF LEX MUNDI

Juan Guillermo Otero Gonzalez BAKER MCKENZIE

Daniel Palomino Vieira PARRA RODRÍGUEZ ABOGADOS SAS

Daniel Pardo POSSE HERRERA RUIZ

Álvaro Parra PARRA RODRÍGUEZ ABOGADOS SAS

Daniela Carolina Pérez Mahecha PARRA RODRÍGUEZ ABOGADOS SAS Daniel Posse POSSE HERRERA RUIZ

Maria Angelica Pulido GÓMEZ-PINZÓN ZULETA ABOGADOS SA

Natalia Eugenia Quijano Uribe CODENSA SA ESP

Alvaro Ramírez DENTONS CÁRDENAS & CÁRDENAS Carlos Arturo Riaño

CONFECAMARAS Irma Isabel Rivera BRIGARD & URRUTIA.

MEMBER OF LEX MUNDI Cristina Robayo Herrera PARRA RODRÍGUEZ

ABOGADOS SAS

Luis Carlos Robayo Higuera RUSSELL BEDFORD COLOMBIA—MEMBER OF RUSSELL BEDFORD INTERNATIONAL

Laura Rodriguez
CAVELIER ABOGADOS

Adrián Rodríguez LEWIN & WILLS ABOGADOS

Bernardo Rodríguez Ossa PARRA RODRÍGUEZ ABOGADOS SAS

Liliana Rodríguez Retamoso RODRÍGUEZ, RETAMOSO & ASOCIADOS SAS

Sonia Elizabeth Rojas Izaquita GALLO MEDINA ABOGADOS ASOCIADOS

Ricardo Saldarriaga JOSÉ LLOREDA CAMACHO & CO.

Nader Samih PRODUCTOS FAMILIA

Paula Samper Salazar GÓMEZ-PINZÓN ZULETA ABOGADOS SA

Felipe Sanclemente BAKER MCKENZIE

Raúl Alberto Suárez Arcila SUÁREZ ARCILA & ABOGADOS ASOCIADOS

Diana Talero SUPERINTENDENCY OF CORPORATION

Gustavo Tamayo Arango JOSÉ LLOREDA CAMACHO & CO.

Olga Viviana Tapias RUSSELL BEDFORD COLOMBIA—MEMBER OF RUSSELL BEDFORD INTERNATIONAL

Paola Tapiero TRADE LEADER

Faunier David Toro Heredia CODENSA SA ESP

Maria Alejandra Torres Castañeda GALLO MEDINA ABOGADOS ASOCIADOS

Natalia Tovar Ibagos EXPERIAN COLOMBIA SA

Nataly Traslaviña PARRA RODRÍGUEZ ABOGADOS SAS

Maria Camila Valdés GALLO MEDINA ABOGADOS ASOCIADOS Carolina Vargas Arévalo AGENCIA DE ADUANAS MIRCANA SA NIVEL 1

Daniel Vargas Umaña EXPERIAN COLOMBIA SA

Frank Velandia TECLOGIC LTDA

Patricia Vergara GÓMEZ-PINZÓN ZULETA ABOGADOS SA

Lilalba Vinasco INSTITUTO COLOMBIANO AGROPECUARIO

Alirio Virviescas NOTARÍA 41 DE BOGOTÁ

Claudia Vital PARRA RODRÍGUEZ ABOGADOS SAS

Alessandra Volpe GÓMEZ-PINZÓN ZULETA ABOGADOS SA

Valentina Wagner Gutierrez PARRA RODRÍGUEZ ABOGADOS SAS

Santiago Wills LEWIN & WILLS ABOGADOS

Adriana Zapata CAVELIER ABOGADOS

Natalia Zuleta DENTONS CÁRDENAS & CÁRDENAS

Ximena Zuleta DENTONS CÁRDENAS & CÁRDENAS

COMOROS

BANQUE CENTRALE DES COMORES

Cabinet d'Avocats Saïd Ibrahim

Hilmy Aboud-Said COMORES CARGO INTERNATIONAL

Zainoudine Ahamada MINISTÈRE DE L'ÉCONOMIE ET DU COMMERCE

Aida Ahmed Yahaia I2A SOCIETE IMMOBILIERE DES COMORES

Moissi Ali ENERGIE COMOROS

Omar Said Allaoui

Mouzaoui Amroine MOUVEMENT DES ENTREPRENEURS COMORIENNES (MODEC)

Youssouf Ibn Ismael Aticki BARREAU DE MORONI

Assoumani Hassani MINISTÈRE DE L'ÉCONOMIE ET DU COMMERCE

Kabasse Ibrahima MINISTÈRE DE L'ÉCONOMIE ET DU COMMERCE

Haroussi Idrissa TRIBUNAL DE PREMIERE INSTANCE DE MORONI

Madiane Mohamed Issa CABINET D'AVOCAT BAHASSANI

AICHAM ITIDAT

UCCIA—UNION DES

CHAMBRES DE COMMERCE,

D'INDUSTRIE, ET

D'AGRICULTURE DES COMORES

Ma-Nzeza (Donat) Mandiangu I M CONSULTING—COMORES

Mohamed Maoulida
AUDIT CONSEIL-INTERNATIONAL

Farahati Moussa MOUVEMENT DES ENTREPRENEURS COMORIENNES (MODEC)

Azad Mze CABINET D'AVOCATS MZE

Ibrahim A. Mzimba CABINET MZIMBA AVOCATS

Marco Raymond

Abdillah Mohamed Soihiri KILNIC SERVICES

Salimou Yahaya TRIBUNAL DE PREMIERE INSTANCE DE MORONI

CONGO, DEM. REP.

PW

Albert-Blaise Akoka DELOITTE RDC

Michel Alenda KLAM & PARTNERS AVOCATS

Dieudonne Asani Afangu SOCIÉTÉ NATIONALE D'ELECTRICITÉ (SNEL)

Urbain Babongeno HENNO LAW FIRM

Nathalie Banza SDV LOGISTICS

Carlos Banza Kabemba YAV & ASSOCIATES

Fernando Barbosa SOCIÉTÉ D'EXPLOITATION DU GUICHET UNIQUE INTÉGRAL DU COMMERCE EXTÉRIEUR (SEGUCE)

Romain Battajon DALDEWOLF

Jonathan Bononge ROCAT SARL

Guillaume Bononge Litobaka ROCAT SARL

Eric Bukasa SESANGA & ASSOCIÉS

Claude Cherubala VARCONN Nicaise Chikuru

Munyiogwarha
CABINET CHIKURU & ASSOCIÉS

Alain Cianyi PELESA AND ASSOCIATES LAW FIRM

Edmond Cibamba Diata CABINET EMERY MUKENDI WAFWANA & ASSOCIÉS

Kankenga Daniel CONSORTIUM DE CONSTRUCTION D'ELECTRICITÉ ET MULTI SERVICE (COCEM)

Jacques Dibemba Tshimanga CABINET OWENGA

Claude Dipo MINISTÈRE DE L'URBANISME ET DE L'HABITAT

Prosper Djuma Bilali CABINET MASAMBA

José Meilleur Ekofo DIRECTION GÉNÉRALE DES IMPÔTS (DGI), MINISTÈRE DES FINANCES

Holly Embonga Tomboli CHIKURU & ASSOCIÉS Jose Engbanda Mananga GUICHET UNIQUE DE CRÉATION D'ENTREPRISE

Evariste Esimba

Irénée Falanka CABINET IRÉNÉE FALANKA

Aime Gustave Kabengele Nkole

Amisi Herady GUICHET UNIQUE DE CRÉATION D'ENTREPRISE

Lydie Isengingo Luanzo BARREAU DE KINSHASA/ MATETE

Ida Jiazet KLAM & PARTNERS AVOCATS

Joseph Kaboba Ilunga DIRECTION GÉNÉRALE DES IMPÔTS (DGI), MINISTÈRE DES FINANCES

Parfait-Didier Kabongo Mukadi NTN & PARTNERS SCRL

Baruch Kabuta Kapwa CABINET NGALIEMA

Rene Kala Konga

Edouard Kalemdi Bighusa CABINET DETA-CHRIST

Christian Kamvunze Manango CABINET MATADI ET ASSOCIÉS

Eddy Kapepula Kanya AVOCAT

Benoit Kapila SDV LOGISTICS

Alexis Kapongo PELESA AND ASSOCIATES I AW FIRM

Donatien Kasseyet Kalume AXCESS-CONGO

Robert Katambu

CABINET LUBALA & ASSOCIÉS

Pascal Katanga MINISTÈRE DES AFFAIRES FONCIÈRES

Onezime Kaunda REGISTRE COMMERCE ET CREDIT IMMOBILIER

Clement Kayambe Muza CABINET D'AVOCAT MUZA

Dominique Kazyumba Muzangu CABINET MASAMBA

Cvnthia Kikata

Dieudonné Kfuma CABINET KHUMA ET BEKOMBE

BANQUE CENTRALE DU CONGO Alphonse Kitoko Gbede CABINET DETA-CHRIST

Laura Kokolo SOCIÉTÉ D'EXPLOITATION DU GUICHET UNIQUE INTÉGRAL DU COMMERCE EXTÉRIEUR (SEGUCE)

Beni Guy Komanda

Marc Kongomayi Mulumba SOCIÉTÉ NATIONALE D'ELECTRICITÉ (SNEL)

Phistian Kubangusu Makiese

Fénelon Kyangaluka SOCIÉTÉ DE TECHNIQUES SPÉCIALES (STS) Levy Lendo M'Vangi GRÉENSTUDIO & PARTNERS

Patrick Lenge Kabwita COMMERCIAL COURT (TRIBUNAL DE COMMERCE DF KINSHASA/MATETE)

Jean-Marie Lepriya Molenge CABINET NGALIEMA

Desiré Likolo **FGFC**

Ilan Liongi Ilankaka CABINET MASAMBA

Guy Loando M. GIM & ASSOCIATES

Jean-Pierre Kevin Lofumbwa DELOITTE RDC

Faustin Lokuma Mbela

Emmanuel Lubala Mugisho CABINET LUBALA & ASSOCIÉS

Vital Lwanga Bizanbila CABINET VITAL LWANGA

Aubin Mabanza KLAM & PARTNERS AVOCATS

Béatrice Mabanza KLAM & PARTNERS AVOCATS

Ir Adolphe Mabulena Massamba MINISTÈRE DE L'URBANISME ET DE L'HABITAT

Yves Madre DELOITTE RDC

Serge Mangungu

Ted Matunga **BMCG** Blaise Mbatshi

BMCG Dominique Migisha

TELECONSEIL CONGO

Marie-Thérèse Moanda KLAM & PARTNERS AVOCATS

Patou Monkinda Molanga PROCREDIT BANK

Dodo Mombo **FGFC**

Gerard Mugangu Kulimushi MINISTÈRE DES AFFAIRES **FONCIÈRES**

Céléstine Mukalay Kionde CABINET DU PRÉSIDENT DE LA RÉPUBLIQUE

Kinongo Mukemu CENTRE CONGOLAIS POUR LE DÉVELOPPEMENT DURABLE (CODED)

Kennedy-Pierre Mukendi-Mukepesha MINISTÈRE DE L'URBANISME ET DE L'HABITAT

Vaval Mukobo CABINET NGALIEMA

Eliance Muloji Wa Mbuyi CABINET NGALIEMA

Jean-Pierre Mulumba Mukengeshavi COMMERCIAL COURT (TRIBUNAL DE COMMERCE DE KINSHASA/MATETE)

Hilaire Mumvudi Mulangi MINISTÈRE DE L'URBANISME ET DE L'HABITAT

Kisolokele Mvete GUICHET UNIQUE DE CRÉATION D'ENTREPRISE Philippe Mvita Kabasele BANQUE CENTRALE DU CONGO

Jean-Paul Mvuni Malanda CABINET NGALIEMA

Roger Dikuenda Mwamba DIRECTION GÉNÉRALE DES IMPÔTS (DGI), MINISTÈRE DES FINANCES

Nicaise Navanga SDV LOGISTICS

Matadi Nenga Gamanda CABINET MATADI ET ASSOCIÉS

Eric Ngabo Kalesh NTN & PARTNERS SCRL

Emmanuel Ngalamulume Kalala NTN & PARTNERS SCRL

Joseph Ngalamulume Lukalu CABINET YOKO ET ASSOCIÉS

Zéphyrin Ngaliema Mukoko CABINET NGALIEMA

Patrick Ngandu Ndjangu CABINET NGALIEMA

Felly Ngobila KLÁM & PARTNERS AVOCATS

Placide Nkala Basadilua GUICHET UNIQUE DE CRÉATION D'ENTREPRISE

Bernard Nsimba Bilandu CABINET MASAMBA

Victorine Bibiche Nsimba Kilembe CARINET YOKO ET ASSOCIÉS

Tresor Nsuadi SOCIÉTÉ D'EXPLOITATION DU GUICHET UNIOUE INTÉGRAL DU COMMERCE EXTÉRIEUR (SEGUCE)

Papy Nzita Lendo

Abdoulaye G. Ouane KLAM & PARTNERS AVOCATS

Emile Lambert Owenga Odinga CABINET OWENGA

Destin Pelete LA GENERALE DE SERVICES LA FONTAINE

Joseph Plesers GTM

Xavier Pollet COMEXAS

Stephane Ramquet **COMEXAS**

Mike Sadek FLICOM

Freddy Mulamba Senene MULAMBA & ASSOCIATES LAW FIRM

Moise Tangala CABINET IRÉNÉE FALANKA

Bernard Tambagendite SOCIÉTÉ NATIONALE D'ELECTRICITÉ (SNEL)

Patience Tombola **GREENSTUDIO & PARTNERS**

William Tsasa KIAM & PARTNERS AVOCATS

Christian Tshibanda Mulunda NTN & PARTNERS SCRL

Antoine Tshibuabua Mbuvi SOCIÉTÉ NATIONALE D'FLECTRICITÉ (SNEL)

Dieudonné Tshibum Mbaz DIRECTION GÉNÉRALE DES IMPÔTS (DGI), MINISTÈRE DES FINANCES

Arthur Beyako Tukebele SOCIÉTÉ NATIONALE D'ELECTRICITÉ (SNEL)

Seraphin Umba YAV & ASSOCIATES

Albert Wumba ASPEN CONGO

Pierre Dieudonne Yansenga Lumeka CARINET YOKO ET ASSOCIÉS

CONGO, REP.

FRANCK EXPORT CONGO

Elisabeth Ajamen BEAC SIÈGÉ Patrice Bazolo

PWC Prosper Bizitou

PWC

Alexis Debi PWC

Lydie Diawara ŚNE (SOCIÉTÉ NATIONALE D'FI ECTRICITÉ)

Mathias Essereke CABINET D'AVOCATS MATHIAS ESSEREKE

Joe Pépin Foundoux PWC

Alexis Vincent Gomes CABINET D'AVOCATS GOMES

Moïse Kokolo **PWC**

Christian Eric Locko BRUDEY, ONDZIEL GNELENGA, LOCKO CABINET D'AVOCATS

Jean-Pierre Kevin Lofumbwa DELOITTE RDC

Salomon Louboula ETUDE NOTARIALE LOUBOULA

Felix Makosso Lassi CABINET NOTARIAL LASSI

Jay Makoundou PWC

Thierry Mamimoue CABINET D'AVOCATS GOMES

Ado Patricia Marlene Matissa CABINET NOTARIAL MATISSA

Benic Mbanwie Sarr **PWC**

Françoise Mbongo CABINET MBONGO

Firmin Moukenaue CABINET MOUKENGUE

Gaspard Ngoma MINISTÈRE DE LA CONSTRUCTION, DE L'URBANISME, DE LA VILLE ET DU CADRE DE VIE

Esther Nanette Note CHAMBRE DES NOTAIRES DU CONGO

Aimé Pamhou BOLLORÉ TRANSPORTS & LOGISTIQUES

Andre François Quenum CABINET ANDRE FRANCOIS QUENUM

Arielle Razafimahefa JOHN W. FFOOKS & CO. Alain Vdbrigghe COPI OM

Jean Jacques Youlou

Volana Sandra Zakariasy JOHN W. FFOOKS & CO.

Alpha Zinga Moko

COSTA RICA

BATALLA SALTO LUNA

TRANSUNION

Luis Acuna ASESORES LEGALES EN PROPIEDAD INDUSTRIAL

Mariana Alfaro CORDERO & CORDERO AROGADOS

Paula Amador PWC COSTA RICA

Arnoldo André I FXINCORP

Carlos Araya CENTRAL LAW—OUIROS **ABOGADOS**

Carlos Arias
OLLER ABOGADOS

Luis Diego Barahona PWC COSTA RICA

Alejandro Bettoni Traube **ASÉJUR**

Eduardo Calderón-Odio RIP AROGADOS

Giorginella Carranza G LÓGISTICS COSTA RICA SA

Juan Carreras LEX COLINSEL

Sofia Carreras Nunez OLLER ABOGADOS

Adriana Castro **BLP ABOGADOS**

Margot Chinchilla Alejandra Dobles

PRÓYECTOS ICC SA Roberto Esquivel Cerdas OLLER ABOGADOS

Irene Fernández LEX COUNSEL

Nancy Flores **ASEJUR**

Dieter Gallop Fernández G LOGISTICS COSTA RICA SA

Miguel Golcher Valverde COLEGIO DE INGENIEROS ELECTRICISTAS, MECÁNICOS E INDUSTRIALES

Karla González-Bolaños BLP ABOGADOS

Paola Gutiérrez Mora LEX COUNSEL

Mario Gutiérrez Quintero LEX COUNSEL

Mario Guzman DESAROLLOS EVJ

lorge Hernández COLEGIO DE INGENIEROS ELECTRICISTAS, MECÁNICOS E INDUSTRIALES

Randall Zamora Hidalgo COSTA RICA ABC

Elvis Jiménez Gutiérrez SUPERINTENDENCIA GENERAL DE ENTIDADES FINANCIERAS

Kattia Madrigal Hernández CÁMARA COSTARRICENSE DE LA CONSTRUCCIÓN

Johan Mena Cubero INSTITUTO NACIONAL DE VIVIENDA Y LIRRANISMO

Andrés Mercado Castro OLIER AROGADOS

Pamela Meza OLIER AROGADOS

Mario Miranda GESTORÍA DE DESARROLLO INMOBILIARIO GDI SA

Jaime Molina PROYECTOS ICC SA

Eduardo Montoya Solano SUPERINTENDENCIA GENERAL DE ENTIDADES FINANCIERAS

Ana Cristina Mora EXPERTIS GHP ABOGADOS

Juan Manuel Mora RF&R ARAGADOS

Ricardo Murillo SOCIACO

Cecilia Naranjo LEX COUNSEL

Juan Carlos Navarro TRANSMARES COSTA RICA

Pedro Oller OLIER AROGADOS

Mauricio París EXPERTIS GHP ABOGADOS

Natasha Perez **LEXINCORP** Roger Petersen

P LAW GROUP Alvaro Quesada Loría

AGUILAR CASTILLO LOVE Mario Rodriguez TRANSMARES COSTA RICA

Karla Rojas GESTORÍA DE DESARROLLO

INMOBILIARIO GDI SA Miguel Ruiz Herrera

LEX COUNSEL Juliana Salamanca Valderrama BDG BUILDING PROJECTS SA

Mauricio Salas BLP ABOGADOS

Alberto Salas Salinas

BLP ABOGADOS Julia Sánchez

LEXINCORP Luis Sánchez FACIO & CAÑAS, MEMBER OF LEX MUNDI

Luis Sibaja LEX COUNSEL

Alonso Vargas I EXINCORP Eugenio Vargas

LEXINCORP Marianela Vargas

PWC COSTA RICA Abril Villegas OLLER ABOGADOS

Jonathan Villegas Alvarado SOCIACO

Rodrigo Zapata GESTORÍA DE DESARROLLO INMOBILIARIO GDI SA

Guillermo Emilio Zúñiga González EXPERTIS GHP ABOGADOS Jafet Zúñiga Salas SUPERINTENDENCIA GENERAL DE ENTIDADES FINANCIERAS

CÔTE D'IVOIRE

BARRY CALLEBAUT

BCFAO

CABINET EXPERTISES

CREDITINFO VOLO

EACOCE SARL

FOLIS

MINISTÈRE DE L'AGRICULTURE ET DU DÉVELOPPEMENT RURAL

SABKA

SACO

Narcisse Aka COUR COMMUNE DE JUSTICE ET D'ARBITRAGE (CCJA) DE L'OHADA

Alice Anthony Diomande CABINET FADIGA, KACOUTIÉ & ANTHONY DIOMANDE

Me Bah Ibrahima Bemba

Alexandre Bairo KSK SOCIÉTÉ D'AVOCATS

Françoise Mariame Bedie GROUPEMENT PROFESSIONNEL DES EXPORTATEURS DE CAFÉ ET DE CACAO

Abou Berte

Binde Binde AFRICA TRANS-LOGISTICS INTERNATIONAL

Liliane Boa DELOITTE

Joseph Bonlong AUDI-CI

Michel Kizito Brizoua-Bi ASSOCIATION DES CABINETS D'AVOCATS D'AFFARIES AFRICAINS

Kacou Jean Brou TRIBUNAL DE COMMERCE ARIDIAN

Lassiney Kathann Camara CLK AVOCATS

Thierry Court TIERI

Arsène Dablé SCPA DOGUÉ-ABBÉ YAO & ASSOCIÉS

Mireille Debrimou CABINET FIDECA

Zirignon Constant Delbe MINISTÈRE DE L'AGRICULTURE ET DU DÉVELOPPEMENT RURAL

Albert Diadhiou COCOA TRADE IVOIRE

Assiata Diakité ZEF SÉCURITÉ

Cheick Diop CABINET DU DOCTEUR CHEICK DIOP AVOCATS

Yolande Doukoure Séhinabou DSY ARCHITECTE

Dorothée K. Dreesen ETUDE MAÎTRE DREESEN

Salomon Ekra NESTLE (COTE D'IVOIRE) Esmel Emmanuel Essis GUICHET UNIQUE DE L'INVESTISSEMENT EN CÔTE D'IVOIRE—CEPICI

Ramatou Fall GUICHET UNIQUE DE L'INVESTISSEMENT EN CÔTE D'IVOIRE—CEPICI

Claude-Andrée Groga CABINET JEAN-FRANÇOIS CHAUVEAU

Barnabe Kabore

Sylvestre Kipre

Angaman Koaudio KSK SOCIÉTÉ D'AVOCATS

Noël Koffi CABINET NOËL Y. KOFFI

Yocoli Grâce Konan SCPA DOGUÉ-ABBÉ YAO & ASSOCIÉS

Adiaratou Kone CABINET D'AVOCATS ADIARATOU KONE

Mahoua Kone ETUDE DE MAÎTRE KONE MAHOUA

Youssouf Koné GROUPEMENT PROFESSIONNEL DES EXPORTATEURS DE CAFÉ ET DE CACAO

Antoine Koné Yoha

ORAKYZEMA ARCHITECTOURA

Marc Arthur Kouacou MAZARS CI

Beni Ngouan Kouame SITRAV SARL

Gilles Kouamé PWC CÔTE D'IVOIRE

David Kouassi KSK SOCIÉTÉ D'AVOCATS

Marylene Kouassi KSK SOCIÉTÉ D'AVOCATS

Blaise Kouassi Kouadio SIELD

Micheline Koudou DELOITTE

Roger Laubhouet

MOUVEMENT DES PETITES
ET MOYENNES ENTREPRISES
DE CÔTE D'IVOIRE

Franck Lokrou CONDICAF

Desire Racine M'Bengue ATELIER M-RAUD

Roger M'Bengue ATELIER M-RAUD

Djimasna N'Doningar COUR COMMUNE DE JUSTICE ET D'ARBITRAGE (CCJA) DE L'OHADA

Georges N'Goan CABINET N'GOAN, ASMAN & ASSOCIÉS

Isabelle Niamkey CLK AVOCATS

Madou Ouattara

Deborah Paint

COCOA TRADE IVOIRE Sandra Andrianina

Rakotomalala

JOHN W. FFOOKS & CO. Zinda Sawadogo KSK SOCIÉTÉ D'AVOCATS Wanvague Sekongo SNATP GROUP

Isabelle Sokolo-Boni BILE-AKA, BRIZOUA-BI & ASSOCIÉS

Mamadou Sylla LABORATOIRE DU BATIMENT ET DES TRAVAUX PUBLICS

Gwénaelle Teruin CABINET JEAN-FRANÇOIS CHAUVEAU

Koffi Noël Yao CABINET YZAS BAKER TILLY

Volana Sandra Zakariasy JOHN W. FFOOKS & CO.

Seydou Zerbo SCPA DOGUÉ-ABBÉ YAO & ASSOCIÉS

CROATIA

HEP DISTRIBUTION SYSTEM OPERATOR LTD.

PWC CROATIA

Ivona Andelovic ODVJETNIČKO DRUŠTVO GLINSKA & MIŠKOVIĆ D.O.O.

Škugor Ante LAW FIRM BOŽIĆ, ILIĆ, ŽAJA AND PARTNERS LTD.

Luka Antunovic LAW OFFICE IVAN ŽUPAN AND MELITA BABIĆ

Andrea August AGENCY FOR INVESTMENTS AND COMPETITIVENESS

Zoran Avramović MINISTRY OF JUSTICE

Petra Balaž ČAČÍĆ & PARTNERS LAW FIRM

Hrvoje Bardek
BARDEK, LISAC, MUŠEC,
SKOKO D.O.O. IN
COOPERATION WITH CMS
REICHROHRWIG HAINZ
RECHTSANWÄITE GMRH

Marija Bartoluci LAW FIRM LEKO I PARTNERI

Bojan Bizic FINA

Zoran Bohaček CROATIAN BANKING ASSOCIATION

Martina Bosak LAW FIRM LEKO I PARTNERI

Željka Bregeš COMMERCIAL COURT

Dalibor Briski GRANT THORNTON

Mijo Brković HROK D.O.O.

Rajka Bunjevac CROATIAN CHAMBER OF ARCHITECTS

Belinda Čačić ČAČIĆ & PARTNERS LAW FIRM

Danijel Cajkovac MINISTRY OF FINANCE, TAX ADMINISTRATION

Biserka Čmrlec-Kišić CROATIAN NOTARIES CHAMBER

Eva Cotman LOTUS ARCHITECTI

lva Crnogorac DIVJAK, TOPIĆ & BAHTIJAREVIĆ Ivan Ćuk VUKMIR & ASOCIATES

Saša Divjak DIVJAK, TOPIĆ & BAHTIJAREVIĆ

Luka Dorotic

MADIRAZZA & PARTNERS

Mladen Dragičević LAW FIRM DRAGIČEVIĆ & PARTNERS

Mirta Dusparić CROATIAN BANK FOR RECONSTRUCTION AND DEVELOPMENT

Božidar Feldman MATIC, FELDMAN & HERMAN LAW FIRM

Miroslav Filipovic

ARHITEKTI FILIPOVIC

Ivan Franc
ZAGORJE—TEHNOBETON D.D.

MINISTRY OF JUSTICE
Tomislava Furčić

Mirela Fučkar

LAW OFFICE FURCIC Ivan Gjurgjan GJURGJAN & ŠRIBAR

GJURĠJAŃ & ŠRIBAR RADIĆ LAW FIRM

Marta Glasnovic EY SAVJETOVANJE D.O.O.

Dino Gliha ČAČIĆ & PARTNERS LAW FIRM

Krešimir Golubić GOLMAX D.O.O.

Anja Grbeš MAĆEŠIĆ & PARTNERS LTD.

Iva Grgić BARDEK, LISAC, MUŠEC, SKOKO D.O.O. IIN COOPERATION WITH CMS REICHROHRWIG HAINZ RECHTSANWÄLTE GMBH

Sonja Herceg CROATIAN BANK FOR RECONSTRUCTION AND DEVELOPMENT

Sandra Hutter CROATIAN ENERGY REGULATORY AGENCY

Branimir Iveković IVEKOVIĆ LAW OFFICE

Tina Jakupak COMMERCIAL COURT

Irina Jelčić HANŽEKOVIĆ & PARTNERS LTD., MEMBER OF LEX MUNDI

Tamara Jelić Kazić ODVJETNIČKO DRUŠTVO BARDEK, LISAC, MUŠEC, SKOKO D.O.O. IN COOPERATION WITH CMS REICH-ROHRWIG HAINZ

Zofi Jeric AZ PROJEKT

Saša Jovičić

Maja Josipovic
ZAGREB COMMERCIAL COURT

WOLF THEISS Ana Junaković LAKTIC & PARTNERS LAW FIRM LTD.

Doroteja Jurcic LAW FIRM DRAGIČEVIĆ & PARTNERS

Josipa Jurčić PRALJAK & SVIĆ Tena Jurišić ODVJETNIČKO DRUŠTVO GUNSKA & MIŠKOVIĆ D.O.O.

Petra Jurković Mutabžija CROATIAN BANK FOR RECONSTRUCTION AND DEVELOPMENT

Andrijana Kastelan ŽURIĆ I PARTNERI D.O.O.

Irina Konjic MINISTRY OF FINANCE, TAX ADMINISTRATION

Linda Križić DIVJAK, TOPIĆ & BAHTIJAREVIĆ

Anita Krizmanić
MAĆEŠIĆ & PARTNERS I TD.

Ivan Krnic PRALJAK & SVIĆ Ivan Kusalić

LAW OFFICE IVAN KUSALIĆ Dubravka Lacković BARDEK, LISAC, MUŠEC, SKOKO D.O.O. IN COOPERATION WITH CMS REICHROHRWIG HAINZ RECHTSANWÄLTE GMBH

Dinko Lauš LAURA D.O.O. Sandra Lauš LAURA D.O.O.

Ivan Ljubic CROATIAN CHAMBER OF ARCHITECTS

Ana Lubura

GARK KONZALTING D.O.O.

Miran Mačešić MAĆEŠIĆ & PARTNERS LTD.

MADIRAZZA & PARTNERS
Mihaela Malenica

Josip Madirazza

VIDAN ATTORNEYS-AT-LAW Ivan S. Maleš ODVJETNIČKO DRUŠTVO

GLINSKA & MIŠKOVIĆ D.O.O. Ivana Manovelo MAĆEŠIĆ & PARTNERS LTD.

Danko Markovinović STATE GEODETIC ADMINISTRATION

Ivana Markovinovic Zunko
VEDRIŠ & PARTNERS LAW FIRM

Josip Martinić WOLF THEISS

Tin Matić TIN MATIĆ LAW OFFICE

Ema Menđušić Škugor DIVJAK, TOPIĆ & BAHTIJAREVIĆ

Danijel Meštrić VARAŽDIN COUNTY

Fran Mihaljević LAW FIRM BOŽIĆ, ILIĆ, ŽAJA AND PARTNERS LTD.

Filip Milak CROATIAN NOTARIES CHAMBER

Andrea Mršić LAW FIRM BOŽIĆ, ILIĆ, ŽAJA AND PARTNERS LTD.

Zeljana Muslim FINANCIAL AGENCY— HITRO.HR CENTER

Branka Niemann ECOVIS Jelena Orlic WOLF THEISS Ivan Branimir Pavicic BDV LEGAL

Andrea Pavlek GJURGJAN & ŠRIBAR RADIĆ LAW FIRM

Tomislav Pedišić VUKMIR & ASOCIATES

Josip Peric LAW FIRM BOŽIĆ, ILIĆ, ŽAJA AND PARTNERS LTD.

Tatjana Pinhak MINISTRY OF JUSTICE

Ivan Pižeta ŠAVORIĆ & PARTNERS

Miroslav Plašćar ŽURIĆ I PARTNERI D.O.O.

Igor Poljanić ŠAVORIĆ & PARTNERS

Lucija Popov CROATIAN NOTARIES CHAMBER

Branimir Puskarić KORPER & PARTNERI LAW FIRM

Hrvoje Radić GJURGJAN & ŠRIBAR RADIĆ LAW FIRM

Sanja Rodek LAW FIRM LEKO I PARTNERI

Luka Salar ODVJETNIČKO DRUŠTVO GLINSKA & MIŠKOVIĆ D.O.O.

Boris Šavorić ŠAVORIĆ & PARTNERS

Zvonko Sedmak MINISTRY OF FINANCE, TAX ADMINISTRATION

Slaven Šego *ŠEGO LAW OFFICE*

Zvonimir Sever CROATIAN CHAMBER OF CIVIL ENGINEERS

Katarina Simac ODVJETNIČKO DRUŠTVO GLINSKA & MIŠKOVIĆ D.O.O.

Dušanka Šimunović CROATIAN CHAMBER OF ARCHITECTS

Ana-Marija Skoko BARDEK, LISAC, MUŠEC, SKOKO D.O.O. IN COOPERATION WITH CMS REICHROHRWIG HAINZ RECHTSANWÄLTE GMBH

Valentina Šokec KORPER & PARTNERI LAW FIRM

Alan Soric ALAN SORIC & ALEKSANDRA TOMEKOVIC DUNDA LAW OFFICE

Morena Šoštarić GJURGJAN & ŠRIBAR RADIĆ LAW FIRM

Gordana Spehar Hafizovic
MINISTRY OF CONSTRUCTION
AND PHYSICAL PLANNING

Irena Šribar Radić GJURGJAN & ŠRIBAR RADIĆ LAW FIRM

Bernardica Stipic MINISTRY OF FINANCE, TAX ADMINISTRATION

Jana Štrangarević ČAČIĆ & PARTNERS LAW FIRM

Vatroslav Subotic MINISTRY OF LABOUR AND PENSION SYSTEM Ivana Sučević-Sorić MFI IN

Goranka Šumonja Laktić LAKTIC & PARTNERS LAW FIRM LTD.

Marin Svić PRALJAK & SVIĆ

Tin Težak MADIRAZZA & PARTNERS

Branko Toncic CARGO PARTNERS—ABC EUROPEAN AIR & SEA CARGO

Luka Urbac ODVJETNIČKO DRUŠTVO GLINSKA & MIŠKOVIĆ D.O.O.

Hrvoje Vidan VIDAN ATTORNEYS-AT-LAW

Matea Vidjak LAW FIRM LEKO I PARTNERI

Igor Vidra MINISTRY OF JUSTICE Mario Vrdoljak

WOLF THEISS
Laurenz Vuchetich

BDV LEGAL

Marin Vuković

DIVJAK, TOPIĆ & BAHTIJAREVIĆ

Petar Živković DIVJAK, TOPIĆ & BAHTIJAREVIĆ

Jelena Zjacic MAĆEŠIĆ & PARTNERS LTD.

Bosiljko Zlopaša CUSTOMS DIRECTORATE OF CROATIA

Andrej Žmikić DIVJAK, TOPIĆ & BAHTIJAREVIĆ LAW FIRM

Ivan Zornada WOLF THEISS

Anamaria Zuvanic ODVJETNIČKO DRUŠTVO GLINSKA & MIŠKOVIĆ D.O.O.

CYPRUS

P.G. ECONOMIDES & CO. LIMITED

PAPAPHILIPPOU & CO. ADVOCATES AND LEGAL CONSULTANTS

Achilleas Amvrosiou ARTEMIS BANK INFORMATION SYSTEMS LTD.

Andreas Andreou CYPRUS GLOBAL LOGISTICS

Marios Andreou PWC CYPRUS

Chryso Antoniou ALEXANDROS ECONOMOU LLC

Ioannis Antoniou

loanna Apostolidou MINISTRY OF FINANCE, TAX DEPARTMENT

Katia Argyridou PWC CYPRUS

Anita Boyadjian
INFOCREDIT GROUP LTD.

Georgia P. Charalambous DELOITTE

Harry S. Charalambous KPMG

Hadjinicolaou Christina MINISTRY OF FINANCE, TAX DEPARTMENT Antonis Christodoulides PWC CYPRUS

Constantinos Christofides

Christiana Christou SOCIAL INSURANCE SERVICES, MINISTRY OF LABOUR, WELFARE AND SOCIAL INSURANCE

Kypros Chrysostomides DR. K. CHRYSOSTOMIDES & CO. LLC

Chryso Dekatris
DR. K. CHRYSOSTOMIDES
& CO. LLC

Achilleas Demetriades LELLOS P. DEMETRIADES LAW OFFICE LLC

Chrysses Demetriades CHRYSSES DEMETRIADES & CO. LLC

Eleni Droussioti
DR. K. CHRYSOSTOMIDES
& CO. LLC

Alexandros Economou ALEXANDROS ECONOMOU LLC

Lefteris S. Eleftheriou CYPRUS INVESTMENT PROMOTION AGENCY

Anna Fantarou MINISTRY OF FINANCE, TAX DEPARTMENT

Elena Frixou ARTEMIS BANK INFORMATION SYSTEMS LTD.

Phedra Gregoriou MINISTRY OF JUSTICE AND PUBLIC ORDER

Michael Grekas KPMG

Marios Hadjigavriel ANTIS TRIANTAFYLLIDES & SONS LLC

Costas Hadjimarcou LEPTOS ESTATES

Andreas loannides ELECTRICITY AUTHORITY OF CYPRUS

Elena loannides DR. K. CHRYSOSTOMIDES & CO. LLC

Eleftheria Ioannou MINISTRY OF ENERGY, COMMERCE, INDUSTRY AND TOURISM

Georgios Karrotsakis INSOLVENCY SERVICE, DEPARTMENT OF REGISTRAR OF COMPANIES AND OFFICIAL RECEIVER

Christia-Lydia Kastellani DR. K. CHRYSOSTOMIDES & CO. LLC

Maria Katsikidou ALEXANDROS ECONOMOU LLC

Harris Kleanthous DELOITTE

Spyros G. Kokkinos DEPARTMENT OF REGISTRAR OF COMPANIES AND OFFICIAL RECEIVER

Christina Kotsapa ANTIS TRIANTAFYLLIDES & SONS LLC

Kyriacos Kouros MINISTRY OF INTERIOR— TECHNICAL SERVICES Theodoros Kringou FIRST CYPRUS CREDIT BUREAU

Nicholas Ktenas ELIAS NEOCLEOUS & CO. LLC

Andrie Kypridemou INSOLVENCY SERVICE, DEPARTMENT OF REGISTRAR OF COMPANIES AND OFFICIAL RECEIVER

Maria Kyriacou ELIAS NEOCLEOUS & CO. LLC

Olga Lambrou

MOUAIMIS & MOUAIMIS LLC

Andreas Lelekis CHRYSSES DEMETRIADES & CO. LLC

Margarita Liasi *KPMG*

Antonis Loizou ANTONIS LOIZOU & ASSOCIATES

Achilleas Malliotis ELIAS NEOCLEOUS & CO. LLC

Michalis Marcou ELECTRICITY AUTHORITY OF CYPRUS

George V. Markides

Pieris M. Markou DELOITTE

Zoe Mina DELOITTE

Efrosini Monou
ELIAS NEOCLEOUS & CO. LLC

Michalis Mouaimis MOUAIMIS & MOUAIMIS LLC

Panayotis Mouaimis MOUAIMIS & MOUAIMIS LLC

Varnavas Nicolaou PWC CYPRUS

Georgios Papadopoulos
M. ELIADES & PARTNERS LLC

Christos Papamarkides DELOITTE

Andriana Patsalosavvi MINISTRY OF INTERIOR— TECHNICAL SERVICES

Chrysilios Pelekanos PWC CYPRUS

loanna Petrou PWC CYPRUS

Louiza Shiali

Maria Petsa CYPRUS STOCK EXCHANGE

Haris Satsias LELLOS P. DEMETRIADES LAW OFFICE LLC

PWC CYPRUS

loanna Siammouti

ANTIS TRIANTAFYI I IDFS

& SONS LLC
Eliza Stasopoulou
CYPRUS STOCK EXCHANGE

Stefanos Stefani GENESIS LOGISTICS LTD.

Athina Stephanou MINISTRY OF FINANCE, TAX DEPARTMENT

Anna Stylianou ARTEMIS BANK INFORMATION SYSTEMS LTD.

Electra Theodorou

ALEXANDROS ECONOMOU LLC

Georgia Theodorou PWC CYPRUS

Stelios Triantafyllides ANTIS TRIANTAFYLLIDES & SONS LLC

Vasiliki Triantafyllides ANTIS TRIANTAFYLLIDES & SONS LLC

Tryfonas Tryfonos DEPARTMENT OF REGISTRAR OF COMPANIES AND OFFICIAL RECEIVER

Andrie Tsima
MINISTRY OF FINANCE,
TAX DEPARTMENT
Chrysilios Vassiliou

DELOITTE
Christiana Vassiliou Miliou
ANTIS TRIANTAFYLLIDES

& SONS LLC Vasos Yiazos MINISTRY OF INTERIOR— TECHNICAL SERVICES

Olga-Maria Zenon
ANTIS TRIANTAFYLLIDES
& SONS LLC

CZECH REPUBLIC

KPMG ČESKÁ REPUBLIKA, S.R.O.

Jan Andruško WHITE & CASE

Denisa Assefová SCHOENHERR

Lukáš Balada Municipality of Prague 1, Trade Licensing Department

Libor Basl BAKER MCKENZIE

Tomáš Běhounek BNT ATTORNEYS-AT-LAW

Jan Beres KOCIÁN ŠOLC BALAŠTÍK, ADVOKÁTNÍ KANCELÁŘ, S.R.O.

SCHOENHERR

Matyas Bokuvka
WHITE & CASE

David Borkovec

PWC CZECH REPUBLIC

Rudolf Bicek

David Bujgl SQUIRE PATTON BOGGS V.O.S. ADVOKÁTNÍ KANCELÁŘ

Jan Capek *EY*

Ivan Chalupa SQUIRE PATTON BOGGS V.O.S. ADVOKÁTNÍ KANCELÁŘ

Jiří Chejn SQUIRE PATTON BOGGS V.O.S. ADVOKÁTNÍ KANCELÁŘ

Pavel Cirek
ENERGY REGULATOR OFFICE

Vladimír Čížek SCHOENHERR Jiří Culka

GLATZOVÁ & CO. Martin Dančišin GLATZOVÁ & CO.

Kamila Daňková WHITE & CASE

Pavel Dejl KOCIÁN ŠOLC BALAŠTÍK, ADVOKÁTNÍ KANCELÁŘ, S.R.O. Svatava Dokoupilova CZECH OFFICE FOR SURVEYING, MAPPING AND CADASTRE

Kristýna Domokošová WHITE & CASE

Tereza Dosedělová DVOŘÁK HAGER & PARTNERS

Dagmar Dubecka KOCIÁN ŠOLC BALAŠTÍK, ADVOKÁTNÍ KANCELÁŘ, S.R.O.

Jiří Dvořák GRANT THORNTON ADVISORY

Tereza Erényi PRK PARTNERS S.R.O. ADVOKÁTNÍ KANCELÁŘ, MEMBER OF LEX MUNDI

Vojtěch Faltus DVOŘÁK HAGER & PARTNERS

Eva Gebhartová WHITE & CASE

Mirjana Gray WHITE & CASE

Michal Hanko
BUBNIK, MYSLIL & PARTNERS

Marie Hasíková SCHOENHERR

Martin Hofman CRIF—CZECH CREDIT BUREAU AS

Vít Horáček LEGALITÉ ADVOKÁTNÍ KANCELÁŘ S.R.O.

Ondřej Hromádko MUNICIPALITY OF PRAGUE 1, TRADE LICENSING DEPARTMENT

David Ilczyszyn WHITE & CASE

Ivo Janda WHITE & CASE

Juraj Juhás GLATZOVÁ & CO. Ludvik Juřička

HAVEL & PARTNERS S.R.O., ADVOKÁTNÍ KANCELÁŘ

Lucie Kačerová KOCIÁN ŠOLC BALAŠTÍK, ADVOKÁTNÍ KANCELÁŘ, S.R.O.

Petr Kalensky WHITE & CASE

Jan Klas CZECH ASSOCIATION OF ENERGY SECTOR EMPLOYERS

Martina Kneiflová

Jan Kovar CRIF—CZECH CREDIT BUREAU AS

Jan Krampera DVOŘÁK HAGER & PARTNERS

Petr Kucera CRIF—CZECH CREDIT BUREAU AS

Bohumil Kunc NOTARIAL CHAMBER OF THE CZECH REPUBLIC—NOTÁŘSKÁ KOMORA ČESKÉ REPUBLIKY

Petr Kusy MINISTRY OF FINANCE

Petr Kvapil KVAPIL & ŠULC Lukas Lejcek BDP-WAKESTONE S.R.O. Jakub Lichnovský
PRK PARTNERS S.R.O.
ADVOKÁTNÍ KANCELÁŘ,
MEMBER OF LEX MUNDI

David Linek KOCIÁN ŠOLC BALAŠTÍK, ADVOKÁTNÍ KANCELÁŘ, S.R.O.

Adela IKelnerova MINISTRY OF FINANCE

Tomáš Mach WHITE & CASE Daniela Machova

NOTARIAL CHAMBER OF THE CZECH REPUBLIC—NOTÁŘSKÁ KOMORA ČESKÉ REPUBLIKY

Peter Maysenhölder BNT ATTORNEYS-AT-LAW

Veronika Merjavá WHITE & CASE

David Musil PWC CZECH REPUBLIC

Barbora Nedvědová WHITE & CASE

Radim Neubauer NOTARIAL CHAMBER OF THE CZECH REPUBLIC—NOTÁŘSKÁ KOMORA ČESKÉ REPUBLIKY

Veronika Odrobinova DVOŘÁK HAGER & PARTNERS

Athanassios Pantazopoulos IKRP ROKAS & PARTNERS AND DR. A. PANTAZOPOULOS

David Plch WHITE & CASE

Štěpán Radkovský CZECH NATIONAL BANK

Tomáš Richter CLIFFORD CHANCE

Michal Rohacek FINANČNÍ SPRAVA—GENERAL FINANCIAL DIRECTORATE

Jaroslav Schulz INCZ CZ, S.R.O.

Mike Silin DHL CZECH REPUBLIC

Tomáš Škrha

Dana Sládečková CZECH NATIONAL BANK

Petr Smerkl WHITE & CASE

Aleš Smetanka KOCIÁN ŠOLC BALAŠTÍK, ADVOKÁTNÍ KANCELÁŘ, S.R.O.

Kristýna Solomonová MUNICIPALITY OF PRAGUE 1, TRADE LICENSING DEPARTMENT

Petra Stupkova PRK PARTNERS S.R.O. ADVOKÁTNÍ KANCELÁŘ, MEMBER OF LEX MUNDI

Marek Švehlík ŠVEHLÍ & MIKULÁŠ ADVOKÁTI, S.R.O.

Sarka Tlaskova NOTARIAL CHAMBER OF THE CZECH REPUBLIC—NOTÁŘSKÁ KOMORA ČESKÉ REPUBLIKY

Teresa Vaculikova WHITE & CASE

Daniel Vejsada PRK PARTNERS S.R.O. ADVOKÁTNÍ KANCELÁŘ, MEMBER OF LEX MUNDI

Aneta Vermachová
MINISTRY OF JUSTICE

Jiri Vlastnik VEJMELKA & WÜNSCH, S.R.O.

Stanislav Votruba PREDISTRIBUCE

Luděk Vrána VRÁNA & PARTNERS

Andrea Vrbkova VEJMELKA & WÜNSCH, S.R.O.

Jonathan Weinberg WHITE & CASE

Tomas Zach KOCIÁN ŠOLC BALAŠTÍK, ADVOKÁTNÍ KANCELÁŘ, S.R.O.

DENMARK

JUMBO TRANSPORT A/S

Elsebeth Aaes-Jørgensen NORRBOM VINDING, MEMBER OF IUS LABORIS

Bo Andersen REVISION KØBENHAVN I/S

Peter Bang PLESNER

Thomas Bang DLA PIPER DENMARK LAW FIRM P/S

Amanda Bruyant-Langer BECH-BRUUN LAW FIRM

Jacob Christensen PLESNER

Joan Cordtz PWC DENMARK

Frants Dalgaard-Knudsen PLESNER

Pia Dalziel MILLER ROSENFALCK LLP

Helle Feldborg ROVSING & GAMMELJORD

Magnus Gorridsen Fischer DLA PIPER DENMARK LAW FIRM P/S

Martin Fjeldhøj KROMANN REUMERT, MEMBER OF LEX MUNDI

Anne Birgitte Gammeljord ROVSING & GAMMELJORD

Henrik Groos ACCURA ADVOKATPARTNERSELSKAB

Louise Ingholt Gaarn Svendsen PLESNER

Jens Steen Jensen KROMANN REUMERT, MEMBER OF LEX MUNDI

Hans-Peter Jørgensen GORRISSEN FEDERSPIEL

Trine Kahr BRUUN & HJEJLE

Christian Kjølbye PLESNER

Kamilla Krebs KROMANN REUMERT, MEMBER OF LEX MUNDI

Mikkel Stig Larsen KROMANN REUMERT, MEMBER OF LEX MUNDI

Susanne Schjølin Larsen KROMANN REUMERT, MEMBER OF LEX MUNDI

Lise Lauridsen
BECH-BRUUN LAW FIRM

Jesper Avnborg Lentz GORRISSEN FEDERSPIEL Josephine Lorentsen BECH-BRUUN LAW FIRM

Pelle Lykke Rørbæk ROVSING & GAMMELJORD

Kasper Lykkegaard Sorensen SPEDMAN GLOBAL LOGISTICS AB

Thomas Maaberg Hansen PLESNER

Robert Mikelsons NJORD LAW FIRM

Anne Møller PWC DENMARK

Jesper Mortensen PLESNER

Andreas Nielsen BRUUN & HJEJLE

Klaus Okholm PWC DENMARK

Jim Øksnebjerg ADVOKATPARTNERSELSKABET HORTEN

Carsten Pedersen
BECH-BRUUN LAW FIRM

Simone Faerge Pedersen KROMANN REUMERT, MEMBER OF LEX MUNDI

Steen Rosenfalck
MILLER ROSENFALCK LLP

Kim Sejberg

Kenneth Skouv Dvinge KROMANN REUMERT, MEMBER OF LEX MUNDI

Jens Sørensen PWC DENMARK

Jane Stampe PWC DENMARK

Søren Toft Bjerreskov PLESNER

Kim Trenskow KROMANN REUMERT, MEMBER OF LEX MUNDI

Anders Worsøe MAGNUSSON

DJIBOUTI

BANK OF AFRICA MER ROUGE Mohamed Abayazid Houmed

Mohamed Abdi Hassan CABINET ARKIMED

Khaire Abdillahi Daher MINISTÈRE DU BUDGET

Ouloufa Ismail Abdo OFFICE DJIBOUTIEN DE LA PROPRIÉTÉ INDUSTRIELLE ET COMMERCIALE (ODPIC)

Mohamed-Kadar Abdoulkader Guedi MINISTÈRE DU BUDGET

Ahmed Abdourahman Cheik

Habon Abdourahman Cher PORT AUTHORITY (DORALEH MULTI-PURPOSE PORT)

Wahid Daher Aden PORT AUTHORITY (DORALEH MULTI-PURPOSE PORT)

Anissa Ali PORT AUTHORITY (DORALEH MULTI-PURPOSE PORT)

Sadik Ali Ismael CABINET ZK

Abdourahman Aouad Izzi MINISTÈRE DU BUDGET Habib Barkat Daoud BANQUE CENTRALE DE DIBOUTI

Houssein Mahamoud Barreh SERVICE DES DOMAINES ET DE LA CONSERVATION FONCIÈRE

Ali Omar Chirwa DIRECTION DE L'HABITAT ET DE L'URBANISME

Sofia Curradi

Nagat Wadie Daoud

Deka Moussa Dawaleh GUICHET UNIQUE

Jean Phillipe Delarue SOCIÉTÉ MARITIME L. SAVON & RIES

Bruno Detroyat SOCIÉTÉ MARITIME L. SAVON & RIES

Ali Dini AVOCAT À LA COUR

Hassan Mohamed Egue DIRECTION LEGISLATION & CONTENTIEUX DE LA DIRECTIONS DES IMPÔTS

Félix Emok N'Dolo GROUPE CHD

Guillaume Fines BANQUE POUR LE COMMERCE ET L'INDUSTRIE—MER ROUGE (BCI MR)

Fahmi Fouad

Djama Guelleh ELECTRICITÉ DE DJIBOUTI

Said Guelleh Darar MINISTÈRE DU BUDGET

Amina Houssein Guirreh

Bahar Mahamoud Hassan PORT AUTHORITY (DORALEH MULTI-PURPOSE PORT)

Abdoulkader Hassan Mouhoumed CABINET D'AVOCAT MAITRE ABDOULKADER HASSAN MOUHOUMED

Ramiss Houmed HLB DJIBOUTI

Moustafa Houssein Ali ELECTRICITÉ DE DJIBOUTI

Zeinab Kamil Ali

Sabrine Kassim Ali CAC INTERNATIONAL BANK

Francoise Larisse SOFRACOR SARL

Madina M. Bourhan GUICHET UNIQUE Ismael Mahamoud

UNIVERSITÉ DE DJIBOUTI Nima Mahamoud TRIBUNAL DE PREMIÈRE

INISTANCE

Fatouma Mahamoud Hassan

Alain Martinet

CABINET D'AVOCATS

MARTINET & MARTINET

Marie-Paule Martinet CABINET D'AVOCATS MARTINET & MARTINET Gouled Mohamed MINISTÈRE DE L'ENERGIE, CHARGE DES RESSOURCES NATURFITES

Habib Ibrahim Mohamed DIRECTION DE L'HABITAT ET DE L'URBANISME

Abdoulrazak Mohamed Ali ETUDE NOTARIALE GADILEH

Ibrahim Mohamed Omar CABINET CECA

Jean Montagne CABINET D'AVOCATS MONTAGNE

Rahma Omar Kamil GUICHET UNIQUE

Mahdi Osman DIRECTION DES DOMAINES ET DE LA CONSERVATION FONCIÈRE

Hisam Abas Rabache DIRECTION DES DOMAINES ET DE LA CONSERVATION FONCIÈRE

Abdallah Ali Rirache RIRACHE GROUP

Mohamed Robleh Djama
CABINET D'AVOCAT ROBLEH

Ayman Said AVOCAT

Djihad Said Ali NOTARY

Aicha Youssouf Abdi CABINET CECA

DOMINICA

Kertist Augustus WATERFRONT AND ALLIED WORKERS UNION

David Bruney

Yakima Cuffy DE FREITAS & DE FREITAS AND JOHNSON

Lisa de Freitas DE FREITAS & DE FREITAS AND JOHNSON

Casey Destang GRANT THORNTON

Gina Dyer DYER & DYER

Henry Dyer DYER & DYER

Evelina E-M. Baptiste MAGISTRATE COURT

Marvlyn Estrado KPB CHARTERED ACCOUNTANTS

Nathaniel George DOMLEC

Rhoda Joseph INVEST DOMINICA AUTHORITY

Justinn Kase
INDEPENDENT REGULATORY
COMMISSION

Glen Khan INDEPENDENT REGULATORY

COMMISSION Shaarme Laville

MILLENNIUM FREIGHT SERVICES
Frankie Lowe

DOMLEC

Michelle Matthew NATIONAL CO-OPERATIVE CREDIT UNION LIMITED Severin McKenzie MCKENZIE ARCHITECTURAL & CONSTRUCTION SERVICES INC.

Erick Mendes MINISTRY OF NATIONAL SECURITY, LABOUR AND IMMIGRATION

Richard Peterkin GRANT THORNTON

Eugene G. Royer EUGENE G. ROYER CHARTERED ARCHITECT

Kondwani Williams WILLIAMS & HORSFORD

Pearl Williams SUPREME COURT REGISTRY

Dawn Yearwood YEARWOOD CHAMBERS

DOMINICAN REPUBLIC

DIAZ REUS & TARG LLP

Juan Alcalde OMG

Melba Alcántara HEADRICK RIZIK ALVAREZ & FERNÁNDEZ

Merielin Almonte MERIELIN ALMONTE ESTUDIO LEGAL

Patricia Álvarez MEDINA GARRIGÓ ABOGADOS

Eduardo Rodríguez Apolinario DIRECCIÓN GENERAL DE ADUANAS

Tamara Aquino

JJ ROCA & ASOCIADOS

Lissette Balbuena STEWART TITLE DOMINICANA SA

Jennifer Beauchamps JIMÉNEZ CRUZ PEÑA

Luis Eduardo Bernard Medrano GONZÁLEZ TAPIA ABOGADOS

Laura Bobea MEDINA GARRIGÓ ABOGADOS

Felipe Branagan ARCOPLAN SRL ARQUITECTURA Y URBANISMO

Ana Isabel Cáceres
TRONCOSO Y CACERES

Eileen Jiménez Cantisano HEADRICK RIZIK ALVAREZ & FERNÁNDEZ

Marvin Cardoza DIRECCIÓN GENERAL DE IMPUESTOS INTERNOS

Roberto Carvajal Polanco CARVAJAL POLANCO & ASOCIADOS SRL

Milvio Coiscou Castro COISCOU & ASOCIADOS

José Colón EDESUR

Maribel Concepción Hidalgo SUPERINTENDENCIA DE BANCOS

Pamela Contreras

JJ ROCA & ASOCIADOS

Leandro Corral GUZMÁN-ARIZA

Rachel Cortes HEADRICK RIZIK ALVAREZ & FERNÁNDEZ

Esther Cruz

JJ ROCA & ASOCIADOS

José Cruz Campillo JIMÉNEZ CRUZ PEÑA

Sarah de León Perelló HEADRICK RIZIK ALVAREZ & FERNÁNDEZ

Raúl De Moya ARQUITECTURA & PLANIFICACIÓN

Alessandra Di Carlo PELLERANO & HERRERA, MEMBER OF LEX MUNDI

Rosa Díaz JIMÉNEZ CRUZ PEÑA

Maria Soledad Diaz Perez RAMIREZ SUZAÑA & ASOCIADOS

Rafael Dickson Morales DMAC | DESPACHO JURIDICO

Ruben Edmead MARÍTIMA DOMINICANA

Michel El-Hage

Christian Esquea Mota ESQUEA & VALENZUELA ABOGADOS

Zenon Felipe MARÍTIMA DOMINICANA

Fernando Fernandez
TOTAL LOGISTICS FREIGHT

Alejandro Fernández de Castro PWC DOMINICAN REPUBLIC

Mary Fernández Rodríguez HEADRICK RIZIK ALVAREZ & FERNÁNDEZ

Leoncio García ELECTROMECÁNICA GARCIA SRL

Alvaro Garcia Taveras ESQUEA & VALENZUELA ABOGADOS

Sandra Priscila Goico Berroa SEIBEL, DARGAM HENRÍQUEZ & HERRERA

Víctor Gómez HEADRICK RIZIK ALVAREZ & FERNÁNDEZ

Pablo González Tapia GONZÁLEZ TAPIA ABOGADOS

Paloma Grullón PELLERANO & HERRERA, MEMBER OF LEX MUNDI

Nicauris Gutiérrez TRANSUNION DOMINICAN REPUBLIC

Vicmary Guzmán TRANSUNION DOMINICAN REPUBLIC

Fabio Guzmán-Ariza

José A. Hornándos

Paula Hernández Mera GONZÁLEZ TAPIA ABOGADOS

Marlene Herrera COISCOU & ASOCIADOS

Luis Eduardo Jimenez JIMÉNEZ CRUZ PEÑA

Luis J. Jiménez JIMÉNEZ CRUZ PEÑA

Carlos Jorge ARCOPLAN SRL ARQUITECTURA Y URBANISMO

José M. López LOPESA

Paola Mañón Taveras SEIBEL, DARGAM HENRÍQUEZ & HERRERA Fernando Marranzini HEADRICK RIZIK ALVAREZ & FERNÁNDEZ

Jesús Geraldo Martínez Alcántara

SUPERINTENDENCIA DE BANCOS Vanessa Mateo II ROCA & ASOCIADOS

Fabiola Medina
MEDINA GARRIGÓ ABOGADOS

Laura Medina JIMÉNEZ CRUZ PEÑA

Ligia Melo MEDINA GARRIGÓ ABOGADOS

Rodolfo Mesa Chávez MESA & MESA ABOGADOS

TOTAL LOGISTICS FREIGHT

Rita Mota HEADRICK RIZIK ALVAREZ & FERNÁNDEZ

Apolinar Muñoz SCHAD CONSULTING

Natia Núñez HEADRICK RIZIK ALVAREZ & FERNÁNDEZ

Pamela Ogando DIRECCIÓN GENERAL DE IMPUESTOS INTERNOS

Ramón Ortega

Ana Patricia Ossers JIMÉNEZ CRUZ PEÑA

Henry Pastrano Lluberes JIMÉNEZ CRUZ PEÑA

Misdania Paulino FENWAL INTERNATIONAL, INC.

Kaulynam Peralta

Luisa Ericka Pérez Hernández SUPERINTENDENCIA DE BANCOS

Angel Emmanuel Perez Souffront DIRECCIÓN GENERAL DE ADUANAS

Julio Pinedo
PWC DOMINICAN REPUBLIC

Aimée Prieto PRIETO CABRERA & ASOCIADOS

Sayra J. Ramirez
PRIETO CABRERA &
ASOCIADOS

Alejandro Miguel Ramírez Suzaña RAMIREZ SUZAÑA & ASOCIADOS

Jose Antonio Reyes AGEPORT, AGENTES Y ESTIBADORES PORTUARIOS

Aida Ripoll GUZMÁN-ARIZA

Jaime Roca JJ ROCA & ASOCIADOS

Naomi Rodríguez HEADRICK RIZIK ALVAREZ & FERNÁNDEZ

Mariel Romero EDESUR

Katherine Rosa JIMÉNEZ CRUZ PEÑA

Juan Rosario EDESUR

Felicia Santana

JJ ROCA & ASOCIADOS

Wilfredo Senior LEXCO, ENGINEERING, MANAGEMENT & CONSTRUCTION

Elizabeth Silfa HEADRICK RIZIK ALVAREZ & FERNÁNDEZ

Melissa Silie MEDINA GARRIGÓ ABOGADOS

JIMÉNEZ CRUZ PEÑA Manuel Tapia DR. RAMON TAPIA ESPINAL & ASSOCIATES

Manuel Silverio

Ramon Tapia DR. RAMON TAPIA ESPINAL & ASSOCIATES

Juan Tejeda PWC DOMINICAN REPUBLIC

Laura Troncoso

Robert Valdez SCHAD CONSULTING

Gisselle Valera Florencio JIMÉNEZ CRUZ PEÑA

Vilma Veras Terrero JIMÉNEZ CRUZ PEÑA

Dilcia Villanueva Villanueva FDFSUR

Tammy Villar MINISTERIO DE OBRAS PUBLICAS Y COMUNICACIONES, MOPC

Chery Zacarías MEDINA GARRIGÓ ABOGADOS

FCUADOR

Claudio Mesias Agama Chiluisa EMPRESA ELECTRICA DE QUITO

Pablo Aguirre PWC ECUADOR

María Isabel Aillón PÉREZ, BUSTAMANTE Y PONCE, MEMBER OF LEX MUNDI

Mariella Baquerizo EQUIFAX ECUADOR BURÓ DE INFORMACIÓN CREDITICIA C.A.

Esteban Baquero
FERRERE ABOGADOS

Diego Cabezas-Klaere CABEZAS & CABEZAS-KLAERE

Luis Cabezas-Klaere

CABEZAS & CABEZAS-KLAERE

CABEZAS & CABEZAS-KLAERE

Juan José Campaña del Castillo P&P ABOGADOS

María Gabriela Cando

Antonella Cordero-Porras FERRERE ABOGADOS

Lucía Cordero Ledergerber FALCONI PUIG ABOGADOS

David Cornejo PWC ECUADOR

Augusto Curillo EMPRESA ELECTRICA DE QUITO

Juan Carlos Darquea FERRERE ABOGADOS

Fernando Del Pozo Contreras GALLEGOS, VALAREZO & NEIRA

Andrea Fernández de Córdova FERRERE ABOGADOS

Paola Gachet FERRERE ABOGADOS Martín Galarza Lanas PUENTE SÁENZ & GALARZA ATTORNEYS-AT-LAW, CIA LTDA

Arturo Griffin Valdivieso PÉREZ, BUSTAMANTE Y PONCE, MEMBER OF LEX MUNDI

Pedro José Hajj Ferri FERRERE ABOGADOS

Rubby Lucero
CABEZAS & CABEZAS-KLAERE

María Isabel Machado FALCONI PUIG ABOGADOS

Zulay Munoz Zurita P&P ABOGADOS

Francisco Javier Naranjo Grijalva NARANJO & ASOCIADOS FEDI EX

Wendy Noboa FERRERE ABOGADOS

Wolfgang Oberer SCHRYVER

Letty Ordoñez EMPRESA PÚBLICA DE MOVILIDAD Y OBRAS PÚBLICAS

Jose Parrales CAMICON CÁMARA DE LA INDUSTRIA DE LA CONSTRUCCIÓN

Ciro Pazmiño Yánez P&P ABOGADOS

Ciro Pazmiño Zurita P&P ABOGADOS

Rodrigo Martin Pesantes Sáenz PÉREZ, BUSTAMANTE Y PONCE, MEMBER OF LEX MUNDI

Bruno Pineda-Cordero PÉREZ, BUSTAMANTE Y PONCE, MEMBER OF LEX MUNDI

Patricia Ponce Arteta
BUSTAMANTE & BUSTAMANTE

Sandra Reed-Serrano PÉREZ, BUSTAMANTE Y PONCE, MEMBER OF LEX MUNDI

Santiago Reyes Mena SANTIAGO REYES MENA—AROGADO

Daniel Robalino-Orellana FERRERE ABOGADOS

Montserrat Sanchez FERRERE ABOGADOS

Leonardo Sempértegui SEMPÉRTEGUI ONTANEDA ABOGADOS

Juan Carlos Villao MARGLOBAL

Manuel Zurita
MZ SISTEMAS ELECTRICOS
Y FLECTRONICOS

EGYPT, ARAB REP.

ISLAND AGENCIES AND SERVICES

READYMADE GARMENTS EXPORT COUNCIL

Naguib Abadir NACITA CORPORATION

Mohamed Abd El Hamid AM LAW FIRM

Omar Abd el Salam AL KAMEL LAW OFFICE

Mohamed Abd ElMalek KARIM ADEL LAW OFFICE Mohamed Abd El-Sadek
INTERNATIONAL CENTER FOR
LAW, INTELLECTUAL PROPERTY
AND ARBITRATION (ICLIPA)

Ayman Abdallah AM I AW FIRM

Hoda Abdel Saleh
KARIM ADEL LAW OFFICE

Mohamed Abdel-Aziz Azab SOUTH CAIRO ELECTRICITY DISTRIBUTION COMPANY

Mohamed Abdelgawad SHARKAWY & SARHAN LAW FIRM

Hanan Abdelgawad Aly ECG ENGINEERING CONSULTANTS GROUP SA

Ahmed Abdelhamid ARAB AGRICULTURAL PRODUCTION CO.

Mohamed Abdellatif ABDELLATIF LAW OFFICE

Ramy Mohamed Abdelrahman SCHNEIDER ELECTRIC

Sherine Abdullah
EGYPTIAN ELECTRICITY UTILITY
AND CONSUMER PROTECTION

Nermine Abo El Atta MINISTRY OF INDUSTRY AND FOREIGN TRADE

Ahmed Abou Ali HASSOUNA & ABOU ALI

Gamal A. Abou Ali HASSOUNA & ABOU ALI

Omneya Abouhabaga SHALAKANY LAW OFFICE, MEMBER OF LEX MUNDI

Sherif Abusnea
MINISTRY OF HOUSING AND
URBAN COMMUNITIES

Mohamed Adel

Mona Adel MY IP GLOBAL

Ahmed Adib KHODEIR, NOUR, & TAHA LAW FIRM, IN ASSOCIATION WITH AL TAMIMI & COMPANY

Sara Afify GENERAL AUTHORITY FOR INVESTMENT GAFI

Mohamed Aggag
MINISTRY OF JUSTICE

Haidy Ahmed SHALAKANY LAW OFFICE, MEMBER OF LEX MUNDI

Vivian Ahmed Hassan MINISTRY OF HOUSING AND URBAN COMMUNITIES

Ashraf Al Wakeel CENTRAL BANK OF EGYPT

Mahmaud Alfak

Ashraf Alkafrawy
CAIRO ECONOMIC COURT

Abd El Wahab Aly Ibrahim ABD EL WAHAB SONS

Mahmoud Alzayat
ALZAYAT LAW FIRM

Ahmed Amin

Sayed Ammar AL KAMEL LAW OFFICE

Amr Ibrahim As Sarwy SARWY & SARWY LAW FIRM Hoda Attia MINISTRY OF TRANSPORT

Mohamed Azzam FEDERATION OF EGYPTIAN CHAMBERS OF COMMERCE

Tarek Badawy SARWAT A. SHAHID LAW FIRM

Mohamed Salah Badour MINISTRY OF JUSTICE

Shaban Baker CENTRAL BANK OF EGYPT

Wagih Barakat

AAW CONSULTING ENGINEERS

Hagir Beshir AL KAMEL LAW OFFICE

Joseph Sami Boutros AL ALAMEYA COMPANY

Helena Constantine ANDERSEN TAX & LEGAL IN EGYPT

Mohamed Darwish EL SAID DARWISH & PARTNERS

Adel Ebraheim KARIM ADEL LAW OFFICE

Menna El Abdeeny MINISTRY OF INDUSTRY AND FOREIGN TRADE

Abdallah El Adly PWC EGYPT

Mariam El Alaily KHODEIR, NOUR, & TAHA LAW FIRM, IN ASSOCIATION WITH AL TAMIMI & COMPANY

Youmna El Fouly TALAL ABU-GHAZALEH LEGAL (TAG-LEGAL)

Mohamed Refaat El Houshi THE EGYPTIAN CREDIT BUREAU I-SCORE

Medhat El Kady KADMAR

Hassan El Maraashly

AAW CONSULTING ENGINEERS

Mohamed El Rafie
ALLIANCE LAW FIRM

Sarah El Saghir TALAL ABU-GHAZALEH LEGAL (TAG-LEGAL)

Mohamed El Sayed
CAIRO ECONOMIC COURT

Ramy El Sayed Fawzy GENERAL AUTHORITY FOR INVESTMENT GAFI

Marwa El Shaarawy SHARKAWY & SARHAN LAW FIRM

Sara El Shaarawy
IBRACHY LEGAL CONSULTANCY

Mostafa El Shafei IBRACHY LEGAL CONSULTANCY

Yasmine El Shahed SHALAKANY LAW OFFICE, MEMBER OF LEX MUNDI

Aly El Shalakany
SHALAKANY LAW OFFICE,

MEMBER OF LEX MUNDI Emad El Shalakany SHALAKANY LAW OFFICE,

MEMBER OF LEX MUNDI Khaled El Shalakany SHALAKANY LAW OFFICE, MEMBER OF LEX MUNDI

Sherry El Shalakany SHALAKANY LAW OFFICE, MEMBER OF LEX MUNDI Khaled El Sharkawy SARWAT A. SHAHID LAW FIRM

Mohamed El Sherbini SARWAT A. SHAHID LAW FIRM

Ahmed El-Swirky NORTHAM CONSULTANTS

PWC EGYPT

Farida El-Bakry

SHALAKANY LAW OFFICE,

MEMBER OF LEX MUNDI

Passant El Tabei

Ashraf Elibrachy
IBRACHY LEGAL CONSULTANCY

Amr Elsayed
CAIRO ECONOMIC COURT

Reem El-Tahawy HEGAZI LAW Karim Emam PWC EGYPT

Saber Emam
CENTRAL BANK OF EGYPT

Mahmoud Esmail HEGAZI LAW

Ahmed Essam

IBRACHY LEGAL CONSULTANCY

Shahdan Essam TALAL ABU-GHAZALEH LEGAL (TAG-LEGAL)

Hoda Etman
SAFTWAT & PARTNERS

Lena Ezat *HEGAZI LAW*

Mariam Fahmy SHALAKANY LAW OFFICE, MEMBER OF LEX MUNDI

Omar Farid ALLIANCE LAW FIRM

Hazem Fathi HASSOUNA & ABOU ALI Leila Fouad

DELOITTE
Shereen Fouad
EGYPTIAN ELECTRICITY
HOLDING COMPANY

Ismail Gaber GENERAL ORGANIZATION OF EXPORT & IMPORT CONTROL

Samir Ghareeb Al-Nahas MINISTRY OF LOCAL DEVELOPMENT

Karim Adel Kamel Ghobrial KARIM ADEL LAW OFFICE

Karim Ghorab ALLIANCE LAW FIRM Rabih Halabi BLOM BANK EGYPT

Karim Hamdy THE EGYPTIAN CREDIT BUREAU I-SCORE

Hassan Hanaly
MINISTRY OF JUSTICE

Hany Hanna COURT OF CASSATION

Nagy Hany YOUSSRY SALEH & PARTNERS

Nafisa Mahmoud Hashem MINISTRY OF HOUSING AND URBAN COMMUNITIES

Sherif Hashem
SHEARMAN & STERLING LLP

Mohab Hassan HELMY, HAMZA & PARTNERS, MEMBER FIRM OF BAKER MCKENZIE INTERNATIONAL Tarek Hassib AL KAMEL LAW OFFICE

Ahmed Hatem LEVARI IN ASSOCIATION WITH PITMANS LLP

Farah Hazem AM LAW FIRM Sherif Hefni

LEVARI IN ASSOCIATION WITH PITMANS LLP

Mostafa Helmy IBRACHY LEGAL CONSULTANCY

Omneia Helmy FACULTY OF ECONOMICS AND POLITICAL SCIENCE, CAIRO UNIVERSITY

Taher Helmy
HELMY, HAMZA & PARTNERS,
MEMBER FIRM OF BAKER
MCKENZIE INTERNATIONAL

Sara Hinton

Mohamed Hisham Hassan MINISTRY OF INVESTMENT

Badawi Hozaien HOZAIEN LAW OFFICE

Haytham Hussein EGYPTIAN GLOBAL LOGISTICS

Nada Hussein SHALAKANY LAW OFFICE, MEMBER OF LEX MUNDI

Abdel Hamid Ibrahim EGYPTIAN FINANCIAL REGULATORY AUTHORITY

Badawy Ibrahim

Maha Ibrahim YOUSSRY SALEH & PARTNERS

Mona Ibrahim

Mehiar Joulji SARWAT A. SHAHID LAW FIRM

Saif Allah Kadry SOLIMAN, HASHISH AND PARTNERS

Mohamed Kafafi THE EGYPTIAN CREDIT BUREAU I-SCORE

Ahmed Kamal MINISTRY OF JUSTICE

Omar Sherif Kamal El Din SHALAKANY LAW OFFICE, MEMBER OF LEX MUNDI

Mohamed Kamel
AL KAMEL LAW OFFICE

Rasheed Kamel
AL KAMEL LAW OFFICE

Ghada Kandil MINISTRY OF INDUSTRY AND FOREIGN TRADE

Ahmed Khairy
COURT OF APPEAL
Mohanad Khaled

BDO KHALED & CO. Taha Khaled

BDO KHALED & CO. Dina Khattab

ALLIANCE LAW FIRM
Sherif Latif Makar
SHERINII GROUP

Ashraf Maamoun Farag

BOSCH CENTER
Gomaa M. Madny
MINISTRY OF TRADE

AND INDUSTRY

Tamer Magdy Molokhia EGYPT & EUROPE INTERNATIONAL LEGAL CONSUITING

Ibrahim Maher DLA MATOUK BASSIOUNY (PART OF DLA PIPER GROUP)

Ahmed Maher Badr Afifi CAIRO COURT OF APPEAL

Lamia Mahgoub PWC EGYPT

Mustafa Makram BDO KHALED & CO.

Mariam Matrey
EGYPT SURVEYING AUTHORITY

Abouelela Mohamed ORIENTAL WEAVERS

Ahmed Mohamed GENERAL ORGANIZATION OF EXPORT & IMPORT CONTROL

Marwa Mohamed
MINISTRY OF JUSTICE

Hoda Mohamed Etman

Ola Mohammed Hassan TALAL ABU-GHAZALEH LEGAL (TAG-LEGAL)

Eman Moheyeldin HASSOUNA & ABOU ALI

Mariam Mohsen SHALAKANY LAW OFFICE, MEMBER OF LEX MUNDI

Alia Monieb SHARKAWY & SARHAN LAW FIRM

Hossam Mostafa Ali HOSSAM AVOCAT

Alfred Mourice
MINISTRY OF FINANCE

Marina Mouris IBRACHY & DERMARKAR LAW FIRM

Khaled Mousa GENERAL AUTHORITY FOR ROADS, BRIDGES AND LAND TRANSPORT (GARBLT)

Karim Nabil IBRACHY LEGAL CONSULTANCY

Khaled Nofal MINISTRY OF FINANCE

Omar Sami El Tazy AM LAW FIRM

Hazem Hassan Osman Mokbel BLOM BANK EGYPT

Omima Ragab HEGAZI LAW

Khaled Mahmoud Ragheb MENA ASSOCIATES, MEMBER OF AMERELLER RECHTSANWÄLTE

Said Ramadan Arafa EGYPTIAN FINANCIAL REGULATORY AUTHORITY

Ingy Rasekh MENA ASSOCIATES, MEMBER OF AMERELLER RECHTSANWÄLTE

Moatasem Rashed ORIENTAL WEAVERS

Tarek Fouad Riad KOSHERI, RASHED & RIAD

Bishoy Safwat

KARIM ADEL LAW OFFICE

Sherif Safwat SAFWAT AND PARTNERS LEGAL CONSULTANTS Nasser Said GREATER CAIRO WATER COMPANY

Ahmed Salah Hassan YOUSSRY SALEH & PARTNERS

Youssry Saleh
YOUSSRY SALEH & PARTNERS

Ahmed Salem MISR SPINNING AND WEAVING COMPANY

Zeinab Samir AL KAMEL LAW OFFICE

Sara Samy TALAL ABU-GHAZALEH LEGAL (TAG-LEGAL)

Muhammad Omar Sarwy
CHUBB

Heba Sedky
BLOM BANK EGYPT

Mohamed Serry SERRY LAW OFFICE

Khalil Shaat MUNICIPALITY OF GREATER CAIRO

Doaa M. Shabaan INTERNATIONAL CENTER FOR LAW, INTELLECTUAL PROPERTY AND ARBITRATION (ICLIPA)

Abdallah Shalash ABDALLAH SHALASH & CO.

Ramy Shalash ABDALLAH SHALASH & CO.

Mohammad Shamroukh MINISTRY OF JUSTICE

Mostafa Shawky LEVARI IN ASSOCIATION WITH PITMANS LLP

Omar Sherif
SHERIF SAAD LAW OFFICES
FOR LEGAL & INTERNATIONAL
CONSULTATIONS

Sharif Shihata SHALAKANY LAW OFFICE, MEMBER OF LEX MUNDI

Zeinab Shohdy KHODEIR, NOUR, & TAHA LAW FIRM, IN ASSOCIATION WITH AL TAMIMI & COMPANY

Mohamed Fakhry Shousha EGYPTIAN FINANCIAL REGULATORY AUTHORITY

Sylvia Sidrak ANDERSEN TAX & LEGAL IN EGYPT

Shaimaa Solaiman CHALLENGE LAW FIRM

Frédéric Soliman SOLIMAN, HASHISH AND PARTNERS

Gamalat Tabat
MINISTRY OF FINANCE

Sameh Tabban

ABDELLATIF LAW OFFICE

Mamdouh Taha GENERAL ORGANIZATION OF EXPORT & IMPORT CONTROL

Noha Taher MINISTRY OF FINANCE

Randa Tharwat
NACITA CORPORATION

Mahmoud Wahba AL KAMEL LAW OFFICE

Haidy Waheed AM LAW FIRM Hossam Younes
MINISTRY OF TRADE
AND INDUSTRY

Sara Youness TALAL ABU-GHAZALEH LEGAL (TAG-LEGAL)

Amr Youssef IBRACHY LEGAL CONSULTANCY

Sandra Youssef Hery AM LAW FIRM

Hend Zaghloul MENA ASSOCIATES, MEMBER OF AMERELLER RECHTSANWÄLTE

Darah Zakaria SHARKAWY & SARHAN LAW FIRM

Mona Zobaa MINISTRY OF INVESTMENT AND INTERNATIONAL COOPERATION

EL SALVADOR

LEÓN SOL ARQUITECTOS

Francisco Armando Arias Rivera *ARIAS*

Mauricio Bernal AES EL SALVADOR

Abraham Bichara
AES EL SALVADOR

Alexander Cader PWC

Felix Canizales ARIAS

Claudia Castellanos LA OFICINA DE PLANIFICACIÓN DEL ÁREA METROPOLITANA DE SAN SALVADOR (OPAMSS)

Christian Castro AES EL SALVADOR

Eduardo Iván Colocho Catota INNOVATIONS & INTEGRATED SOLUTIONS, SA DE CV

Luis Alfredo Cornejo Martínez CORNEJO & UMAÑA, LTDA DE CV—MEMBER OF RUSSELL BEDFORD INTERNATIONAL

Celina Cruz LA OFICINA DE PLANIFICACIÓN DEL ÁREA METROPOLITANA DE SAN SALVADOR (OPAMSS)

David Ernesto Claros Flores GARCÍA & BODÁN

Enrique Escobar LEXINCORP

Guillermo Escobar LEXINCORP

Roberta Gallardo de Cromeyer ARIAS

Emma Galvez GEMMA LOGISTICS

Jacqueline Galvez
GEMMA LOGISTICS

Edwin Gálvez AES EL SALVADOR

Carlos Jose Guerrero

Gerardo Guidos EXPERTIS

Guillermo Guidos

Antonio Guirola Moze LEXINCORP Erwin Alexander Haas Quinteros MH LEGAL ABOGADOS

Luis Roberto Hernández Arita HERNÁNDEZ ARITA INGENIEROS

Francisco Hurtado LOPEZ HURTADO SA

Benjamín Valdez Iraheta

Ligia Maria Lazo Ventura LAZO ARQUITECTOS ASOCIADOS

Thelma Dinora Lizama de Osorio SUPERINTENDENCIA DEL SISTEMA FINANCIERO

Mario Lozano

Grisel Mancia SUPERINTENDENCIA DEL SISTEMA FINANCIERO

Cecilia Martinez

GEMMA LOGISTICS

Francisco Martínez ROMERO PINEDA & ASOCIADOS, MEMBER OF LEX MUNDI

Guillermo Massana ATCASAL ASOCIACIÓN DE TRANSPORTISTAS DE CARGA DE EL SALVADOR

Luis Rodrigo Medina Hernandez MH LEGAL ABOGADOS

Luis Alonso Medina Lopez MH LEGAL ABOGADOS

Astrud María Meléndez de Chávez ASOCIACIÓN PROTECTORA DE CRÉDITOS DE EL SALVADOR (PROCREDITO)

Antonio R. Méndez-Llort ROMERO PINEDA & ASOCIADOS, MEMBER OF LEX MUNDI

Raúl Alberto García Mirón BUFETE GARCÍA MIRÓN & CÍA

Ricardo Molina NOVITAS

Fernando Montano ARIAS

Kenhy Alexandra Montenegro NASSAR ABOGADOS

Mario Moran
M. REPRESENTACIONES

Jose Navas ALL WORLD CARGO, SA DE CV

Moises Orlando Pacas M. ATCASAL ASOCIACIÓN DE TRANSPORTISTAS DE CARGA DE EL SALVADOR

Geraldine Palma AES EL SALVADOR Sergio Perez

AES EL SALVADOR
Adriana Portillo
LEXINCORP

Ana Patricia Portillo Reyes LATAMLEX—GUANDIQUE SEGOVIA OUINTANII I A

Evelyn Rico SIDISA Emilio Rivera

PWC

Carlos Roberto Rodríguez CONSORTIUM CENTRO AMÉRICA ABOGADOS Rene Rodas GEMMA LOGISTICS

Otto Rodríguez Salazar LAWYER

Kelly Beatriz Romero NASSAR ABOGADOS Mario Enrique Sáenz

SÁENZ & ASOCIADOS Jaime Salinas GARCÍA & BODÁN

Oscar Samour CONSORTIUM CENTRO AMÉRICA ABOGADOS

Ernesto Sánchez ARIAS

Alonso V. Saravia ASOCIACIÓN SALVADOREÑA DE INGENIEROS Y ARQUITECTOS (ASIA)

Oscar Torres GARCÍA & BODÁN

Laura Urrutia

Mauricio Antonio Urrutia SUPERINTENDENCIA DEL SISTEMA FINANCIERO

Julio César Vargas Solano GARCÍA & BODÁN

Karla Elizabeth Zelaya Rodríguez SUPERINTENDENCIA DEL SISTEMA FINANCIERO

Edward Zuñiga

FOUATORIAL GUINFA

IMAGESA

Segesa (Sociedad De Electricidad de Guinea Ecuatorial)

Elisabeth Ajamen BEAC SIÈGE

Maria Araújo VDA—VIEIRA DE ALMEIDA & ASSOCIADOS

N.J. Ayuk CENTURION I I P

Keseena Chengadu CENTURION LLP

Sinforiano Ngomi Elomba PWC EQUATORIAL GUINEA

Marcel Jeutsop

Angel Mba Abeso

Jose Mbara PWC EQUATORIAL GUINEA

Paulino Mbo Obama OFICINA DE ESTUDIOS—ATEG

Ponciano Mbomio Nvó GABINETE JURIDICO DE PONCIANO MBOMIO NVO

Frida Ndong K5 FREEPORT OIL CENTRE

Angel Francisco Ela Ngomo Nchama JUZGADO DE INSTRUCCION DE BATA

Desiderio Nvono Mangue MALABO MUNICIPALITY

Nanda Nzambi PWC EQUATORIAL GUINEA

Antonio Ondo Obiang Mangue ARAB CONTRACTORS CO. Zenika Sanogho
PWC EQUATORIAL GUINEA

ERITREA

Senai Andemariam BERHANE GILA-MICHAEL LAW FIRM

Berhane Gila Michael BERHANE GILA-MICHAEL LAW FIRM

Mewael Tekle DEPARTMENT OF ENERGY

ESTONIA

ADVOKAADIBÜROO NOVE OÜ

Oliver Ämarik ADVOKAADIBÜROO SORAINEN AS

Aet Bergmann BNT ATTORNEYS-AT-LAW ADVOKAADIBÜROO ÖÜ

Nikita Divissenko TGS BALTIC

Ülleke Eerik ESTONIAN LAND BOARD

Alger Ers AE PROJEKTI INSENER

Carri Ginter ADVOKAADIBÜROO SORAINEN AS

Kristine Jarve DELOITTE ADVISORY AS

Andres Juss ESTONIAN LAND BOARD

Erica Kaldre

HOUGH, HUTT & PARTNERS OÜ Sander Kärson

TGS BALTIC
Katre Kasepold
ESTONIAN LOGISTICS

ESTONIAN LOGISTICS AND FREIGHT FORWARDING ASSOCIATION

Raimo Klesment NJORD

Edward Kostjuk HOUGH, HUTT & PARTNERS OÜ

Villu Kõve

ESTONIAN SUPREME COURT Tanja Kriisa

PWC ESTONIA
Paul Künnap
ADVOKAADIBÜROO
SORAINEN AS

Arvo Kuusik HOUGH, HUTT & PARTNERS OÜ

Liisu Lell DELOITTE ADVISORY AS

DELOITTE ADVISORY AS Martti Lemendik

METAPRINT LTD.
Hannes Lentsius
PWC ESTONIA

Berit Loog
MINISTRY OF JUSTICE

Karin Madisson ADVOKAADIBÜROO

SORAINEN AS

Annika Mägipõld ESTONIAN TAX AND CUSTOMS BOARD

Ants Mailend ADVOKAADIBÜROO SORAINEN AS

Kaps Meelis ELEKTRILEVI OÜ Ege Metsandi CREDITINFO EESTI AS

Maris Milpak ADVOKAADIBÜROO SORAINEN AS

Sandra-Kristin Noot ELLEX RAIDLA ADVOKAADIBÜROO OÜ

Arne Ots ELLEX RAIDLA ADVOKAADIBÜROO OÜ

Olavi Ottenson

DELOITTE ADVISORY AS

Kirsti Pent LAW OFFICE FORT

Kaitti Persidski ESTONIAN CHAMBER OF NOTARIES

Jelizaveta Rastorgujeva NJORD LAW FIRM

Martin-Johannes Raude ELLEX RAIDLA ADVOKAADIBÜROO OÜ

Tõnu Roosve ELEKTRILEVI ÖÜ

Piret Saartee

CENTRE OF REGISTERS &
INFORMATION SYSTEMS

Katrin Sarap NJORD LAW FIRM

Häli Sokk ADVOKAADIBÜROO SORAINEN AS

Lisette Suik ADVOKAADIBÜROO SORAINEN AS

Nele Suurmets ADVOKAADIBÜROO SORAINEN AS

Maris Tamp PWC ESTONIA

Maria Teder ELLEX RAIDLA ADVOKAADIBÜROO OÜ

Triin Toom ADVOKAADIBÜROO SORAINEN AS

Veikko Toomere NJORD LAW FIRM

Silvia Urgas TGS BALTIC

Kai Vainola ADVOKAADIBÜROO SORAINEN AS

Ingmar Vali CENTRE OF REGISTERS & INFORMATION SYSTEMS

Hannes Vallikivi DERLING

TGS BALTIC Peeter Viirsalu

TGS BALTIC

Kaija Vill ELEKTRILEVI OÜ

ESWATINI

Samkelo Chauca KOBLA QUASHIE AND ASSOCIATES

M. Pendulo Pepe Dlamini P.M. DLAMINI ATTORNEYS

Veli Dlamini INTERFREIGHT PTY. LTD Earl John Henwood HENWOOD & COMPANY

Andrew Linsey
PWC SWAZILAND

Mangaliso Magagula MAGAGULA & HLOPHE

Gugu Mahlinza SWAZILAND REVENUE AUTHORITY

Gabsile Maseko
ROBINSON BERTRAM

Thabiso Masina DEEDS REGISTRY Sabelo Masuku

Sabelo Masuku HOWE MASUKU NSIBANDE ATTORNEYS

Steve Mitchell MMA

Kenneth J. Motsa ROBINSON BERTRAM

Nozipho Msibi FEDERATION OF SWAZILAND EMPLOYERS AND CHAMBER OF COMMERCE

Kobla Quashie KOBLA QUASHIE AND ASSOCIATES

José Rodrigues RODRIGUES & ASSOCIATES

Sydney Simelane SURVEYOR GENERAL DEPARTMENT, MINISTRY OF NATURAL RESOURCES AND ENERGY

Pieter Smoor INTEGRATED DEVELOPMENT CONSULTANTS (IDC)

John Thomson

MORMOND ELECTRICAL

CONTRACTORS

Manene Thwala THWALA ATTORNEYS

Joseph Waring WARING ATTORNEYS

Patricia Zwane TRANSUNION ITC SWAZILAND PTY. LTD.

ETHIOPIA

MIZAN CONSULTANCY & ACCOUNTANCY SERVICE

TARGET BUSINESS CONSULTANT

Dagnachew Tesfaye Abetew DAGNACHEW TESFAYE AND MAHLET MESGANAW LAW OFFICE

Tegene Adise CITY ADMINISTRATION OF ADDIS ABABA— CONSTRUCTION BUREAU

Wegderes Agonafir WEGDERES NIGUSIE CHARTERED CERTIFIED ACCOUNTANT & CERTIFIED AUDIT FIRM

Siraj Ahmed PACKFORD INTERNATIONAL

Ato Melese Aleka CONSTRUCTION PERMIT AND CONTROL AUTHORITY

Girma Alemu Mengesha ASSEFA & ASSOCIATES

Assefa Ali Beshir ASSEFA & ASSOCIATES Wendwesen Alula CITY ADMINISTRATION OF ADDIS ABABA— CONSTRUCTION BUREAU

Ashenafi Tarekegn Asfaw

Shumet Asmamaw CITY ADMINISTRATION OF ADDIS ABABA— CONSTRUCTION BUREAU

FLK TRADING PLC
Yodit Assefa
THE MOTOR &
ENGINEERING COMPANY

Sisav Asres

Ato Awoke Asfaw

AWOKE ASFAW AUTHORIZED

ACCOUNTING

Atkilit Bekele MESFIN TAFESSE AND ASSOCIATES LAW OFFICE

Fekadu Bekele ETHIOPIA REVENUES AND CUSTOMS AUTHORITY (ERCA)

Nega Binalfew BINALFEW LAW FIRM

Hanna Betachew Birhanu
MEHRTEAB LEUL & ASSOCIATES

Semere Wolde Bonger NATIONAL BANK OF ETHIOPIA

Hailu Burayu LAWYER

Dawit Daniel HD ETHIOPIAN COFFEE TRADING PLC

Wondowosen Degefa ETHIOPIA REVENUES AND CUSTOMS AUTHORITY (ERCA)

Addis Demeke
CITY ADMINISTRATION
OF ADDIS ABABA—
CONSTRUCTION BUREAU

Nebiyu Desta Nebiyu Temesgen Eridaw CITY ADMINISTRATION OF ADDIS ABABA— CONSTRUCTION BURFAU

Fekadu Gebremeskel FEKADU PETROS LEGAL SERVICE

Simon Getachew Kassaye

Berhane Ghebray
BERHANE GHEBRAY
& ASSOCIATES

Varod Guta

Asheber Hailesilassie
TRANS ETHIOPIA PLC—TEPLCO

Nuru Hassen TRANS ETHIOPIA PLC—TEPLCO

Dawit Hundesa CITY ADMINISTRATION OF ADDIS ABABA— CONSTRUCTION BUREAU

Apollo Karumba PWC KENYA

Ato Kassim Fite STATE OF OROMIA URBAN LAND TENURE REGISTRATION & INFORMATION AGENCY

Wouhib Kebede WOUHIB KEBEDE AND ASSOCIATES

Yosef Kebede DASHEN BANK S.C.

Belay Ketema BELAY KETEMA LAW OFFICE Mehrteab Leul
MEHRTEAB LEUL & ASSOCIATES

Michael Mamo
ADDIS EXPORTER

Getnet Yawkal Mebratu GETNET YAWKAL LAW OFFICE

Misrak Mengehsa
PACKFORD INTERNATIONAL

Alem Mengsteab ETHIOPIAN GENERAL INSTALLATION SUPPLY

Habtewold Menkir HABTEWOLD MENKIR AND CO. CHARTERED CERTIFIED ACCOUNTANT'S (UK) AUTHORIZED AUDITORS

Dula Merera

Mahlet Mesganaw Getu DAGNACHEW TESFAYE AND MAHLET MESGANAW LAW OFFICE

Mekdes Mezgebu MESFIN TAFESSE AND ASSOCIATES LAW OFFICE

Nuredin Mohammed

Titus Mukora PWC KENYA

Yonas Mulatu MESFIN TAFESSE AND ASSOCIATES LAW OFFICE

Tariku Oljira DAYE BENSA EXPORT PLC

Habte Petros YICHALAL TRANSIT SERVICE AND FREIGHT FORWARDING PLC

Nigussie Seid ETHIOPIA REVENUES AND CUSTOMS AUTHORITY (ERCA)

Meklit Seifu DELNESSAHOU TADESSE—COUNSELOR AND ATTORNEY-AT-LAW

Biruh Setargew PWC

Kebede Shai ETHIOPIA REVENUES AND CUSTOMS AUTHORITY (ERCA)

Mekdes Shiferaw GREEN INTERNATIONAL LOGISTIC SERVICES

Wondwossen Sintayehu

Getu Shiferaw Deme MEHRTEAB LEUL & ASSOCIATES

ASSETKEY PLC

Menelik Solomon

DASHEN BANK S.C.

Delnessahou Tadesse DELNESSAHOU TADESSE—COUNSELOR AND ATTORNEY-AT-LAW

Fasil Tadesse FLK TRADING PLC

Mesfin Tafesse MESFIN TAFESSE AND ASSOCIATES LAW OFFICE

Meskelu Tamrat CITY ADMINISTRATION OF ADDIS ABABA— CONSTRUCTION BUREAU

Kenawak Taye MESFIN TAFESSE AND ASSOCIATES LAW OFFICE

Solomon Demissie Tegegn NET ENGINEERING CONSULTANCY Gaim Yibrah Tesema GAIM YIBRAH

Seyoum Yohannes Tesfay GETS LAW OFFICE

Gizeshwork Tessema GIZF PLC

Wossenyeleh Tigu MESFIN TAFESSE AND ASSOCIATES LAW OFFICE

Getahun Walelgn MESFIN TAFESSE AND ASSOCIATES LAW OFFICE

Fasil Woldeyohannes GIRMA AND FASIL AUDIT SERVICE PARTNERSHIP

Tameru Wondmagegnehu Getahun Worku LAWYER

Mekidem Yehiyes MESFIN TAFESSE AND ASSOCIATES LAW OFFICE

Demeke Zegeye CITY ADMINISTRATION OF ADDIS ABABA— CONSTRUCTION BUREAU

Sintayehu Zeleke FEDERAL HIGH COURT

FIJI

Eddielin Almonte PWC FIJI

Lisa Apted KPMG

Nicholas Barnes MUNRO LEYS

Jone Cavubati
FIJI EXPORT COUNCIL

Rhea Chand MUNRO LEYS

Sangeeta Chand MINISTRY OF JUSTICE

Suresh Chandra MC LAWYERS

William Wylie Clarke HOWARDS LAWYERS

Visvanath Das FIJI REVENUE AND CUSTOMS SERVICE

Anthony Frazier

Dilip Jamnadas JAMNADAS AND ASSOCIATES

Jerome Kado *PWC FIJI*

Mohammed Afzal Khan KHAN & CO. BARRISTERS & SOLICITORS

Emily King MUNRO LEYS

Peter Ian Knight
CROMPTONS SOLICITORS

Madhulesh Lakhan WILLIAMS & GOSLING LTD.

Tamiana Low MUNRO LEYS

Hemendra Nagin SHERANI & CO.

Jon Orton ORTON ARCHITECTS

Pradeep Patel BDO

Ramesh Prasad Lal CARPENTERS SHIPPING

Mele Rakai SHERANI & CO. Rahul Ral CARPENTERS SHIPPING

Janet Raman

Jagindar Singh CARPENTERS SHIPPING

James Sloan SIWATIBAU & SLOAN Narotam Solanki

Jone Vuli WESTPAC BANKING CORPORATION

FINLAND

PWC FIII

Manne Airaksinen ROSCHIER ATTORNEYS LTD.

Timo Airisto
WHITE & CASE
Petri Avikainen

WHITE & CASE

Hillevi Ekstrom

OY NIKLASHIPPING LTD.

Esa Halmari HEDMAN PARTNERS

Johanna Haltia-Tapio HANNES SNELLMAN ATTORNEYS LTD.

Seppo Havia DITTMAR & INDRENIUS

Harri Hirvonen PWC FINLAND

Henni Hokkanen EVERSHEDS ATTORNEYS LTD.

Jussi Hulkkonen FINNISH NATIONAL BOARD OF CUSTOMS

Pekka Jaatinen CASTRÉN & SNELLMAN ATTORNEYS LTD.

Juuso Jokela SUOMEN ASIAKASTIETO OY

Mika Karppinen HANNES SNELLMAN ATTORNEYS LTD.

Katariina Kasi EVERSHEDS ATTORNEYS LTD.

Marta Kauppinen
HANNES SNELLMAN
ATTORNEYS LTD.

Lalli Knuutila FINNISH PATENT AND REGISTRATION OFFICE

Milla Kokko-Lehtinen PWC FINLAND

Lisa Koskela DITTMAR & INDRENIUS

Jukka-Pekka Kunnari ROSCHIER ATTORNEYS LTD.

Pia Laaksonen WHITE & CASE Kaisa Lamppu

PWC FINLAND

Patrik Lindfors LINDFORS & CO. ATTORNEYS-AT-LAW LTD.

Patrick Lindgren LAW OFFICE ADVOCARE

Jaakko Maijala RUSSELL BEDFORD INTERNATIONAL

Olli Mäkelä HANNES SNELLMAN ATTORNEYS LTD. Kimmo Mettälä KROGERUS ATTORNEYS LTD.

Linda Miettinen EVERSHEDS ATTORNEYS LTD.

Mia Mokkila ROSCHIER ATTORNEYS LTD.

llari Mustonen CASTRÉN & SNELLMAN ATTORNEYS LTD.

Janne Nurminen ROSCHIER ATTORNEYS LTD.

Emma Nyyssölä WHITE & CASE

Julia Parikka HANNES SNELLMAN ATTORNEYS LTD.

Sampsa Pekkinen ROSCHIER ATTORNEYS LTD.

Arttur Puoskari WHITE & CASE

Mikko Rajala BIRD & BIRD ATTORNEYS LTD.

Vuokko Rajamäki ROSCHIER ATTORNEYS LTD.

Krista Rekola WHITE & CASE

Ingrid Remmelgas ROSCHIER ATTORNEYS LTD.

Jasse Ritakallio LINDFORS & CO. ATTORNEYS-AT-LAW LTD.

Mikael Ruotsi HEDMAN PARTNERS

Petri Seppälä PWC FINLAND

Nikolas Sjöberg KROGERUS ATTORNEYS LTD.

Tuomo Tanttu PWC FINLAND

Toivo Utso HELSINKI ENTERPRISE AGENCY

Tuuli Vapaavuori-Vartiainen EVERSHEDS ATTORNEYS LTD.

Seija Vartiainen PWC FINLAND Marko Vuori

KROGERUS ATTORNEYS LTD.

Anu Waaralinna ROSCHIER ATTORNEYS LTD.

Gunnar Westerlund ROSCHIER ATTORNEYS LTD.

FRANCE

ALLEZ & ASSOCIÉS

GTE

MAIRIE DE PARIS LINION FRANÇAISE

DE L'ÉLECTRICITÉ Nadhia Ameziane

DENTONS
Bruno Amigues

AMIGUES AUBERTY
JOUARY POMMIER

Yves Ardaillou BERSAY ASSOCIES

Anne-Valérie Attias-Assouline PWC SOCIÉTÉ D'AVOCATS

Julien Bellapianta ATS INTERNATIONAL

Hervé Beloeuvre FIDUCIAIRE BELOEUVRE ET ASSOCIÉS Anis Benissad

Florence Bequet-Abdou PWC SOCIÉTÉ D'AVOCATS

Pierre Binon BANQUE DE FRANCE

Andrew Booth
ANDREW BOOTH ARCHITECT

Nicolas Bréham RTF INTERNATIONAL

Patricia Cadet-Racinoux ELECTRICITÉ RÉSEAU DISTRIBUTION FRANCE

Isabelle-Victoria Carbuccia IVCH LAW

Frédéric Cauvin PWC SOCIÉTÉ D'AVOCATS Jean-Pierre Clavel

SCP JEAN-PIERRE CLAVEL Stephan de Groër

JEANTET AARPI Jean-Paul Decorps ETUDE MAÎTRE JEAN-PAUL DECORPS

Guillaume Delord MAYER BROWN INTERNATIONAL LLP

Djaffer Doulache CABINET RCA

Segolene Dufetel MAYER BROWN INTERNATIONAL LLP

Jean-Marc Dufour FRANCE ECOMMERCE INTERNATIONAL

Odile Dupeyré SOLVEIG AVOCATS

Philippe Durand PWC SOCIÉTÉ D'AVOCATS

Benoit Fauvelet
BANQUE DE FRANCE
Ingrid Fauvelière

Ivan Féron PWC SOCIÉTÉ D'AVOCATS

Louis Feuillée WHITE & CASE

JEANTET AARPI

Nataline Fleury ASHURST LLP

Lionel Galliez CONSEIL SUPÉRIEUR DU NOTARIAT (PARIS)

Nassim Ghalimi VEIL JOURDE Régine Goury

Régine Goury MAYER BROWN INTERNATIONAL LLP

Kevin Grossmann CABINET GROSSMANN Mahmoud Hassen

Karl Hepp de Sevelinges JEANTET AARPI

CABINET HERNÉ Marc Jobert

Pierre Herné

JOBERT & ASSOCIÉS
Philippe Jouary
AMIGUES AUBERTY

JOUARY POMMIER

Abdelmalek Kherbachene LANOUAR PARTNERS Eva Kopelman GIDE LOYRETTE NOUEL, MEMBER OF LEX MUNDI

Ruben Koslar JEANTET AARPI

Paul Lafuste VEIL JOURDE

Mohamed Lanouar LANOUAR PARTNERS

Daniel Arthur Laprès AVOCAT À LA COUR D'APPEL DE PARIS

Annie Le Berre PWC SOCIÉTÉ D'AVOCATS

Alann Le Guillou WHITE & CASE

Elsa Lourdeau MAYER BROWN INTERNATIONAL LLP

Alexandre Majbruch DENTONS

Wladimir Mangel MAYER BROWN INTERNATIONAL LLP

Frédéric Mercier
MATHEZ TRANSPORTS
INTERNATIONAUX SA

Corinne Millot-Dumazert BANQUE DE FRANCE Nathalie Morel

MAYER RROWN

INTERNATIONAL LLP
Nathalie Nègre-Eveillard
WHITE & CASE

Michel Nisse PWC SOCIÉTÉ D'AVOCATS

Catherine Ottaway
HOCHE SOCIÉTÉ D'AVOCATS

Hugo Pascal GIDE LOYRETTE NOUEL, MEMBER OF LEX MUNDI

Arnaud Pelpel PELPEL AVOCATS

Thomas Philippe MAYER BROWN INTERNATIONAL LLP

Marie-Hélène Pinard-Fabro PWC SOCIÉTÉ D'AVOCATS

Jean-Francois Riffard UNIVERSITE CLERMONT AUVERGNE, ECOLE DU DROIT

Nicolas Rontchevsky AVOCAT ET PROFESSEUR AGRÉGÉ DES FACULTÉS DE DROIT

Pierre-Yves Rossignol SCP GRANRUT AVOCATS

Guillaume Rougier-Brierre GIDE LOYRETTE NOUEL, MEMBER OF LEX MUNDI

Philippe Roussel Galle UNIVERSITÉ PARIS DESCARTES Abibatou Samb-Diouck

ETUDE SAMB-DIOUCK Michael Samol JEANTET AARPI

Laure Sans WHITE & CASE

Pierre-Nicolas Sanzey STEPHENSON HARWOOD

Emmanuel Schulte BERSAY ASSOCIES

Maxime Simonnet DENTONS Isabelle Smith Monnerville

Lionel Spizzichino WILLKIE FARR & GALLAGHER LLP

Antoine Tadros WHITE & CASE

Pierre Tarrade CONSEIL SUPÉRIEUR DU NOTARIAT (PARIS)

Antoine Tsekenis SMITH D'ORIA

Jean-Marc Valot BEYLOUNI CARBASSE GUÉNY VALOT VERNET

Frederic Varin FRÉDÉRIC VARIN ET CLAUDIA VARIN NOTAIRES ASSOCIÉS

François Vergne GIDE LOYRETTE NOUEL, MEMBER OF LEX MUNDI

Déborah Viaud HOCHE SOCIÉTÉ D'AVOCATS

Ronène Zana PWC SOCIÉTÉ D'AVOCATS

Stephane Zecevic LES NOTAIRES DU QUAI VOLTAIRE

GABON

BOLLORE TRANSPORT & LOGITICS GABON

CONSERVATION DE LA PROPRIETÉ FONCIÈRE ET DES HYPOTHÈQUES

MAIRIE DE LIBREVILLE

MUNICIPALITÉ DE LIBREVILLE

Ahmat Abdoulsalam ACCOUNTING MANAGEMENT

Y.A. Adetona CABINET FIDEXCE

Angéla Adibet DELOITTE JURIDIQUE ET FISCAL

Elisabeth Ajamen BEAC SIÈGE

Marcellin Massila Akendengue SOCIÉTÉ D'ENERGIE ET D'EAU DU GABON (SEEG)

Madeleine Berre DELOITTE JURIDIQUE ET FISCAL

Jean-Pierre Bozec PROJECT LAWYERS

Nicolas Chevrinais EY FFA JURIDIQUE ET FISCAL

Regine D'Almeida Mensah OHADA LEGIS

Samuella Do Rego PRICEWATERHOUSECOOPERS TAX & LEGAL SA

Anaïs Edzang Pouzere PRICEWATERHOUSECOOPERS TAX & LEGAL SA

Gilbert Erangah ETUDE MAÎTRE ERANGAH

Augustin Fang
CABINET AUGUSTIN FANG

Anne Gey Bekale ETUDE MAÎTRE GEY BEKALE

Louis Pascal Mbighi MINISTÈRE DE L'ECONOMIE

Jean-Joel Mebaley DESTINY EXECUTIVES ARCHITECTS—AGENCE DU BORD DE MER Davy Mendoume MINISTÈRE DE L'ECONOMIE

Marc Mihindou FEAG CABINET D'EXPERTISE COMPTABLE

Yannick Mokanda MINISTÈRE DE L'ECONOMIE

Abel Mouloungui ETUDE MAÎTRE ABEL MOULOUNGUI

Clotaire N'dong MINISTÈRE DE L'ECONOMIE, DU COMMERCE, DE L'INDUSTRIE ET DU TOURISME

François Nguema Ebane CABINET ATELIER 5A

Patrick Nzambe DIRECTION GÉNÉRALE DES DOUANES ET DROITS INDIRECTS

Jean Serge Ogoula CELLULE E-TAXES

Fulgence Ongama TRIBUNAL DE PREMIÈRE INSTANCE DE LIBREVILLE

Laurent Pommera PRICEWATERHOUSECOOPERS TAX & LEGAL SA

Hantamalala Rabarijaona JOHN W. FFOOKS & CO.

Valene Ramses RAMSES

Christophe Adrien Relongoué PRICEWATERHOUSECOOPERS TAX & LEGAL SA

Christian Solofosaona FEAG CABINET D'EXPERTISE COMPTABLE

Ines Vaz PRICEWATERHOUSECOOPERS TAX & LEGAL SA

Laetitia Yuinang OLAM INTERNATIONAL

GAMBIA, THE

Victoria Andrews
FARAGE ANDREWS
LAW PRACTICE

Malick Bah NATIONAL ENVIRONMENT AGENCY

Janko Bass DT ASSOCIATES, INDEPENDENT CORRESPONDENCE FIRM OF DELOITTE TOUCHE TOHMATSU LIMITED

Abdul Aziz Bensouda AMIE BENSOUDA & CO.

Amie N.D. Bensouda AMIE BENSOUDA & CO

Odzangbateh Nutifafa Dake

Ida Denise Drameh
IDA D. DRAMEH & ASSOCIATES

Loubna Farage FARAGE ANDREWS LAW PRACTICE

Dzidzedze Fiadjoe PWC GHANA

Sarane Hydara MAHFOUS ENGINEERING CONSULTANTS

Momodou Jallow

AMIE BENSOUDA & CO.

Lamin S. Jatta ACCORD ASSOCIATES Kebba Jobe DABANI ELECTRICAL ENTERPRISE

Sulayman M. Joof S.M. JOOF AGENCY

Basiru Kareem
DT ASSOCIATES, INDEPENDENT
CORRESPONDENCE FIRM
OF DELOITTE TOUCHE
TOHMATSU LIMITED

Abdoullah Konateh MAHFOUS ENGINEERING CONSULTANTS

George Kwatia PWC GHANA

Patricia Leers A-LAW INTERNATIONAL LAW FIRM

Anna Njie AMIE BENSOUDA & CO.

Clement Okey PWC GHANA

Baboucarr Owl NATIONAL WATER AND ELECTRICITY COMPANY LTD.

Sydney Riley
OFFICE LEGAL CHAMBERS

Janet Ramatoulie Sallah-Njie TORODO CHAMBERS

Aji Penda B. Sankareh
DT ASSOCIATES, INDEPENDENT
CORRESPONDENCE FIRM
OF DELOITTE TOUCHE
TOHMATSU LIMITED

Bakary Sanneh DEPARTMENT OF PHYSICAL PLANNING AND HOUSING

Famara Singhateh A-LAW INTERNATIONAL LAW FIRM

Salieu Taal TEMPLE LEGAL PRACTITIONERS

GEORGIA

Sandro Bakhsoliani INSTA LLC

David Bardavelidze OCEANNET GEORGIA LTD.

Lasha Beraia RUSTAVI METALLURGICAL PLANT

Levan Berdzenishvili GEORGIAN TRANS EXPEDITION LTD.

Tatia Berekashvili MINISTRY OF ECONOMY AND SUSTAINABLE DEVELOPMENT

Nino Berianidze MINISTRY OF ECONOMY AND SUSTAINABLE DEVELOPMENT

Revaz Beridze MCGILL

Sandro Bibilashvili BGI LEGAL

Arsen Bortsvadze

AMPER CO. ENERGY

SOLUTIONS

Anna Chikovani DECHERT GEORGIA LLC

Ekaterine Danelia NODIA, URUMASHVILI & PARTNERS

Valerian Davitaia GEORGIAN STOCK EXCHANGE

Rusudan Dochviri TELASI Khatia Esebua ALLIANCE GROUP HOLDING

Mariam Gabashvili

Teymuraz Gamrekelashvili TELASI

Archil Giorgadze DECHERT GEORGIA LLC

Givi Giorgadze
INVESTORS COUNCIL

Denis Glushak VENI LTD.

Lasha Gogiberidze BGI LEGAL Marika Gogoladze NOTARY CHAMBER

NOTARY CHAMBER OF GEORGIA

Alexander Gomiashvili JSC CREDIT INFO GEORGIA

Goga Gujejiani

Nana Gurgenidze LEGAL PARTNERS ASSOCIATED (LPA) LLC

Eter Iosebidze

Tamar Jikia DECHERT GEORGIA LLC

George Jugeli INVESTORS COUNCIL

David Kakabadze GEORGIAN LEGAL PARTNERSHIP LAW FIRM

Grigol Kakauridze MINISTRY OF ECONOMY AND SUSTAINABLE DEVELOPMENT

Nikoloz Kakauridze AZIMUTI LTD.

David Kakhiani MONTAGE GEORGIA

Irakli Kandashvili Mari Khardziani

NATIONAL AGENCY OF PUBLIC REGISTRY

Ani Khojelani BGI LEGAL

Dachi Kinkladze

GEORGIA REVENUE SERVICE

Nino Kotishadze LEGAL PARTNERS ASSOCIATED (LPA) LLC

Aieti Kukava ALLIANCE GROUP HOLDING

Nino Kvinikadze NODIA, URUMASHVILI & PARTNERS

Danelia Lasha *AZIMUTI LTD*. Fla Lekishvili

F-CHAIN

Irakli Lekishvili TOYOTA CAUCASUS LLC

Tea Loladze MINISTRY OF ECONOMY AND SUSTAINABLE DEVELOPMENT

Mirab-Dmitry Lomadze

Sofia Machaladze MCGILL

Amiran Makaradze BEGIASHVILI & CO. LIMITED LAW OFFICES

Irakli Mamaladze TEGETA MOTORS Elnur Mammadov

Nicola Mariani DECHERT GEORGIA LLC

Elene Mebonia LEGAL PARTNERS ASSOCIATED (LPA) LLC

Salome Meladze BGI LEGAL

Roin Migriauli LAW OFFICE MIGRIAULI & PARTNERS

Giorgi Mikautadze TBILISI CITY COURT

la Mikhelidze GEORGIA REVENUE SERVICE

Tamar Morchiladze BGI LEGAL

Kakhaber Nariashvili

Sophie Natroshvili BGI LEGAL

Lasha Nodia NODIA, URUMASHVILI & PARTNERS

Tamta Nutsubidze BEGIASHVILI & CO. LIMITED LAW OFFICES

Maia Okruashvili GEORGIAN LEGAL PARTNERSHIP LAW FIRM

Tamta Otiashvili MINISTRY OF ECONOMY AND SUSTAINABLE DEVELOPMENT

George Paresishvili
GEORGIAN STOCK EXCHANGE

Simon Parsons PWC GEORGIA

Nathia Sakhokia NATIONAL BUREAU OF ENFORCEMENT

Levan Samanishvili

OCEANNET GEORGIA LTD.

Mikheil Sarjveladze
MINISTRY OF JUSTICE

Manzoor Shah GLOBALINK LOGISTICS GROUP

Edvard Shermadini GEORGIAN FARMERS' ASSOCIATION

Irina Sigua GEORGIA REVENUE SERVICE

Tea Sonishvili
MINISTRY OF ECONOMY AND
SUSTAINABLE DEVELOPMENT

Giorgi Tavartkiladze DELOITTE

Tamara Tevdoradze BGI LEGAL Antonina Tselovalnikova

GIANTI LOGISTICS Vakhtang Tsintsadze MINISTRY OF ECONOMY AND

SUSTAINABLE DEVELOPMENT Tamar Tvildiani TOYOTA CAUCASUS LLC

Kote Ukleba ELECTRICAL SERVICE GROUP

Samson Uridia GEORGIA REVENUE SERVICE

Ana Utsunashvili NATIONAL BUREAU OF ENFORCEMENT

Zviad Voshakidze TELASI

GERMANY

DIAZ REUS & TARG LLP STROMNETZ BERLIN GMBH

Cihangir Agdemir REED SMITH LLP

Christoph Auchter SHEARMAN & STERLING LLP

Marc Bäumer REED SMITH LLP

Anna-Lena Baur GSK STOCKMANN + KOLLEGEN

Francis Bellen REED SMITH LLP

Henning Berger WHITE & CASE

Jennifer Bierly
GSK STOCKMANN + KOLLEGEN

Justus Binder REED SMITH LLP

Ulrike Elisabeth Bischof REED SMITH LLP

Heiko Büsing PRICEWATERHOUSECOOPERS LEGAL AKTIENGESELLSCHAFT RECHTSANWALTSGESELLSCHAFT

Thomas Büssow PWC GERMANY

Christiane Conrads PRICEWATERHOUSECOOPERS LEGAL AKTIENGESELLSCHAFT RECHTSANWALTSGESELLSCHAFT

Helge Dammann PRICEWATERHOUSECOOPERS LEGAL AKTIENGESELLSCHAFT RECHTSANWALTSGESELLSCHAFT

Sercan Özer Demiral KIRKLAND & ELLIS LLP

Duc Anh Do ARVIGOR TRADING & CO. GMBH

Andreas Eckhardt PRICEWATERHOUSECOOPERS LEGAL AKTIENGESELLSCHAFT RECHTSANWALTSGESELLSCHAFT

Sigrun Erber-Faller NOTARE ERBER-FALLER UND VORAN

Johann-Friedrich Fleisch KANZLEI FLEISCH

Alexander Freiherr von Aretin GRAF VON WESTPHALEN RECHTSANWÄLTE PARTNERSCHAFT

Simon Grieser REED SMITH LLP

Jane Grinblat REED SMITH LLP

Andrea Gruss

MERGET + PARTNER

Klaus Günther

OPPENHOFF & PARTNER

Marc Alexander Häger OPPENHOFF & PARTNER

Robin Halbow

Sebastian Harder PRICEWATERHOUSECOOPERS LEGAL AKTIENGESELLSCHAFT RECHTSANWALTSGESELLSCHAFT

Maximilian Heufelder KIRKLAND & ELLIS LLP

Tina Hoffmann
MAYER BROWN LLP

Götz-Sebastian Hök DR. HÖK STIEGLMEIER & PARTNER

Elke Holthausen-Dux MOCK PARTNERSCHAFT VON RECHTSANWÄLTEN MBB

Ralph Hummel AVOCADO RECHTSANWÄLTE

Markus Jakoby JAKOBY RECHTSANWÄLTE

Volker Kammel REED SMITH LLP

Johann Klein BEEH & HAPPICH GMBH— MEMBER OF RUSSELL BEDFORD INTERNATIONAL

Alexander Kollmorgen K&L GATES LLP

Jörg Kraffel WHITE & CASE

Iris Kruse REED SMITH LLP

Ernst-Otto Kuchenbrandt DEUTSCHE BUNDESBANK

Baerbel Kuhlmann

Claudia Kuhn REED SMITH LLP

Andreas Lange MAYER BROWN LLP

Peter Limmer NOTARE DR. LIMMER & DR. FRIEDERICH

Steffen Lindemann MAYER BROWN LLP

Kevin Löffler SHEARMAN & STERLING LLP

Andreas Löhdefink SHEARMAN & STERLING LLP

Sacha Lürken KIRKLAND & ELLIS LLP

Roland Maaß LATHAM & WATKINS LLP

Nora Matthaei AVOCADO RECHTSANWÄLTE

Werner Meier SIMMONS & SIMMONS LLP

Frank Mizera REED SMITH LLP

Marius Moeller PWC GERMANY

Rositsa Nacheva KIRKLAND & ELLIS LLP

Wolfgang Nardi KIRKLAND & ELLIS LLP

Martin Ostermann MAGMA ARCHITECTURE

Dirk Otto
DENK RECHTSANWAELTE

Nadine Pieper MAYER BROWN LLP

John Piotrowski JAKOBY RECHTSANWÄLTE

Moritz Pottek
PRICEWATERHOUSECOOPERS
LEGAL AKTIENGESELLSCHAFT
RECHTSANWALTSGESELLSCHAFT

Anselm Reinertshofer REED SMITH LLP

Sebastian Reinsch JANKE & REINSCH

Malte Richter
MAYER BROWN LLP

Martina Rothe
ASHURST LLP

John-Patrick Scherer LATHAM & WATKINS LLP

Philip Schmidt REED SMITH LLP

Justus Schmidt-Ott RAUE LLP

Volker Schwarz HEUSSEN RECHTSANWALTSGESELLSCHAFT MBH

Mike Silin DHL CZECH REPUBLIC

Kai Sebastian Staak
PRICEWATERHOUSECOOPERS
LEGAL AKTIENGESELLSCHAFT

RECHTSANWALTSGESELLSCHAFT Kolja Stehl SHEARMAN & STERLING LLP

Karl-Thomas Stopp MOCK PARTNERSCHAFT VON RECHTSANWÄLTEN MBB

Jürgen Streng MAYER BROWN INTERNATIONAL LLP

Stephan Strothenke TOMIK-PARTNER MBB

Tobias Taetzner PWC GERMANY

Heiko Vogt PANALPINA WELTTRANSPORT GMBH

Urte von Raczeck SCHUFA HOLDING AG

Christopher Wagner PRICEWATERHOUSECOOPERS LEGAL AKTIENGESELLSCHAFT RECHTSANWALTSGESELLSCHAFT

Carla Anna Barbara Weinhardt WHITE & CASE

Matthias Weissinger SHEARMAN & STERLING LLP

Hartmut Wicke NOTARE DR. WICKE UND HERRLER

Marco Wilhelm
MAYER BROWN LLP

Victoria Willcox-Heidner TOMIK-PARTNER MBB

Thomas Winkler
DOMUS AG—MEMBER
OF RUSSELL BEDFORD
INTERNATIONAL

Stefan Wirsch
LATHAM & WATKINS LLP

Gerlind Wisskirchen CMS HASCHE SIGLE

Uwe Witt PRICEWATERHOUSECOOPERS LEGAL AKTIENGESELLSCHAFT RECHTSANWALTSGESELLSCHAFT

GHANA

Solomon Ackom GRIMALDI GHANA LTD.

George Kingsley Acquah

John Acquah GRIMALDI GHANA LTD.

Lily Acquaye JLD & MB LEGAL CONSULTANCY

Marc Addae
MELMAC ELECTRICALS

Larry Adjetey

LAW TRUST COMPANY

Stella Adu-Donkor GYANDOH ASMAH & CO.

Eric Afful-Baiden METRO WORKS DEPARTMENT

Sena Agbekoh AB & DAVID

Benjamin Agbotse H & G ARCHITECTS AND CONSULTANTS

Irene Agyenim-Boateng AB & DAVID

George Ahiafor XDSDATA GHANA LTD.

Cecilia Akyeampong PHYSICAL PLANNING DEPARTMENT

Jonathan Amable BENTSI-ENCHILL, LETSA & ANKOMAH, MEMBER OF LEX MUNDI

Mellisa Amarteifio
SAM OKUDZETO & ASSOCIATES

Nene Amegatcher SAM OKUDZETO & ASSOCIATES

Ishmael Amuzu-Quaidoo PWC GHANA

Kennedy Paschal Anaba LAWFIELDS CONSULTING

Wilfred Kwabena Anim-Odame LANDS COMMISSION

Sylvester Appiah ENSAFRICA

Adwoa S. Asamoah-Addo NANA AKUOKU SARPONG & PARTNERS

Fred Asiamah-Koranteng BANK OF GHANA

Kofi Asmah GYANDOH ASMAH & CO.

Isaac Bening XDSDATA GHANA LTD.

Thomas Blankson XDSDATA GHANA LTD.

C. Kwesi Buckman

ARCHI-DEV CONSULT

Amanda Clinton
CLINTON CONSULTANCY—
BUSINESS REGULATORY

COMPLIANCE SPECIALISTS
Rachel Dagadu
ENSAFRICA

Kwasi Danso Amoah KIMATHI & PARTNERS

Diana Asonaba Dapaah

Ras Afful Davis CLIMATE SHIPPING & TRADING

Jerry Dei SAM OKUDZETO & ASSOCIATES

Christina Furler
FURLER ARCHITECTS LTD.

Abeku Gyan-Quansah PWC GHANA Rhoda Gyepi-Garbrah NTRAKWAH & CO.

Roland Horsoo BOUYGUES CONSTRUCTION

Matilda Idun-Donkor REINDORF CHAMBERS

Amenu Kuenyehia KIMATHI & PARTNERS Kimathi Kuenyehia KIMATHI & PARTNERS

Susan-Barbara Kumapley BENTSI-ENCHILL, LETSA & ANKOMAH, MEMBER OF LEX MUNDI

Mary Kwarteng PWC GHANA

George Kwatia PWC GHANA

Eric Nii Yarboi Mensah
SAM OKUDZETO & ASSOCIATES

Kwadwo Ntrakwah NTRAKWAH & CO.

Abena Ntrakwah-Mensah NTRAKWAH & CO.

Elikem Nutifafa Kuenyehia ENSAFRICA

Wordsworth Odame Larbi CONSULTANT

Joyce Odoi ENSAFRICA

Reginald Odoi KIMATHI & PARTNERS

Sam Okudzeto
SAM OKUDZETO & ASSOCIATES

Mike Oppong Adusah BANK OF GHANA

Patience Puorideme PHYSICAL PLANNING

DEPARTMENT

Cynthia Jumu Quarcoo CQ LEGAL & CONSULTING

Laryea Quartey
BAKER TILLY ANDAH + ANDAH
CHARTERED ACCOUNTANTS

Benjamin Quaye MINISTRY OF LAND AND NATURAL RESOURCES OF THE REPUBLIC OF GHANA

Shirley Somuah

& SOLICITORS

NTRAKWAH & CO. Theophilus Tawiah NOBISFIELDS BARRISTERS

Ivy Tetteh

METRO WORKS DEPARTMENT

Ebenezer Teye Agawu CONSOLIDATED SHIPPING AGENCIES LIMITED

M.C. Vasnani CONSOLIDATED SHIPPING AGENCIES LIMITED

Thecla Wricketts BENTSI-ENCHILL, LETSA & ANKOMAH, MEMBER OF LEX MUNDI

GREECE

Manolis Amariotakis HELLENIC ELECTRICITY DISTRIBUTION NETWORK OPERATOR SA

Sophia Ampoulidou DRAKOPOULOS LAW FIRM

Evangelos Angelopoulos
E. ANGELOPOULOS LAW OFFICE

Eve Athanasekou HELLENIC NOTARY ASSOCIATION

Amalia Balla POTAMITIS-VEKRIS

Elli Bereti ELIAS PARASKEVAS ATTORNEYS 1933 George Bersis POTAMITIS-VEKRIS

Dimitris Bimpas IME GSEVEE

Ira Charisiadou CHARISIADOU LAW OFFICE

Viktoria Chatzara IKRP ROKAS & PARTNERS Theodora Christodoulou

KLC LAW FIRM Alkistis Christofilou

Alkistis Christofilou IKRP ROKAS & PARTNERS

Leda Condoyanni HELLENIC CORPORATE GOUVERNANCE COUNCIL

Eleni Dikonimaki TEIRESIAS SA—BANK INFORMATION SYSTEMS

Panagiotis Drakopoulos DRAKOPOULOS LAW FIRM

Nikolaos Drosos HELLENIC ELECTRICITY DISTRIBUTION NETWORK OPERATOR SA

Elisabeth Eleftheriades KG—KYRIAKIDES GEORGOPOULOS LAW FIRM

Christina Faitakis KARATZAS & PARTNERS I AW FIRM

Katerina Filippatou C. PAPACOSTOPOULOS & ASSOCIATES

Sophia Fourlari
COURT OF FIRST INSTANCE

George Frangistas GEFRA

Spyros G. Pilios GENESIS WORLD TRANS

Gerasimos Georgopoulos GENIKO EMBORIKO MITROO—GEMI

Antonis Giannakodimos ZEPOS & YANNOPOULOS LAW FIRM, MEMBER OF LEX MUNDI

Antonios Gkiokas PWC GREECE

Christos Goulas KREMALIS LAW FIRM, MEMBER OF IUS LABORIS

Aikaterini Grivaki PWC GREECE

Effie Ioannou PANHELLENIC EXPORTERS ASSOCIATION (PEA)

Charalampos G. Karampelis KG—KYRIAKIDES GEORGOPOULOS LAW FIRM

Catherine Karatzas KARATZAS & PARTNERS

Rita Katsoula POTAMITIS-VEKRIS

Dionysios Kazaglis SARANTITIS LAW FIRM

Anna Kazantzidou VAINANIDIS ECONOMOU & ASSOCIATES LAW FIRM

Anastasia Kelveridou KG—KYRIAKIDES GEORGOPOULOS LAW FIRM

Georgia Konstantinidou DRAKOPOULOS LAW FIRM

Lena Kontogeorgou NOTARY Zafiria Kosmidou KARATZAS & PARTNERS

Alexia Kourti
HELLENIC ELECTRICITY
DISTRIBUTION NETWORK
OPERATOR SA

Vasiliki (Cecilia) Kousouri KG—KYRIAKIDES GEORGOPOULOS LAW FIRM

Dimitrios Kremalis KREMALIS LAW FIRM, MEMBER OF IUS LABORIS

Irene C. Kyriakides KG—KYRIAKIDES GEORGOPOULOS LAW FIRM

Aggeliki Makri KARATZAS & PARTNERS

Evangelos Margaritis

DRAKOPOULOS LAW FIRM

Emmanuel Mastromanolis ZEPOS & YANNOPOULOS LAW FIRM, MEMBER OF LEX MUNDI

Alexandros N. Metaxas SARANTITIS LAW FIRM

Afroditi Milidou KARATZAS & PARTNERS

Athena Moraiti
STRATOS—MORAITI—
STAMELOS LAW OFFICES

Marilisa Myrat KARATZAS & PARTNERS

Anthony Narlis CALBERSON SA

Anastasia Oikonomopoulou KLC LAW FIRM

Kyriakos Oikonomou MINISTRY OF JUSTICE

Athina Palli ZEPOS & YANNOPOULOS LAW FIRM, MEMBER OF LEX MUNDI

Elena Papachristou ZEPOS & YANNOPOULOS LAW FIRM, MEMBER OF LEX MUNDI

Christina Papanikolopoulou ZEPOS & YANNOPOULOS LAW FIRM, MEMBER OF LEX MUNDI

Stavros Papantonis ACTION AUDITING SA—MEMBER OF RUSSELL BEDFORD INTERNATIONAL

Martha Papasotiriou UNITYFOUR

Dimitris E. Paraskevas ELIAS PARASKEVAS ATTORNEYS 1933

Christos Paraskevopoulos KARATZAS & PARTNERS

Orestis Pastelas KLC LAW FIRM

Marios Petropoulos KREMALIS LAW FIRM, MEMBER OF IUS LABORIS

George Polychronakis INCOFRUIT-HELLAS

Stathis Potamitis POTAMITIS-VEKRIS

Vicky Psaltaki SARANTITIS LAW FIRM

Mary Psylla PWC GREECE

Paraskevi Res IKRP ROKAS & PARTNERS

Orestis Rouchotas

Vassiliki Salaka KARATZAS & PARTNERS

Ioannis Sarakinos SARAKINOS LAW

Nikolaos Siakantaris UNITYFOUR Konstantinos Siakoulis

GENIKO EMBORIKO
MITROO—GEMI
Chrysovalantou Stampouli

KREMALIS LAW FIRM, MEMBER OF IUS LABORIS

Alexia Stratou KREMALIS LAW FIRM, MEMBER OF IUS LABORIS

Georgios Thanopoulos IME GSEVEE

Athanasios Thoedorou

John Tripidakis JOHN TRIPIDAKIS & ASSOCIATES LAW FIRM

Kimon Tsakiris KG—KYRIAKIDES GEORGOPOULOS LAW FIRM

Efthymia Tsaplari KREMALIS LAW FIRM, MEMBER OF IUS LABORIS

Antonios Tsavdaridis IKRP ROKAS & PARTNERS

Panagiota Tsinouli KG—KYRIAKIDES GEORGOPOULOS LAW FIRM

Panagiota D. Tsitsa NOTARY PANAGIOTA TSITSA

Alexia Tzouni POTAMITIS-VEKRIS

Giorgos Vavatsioulas ZEPOS & YANNOPOULOS LAW FIRM, MEMBER OF LEX MUNDI

Konstantinos Vlachakis NOTARY

Sofia Xanthoulea JOHN TRIPIDAKIS & ASSOCIATES LAW FIRM

Fredy Yatracou PWC GREECE

GRENADA

SERVICES LTD.

DANNY WILLIAMS & CO.
GRENADA FLECTRICITY

PHYSICAL PLANNING UNIT

W.R. Agostini W.R. AGOSTINI & CO.

Raymond Anthony RAYMOND ANTHONY & CO.

James Bristol HENRY, HENRY & BRISTOL

Michelle Emmanuel-Steele VERITAS LEGAL

Melissa Garraway SEON & ASSOCIATES

Kim George KIM GEORGE & ASSOCIATES

Carlyle Glean Jr. GLEAN'S CONSTRUCTION & ENGINEERING CO.

Cyrus Griffith LABOUR DEPARTMENT

Annette Henry
MINISTRY OF LEGAL AFFAIRS

Keith Hosten HOSTEN'S (ELECTRICAL SERVICES) LTD. Ernie James MINISTRY OF ECONOMIC DEVELOPMENT, PLANNING, TRADE, COOPERATIVES AND INTERNATIONAL BUSINESS

Cheney Joseph TROPICAL SHIPPING

Gaius Archaelaus Joseph GRANT JOSEPH & CO. MEMBER OF LEX MUNDI

Henry Joseph
PKF INTERNATIONAL

Alicia C. Lawrence SAMUEL PHILLIP & ASSOCIATES

Alison Carvel Lett CUSTOMS

Gail Ann Newton
GRENADA PORT AUTHORITY

Rene Parkes CUSTOMS

Karen Samuel SAMUEL PHILLIP & ASSOCIATES

Safiya Sawney
TRADSHIP INTERNATIONAL

Valentino Sawney TRADSHIP INTERNATIONAL

David R. Sinclair SINCLAIR ENTERPRISES LIMITED

Michael Stephen INLAND REVENUE DEPARTMENT Alana Twum-Barimah

SUPREME COURT REGISTRY
Shireen Wilkinson

Shireen Wilkinson
WILKINSON, WILKINSON
& WILKINSON

GUATEMALA

PROTECTORA DE CRÈDITO COMERCIAL

Leonel Alarcon GRUPO SANTA FE

Erwin Ronaldo Alvarez Urbina INSTAELECTRA XPRESS

Pedro Aragón ARAGÓN & ARAGÓN

Jorge Luis Arenales de la Roca

José Alejandro Arévalo Alburez SUPERINTENDENCIA DE BANCOS

Hugo Arévalo Perez PKF ARÉVALO PEREZ, IRALDA Y ASOCIADOS LTD.

Elías Arriaza Sáenz CONSORTIUM—RACSA

Cindy Arrivillaga *ARIAS LAW*

Rodrigo Barillas Garcia NOVALES ABOGADOS

Jorge Rolando Barrios BONILLA, MONTANO, TORIELLO & BARRIOS

Elmer Erasmo Beltetón Morales REGISTRO GENERAL DE LA PROPIEDAD DE GUATEMALA (RGP)

Axel Beteta
CARRILLO & ASOCIADOS

Edgar Bran BANCO PROMERICA

Génesis Burgos CARRILLO & ASOCIADOS

Carlos Cabrera
CENTRAL LAW (GUATEMALA)

Emanuel Callejas CARRILLO & ASOCIADOS

Natalia Callejas Aquino AGUILAR CASTILLO LOVE

Rodrigo Callejas Aquino CARRILLO & ASOCIADOS

Jose Francisco Asensio Camey BANCO PROMERICA

Delia Cantoral

Juan Carlos Castillo Chacón AGUILAR CASTILLO LOVE

Maria Mercedes Castro GARCÍA & BODÁN

Juan Carlos Chavarría

Juan Luis De la Roca REGISTRO MERCANTIL

Juan Pedro Falla RUIZ SKINNER-KLEE & RUIZ

Claudia Lavinia Figueroa REGISTRO GENERAL DE LA PROPIEDAD DE GUATEMALA (RGP)

Lauriano Figueroa ORGANISMO INTERNACIONAL REGIONAL DE SANIDAD AGROPECUARIA (OIRSA)

Eduardo Font SYMMETRIC Rafael Garavito

BUFETE GARAVITO
Paola Haase

QIL+4 ABOGADOS SA

Carlos Guillermo Herrera
REGISTRO GENERAL
DE LA PROPIEDAD DE
GUATEMALA (RGP)

Siomara Arevalo Iralda de Gutierrez *PKF ARÉVALO PEREZ, IRALDA*

Y ASOCIADOS LTD. Pamela Jimenez ARIAS LAW

Elisa Lacs

ARIAS LAW
Eva Maria Lima
MUNICIPALIDAD DE
GUATEMALA

Andres Lowenthal

Federico Linares
BANCO G&T CONTINENTAL

Ruy Llanera COMERICAL AMERICANA DE CONSTRUCCIONES (CONAME)

*QIL+4 ABOGADOS SA*María Isabel Luján Zilbermann

QIL+4 ABOGADOS SA
Juan Andrés Marroquín
CARRILLO & ASOCIADOS

César Enrique Marroquín Fernández

SUPERINTENDENCIA DE BANCOS Marco Antonio Martinez CPS LOGISTICS

Luis Pedro Martínez QIL+4 ABOGADOS SA

Magbis Mardoqueo Méndez López REGISTRO GENERAL DE LA PROPIEDAD DE GUATEMALA (RGP)

Ricardo Mendez Tello

FFGSA

Pedro Mendoza Montano IURISCONSULTI ABOGADOS Y NOTARIOS

Jorge Luis Molina del Cid ARIAS

Edvin Montoya LEXINCORP

Ernesto Morales

Maria Fernanda Morales Pellecer MAYORA & MAYORA SC

Carlos Ortega MAYORA & MAYORA SC

Jorge A. Osoy MUNICIPALIDAD DE GUATEMALA

Erick Palomo REGISTRO GENERAL DE LA PROPIEDAD DE GUATEMALA (RGP)

Claudia Pereira MAYORA & MAYORA SC

Mélida Pineda

CARRILLO & ASOCIADOS

Edi Orlando Pineda Ramírez SUPERINTENDENCIA DE BANCOS

Rafael Pinto MAYORA & MAYORA SC

Gabriela Posadas QIL+4 ABOGADOS SA

Manuel Ramírez

Diego Ramírez Bathen GRUPO ICC

Carla Beatriz Ramirez Cabrera DÍAZ-DURÁN & ASOCIADOS CENTRAL LAW

Evelyn Rebuli QIL+4 ABOGADOS SA

Ada Celeste Rios Cruz De Sandoval REGISTRO DE GARANTIAS MOBILIARIAS

Cristina Rodríguez
CONSORTIUM—RACSA

Alfredo Rodríguez Mahuad CONSORTIUM—RACSA

Jose Rosales GARCÍA & BODÁN

Luis Alfonso Ruano

Ricardo Santa Cruz Rubi AGEXPORT

Alejandro Solares
OIL+4 ABOGADOS SA

Claudia Solares REGISTRO DE GARANTIAS MOBILIARIAS

Klamcy Solorzano MUNICIPALIDAD DE GUATEMALA

Ximena Tercero ARIAS LAW

Arelis Yariza Torres de Alfaro SUPERINTENDENCIA DE BANCOS

Augusto Valenzuela ASOCIACIÓN IBEROAMERICANA DE DERECHO DEL TRABAJO Y DE LA SEGURIDAD SOCIAL— GUILLERMO CABANELLAS

María Fernanda Valenzuela Chapetón VALENZUELA HERRERA & ASOCIADOS Rodrigo Valladares REGISTRO MERCANTIL

Juan Carlos Varela Ruano BUFETE VARELA & ASSOCIADOS

Elmer Vargas PACHECO COTO

Ivar Vega RV INSTALACIONES

Rudy Villatoro AGUILAR CASTILLO LOVE

Marlon Virula

Kristin Volcipella MAYORA & MAYORA SC

Rogelio Zarceño Gaitán SIGNATURELEX

Federico Zelada CONSORTIUM—RACSA

GUINEA

Diabaté Abass MINISTÈRE DES TRAVAUX PUBLICS

Yves Constant Amani CABINET D'AVOCATS BAO & FILS

Pierre Kodjo Avode SYLLA & PARTNERS

Ayelama Bah NOTAIRE AYELAMA BAH

Soulaimane Balde NIMBA CONSEIL SARL

Mamdou Bombi Baldi

Mamadou Barry MINISTÈRE DE LA CONSTRUCTION, DE L'URBANISME ET HABITAT

Mody Sory Barry DIRECTION NATIONALE DES IMPÔTS

Mouhamed Lamine Bayo APIP GUINÉE—AGENCE DE PROMOTION DES INVESTISSEMENTS PRIVÉS

Ismaila Camara MAERSK LOGISTICS SA

Issa Camara DIRECTION NATIONALE DES IMPÔTS

Mamadouba Sanoussy Camara CABINET D'ETUDE SANOUSSY

Souleymane Camara

Francis Charles Haba CABINET BABADY ET FRANCIS SCPA

Eric Benjamin Colle TOPAZ MULTI-INDUSTRIES SARL

Fatoumata Condé APIP GUINÉE—AGENCE DE PROMOTION DES INVESTISSEMENTS PRIVÉS

Gabriel Curtis APIP GUINÉE—AGENCE DE PROMOTION DES INVESTISSEMENTS PRIVÉS

Diallo Alpha Oumar Dabola ORDRE NATIONAL DES ARCHITECTES

Zakaria Diakité

Ahmadou Diallo
CHAMBRE DES NOTAIRES

Mamadou Aliou Diallo GROUPE MAD Youssouf Diallo CHAMBRE DES NOTAIRES

Hann Dienaba Keita APIP GUINÉE—AGENCE DE PROMOTION DES INVESTISSEMENTS PRIVÉS

Kabine Doumbouya MINISTÈRE DE LA CONSTRUCTION, DE L'URBANISME ET HABITAT

Barry Fatoumata

CABINET ARCHI PLUS

Mohamed Lamine Fofana APIP GUINÉE—AGENCE DE PROMOTION DES INVESTISSEMENTS PRIVÉS

Naby Moussa Fofana BANQUE CENTRALE DE GUINÉE (BCRG)

Soukeina Fofana BANQUE CENTRALE DE GUINÉE (BCRG)

Guy Laurent Fondjo AFRILAND FIRST BANK

Joachim Gbilimou AVOCAT

Morike Kaba BOLLORÉ LOGISTICS

Saran Madigbè Kaba SYLLA & PARTNERS

Fara Anselme Kamano ADMINISTRATION DES GRANDS PROJETS ET DES MARCHÉS PUBLICS

Diawara Karamokoba APIP GUINÉE—AGENCE DE PROMOTION DES INVESTISSEMENTS PRIVÉS

Aribot Karim DIRECTION NATIONALE DES IMPÔTS

Namory Keita DIRECTION NATIONALE DES IMPÔTS

Mariama Ciré Keita Diallo

Jean Wogbo Koivogui APIP GUINÉE—AGENCE DE PROMOTION DES INVESTISSEMENTS PRIVÉS

Houssein Kolda NIMBA CONSEIL SARL

Maténin Kourouma APIP GUINÉE—AGENCE DE PROMOTION DES INVESTISSEMENTS PRIVÉS

Nounké Kourouma ADMINISTRATION DES GRANDS PROJETS ET DES MARCHÉS PUBLICS

Boua Kouyaté SECRÉTARIAT DU DIALOGUE PERMANENT PUBLIC-PRIVÉ

Gbamon Kpoulomou TRIBUNAL DE PREMIÈRE INSTANCE DE MAFANCO

Pierre Lamah COMMISSION NATIONALE OHADA DE GUINÉE

Soumah Mohamed Lamine Sidiki

Kaba Mady ORDRE NATIONAL DES ARCHITECTES

Kaba Moriba CABINET D'AVOCAT KABA MORIBA Raffi Raja CABINET KOÛMY

Dramé Rougui

Mamadou Saliou Baldé MINISTÈRE DE LA CONSTRUCTION, DE L'URBANISME ET HABITAT

David Sandouno BUREAU DES TRAVAUX TOPOGRAPHIQUES

Youssouf Soumahoro KBS GUINEE

Ibrahim Sow AFRIMARINE SARL

Mohamed Sidiki Sylla
SYLLA & PARTNERS

Mohamed Lamine Touré BANQUE CENTRALE DE GUINÉE (BCRG)

Fatoumata Yari Soumah Yansane OFFICE NOTARIAL

GUINEA-BISSAU

BCEAO

CREDITINFO VOLO

Duarte Amaral da Cruz MC&A—SOCIEDADE DE ADVOGADOS RL

Luís Antunes LUFTEC—TÉCNICAS ELÉCTRICAS LDA

Tiago Bastos
AICEP PORTUGAL GLOBAL

Malam Cassama PRIVATE SECTOR REHABILITATION AND AGRO-INDUSTRIAL DEVELOPMENT PROJECT

Januario Pedro Correia BANCO DA ÁFRICA OCCIDENTAL

Seco Dafe BANCO DA ÁFRICA OCCIDENTAL

Aminata Djalo MADJENS SARL

Mamadjan Djalo *MADJENS SARL*

Neil Gomes Pereira CENTRO DE FORMALIZAÇÃO DE EMPRESAS

Monica Indamy BISSAU FIRST INSTANCE COURT, COMMERCIAL DIVISION

Octávio Lopes

GB LEGAL—MIRANDA

ALLIANCE

Suzette Maria Lopes da Costa Graça CONSERVATÓRIA DO REGISTO PREDIAL, COMERCIAL E AUTOMÓVEL

Gregorio Malu TRANSMAR SERVICES LDA

Miguel Mango AUDI—CONTA LDA

Duarte Marques da Cruz MC&A—SOCIEDADE DE ADVOGADOS RL

Vítor Marques da Cruz MC&A—SOCIEDADE DE ADVOGADOS RL

Marciano Mendes EQUITAS-ADVOCACIA & CONSULTORIA JURIDICA Ismael Mendes de Medina GB LEGAL—MIRANDA ALLIANCE

Ruth Monteiro TSK LEGAL ADVOGADOS E JURISCONSULTOS

Halen Armando Napoco EQUITAS-ADVOCACIA & CONSULTORIA JURIDICA

Rosário Paixão MIRANDA & ASSOCIADOS—SOCIEDADE DE ADVOGADOS, SP, RL

Eduardo Pimentel CENTRO DE FORMALIZAÇÃO DE EMPRESAS

Ana Pinelas Pinto MIRANDA & ASSOCIADOS—SOCIEDADE DE ADVOGADOS, SP, RL

Carlos Pinto Pereira
PINTO PEREIRA & ASSOCIADOS

Tony Luis Pires

Dickson Seidi ARQUIDIS ESTUDOS E PROJECTOS

Fernando Tavares
TRANSMAR SERVICES LDA

Fernando Teixeira ORDEM NACIONAL DOS AROUITECTOS

Gabriel Umabano TSK LEGAL ADVOGADOS E JURISCONSULTOS

GUYANA

DIGICOM

NOEL'S ELECTRICAL & ENGINEERING SERVICES

RODRIGUES ARCHITECTS LTD.

Wiston Beckles CORREIA & CORREIA LTD.

Marcel Bobb FRASER, HOUSTY & YEARWOOD ATTORNEYS-AT-LAW

Desmond Correia

CORREIA & CORREIA LTD.

Lucia Desir-John
D & J SHIPPING SERVICES

Orin Hinds BHW ARCHITECTS

Renford Homer GUYANA POWER & LIGHT INC. Nigel Hughes

HUGHES FIELDS & STOBY
Kalam Azad Juman-Yassin
GUYANA OLYMPIC

ASSOCIATION

Kashir Khan

KHANS CHAMBERS

Rhonda La Fargue GUYANA POWER & LIGHT INC.

Rakesh Latchana RAM & MCRAE CHARTERED ACCOUNTANTS

Edward Luckhoo

Harry Noel Narine PKF INTERNATIONAL

Clarence Antony Nigel Hughes HUGHES FIELDS & STOBY

Charles Ogle MINISTRY OF LABOUR, HUMAN SERVICES AND SOCIAL SECURITY

Carolyn Paul AMICE LEGAL CONSULTANTS INC.

Christopher Ram RAM & MCRAE CHARTERED ACCOUNTANTS

Ronald Roberts
INDEPENDENT CONTRACTOR

Ryan Ross GUYANA POWER & LIGHT INC.

Judy Semple-Joseph CREDITINFO GUYANA

Leslie Sobers ATTORNEY-AT-LAW

Asa Stuart Shepherd HUGHES FIELDS & STOBY

Josephine Whitehead CAMERON & SHEPHERD

Horace Woolford GUYANA POWER & LIGHT INC.

Roger Yearwood BRITTON, HAMILTON & ADAMS

HAITI

BANQUE DE LA RÉPUBLIQUE D'HAÏTI

Theodore Achille III UNOPS

Marc Kinson Antoine ADEKO ENTERPRISES

Larissa Bogat CABINET LISSADE

Erica Bouchereau Godefroy BROWN LEGAL GROUP

Jean Baptiste Brown BROWN LEGAL GROUP

Martin Camille Cangé ELECTRICITÉ D'HAÏTI

Diggan d'Adesky D'ADESKY IMPORT EXPORT SA

Jean-Joseph Exume VANDAL & VANDAL

Sylvie Handal HUDICOURT-WOOLLEY

Nadyne M. Joseph UNIBANK

Christopher Khawly CABINET LISSADE

Luigi Mahfoud CABINET SALES

Dieuphète Maloir SAM CONSTRUCTION

Joel Nexil AIR COURRIER & SHIPPING

Jean Yves Noël

NOËL, CABINET D'EXPERTS-COMPTABLES Joseph Paillant

BUCOFISC Micosky Pompilus

Micosky Pompilus CABINET D'AVOCATS CHALMERS

Cassandra Reimers CARIFRESH SA

Margarette Antoine Sanon CABINET MARGARETTE ANTOINE SANON Michel Succar CABINET LISSADE Salim Succar

Sibylle Theard Mevs THEARD & ASSOCIES

Antoine Turnier
FIRME TURNIER—COMPTABLE
PROFESSIONNELS AGRÉÉS
CONSEILS DE DIRECTION

Jean Vandal VANDAL & VANDAL

HONDURAS

CNBS—COMISIÓN NACIONAL DE BANCOS Y SEGUROS

COMISIÓN NACIONAL DE ENERGÍA

GARCÍA & BODÁN

TRANSUNION
Mario Aguero

ARIAS LAW

Daniel Aquilera

TRANSCOMA Edward Aguilera

TRANSCOMA
Olvin Aquilera

TRANSCOMA
Vanessa Aquilera

TRANSCOMA

Juan José Alcerro Milla AGUILAR CASTILLO LOVE

Valmir Araujo OPERADORA PORTUARIA CENTROAMERICANA

José Simón Azcona INMOBILIARIA ALIANZA SA

Vanessa Borjas HONDURAS LOGISTIC

Thomas Brown PCS CENTRAL AMERICA

Andrea Casco
BUFETE CASCO & ASOCIADOS

Jorge Omar Casco
BUFETE CASCO & ASOCIADOS

Tania Vanessa Casco BUFETE CASCO & ASOCIADOS

Natalie Ann Cooper Umaña INVERSIONES CELAQUE SA

Alejandra Cruz CASCO-FORTIN, CRUZ & ASOCIADOS

Jorge Erazo PCS CENTRAL AMERICA

Jose Luis Haya ARQUITECNIC

Jesús Humberto Medina-Alva CENTRAL LAW

Juan Carlos Mejía Cotto
INSTITUTO DE LA PROPIEDAD

INSTITUTO DE LA PROPIEDA Iván Alfredo Vigíl Molina

ABOGADO

Ramón E. Morales PWC HONDURAS

Gabriela Padilla CASCO-FORTIN, CRUZ & ASOCIADOS

Dino Rietti

ARQUITECNIC

Ruth Lorena Rivera GRUPO VESTA

José Rafael Rivera Ferrari CONSORTIUM LEGAL

Milton Gabriel Rivera Urquía PWC HONDURAS Enrique Rodriguez Burchard AGUILAR CASTILLO LOVE

Fanny Rodríguez del Cid ARIAS LAW

René Serrano ARIAS LAW

Juan Sinclair EMPRESA NACIONAL DE ENERGÍA ELÉCTRICA

Melissa Torres HONDURAS LOGISTIC

Mariano Turnes OPERADORA PORTUARIA CENTROAMERICANA

Lizzeth Villatoro CASCO-FORTIN, CRUZ & ASOCIADOS

Mauricio Villeda Jr. GUTIERREZ FALLA & ASOCIADOS

Caroll Vilorio AGUILAR CASTILLO LOVE

Roberto Williams
CASCO-FORTIN, CRUZ
& ASOCIADOS

Mario Rubén Zelaya ENERGÍA INTEGRAL S. DE RL DE CV

Benito Arturo Zelaya Cálix

HONG KONG SAR, CHINA

KPMG HONG KONG

William Barber REED SMITH RICHARDS BUTLER

Agnes Chan

Albert P.C. Chan THE HONG KONG POLYTECHNIC UNIVERSITY

Bryan Chan SQUIRE PATTON BOGGS

Nick Chan
SOUIRE PATTON BOGGS

Vashi Chandiramani EXCELLENCE INTERNATIONAL

Jacqueline Chiu MAYER BROWN JSM

Tony Chu VICTON REGISTRATIONS LTD.

Jimmy Chung RUSSELL BEDFORD HONG KONG—MEMBER OF RUSSELL BEDFORD INTERNATIONAL

Jorge Forton
DUN & BRADSTREET (HK) LTD.

Wilson Fung MAYER BROWN JSM

Delpha Ho REED SMITH RICHARDS BUTLER

Keith Man Kei Ho WILKINSON & GRIST

John Robert ILees JLA-ASIA

Kelvin Ip RONALD LU & PARTNERS (HK) LTD.

Kwok Leung Kan MERRY CHINA ASIA LIMITED

Kathy Kun *EY*

Ying Wah Kwok INLAND REVENUE DEPARTMENT, HKSAR Peter Kwon ASHURST HONG KONG

Billy Lam MAYER BROWN JSM

Kai Chiu Lam CLP POWER HONG KONG LIMITED

Tiffany Lam WHITE & CASE

Eva Lau THE LAND REGISTRY OF HONG KONG

Ka Shi Lau BCT FINANCIAL LIMITED (BCTF)/ BANK CONSORTIUM TRUST COMPANY LIMITED (BCTC)

Tiffany Lau PWC HONG KONG

Charles Lee PWC HONG KONG

Gina Lee TRANSUNION LIMITED

Charles Leung
REED SMITH RICHARDS BUTLER

Pal Leung EFFICIENCY OFFICE, INNOVATION AND TECHNOLOGY BUREAU, HKSARG

Samuel Li SAMUEL LI & CO SOLICITORS & NOTARIES

Jenny Liu ASHURST HONG KONG

Terry LK Kan SHINEWING SPECIALIST ADVISORY SERVICES LIMITED

David Lui AECOM ASIA COMPANY LIMITED

Psyche S.F. Luk
FAIRBAIRN CATLEY
LOW & KONG

Angel Ng REED SMITH RICHARDS BUTLER

Mat Ng JLA-ASIA

James Ngai RUSSELL BEDFORD HONG KONG—MEMBER OF RUSSELL BEDFORD INTERNATIONAL

Kok Leong Ngan CLP POWER HONG KONG LIMITED

Jeremy Or REED SMITH RICHARDS BUTLER

Martinal Quan
METOPRO ASSOCIATES LIMITED

Hin Han Shum
SQUIRE PATTON BOGGS

Holden Slutsky
PACIFIC CHAMBERS

Keith Tam DUN & BRADSTREET (HK) LTD.

Tammie Tam

MAYER BROWN JSM

Yuk Ting Fiona Fok

Anita Tsang PWC HONG KONG

II A-ASIA

William Tsang Y H TSANG & CO.

Lawrence Tsong TRANSUNION LIMITED Paul Tsui HONG KONG ASSOCIATION OF FREIGHT FORWARDING & LOGISTICS LTD. (HAFFA)

King Wai Leonard Chan

Neona Wang TRANSUNION LIMITED

Christopher Whiteley ASHURST HONG KONG Charlton Wong

AECOM ASIA COMPANY LIMITED

Fergus Wong PWC HONG KONG

Lillian Wong REED SMITH RICHARDS BUTLER

Martin Wong THE OFFICIAL RECEIVER'S OFFICE OF THE SPECIAL ADMINISTRATIVE REGION OF HONG KONG

Ping Fai Wong
WELLDONE ENGINEERING
CO. LTD.

Erica Xiong RUSSELL BEDFORD HONG KONG—MEMBER OF RUSSELL BFDFORD INTERNATIONAL

Yuan Xu SHANDONG STARMEN CO. LTD.

Jenny Yeung EFFICIENCY OFFICE UNDER THE INNOVATION AND TECHNOLOGY BUREAU

Shirley Yeung EFFICIENCY OFFICE UNDER THE INNOVATION AND TECHNOLOGY BUREAU

Kwok Kuen Yu
COMPANIES REGISTRY

HUNGARY

DVM GROUP

NATIONAL TAX AND CUSTOMS ADMINISTRATION

Balázs Balog RÉTI, ANTALL, VÁRSZEGI & PARTNERS LAW FIRM

Dora Balogh SÁNDOR SZEGEDI SZENT-IVÁNY KOMÁROMI EVERSHEDS SUTHERLAND

Farkas Bársony PRICEWATERHOUSECOOPERS HUNGARY LTD

Gábor Baruch BARUCH LAW OFFICE Sándor Békési PARTOS & NOBLET

HOGAN LOVELLS Sándor Benkei ÓBUDA-ÚJLAK ZRT

Hédi Bozsonyik SZECSKAY ATTORNEYS-AT-LAW

Sárosi Csanád ÓBUDA-ÚJLAK ZRT

Zsuzsanna Cseri CSERI & PARTNERS LAW OFFICES

Varga Emese ÓBUDA-ÚJLAK ZRT Fanni Farkas PARTOS & NOBLET HOGAN LOVELLS Tamas Feher JALSOVSKY LAW FIRM

Gyula Gábriel
BOGSCH & PARTNERS

Laszlo Gaspar FBIS ARCHITECTS

Mihály Gerhát PRICEWATERHOUSECOOPERS HUNGARY LTD.

Ervin Gombos GMBS KFT

Tamás Halmos PARTOS & NOBLET HOGAN LOVELLS

Dóra Horváth RÉTI, ANTALL, VÁRSZEGI & PARTNERS LAW FIRM

Végh István DR. VEGH ISTVAN LAW OFFICE

Andrea Jádi Németh BPV | JÁDI NÉMETH ATTORNEYS-AT-LAW

Atilla Jambor DR. JÁMBOR ATTILA LAW OFFICE

Pattantyús Judit ÓBUDA-ÚJLAK ZRT

Ferenc Kalla GTF KFT

Gábor Kertész BDO HUNGARY

Andrea Kladiva CSERI & PARTNERS LAW OFFICES

Gábor Kószó PARTOS & NOBLET HOGAN LOVELLS

Csaba Kovács ELMŰ HÁLÓZATI KFT

Gergely Kovács BOGSCH & PARTNERS

Tamas Locsei

PRICEWATERHOUSECOOPERS
HUNGARY I TD

Kinga Mekler SÁNDOR SZEGEDI SZENT-IVÁNY KOMÁROMI EVERSHEDS SUTHERLAND

László Mohai MOHAI LAW OFFICE

Noemi Nacsa GMBS KFT

Gyorgy Nadas UNIVERSITY OF DEBRECEN

Viktor Nagy BISZ CENTRAL CREDIT INFORMATION PLC

Sándor Németh SZECSKAY ATTORNEYS-AT-LAW

Christopher Noblet PARTOS & NOBLET HOGAN LOVELLS

Örs Pénzes

Sipka Péter UNIVERSITY OF DEBRECEN

Eszter Piller PRICEWATERHOUSECOOPERS HUNGARY LTD.

Henriett Rabb UNIVERSITY OF DEBRECEN

Rita Rado CSERI & PARTNERS LAW OFFICES Richard Safcsak
BISZ CENTRAL CREDIT
INFORMATION PLC

István Sándor KELEMEN, MESZAROS, SANDOR & PARTNERS

Zsófia Siegler BDO HUNGARY

Zsuzsanna Szabó SÁNDOR SZEGEDI SZENT-IVÁNY KOMÁROMI EVERSHEDS SUTHERLAND

Szilvia Szeleczky BUDAPEST 1ST DISTRICT MUNICIPALITY

Ágnes Szent-Ivány SÁNDOR SZEGEDI SZENT-IVÁNY KOMÁROMI EVERSHEDS SUTHERLAND

Angéla Szőke BDO HUNGARY

Jenő Szöllősy ICT EURÓPA FINANCE LTD.

Adám Tóth DR. TÓTH ÁDÁM KÖZJEGYZŐJ IRODA

Daniel Veres JALSOVSKY LAW FIRM

József Vizer RSM HUNGARY TAX AND FINANCIAL ADVISORY SERVICES PLC

Miklós Weiczer PARTOS & NOBLET HOGAN LOVELLS

Marton Leo Zaccaria
UNIVERSITY OF DEBRECEN

ICELAND

REYKJAVIK MUNICIPAL BUILDING CONTROL OFFICER

Benedikt Egill Árnason LOGOS, MEMBER OF LEX MUNDI

Guðrún Birgisdóttir LOGIA LAW OFFICE

Dadi Bjarnason LAGAHVOLL SLF

Karen Bragadóttir TOLLSTJÓRI—DIRECTORATE OF CUSTOMS

Margret Anna Einarsdottir JÓNATANSSON & CO. LEGAL SERVICES

Eymundur Einarsson ENDURSKOÐUN OG RÁÐGJÖF EHF

Ásta Margrét Eiríksdóttir BBA LEGAL

Ólafur Eiríksson LOGOS, MEMBER OF LEX MUNDI

Hjörtur Grétarsson REGISTERS ICELAND

Anna Björg Guðjónsdóttir BBA LEGAL

Gudrun Gudmundsdottir JÓNAR TRANSPORT

Marta Guðrún Blöndal COURT OF ARBITRATION OF THE ICELAND CHAMBER OF COMMERCE

Halldor Karl Halldorsson FJELDSTED & BLÖNDAL LEGAL SERVICES Reynir Haraldsson JÓNAR TRANSPORT

Hörður Davíð Harðarson TOLLSTJÓRI—DIRECTORATE OF CUSTOMS

Jón Ingi Ingibergsson PWC ICELAND

Aðalsteinn E. Jónasson LEX LAW OFFICES

Hróbjartur Jónatansson JÓNATANSSON & CO. LEGAL SERVICES

Jóhanna Áskels Jónsdóttir PWC ICELAND

Axel Ingi Magússon JÓNATANSSON & CO. LEGAL SERVICES

Bjorn Mar Olafsson PWC ICELAND Kristián Pálsson

JÓNAR TRANSPORT

Ásgeir Á. Ragnarsson BBA LEGAL

Jóhann Tómas Sigurðsson LAGAHVOLL SLF

Rúnar Svavar Svavarsson VEITUR, DISTRIBUTION-ELECTRICAL SYSTEM

Jón Þórarinsson CREDITINFO ICELAND

Helgi Þór Þorsteinsson LEX LAW OFFICES

Steinþór Þorsteinsson TOLLSTJÓRI—DIRECTORATE OF CUSTOMS

Agla Eir Vilhjálmsdóttir COURT OF ARBITRATION OF THE ICELAND CHAMBER OF COMMERCE

Jon Vilhjalmsson EFLA CONSULTING ENGINEERS

INDIA

AUM ARCHITECTS

BRIHANMUMBAI CUSTOM BROKERS ASSOCIATION

CONSULTA JURIS GEO-CHEM LABS

GEO-CHEIVI LABS

SGS INDIA

Shree Gayatri Organic And Herbal Products

Ajay Abad SKP BUSINESS CONSULTING LLP

Alfred Adebare LEXCOUNSEL

Ca Surabhi Agarwal SS KOTHARI MEHTA & CO.

Kritika Agarwal
MAJMUDAR & PARTNERS

MAJMUDAR & PARTNERS
Vivek Kumar Agarwal

LUTHRA & LUTHRA LAW OFFICES Amish Agashiwala ARCHITECT

Omprakash Agrawal NAGARKOT FORWARDERS PVT. LTD.

Saloni Agrawal
NAGARKOT FORWARDERS
PVT. LTD.

Subhash Agrawal JAWARHARLAL NEHRU CUSTOMS HOUSE Nishant Ahlawat NISHANT AHLAWAT LAW OFFICES

Uday Singh Ahlawat AHLAWAT & ASSOCIATES

Sidhant Ajmera KNM & PARTNERS

Vinod Ambavat AMBAVAT JAIN & ASSOCIATES LLP Abhishek Anand

D.S. LEGAL

Bharat Anand

O.P. KHAITAN & CO.

Harshit Anand TRILEGAL

Nand Gopal Anand JURIS CORP

Pravin Anand ANAND AND ANAND

Kalyan Arambam I.L.A. PASRICH & COMPANY

Rajeev Awasthi AWASTHI AND ASSOCIATES

Tarun Baidya VARDHAMAN CUSTOMS CLEARING & FORWARDING AGENCIES

Shashi Bala MUNICIPAL CORPORATION OF GREATER MUMBAL

P. V. Balasubramaniam

Pallavi Banerjee J. SAGAR ASSOCIATES, ADVOCATES & SOLICITORS

Pritam Banerjee DEUTSCHE POST DHL GROUP

Neeraj Bansal JAWAHARLAL NEHRU PORT TRUST

Sanchit Bansal KPMG

Hardeep Batra CENTRAL BOARD OF EXCISE & CUSTOMS

Neeraj Bhagat NEERAJ BHAGAT & CO.

Gargi Bhagwat DIVEKAR BHAGWAT AND COMPANY

M.L. Bhakta

KANGA & CO.

Amit Bhandari

VAISH ASSOCIATES ADVOCATES
Pradeep Bhandari

INTUIT MANAGEMENT CONSULTANCY Aiay Bhargaya

O.P. KHAITAN & CO.
M.P. Bharucha
BHARUCHA & PARTNERS

Ankit Bhasin

AZB & PARTNERS

Moksha Bhat

TRILEGAL

Dina Bhattacharjee TRANSONIC IDEAS PVT. LTD.—TRANSONIC CUSTOMIZATIONS PVT. LTD.

Saurav Bhattacharya PWC INDIA

Sukanya Bhattacharya LUTHRA & LUTHRA LAW OFFICES Yogesh Bhattarai TRILEGAL

Parag Bhide KHAITAN & CO.

Nidhi Bothra VINOD KOTHARI & CO. PRACTICING COMPANY SECRETARIES

Sudeep D. Cecil KNM & PARTNERS

Leena Chacko AMARCHAND & MANGALDAS & SURESH A. SHROFF & CO.

K.K. Chadha

Harshala Chandorkar TRANSUNION CIBIL LIMITED

Anju Bajaj Chandra DELHI DISTRICT COURT

Sravani Channapragada J. SAGAR ASSOCIATES, ADVOCATES & SOLICITORS

Jyoti Chaudhari

Prashant Chauhan ADVOCATE Aseem Chawla

PHOENIX LEGAL Chandni Chawla PHOENIX LEGAL

PHOENIX LEGAL

Daizy Chawla

SINGH & ASSOCIATES,

ADVOCATES AND SOLICITORS

Manjula Chawla

Priyanka Choksi DESAI & DIWANJI Poorvi Chothani

LAWQUEST

Balbir Singh Dalal

NISHANT AHLAWAT

Subodh Dandwate SKP BUSINESS CONSULTING LLP

Neelesh Datir

LAW OFFICES

Krunal Davda Amin Dayani Sunil Deole

DEOLE BROS.
Rajesh Dere
ARYA OFFSHORE
SERVICES PVT. LTD.

Anand Desai DSK LEGAL

Jay Desai NHD FORWARDERS PVT. LTD.

Milan Desai AMBICA CARGO FORWARDERS PVT. LTD.

Nimish Desai NHD FORWARDERS PVT. LTD.

Vishwang Desai DESAI & DIWANJI Pushkar Deshpande KOCHHAR & CO.

Roshnek Dhalla LITTLE & CO.

Akarshita Dhawan O.P. KHAITAN & CO.

Ashok Dhingra

ASHOK DHINGRA ASSOCIATES

Farida Dholkawala DESAI & DIWANJI Mayank Francis Dias

INDEPENDENT LAWYER

Michael Dias NDEPENDENT LAWYER

Pranav Diesh SINGHANIA & PARTNERS LLP

Samir D'Monte SDMARCHITECTS

Maulik Doshi SKP BUSINESS CONSULTING LLP

Atul Dua ADVAITA LEGAL Rahul Dubey INFINI JURIDIQUE

Ferdinand Duraimanickam

Harshit Dusad

Dheeresh K. Dwivedi APJ-SLG LAW OFFICES

Shahana Farah INFINI JURIDIQUE

Mark Fernandes
SYLVESTER FORWARDERS
PVT. LTD.

Stuti Galiya KHAITAN & CO. Abhiraj Gandhi KHAITAN & CO.

Pushpa V. Ganediwala CITY CIVIL AND SESSIONS COURT, MUMBAI

Disha Ganjoo K N J PARTNERS

Rahul Garg PWC INDIA Sarthak Garg PHOENIX LEGAL

Rajeev Kumar Gera GERA & ASSOCIATES

Arup Ghosh TATA POWER DELHI DISTRIBUTION LTD.

Manoj Gidwani SKP BUSINESS CONSULTING LLP

Prabhakar Giri VARDHAMAN CUSTOMS CLEARING & FORWARDING AGENCIES

Girish S. Godbole GIRISH GODBOLE, ADVOCATE HIGH COURT, MUMBAI

Deevyyaa Goel LEGUM AMICUSS

Harshavardhan Goel TRILEGAL

Rajesh Gosalia HIMATLAL TRIBHOVANDAS SHAH & CO.

Kartik Goswani NEW LIGHT ELECTRIC CO.

Gourav Goyal NEERAJ BHAGAT & CO.

Arani Guha TRANSONIC IDEAS PVT. LTD.—TRANSONIC CUSTOMIZATIONS PVT. LTD.

Anil Kumar Gulati DEPARTMENT OF JUSTICE, MINISTRY OF LAW AND JUSTICE

Sunny Gulati
SKP BUSINESS CONSULTING LLP

Akash Gupta FACTUM LEGAL Ankit Gupta

GUPTA ANKIT & CO.

Arun Gupta
FACTUM LEGAL
Atul Gupta
TRILEGAL

Deepika Gupta GUPTA ANKIT & CO.

Nikhil Gupta CITY CIVIL AND SESSIONS COURT, MUMBAI

Pulkit Gupta EY

Sameer Gupta PHOENIX LEGAL Sudhanshu Gupta SINGHANIA & PARTNERS LLP

Prakash Hamirwasia SKP BUSINESS CONSULTING LLP

Bhanu Harish SINGHANIA & PARTNERS LLP

Kinjal R. Hingoo
RASIK P HINGOO ASSOCIATES

Akil Hirani
MAJMUDAR & PARTNERS

Michael D. Holland Suresh L. Hulikal

Suresh L. Hulikal ALLIANZ DE ARCHITECTURE Bhagwan Jagwani

KRUTI SERVICES
Ashish J. Jain
AMBAVAT JAIN &
ASSOCIATES LLP

Nikita Jain SKP BUSINESS CONSULTING LLP

Sanjiv Kumar Jain VARDHAMAN CUSTOMS CLEARING & FORWARDING AGENCIES

Sarul Jain K N J PARTNERS

Rajiv Jalota DEPARTMENT OF GOODS AND SERVICES TAX, GOVERNMENT OF MAHARASHTRA, INDIA

Anand Kumar Jha CENTRAL BOARD OF EXCISE & CUSTOMS

Abhijit Joglekar
RELIANCE INFRASTRUCTURE LTD.

Dharmendra Johari JOHARI STONEX INDUSTRIES PVT LTD.

Vivek Johri MUMBAI CUSTOMS ZONE—II (NHAVA SHEVA)

Amruta Joshi KHAITAN & CO.

Subhash Joshi DALAL JOSHI & ASSOCIATES

Kunal Juneja MP LAW OFFICES Sumeet Kachwaha KACHWAHA & PARTNERS

Ravindra S. Kale THE BRIHAN MUMBAI ELECTRIC SUPPLY & TRANSPORT UNDERTAKING

Parmod Kalirana
FORTUNE LEGAL ADVOCATES
& LEGAL CONSULTANTS

Atul Kansal INDUS ENVIRONMENTAL SERVICES PVT. LTD.

Jayendra Kapadia LITTLE & CO.

Satinder Kapur SATINDER KAPUR & ASSOCIATES

Rajas Kasbekar RAJAS KASBEKAR PRIVATE PRACTICE

Anil Kasturi AZB & PARTNERS

Kripi Kathuria PHOENIX LEGAL

Sanjay Kaul NATIONAL COLLATERAL MANAGEMENT SERVICES LIMITED (NCML)

Charandeep Kaur

Mitalee Kaushal KNM & PARTNERS

Giridhar Kesavan VINZAS SOLUTIONS INDIA PVT. LTD.

Gautam Khaitan
O.P. KHAITAN & CO.
Changhez Khan

DIWAN ADVOCATES
Farrukh Khan
DIWAN ADVOCATES

Rajan Khanna GENUS LAW FIRM PVT. LTD.

Rajiv Khanna JEENA & CO.

Tanya Khare O.P. KHAITAN & CO. Abhimanyu Kharote

DESAI & DIWANJI
Gautam Khurana
INDIA LAW OFFICES LLP

Ankit Khushu KACHWAHA & PARTNERS

Vivek Kohli ZEUS LAW

Ravinder Komaragiri THE TATA POWER COMPANY LIMITED

Shinoj Koshy LUTHRA & LUTHRA LAW OFFICES

Dinesh Prasad Kothari
D.P. KOTHARI & ASSOCIATES

Saniya Kothari LEXCOUNSEL Vinod Kothari

Vinod Kothari VINOD KOTHARI & CO. PRACTICING COMPANY SECRETARIES

Anup Kulkarni J. SAGAR ASSOCIATES, ADVOCATES & SOLICITORS

Abhishek Kumar DIWAN ADVOCATES

Ajai Kumar Manoj Kumar MANOJ & ASSOCIATES

Mrinal Kumar SHARDUL AMARCHAND MANGALDAS & CO.

Mrityunjay Kumar DHINGRA & SINGH—ATTORNEYS-AT-LAW Mukesh Kumar KNM & PARTNERS

Pratish Kumar JURIS CORP Puja Kumar

J. SAGAR ASSOCIATES, ADVOCATES & SOLICITORS

Rahul Kumar RAJINDER KUMAR ASSOCIATES

Raj Kumar RAJ ENGINEERS Rajesh Kumar JEENA & CO.

Rupak Kumar JAWARHARLAL NEHRU CUSTOMS HOUSE

Shrutikirti Kumar SHARDUL AMARCHAND MANGALDAS & CO.

Vikram Kumar CTC AIR CARRIERS P LTD.

DELHI DISTRICT COURT
Parveen Kumar Sharma
CFRSAI

Vinod Kumar

Manoj Kumar Singh SINGH & ASSOCIATES, ADVOCATES AND SOLICITORS

Sachin Kumar Singh JEENA & CO. Shreedhar T. Kunte

SHARP & TANNAN
GROUP—MEMBER OF RUSSELL
BEDFORD INTERNATIONAL

Jaya Kurmar N. G. PILLAI & CO.

Preeti Ladha SUDIT K. PAREKH AND CO.

Samira Lalani TRILEGAL

Harsh Lappssia PUSHKARA LOGISTIC SOLUTIONS LLP

Jayyannt Lappssia ALBIEA

Manish Madhukar INFINI JURIDIQUE Sinjini Majumdar

MAJMUDAR & PARTNERS
Divya Malcolm

KOCHHAR & CO.
Dhruv Malhotra
TRII FGAI

Geeta Malhotra K N J PARTNERS

Pragati Malik SPACES ARCHITECTURE STUDIO

Dhruv Manchanda LEXCOUNSEL Vipender Mann KNM & PARTNERS Gautam Mehra

PWC INDIA

Atul Mehta

MEHTA & MEHTA

Dara Mehta

LITTLE & CO.

Dipti Mehta MEHTA & MEHTA

Pankaj Mehta FORTUNE LEGAL ADVOCATES & LEGAL CONSULTANTS

Preeti G. Mehta KANGA & CO. Vikas Mehta PRADEEP TRADERS

Sachin Menon KPMG Akash Mishra

Shivani Mishra

TRILEGAL Sharad Mishra NEO MULTIMEDIAN

NEO MULTIMEDIAN
Saurabh Misra
SAURABH MISRA
& ASSOCIATES,
INTERNATIONAL LAWYERS

Ritika Modee SINGHANIA & PARTNERS LLP

Hemal Modi SHARP & TANNAN GROUP—MEMBER OF RUSSELL BEDFORD INTERNATIONAL

O. Mohandas LITTLE & CO. Priyanka Mongia

Priyanka Mongia PHOENIX LEGAL Avikshit Moral JURIS CORP Aditya Mukherjee

BFS LEGAL
Krishnan Muthukumar
TRIDHAATU REALTY &
INFRA PVT LTD

Priyanka Naik SUDIT K. PAREKH AND CO.

Rakesh Nair RAKESH ELECTRICALS

Rajiv Nakhare RELIANCE INFRASTRUCTURE LTD.

Ratnakar Nama *ARCHITECT* Ravi Nath

RAJINDER NARAIN & CO. Vaibhav Nautiyal INDUS ENVIRONMENTAL SERVICES PVT. LTD.

Harendar Neel J. SAGAR ASSOCIATES, ADVOCATES & SOLICITORS

Harshakumar Nikam DEPARTMENT OF GOODS AND SERVICES TAX, GOVERNMENT OF MAHARASHTRA, INDIA

Shiju P.V.

INDIA LAW OFFICES LLP

Satish Padhi

O.P. KHAITAN & CO.
Siddharth Paliwal
KNM & PARTNERS

Ankita Pandey

TRILEGAL
Divyanshu Pandey
J. SAGAR ASSOCIATES,

ADVOCATES & SOLICITORS
Ajay Pant
INDUS ENVIRONMENTAL
SERVICES PVT. LTD.

Rajiv Paralkar DEOLE BROS. Kunal Pareek TATA POWER DELHI DISTRIBUTION LTD.

Rakesh Parik
MNRD & ASSOCIATES

Amir Z. Singh Pasrich

I.L.A. PASRICH & COMPANY

Sandeep Patil SUDIT K. PAREKH AND CO.

Sanjay Patil BDH INDUSTRIES LIMITED

Hemant Patki

Soumya Patnaik J. SAGAR ASSOCIATES, ADVOCATES & SOLICITORS

R.S. Pawaskar CITY CIVIL AND SESSIONS COURT, MUMBAI

N. G. Pillai N. G. PILLAI & CO. Ashwina Pinto LAWQUEST

Joseph Pookkatt

APJ-SLG LAW OFFICES

Nitin Potdar

J. SAGAR ASSOCIATES,

ADVOCATES & SOLICITORS

Rashmi Pradeep CYRIL AMARCHAND MANGALDAS

Anshul Prakash KHAITAN & CO. Ray Sharat Prasad

ADVAITA LEGAL

Anush Raajan

BHARUCHA & PARTNERS

Krithika Radhakrishnan CYRIL AMARCHAND MANGAI DAS

Ravishankar Raghavan MAJMUDAR & PARTNERS

S. Ramakrishna BALAJI MARILINE PVT. LTD.

N.V. Raman MP LAW OFFICES

R.K. Raman LOUIS DREYFUS COMPANY INDIA PRIVATE LIMITED

Sukanya Raman LAWQUEST

Subramanian Ramaswamy KHAITAN & CO.

Sharanya G. Ranga ADVAYA LEGAL

Aditi Rani ADVAYA LEGAL

Dipak Rao SINGHANIA & PARTNERS LLP

Yomesh Rao YMS CONSULTANTS LTD.

Ankita Ray CYRIL AMARCHAND MANGALDAS

Ashish Razdan KHAITAN & CO.

Purushottam Redekar GM ARCH PVT. LTD.

C.K. Reejonia DEPARTMENT OF JUSTICE, MINISTRY OF LAW AND JUSTICE

Satish Rewatkar MUNICIPAL CORPORATION OF GREATER MUMBAI

Zubair Rias CENTRAL BOARD OF EXCISE & CUSTOMS

Abir Roy SEETHARAMAN ASSOCIATES

Ankita Rungta KPMG Hiren Ruparel

RAI All SHIPPING AGENCY

Sonal Ruparel
SHARON ENTRPRISES

Ravneet Sachdeva

KPMG Shamik Saha PHOENIX LEGAL

Priyanka Sahi GRANT THORNTON INDIA LLP

Abhishek Saket INFINI JURIDIQUE Sirisha Sampat KANGA & CO.

Jayesh Sanghrajka JAYESH SANGHRAJKA & CO. LLP

Hitesh Sanghvi
HITESH SANGHVI LAW OFFICES

Kanwar Sanjay SWAIT ARCH Daya Saran SUPER FREIGHT

Vivek Saraswat LOUIS DREYFUS COMMODITIES INDIA PVT. LTD.

Jai Raj Seth ABEX SERVICES PVT. LTD.

Aashit Shah

J. SAGAR ASSOCIATES,

ADVOCATES & SOLICITORS

Dilip S. Shah

RELIANCE INFRASTRUCTURE

LTD.

Gopika Shah KRUTI SERVICES

Gunjan Shah DESAI & DIWANJI

Manish Shah
SUDIT K. PAREKH AND CO.

Mitesh Shah
LOUIS DREYFUS COMPANY

INDIA PRIVATE LIMITED
Paresh Shah

RPS LOGISTICS
Prasham Shah

Priyansh Shah M/S PARESH CHAMPAKLAL SHAH

Richa Shah ANANT INDUSTRIES

Saumil Shah BDO INDIA LLP Shambhu Sharan

Shambhu Sharan SINGHANIA & PARTNERS LLP

Mahesh Sharma MAHESH SHARMA & ASSOCIATES

Manoranjan Sharma KNM & PARTNERS

Nilesh Sharma DHIR & DHIR ASSOCIATES

Priyanka Sharma TRILEGAL

Raj Sharma CLEARSHIP GROUP

Rajnish Sharma RAJNISH SHARMA ATTORNEY-AT-LAW

Rupali Sharma KOCHHAR & CO.

Saurabh Sharma JURIS CORP Vicky Sharma O.P. KHAITAN & CO.

Aasim Shehzad BFS LEGAL

Ashutosh Shingate EATON INDUSTRIAL SYSTEMS PRIVATE LIMITED

Vishnu Shriram PHOENIX LEGAL

D.K. Shrivastava ARYA OFFSHORE SERVICES PVT. LTD.

Rajiv Shroff INTERICS DESIGN CONSULTANTS

Vijay Shroff Akash Shukla PWC INDIA

A.K. Singh

VARDHAMAN CUSTOMS

CLEARING & FORWARDING

AGENCIES

Ajay Singh
ASHUTOSH ELECTRICAL
CORPORATION

Akanksha Singh
DIWAN ADVOCATES

Chanderpal Singh JAWARHARLAL NEHRU CUSTOMS HOUSE

Dilip Singh MNRD & ASSOCIATES

Sachin Kumar Singh
JEENA & CO.

Sajai Singh

J. SAGAR ASSOCIATES,

ADVOCATES & SOLICITORS

Sandeep Singh COACHIEVE SOLUTIONS PVT. LTD.

Sheetlesh Singh
MNRD & ASSOCIATES

Subodh Singh GST AUDIT COMMISSIONERATE

Talwant Singh DELHI DISTRICT COURT

Shakti Singh Champawat DESAI & DIWANJI

Mukesh Singhal KNM & PARTNERS

Ravinder Singhania SINGHANIA & PARTNERS LLP

Abhimeet Sinha
SINGHANIA & PARTNERS LLP

Neha Sinha LUTHRA & LUTHRA LAW OFFICES

Praveer Sinha TATA POWER DELHI DISTRIBUTION LIMITED

Vineet Sinha
KNM & PARTNERS

Preetha Soman
NISHITH DESAI ASSOCIATES

Aasish Somasi ANAND AND ANAND

Shweta Soni FORTUNE LEGAL ADVOCATES & LEGAL CONSULTANTS

Sanyukta Sowani LUTHRA & LUTHRA LAW OFFICES

K. P. Sreejith

INDIA LAW OFFICES LLP

Rajesh Srivastava OFFICE OF CHIEF COMMISSIONER OF CUSTOMS

Rudra Srivastava SINGHANIA & PARTNERS LLP

Aravind Srivatsan PWC INDIA

Dheeraj S. Suri DEEP CONSULTANCY LABOR LAW ADVISORS & CONSULTANTS

Surendrakumar Suri DEEP CONSULTANCY LABOR LAW ADVISORS & CONSULTANTS

Abhishek Swaroop LUTHRA & LUTHRA LAW OFFICES

Anuja Talukder PWC INDIA

Medha Tamhanekar IC UNIVERSAL LEGAL

Rajesh Tayal KNM & PARTNERS Chetan Thakkar

KANGA & CO.

Dinesh Thakkar

BHAVANA CLEARING
FORWARDING &
SHIPPING PVT. LTD.

Piyush Thareja NEERAJ BHAGAT & CO.

Tushar Thimmiah PHOENIX LEGAL

Pooja Thomas PHOENIX LEGAL

Arun Todarwal ARUN TODARWAL & ASSOCIATES LLP

Mala Todarwal ARUN TODARWAL & ASSOCIATES LLP

Jaishree Tolani Lamba AZB & PARTNERS Kanisshka Tyagi

LEGUM AMÍCUSS Karteekka Tyagi LEGUM AMICUSS

Prakash Veer Tyagi GATEWAY RAIL FRIGHT LIMITED

Punit Dutt Tyagi LAKSHMIKUMARAN & SRIDHARAN ATTORNEYS

Ramesh K. Vaidyanathan ADVAYA LEGAL

Pravin Vanage
RELIANCE INFRASTRUCTURE

Dipankar Vig
MP LAW OFFICES

Sameep Vijayvergiya DHINGRA & SINGH—ATTORNEYS-AT-LAW

Rajiv Wadhwa PLVK POWER ENGINEERS & CONSULTANTS

Abhijeet Yadav THE TATA POWER COMPANY LIMITED

Akriti Yadav KNM & PARTNERS

Manoj Yadav NEERAJ BHAGAT & CO. Monika Yadav JAWARHARLAL NEHRU CUSTOMS HOUSE

Neha Yadav

Surbhi Zawar SKP BUSINESS CONSULTING LLP

INDONESIA

ABDIBANGUN BUANA

CKR LOGISTICS

INDONESIAN LOGISTICS AND FORWARDERS ASSOCIATION (ALFI)

PT GUNA SARANA TEKNIK

Robertus Adinugraha MELLI DARSA & CO.

Adhika Aditya OENTOENG SURIA & PARTNERS

Zulfikar Adiyodha
OENTOENG SURIA & PARTNERS

Nafis Adwani ALI BUDIARDJO, NUGROHO, REKSODIPUTRO, MEMBER

OF LEX MUNDÍ

Fatah Adzkia

WITARA CAKRA ADVOCATES
(IN ASSOCIATION WITH

WHITE & CASE LLP)

Asrul Ahmad NURJADIN SUMONO MULYADI & PARTNERS

Irina Anindita MAKARIM & TAIRA S.

Cindy Anjani ADNAN KELANA HARYANTO & HERMANTO

Charles Antoine Morgan Ludovic Guinot ONLINEPAJAK

Hizkia Ardianto

Muhammad Aries PT PLN (PERSERO), EAST JAVA DISTRIBUTION

Alifrian Fajri Aryuanda SIMBOLON & PARTNERS LAW FIRM

Cucu Asmawati SIMBOLON & PARTNERS LAW FIRM

Stefanus Brian Audyanto HERMAWAN JUNIARTO I AW FIRM

Fabian Buddy Pascoal
HANAFIAH PONGGAWA
& PARTNERS

Prianto Budi PT PRATAMA INDOMITRA KONSULTAN

Tony Budidjaja BUDIDJAJA INTERNATIONAL LAWYERS

Teresa Chiquita
MAKARIM & TAIRA S.

Juni Dani BUDIDIAIA INTERNATIONAI

LAWYERS

Melli Darsa

MELLI DARSA & CO.

Vincensius Desta Galang BUDIDJAJA INTERNATIONAL I AWYERS

Reginald A. Dharma ADNAN KELANA HARYANTO & HERMANTO Nasya Dinitri Priatno HERMAWAN JUNIARTO I AW FIRM

Natasha Djamin OENTOENG SURIA & PARTNERS

Bama Djokonugroho BUDIDJÁJA INTERNATIONAL I AWYERS

Fadjar Donny Tjahjadi MINISTRY OF FINANCE

Aris Eko Prasetyo SIDABUKKE CLÁN & ASSOCIATES

Goesven Frinda Resti LEKS&CO LAWYERS

Ahmad Fadli BRIGITTA I. RAHAYOE & PARTNERS

Edly Febrian Widjaja BUDIDJAJA INTERNATIONAL LAWYERS

Ahmad Fikri Assegaf ASSEGAF, HAMZAH & PARTNERS

Aprilda Fiona Butarbutar APRILDA FIONA & PARTNERS LAW FIRM

Sinuhadji Frans Yoshua **OENTOENG SURIA & PARTNERS**

Widigdya Gitaya WSG & COMPANY

Michael Hadi PT KREDIT BIRO INDONESIA JAYA (KBIJ)

Mohammad Iqbal Hadromi HADROMI & PARTNERS

Dedet Hardiansyah BUDIMAN AND PARTNERS

Tomy Harsono ROEDL & PARTNER

Stefanus Haryanto ADNAN KELANA HARYANTO & HERMANTO

Yansah Hasstriansyah BADAN PELAYANAN TERPADU SATU PINTU (BPTS)

Anang Hidavat

Nurman Hidayat INDONESIA INVESTMENT COORDINATING BOARD

Brigitta Imam Rahayoe BRIGITTA I. RAHAYÓE & PARTNERS

Deshaputra Intanperdana HADROMI & PARTNERS

Edy Junaedi BÁDAN PELAYANAN TERPADU SATU PINTU (BPTS)

Brinanda Lidwina Kaliska

MAKARIM & TAIRA S. Iswahjudi A. Karim

Mirza Karim KARIMSYAH LAW FIRM

Othman Karim KARIMSYAH LAW FIRM

KARIMSYAH LAW FIRM

Anita Lucia Kendarto NOTARIS & PEJABAT

PEMBUAT AKTA TANAH Henrietta Kristanto

PB TAXAND

Herry N. Kurniawan ALI BUDIARDJO, NUGROHO, RFKSODIPUTRO, MEMBER OF LEX MUNDI

Ayu Katarina Kusnadi OENTOENG SURIA & PARTNERS

Eddy M. Leks LEKS&CO LAWYERS

Indra Luhic HERMAWAN JUNIARTO LAW FIRM

Noorfina Luthfiany RANK INDONESIA

Syamsul Maarif MAHKAMAH AGUNG REPUBLIK INDONESIA

Bobby R. Manalu SIREGAR SETIAWAN MANALU

Yasser Mandela BUDIDJAJA INTERNATIONAL LAWYERS

Priscila Manurung ALI BUDIARDJO, NUGROHO, REKSODIPUTRO, MEMBER OF LEX MUNDI

Benny Marbun PT PLN (PERSERO) INDONESIA STATE ELECTRICITY CORPORATION

Hendro Martono HAMANROKO

Ahmad Maulana ASSEGAF, HAMZAH & PARTNERS

Amalia Mayasari
SIMBOLON & PARTNERS LAW FIRM

Flla Melany HANAFIAH PONGGAWA & PARTNERS

Any Miami PWC INDONESIA

Kristo Molina WITARA CAKRA ADVOCATES (IN ASSOCIATION WITH WHITE & CASE LLP)

Wida Murti **OENTOENG SURIA & PARTNERS**

Latifa Mutmainah RIVAI TRIPRASETIO & PARTNERS

Alexander Nainggolan HADROMI & PARTNERS

Fradella Nainggolan MELLI DARSA & CO.

Safita Ratna Narthfilda **OENTOENG SURIA & PARTNERS**

Chandra Nataadmadja SURIA NATAADMADJA & ASSOCIATES

Suria Nataadmadja SURIA NATAADMADJA & ASSOCIATES

Ratih Nawangsari **OENTOENG SURIA & PARTNERS**

Mia Noni Yuniar BRIGITTA I. RAHAYOE & PARTNERS

Rizana Noor PT KREDIT BIRO INDONESIA JAYA (KBIJ)

Monasisca Noviannei INDONESIA INVESTMENT COORDINATING BOARD

Putra Nugraha WITARA ČAKRA ADVOCATES (IN ASSOCIATION WITH WHITE & CASE LLP)

Heru Pamhudi MINISTRY OF FINANCE

Ay Tjhing Phan PWC INDONESIA

Abraham Pierre KPMG

Anthony Pratama Chandra HERMAWAN JUNIARTO I AW FIRM

Fredie Pratomo PT BINATAMA AKRINDO

Vanya Edria Rahmani HANAFIAH PONGGAWA & PARTNERS

Ilman Rakhmat RAKHMAT SUROSO **ADVOCATES**

Dhamma Ratna NOTARIS & PEJABAT PEMBUAT AKTA TANAH

Jean H. Reksodiputro PT PEFINDO BIRO KREDIT

Sophia Rengganis

Rengganis Rennganis HADROMI & PARTNERS

Ricardo Simaniuntak RICARDO SIMANJUNTAK & PARTNERS

Vincencia Rininta Emasari RANK INDONESIA

Tania Faramutia Rivanto ALI BUDIARDJO, NUGROHO, REKSODIPUTRO, MEMBER OF LEX MUNDI

Natalia Rizky LEKS&CO LÁWYERS

Reza Riztama PT PRATAMA INDOMITRA KONSULTAN

Valdano Ruru MAKARIM & TAIRA S.

Ayundha Sahar **OENTOENG SURIA & PARTNERS**

Rika Salim **OENTOENG SURIA & PARTNERS**

Nur Asyura Anggini Sari BANK INDONESIA

Jutha Sasmita KRISNA LAW FIRM

Haryo Sedewo INDONESIA INVESTMENT COORDINATING BOARD

Joana Maleriluah Sembiring SURIA NATAADMADJA & ASSOCIATES

Erwin Setiawan

Indra Setiawan ALI BUDIARDJO, NUGROHO, REKSODIPUTRO, MEMBER OF LEX MUNDI

Arief Setvadi PKF ACCOUNTANTS & **BUSINESS ADVISERS** Agatha Sherly

LEKS&CO LAWYERS Bonar Sidabukke SIDABUKKE CLAN

& ASSOCIATES

Sudiman Sidabukke SIDABUKKE CLAN & ASSOCIATES

Obed Simamora LAND OFFICE OF SURABAYA

Yudianta Medio N. Simbolon SIMBOLON & PARTNERS I AW FIRM

Stefanny Oktaria Simorangkir BUDIDJAJA INTERNATIONAL LAWYERS

Mario Sinjal NURJADIN SUMONO MULYADI & PARTNERS

LEKS&CO LAWYERS

Fransisca Sintia

Nien Rafles Siregar SIREGAR SETIAWAN MANALU

Indra Sudrajat **OENTOENG SURIA & PARTNERS**

Yogi Sudrajat Marsono ASSEGAF, HAMZAH & PARTNERS

Bambang Suprijanto

Lingga Surjanto
HERMAWAN JUNIARTO LAW FIRM

Lie Yessica Susanti HERMAWAN JUNIARTO

Atik Susanto OENTOENG SURIA & PARTNERS

Aria Suyudi INDONESIA JENTERA SCHOOL OF LAW

Kurniawan Tanzil MAKARIM & TAIRA S.

Daniel Djoko Tarliman DANIEL DJOKO TARLIMAN & PARTNER

Tabita Sifra Thakurdas SURIA NATAADMADJA & ASSOCIATES

Achmad Tri Cahyono OTORITAS JASA KEUANGAN— INDONESIA FINANCIAL SERVICES AUTHORITY

Gatot Triprasetio RIVAI TRIPRASETIO & PARTNERS

Runi Tusita PWC INDONESIA

Diaz Vatriando ADNAN KELANA HARYANTO & HERMANTO

Ilham Wahyu ALI BUDIARDJO, NUGROHO, REKSODIPUTRO, MEMBER OF LEX MUNDI

Sony Panji Wicaksono BANK INDONESIA

Yuddy Wicaksono PT PLN (PERSERO) INDONESIA STATE ELECTRICITY CORPORATION

Anthony Winza Probowo BUDIDJAJA INTERNATIONAL LAWYERS

Kiki Yunita DINAS PENANAMAN MODAL DAN PTSP

Akbar Zainuri KARIMSYAH LAW FIRM

Mohammad 7amroni ZAMRO & ASSOCIATES Andi Zulfikar MATARAM PARTNERS Jacob Zwaan

IRAN, ISLAMIC REP.

ADIB LAW FIRM

KPMG

T&S ASSOCIATES

Sareh Abadtalab ORGANIZATION OF DEEDS
AND PROPERTY REGISTRATION AND NOTARIES

Morteza Adab COMPANY REGISTRATION OFFICE

Ali Ahmadi TEHRAN CHAMBER OF COMMERCE, INDUSTRIES AND MINES

Mousa Ahmadi ISLAMIC AZAD UNIVERSITY

Behrooz Akhlaghi INTERNATIONAL LAW OFFICE OF DR. BEHROOZ AKHLAGHI & ASSOCIATES

Hamidreza Alipour Shirsavar ISLAMIC AZAD UNIVERSITY

Δli Δmani DAYA-RAHYAFT AUDITING & MANAGEMENT SERVICES

Mohammad Reza Anbiyaei INTERNATIONAL CENTRÉ OF HIGHER EDUCATION AND SCIENTIFIC STUDIES (ICHES)

Behshid Arfania KARIMI & ASSOCIATES I AW FIRM

Mehrnoosh Aryanpour GIDE LOYRETTÉ NOUEL, MEMBER OF LEX MUNDI

Anahita Asgari Fard ASGARI & ASSOCIATES INTERNATIONAL LAW FIRM

Gholam Ali Asghari GREAT TEHRAN ELECTRICITY DISTRIBUTION COMPANY (GTEDC)

Zayer Ayat IRÁNIAN NATIONAL TAX ADMINISTRATION (INTA)

Toktam Aynehkar PERSOL CORPORATION

Fatemeh Bagherzadeh FARJAM LAW OFFICE Rambod Barandoust

Gholam-Hossein Davani DAYA-RAHYAFT AUDITING &

MANAGEMENT SERVICES Farhad Derhami BAYAN EMROOZ

INTERNATIONAL LAW FIRM Morteza Dezfoulian

Sepideh Dowlatshahi BARTAR ASSOCIATES LAW FIRM

Marvam Ebrahimi APP LEGAL INSTITUTE IN ASSOCIATION WITH DENTONS EUROPE LLP

Maryam Ebrahimi Ghaleh Aziz ORGANIZATION OF DEEDS AND PROPERTY REGISTRATION AND NOTARIES

Roza Einifar INTERNATIONAL LAW OFFICE OF DR. BEHROOZ AKHLAGHI & ASSOCIATES

Shirin Ozra Entezari DR. SHIRIN O. ENTEZARI & ASSOCIATES

Marjan Esfahanian HOSSEINNEJAD & ESFAHANIAN LAW PARTNERS

Shirzad Eslami OWJ LAW OFFICE

Seyyed Amir Hossein Etesami SECURITIES AND EXCHANGE ORGANIZATION OF IRAN

Bahram Farivar Sadri SHARESTAN CONSULTANTS

Mostafa Farmahini Farahani

Shahriar Ghadimi SHARESTAN CONSULTANTS

Allahyar Ghajar TEHRAN MUNICIPALITY— FANAVARAN SHAHR CO.

Nasim Gheidi GHEIDI & ASSOCIATES LAW OFFICE

S. Arash H. Mirmalek
PERSOL CORPORATION

Behazin Hasibi

DAADBEH PARTNERS

Mojtaba Hoseini MOTAMEDI ATTORNEY-AT-LAW

Amir Hosseini PERSOL CORPORATION

Katayoun Hosseinnejad HOSSEINNEJAD & ESFAHANIAN LAW PARTNERS

Arash Izadi IZADI LAW FIRM Saleh Jaberi

ESK LAW FIRM

Nasim Jahanbani

GREAT TEHRAN

ELECTRICITY DISTRIBUTION

COMPANY (GTEDC)
Mohammad Jalili
IRAN CREDIT SCORING

Farid Kani ATIEH ASSOCIATES

Anooshiravan Karimi KARIMI & ASSOCIATES LAW FIRM

Esmaeil Karimian ESK LAW FIRM

Setareh Kermani KARIMI & ASSOCIATES LAW FIRM

Reza Khoshnoodi COURT OF CASSATION OF TEHRAN

Majid Mahallati A.M. MAHALLATI & CO.

Davoud Malekmohammadi SHARESTAN CONSULTANTS

Hamidreza Mansouri GREAT TEHRAN ELECTRICITY DISTRIBUTION COMPANY (GTEDC)

Mohammad Mahdi Mehri OFOGHE SABZ IDALAT

Mahnaz Mehrinfar INTERNATIONAL LAW OFFICE OF DR. BEHROOZ AKHLAGHI & ASSOCIATES Farid Meidani DAADBEH PARTNERS

Amir Karbasi Milani MILANI LAW FIRM

Fatemeh Sadat Mirsharifi MINISTRY OF COMMERCE

Golazin Mokhtari ATIEH ASSOCIATES

Hamidreza Mokhtarian MEHR INTERNATIONAL LAW FIRM

Isabelle Monfort GIDE LOYRETTE NOUEL, MEMBER OF LEX MUNDI

Maryam Monirifar PERSOL CORPORATION

Dorsa Mossayebzadeh INTERNATIONAL LAW OFFICE OF DR. BEHROOZ AKHLAGHI & ASSOCIATES

Mehdi Mousavi PERSOL CORPORATION

Yalda Mozaffarian DAADBEH PARTNERS

Sedigheh Naeimian KESAVARZ & CO.

Hossein Najafi ORGANIZATION OF DEEDS AND PROPERTY REGISTRATION AND NOTARIES

Mohammadreza Narimani APP LEGAL INSTITUTE IN ASSOCIATION WITH DENTONS EUROPE LLP

Vahid Nasiri BAYAN EMROOZ INTERNATIONAL LAW FIRM

Amir Tahami Nejad PERSIAN CARGO CO. LTD.

Fariba Norouzi PARSIAN INSURANCE CO.

Rasoul Nowrouzi

Hasan Omidvar ASGARI & ASSOCIATES INTERNATIONAL LAW FIRM

Zohreh Pap

Farmand Pourkarim
TEHRAN MUNICIPALITY—
FANAVARAN SHAHR CO.

Shahla Pournazeri LAW OFFICES OF SHAHLA POURNAZERI & ASSOCIATES

Mohammad Rahmani BAYAN EMROOZ INTERNATIONAL LAW FIRM

Yahya Rayegani PRAELEGAL IRAN

Atiyeh Rezaei
DR. SHIRIN O. ENTEZARI
& ASSOCIATES

Encyeh Sadr BAYAN EMROOZ INTERNATIONAL LAW FIRM

Alireza Sadri INTERNATIONAL LAW OFFICE OF DR. BEHROOZ AKHLAGHI & ASSOCIATES

Amirhossein Saki HOSSEINNEJAD & ESFAHANIAN LAW PARTNERS

Reyhaneh Sedighi KARIMI & ASSOCIATES LAW FIRM

Pouya Sepehr SHARESTAN CONSULTANTS Ahmad Shabanifard INTERNATIONAL CENTRE OF HIGHER EDUCATION AND SCIENTIFIC STUDIES (ICHES)

Sara Shabanifard RS COMPONENT

Khatereh Shahbazi INTERNATIONAL LAW OFFICE OF DR. BEHROOZ AKHLAGHI & ASSOCIATES

Ali Sharifi NIK TAK CO. LTD.

Pegah Sharifzadeh INTERNATIONAL LAW OFFICE OF DR. BEHROOZ AKHLAGHI & ASSOCIATES

Nader Sheybani SHEYBANI & ASSOCIATES

Farzan Shirvanbeigi TEHRAN MUNICIPALITY— FANAVARAN SHAHR CO.

Rajat Ratan Sinha RCS PVT. LTD. BUSINESS ADVISORS GROUP

Parva Soltani PERSOL CORPORATION

Pedram Soltani
PERSOL CORPORATION

Sara Tajdini GHEIDI & ASSOCIATES LAW OFFICE

Mohammad Reza Talischi PERSOL CORPORATION

Ebrahim Tavakoli ATIEH ASSOCIATES

Gholam Hossein Vahidi DR. VAHIDI & ASSOCIATES

Hamid Vakili OFOGHE SABZ IDALAT

Mojdeh Yaghmaie GIDE LOYRETTE NOUEL, MEMBER OF LEX MUNDI

Ahmad Yousefi Dr. YOUSEFI LAW OFFICE

AmirHossein Zamani ESFAHAN CHAMBER OF COMMERCE

Esmaeil Zarifiazad MINISTRY OF COOPERATIVES, LABOUR AND SOCIAL WELFARE

IRAQ

ΕY

IRAQI ASSOCIATION OF SECURITIES DEALERS

MINISTRY OF ELECTRICITY

PWC JORDAN

Ahmed Abboud Al Janabi MENA ASSOCIATES IN ASSOCIATION WITH AMERELLER

Marie Antoinette Airut AIRUT LAW OFFICES

Hussein Al-Fadhili *ATTORNEY-AT-LAW*

Qismah Ali CENTRAL BANK OF IRAQ

Ihsan Jasim Al-Khalidi MINISTRY OF PLANNING

Rashid Al-Khouri ENGINEER

Adil Al-Lami MANAGEMENT SYSTEMS INTERNATIONAL

Daowd Al-Mula BHC LAW FIRM LLC Ghath Raad Al-Nidawi MINISTRY OF PLANNING

Rukaya Sabaah Al-Oqabee MINISTRY OF PLANNING

Azhar Al-Rubaie MINISTRY OF PLANNING

Florian Amereller MENA ASSOCIATES IN ASSOCIATION WITH AMERELLER

MENA ASSOCIATES IN ASSOCIATION WITH AMERELLER

Akram El Khazen
AIRUT LAW OFFICES

Daniel Heintel
MENA ASSOCIATES IN
ASSOCIATION WITH AMERELLER

Abdulaziz Jabbar Abdulaziz COMPANY REGISTRAR DIRECTOR GENERAL

Deepak John BRIDGEWAY SHIPPING & CLEARING SERVICES

Aayat Khalid BHC LAW FIRM LLC

Zaid Mahdi ADIB COMPANY

Khalid Mozan
AL MOZAN COMPANIES GROUP

Ahmed Naguib BCC LOGISTICS

Adnan K. Nahidh SIYAH GROUP

Amany Naif BHC LAW FIRM LLC

Ammar Naji CONFLUENT LAW GROUP

Mohammed Ali Qanbar

Dhirar Salim
KASB GENERAL CONTRACTING

Kareem Salim Kamash GENERAL COMMISSION FOR TAXES

Abdelrahman Sherif
DLA MATOUK BASSIOUNY
(PART OF DLA PIPER GROUP)

Mohammed Yahya Khaled Yaseen

Khaled Yaseen AL-SAQER ADVISERS & LEGAL SERVICES

Dahlia Zamel
MENA ASSOCIATES IN
ASSOCIATION WITH AMEREI I FR

IRELAND

CENTRAL BANK OF IRELAND— CENTRAL CREDIT REGISTER

ESB INTERNATIONAL
Eithne Barry
MASON HAYES & CURRAN

MCCANN FITZGERALD Sarah Berkery DILLON EUSTACE

Seán Barton

John Comerford COONEY CAREY CONSULTING LTD.—MEMBER OF RUSSELL BEDFORD INTERNATIONAL

Miranda Cox PWC IRELAND Emma Doherty MATHESON

Gavin Doherty EUGENE F. COLLINS SOLICITORS John Doyle DILLON EUSTACE

Kenneth Egan ARTHUR COX, MEMBER OF LEX MUNDI

Garret Farrelly MATHESON

Laura Feely EUGENE F. COLLINS SOLICITORS

Frank Flanagan MASON HAYES & CURRAN

Orla Hegarty UNIVERSITY COLLEGE DUBLIN

Anna Hickey
PHILIP LEE SOLICITORS

Áine Hughes A&L GOODBODY

William Johnston ARTHUR COX, MEMBER OF LEX MUNDI

Jonathan Kelly PHILIP LEE SOLICITORS

Liam Kennedy
A&L GOODBODY

Eamonn Madden COONEY CAREY CONSULTING LTD.—MEMBER OF RUSSELL BEDFORD INTERNATIONAL

Mary Liz Mahony ARTHUR COX, MEMBER OF LEX MUNDI

Aoibhinn Maloney MASON HAYES & CURRAN

Gerry McCartney
IRISH CREDIT BUREAU

Brid McCoy

AMOSS SOLICITORS

Kevin Meehan
COMPASS MARITIME LTD.

Heather Murphy MATHESON

Laura O'Connor MASON HAYES & CURRAN

Seóna O'Donnellan MATHESON

Declan O'Hora OFFICE OF THE REVENUE COMMISIONERS

Brian O'Malley

A&L GOODBODY

Kevin Quinn

PWC IRELAND

Laura Rafferty

ARTHUR COX, MEMBER

OF LEX MUNDI

Thomas Ryan
A&L GOODBODY

Brendan Sharkey

Peppe Santoro VENTURE LEGAL SERVICES

REDDY CHARLTON
Aidan Timmins
THE PROPERTY REGISTRATION

AUTHORITY

Mark Traynor

A&L GOODBODY

Joe Tynan
PWC IRELAND

Marcus Walsh
A&L GOODBODY
Patrick Walshe

PHILIP LEE SOLICITORS
Emma Weld-Moore
DANIEL MURPHY SOLICITORS

Maura Young IRISH CREDIT BUREAU

ISRAEL

FOLMAN-MEGIORA, ADV

Eyal Bar-Eliezer BALTER, GUTH, ALONI LLP

Erez Ben-Ari PWC ISRAFI

Jacob Ben-Chitrit
YIGAL ARNON & CO.

Jeremy Benjamin GOLDFARB SELIGMAN & CO.

Moshe Ben-Yair PUBLIC UTILITY AUTHORITY-ELECTRICITY

Rona Bergman Naveh GROSS, KLEINHENDLER, HODAK, HALEVY, GREENBERG & CO.

Sara Bitton
ISRAEL CUSTOMS DIRECTORATE

Roy Caner ERDINAST, BEN NATHAN, TOLEDANO & CO. ADVOCATES

Eitan Carmeli ECA-ETHAN CARMEL ARCHITECTS

Doron Cohen RAVEH, RAVID & CO. CPAS—MEMBER OF RUSSELL BEDFORD INTERNATIONAL

Yael Crema MINISTRY OF FINANCE OF ISRAEL

Itay Deutsch NASCHITZ, BRANDES, AMIR & CO.

Guy Dvory S. HOROWITZ & CO. MEMBER OF LEX MUNDI

Asaf Joseph Eylon YIGAL ARNON & CO.

Yigal Faberman ISRAEL DEFENSE FORCES

Amichay Finkelstein AMIT, POLLAK, MATALON & CO.

Jonathan Finklestone MEITAR LIQUORNIK GEVA LESHEM TAI

Nitzan Fisher Conforti

Viva Gayer ERDINAST, BEN NATHAN,

TOLEDANO & CO. ADVÓCATES
Tuvia Geffen

NASCHITZ, BRANDES, AMIR & CO.

Ido Gonen GOLDFARB SELIGMAN & CO.

Amos Hacmun HESKIA-HACMUN LAW FIRM

Liron HaCohen YIGAL ARNON & CO.

Shlomi Hayzler MINISTRY OF JUSTICE

MINISTRY OF JUSTICE
Yael Hershkovitz
GROSS, KLEINHENDLER,

HODAK, HALEVY, GREENBERG & CO. Tali Hirsch Sherman MINISTRY OF CONSTRUCTION

MINISTRY OF CONSTRUCTIC AND HOUSING 7eev Katz

Zeev Katz PWC ISRAEL Vered Kirshner PWC ISRAEL

GOLDFARB SELIGMAN & CO.

Gideon Koren GIDEON KOREN & CO. LAW OFFICES

Hadas Lavi-Benderman S. HOROWITZ & CO. MEMBER OF LEX MUNDI

Gil Lazar STRAUSS LAZER & CO. CPAS

Matan Lazar LAZAR & CO.

Dana Leshem ERDINAST, BEN NATHAN, TOLEDANO & CO. ADVOCATES

Michelle Liberman S. HOROWITZ & CO. MEMBER OF LEX MUNDI

Nofar Maimon RAVEH, RAVID & CO. CPAS—MEMBER OF RUSSELL BEDFORD INTERNATIONAL

Liron Mendelevitz

KRIEF ALBATROS LTD.

Michael Mograbi PELTRANSPORT Assaf Neeman

RINAT & ASSAF NEEMAN—ARCHITECTS Yonathan Nissenhaus

GOLDFARB SELIGMAN & CO.
Tzippi Rozenbera

TZIPPI ROZENBERG LAW FIRM

Doron Sadan PWC ISRAEL

Dan Sharon

DAN SHARON—CONSULTING

ENGINEERS 2002 LTD.

Daniel Singerman COFACEBDI

Hugo Spangenthal MISHAB

Eran B. Taussig
BALTER, GUTH, ALONI LLP

Eylam Weiss WEISS, PORAT & CO.

Zeev Weiss WEISS, PORAT & CO.

Michal Zohar-Neistein NASCHITZ, BRANDES, AMIR & CO.

ITALY

ASSOMELA

Paolo Acciari MINISTERO DELL'ECONOMIA E FINANZE

Marco Sebastiano Accorrà

Fabrizio Acerbis PWC ITALY

Silvia Adani SHEARMAN & STERLING LLP

Giuseppe Alemani ALEMANI E ASSOCIATI

lacopo Aliverti Piuri

Federico Antich STUDIO DELL'AVVOCATO ANTICH

Umberto Antonelli STUDIO LEGALE ASSOCIATO AD ASHURST LLP Gaetano Arnò PWC—TAX AND LEGAL SERVICES

Ivan Arrotta PWC—TAX AND LEGAL SERVICES

Gianluigi Baroni PWC—TAX AND LEGAL SERVICES

Alvise Becker PWC—TAX AND LEGAL SERVICES

Susanna Beltramo STUDIO LEGALE BELTRAMO

Domenico Benincasa STUDIO LEGALE BENINCASA NERVI & PARTNERS

Claudia Beranzoli COURT OF APPEAL OF ROME

Carlo Berarducci CARLO BERARDUCCI ARCHITECTURE

Emma Berdini SHEARMAN & STERLING LLP

Gianluca Borraccia PWC—TAX AND LEGAL SERVICES

Giampaolo Botta SPEDIPORTO—ASSOCIAZIONE SPEDIZIONIERI CORRIERI E TRASPORTATORI DI GENOVA

Giuseppe Broccoli BDALAW

Marco Buffarini MINISTERO DELL'ECONOMIA E FINANZE

Sergio Calderara CLEGAL

Federico Calloni STUDIO CORNO—MEMBER OF RUSSELL BEDFORD INTERNATIONAL

Gianluca Cambareri TONUCCI & PARTNERS

Antonio Campagnoli IL PUNTO REAL ESTATE ADVISOR

Stefano Cancarini PWC—TAX AND LEGAL SERVICES

Ludovica Cantoresi COURT OF APPEAL OF ROME

Fabiola Capparelli PWC—TAX AND LEGAL SERVICES

Antonio Cappiello CONSIGLIO NAZIONALE DEL NOTARIATO

Cecilia Carrara LEGANCE AVVOCATI ASSOCIATI

Alberto Castelli STUDIO LEGALE ASSOCIATO AD ASHURST LLP

Sandro Cecili ARIETI S.P.A. ACEA GROUP

Da Sol Choi STUDIO LEGALE ASSOCIATO AD ASHURST I I P

Flavio Ciotti CLEARY GOTTLIEB STEEN & HAMILTON LLP

Domenico Colella ORSINGHER ORTU— AVVOCATI ASSOCIATI

Lorenzo Colombi Manzi WHITE & CASE LLP Fabrizio Colonna STELÉ PERELLI

Mattia Colonnelli de Gasperis COLONNELLI DE GASPERIS STUDIO LEGALE

Carlo Alberto Mario Corazzini RISTUCCIA TUFARELLI E ASSOCIATI

Barbara Corsetti
PORTOLANO CAVALLO
STUDIO LEGALE

Filippo Corsini CHIOMENTI STUDIO LEGALE

Barbara Cortesi
STUDIO LEGALE GUASTI

Yvette Costa WHITE & CASE LLP

Andrea Covolan

MACCHI DI CELLERE GANGEMI

Salvatore Cuzzocrea PWC—TAX AND LEGAL SERVICES

Mariano Davoli PIROLA PENNUTO ZEI & ASSOCIATI

Daniele De Benedetti STUDIO AVV. DANIELE DE BENEDETTI

Francesca De Paolis STUDIO LEGALE SALVATORE DE PAOLIS

Andrea De Pieri SHEARMAN & STERLING LLP

Rosa Del Sindaco ABBATESCIANNI STUDIO LEGALE E TRIBUTARIO

Claudio Di Falco CLEARY GOTTLIEB STEEN & HAMILTON LLP

Fabrizio Di Geronimo PWC—TAX AND LEGAL SERVICES Francesco Dialti CRA STUDIO I EGALE

E TRIBUTARIO
Silvia Digregorio
COURT OF APPEAL OF ROME

Davide Diverio
WHITE & CASE LLP
Lorenzo Fabbri

COCUZZA E ASSOCIATI
Francesco Falsetti
SALINI IMPREGILO

Maddalena Ferrari STUDIO NOTARILE FERRARI Barbara Mirta Ferri

PWC—TAX AND LEGAL SERVICES Tommaso Foco PORTOLANO CAVALLO

STUDIO LEGALE

Valerio Fontanesi

SHEARMAN & STERLING LLP Emanuele Franchi

PWC ITALY Pier Andrea Fré Torelli Massini

CARABBA & PARTNERS Filippo Frigerio PORTOLANO CAVALLO STUDIO LEGALE

Linda Nicoletta Frigo GRUPPO PAM S.P.A.

Marialaura Frittella

Carlo Fumagalli STUDIO FUMAGALLI

Paolo Gallarati NCTM STUDIO LEGALE

Andrea Gangemi PORTOLANO CAVALLO STUDIO LEGALE Alessandro Generali

STUDIO LEGALE ASSOCIATO AD ASHURST LLP

Daniele Geronzi LEGANCE AVVOCATI ASSOCIATI

Enrica Maria Ghia STUDIO LEGALE GHIA

Lucio Ghia STUDIO LEGALE GHIA

Alessandra Ghisio PWC—TAX AND LEGAL SERVICES

Andrea Giaretta SHEARMAN & STERLING LLP

Vincenzo Fabrizio Giglio GIGLIO & SCOFFERI STUDIO LEGALE DEL LAVORO

Elena Giuffrè STUDIO LEGALE ASSOCIATO AD ASHURST LLP

Antonio Grieco GRIECO E ASSOCIATI

Federico Guasti STUDIO LEGALE GUASTI Margot Houli

PWC-TAX AND

LEGAL SERVICES
Francesca Inchingolo
COURT OF APPEAL OF ROME

Pamela Infantino STUDIO LEGALE ASSOCIATO AD ASHURST LLP

Francesco Iodice CLEARY GOTTLIEB STEEN & HAMILTON LLP

Alberto Irace
ARIETI S.P.A. ACEA GROUP

Giovanni Izzo ABBATESCIANNI STUDIO LEGALE E TRIBUTARIO

Ignazio La Candia PIROLA PENNUTO ZEI & ASSOCIATI

Francesco Laureti NCTM STUDIO LEGALE

Luca Lavazza
PWC ITALY

Francesco Liberatori CLEARY GOTTLIEB STEEN & HAMILTON LLP

Giovanni Liotta CONSIGLIO NAZIONALE DEL NOTARIATO

Stefano Liotta ARIETI S.P.A. ACEA GROUP

Claudia Lo Cicero AGENZIA DELLE DOGANE E DEI MONOPOLI

Enrico Lodi CRIF S.P.A.

Giulia Loi

ORSINGHER ORTU—

AVVOCATI ASSOCIATI

Salvatore Lombardo

CONSIGLIO NAZIONALE

DEL NOTARIATO
Stefano Macchi di Cellere
MACCHI DI CELLERE GANGEMI

Federico Magi PWC—TAX AND LEGAL SERVICES

Carlo Majer

Simone Marcon
CLEARY GOTTLIEB STEEN
& HAMILTON IIP

Laura Marretta

Donatella Martinelli STUDIO LEGALE ASSOCIATO TOMMASINI E MARTINELLI

Federico Mattei PWC—TAX AND LEGAL SERVICES

Carloandrea Meacci STUDIO LEGALE ASSOCIATO AD ASHURST LLP

Gianluca Medina STUDIO LEGALE ASSOCIATO AD ASHURST LLP

Laura Mellone

Priscilla Merlino NUNZIANTE MAGRONE

Marina Mirabella LEGÁLIA

Marco Monaco Sorge TONUCCI & PARTNERS

Alberto Moneta PWC—TAX AND LEGAL SERVICES

Maria Teresa Monteduro MINISTERO DELL'ECONOMIA E FINANZE

Micael Montinari
PORTOLANO CAVALLO
STUDIO LEGALE

Davide Moretti BANK OF ITALY

Valeria Morosini TOFFOLETTO E SOCI LAW FIRM, MEMBER OF IUS LABORIS

Davide Neirotti PWC—TAX AND LEGAL SERVICES

Gianmatteo Nunziante NUNZIANTE MAGRONE

Luca Occhetta
PIROLA PENNUTO ZEI
& ASSOCIATI

Nicole Paccara WHITE & CASE LLP

Fabiana Padroni RISTUCCIA TUFARELLI E ASSOCIATI

Olga Palma PIROLA PENNUTO ZEI & ASSOCIATI

Luciano Panzani COURT OF APPEAL OF ROME

Giovanni Patti ABBATESCIANNI STUDIO LEGALE E TRIBUTARIO

Gino Pazienza ENER-PRICE

Federica Periale STUDIO LEGALE ASSOCIATO AD ASHURST LLP

Alessandro Piga WHITE & CASE LLP

Annamaria Pinzuti STUDIO LEGALE ASSOCIATO AD ASHURST LLP Margherita Piromalli WHITE & CASE LLP

Maria Progida
PWC—TAX AND
LEGAL SERVICES

Daniele Raynaud RAYNAUD STUDIO LEGALE

Valentina Ricci STELÉ PERELLI

Marianna Ristuccia RISTUCCIA TUFARELLI E ASSOCIATI

Cinzia Romano STUDIO LEGALE SALVATORE DE PAOLIS

Tommaso Edoardo Romolotti ROMOLOTTI MARRETTA

Davide Rossini APL SRL

Michele Salemo LEXOPERA

Francesca Salerno LEGANCE AVVOCATI ASSOCIATI

Michele Salerno KRCOM

Alessandro Salvador SHEARMAN & STERLING LLP

Giuseppe Santarelli TONUCCI & PARTNERS

Arturo Santoro PIROLA PENNUTO ZEI & ASSOCIATI

Alice Scotti STUDIO LEGALE GUASTI

Lidia Maria Sella STUDIO CORNO—MEMBER OF RUSSELL BEDFORD INTERNATIONAL

Dario Sencar PWC ITALY

Susanna Servi CARABBA & PARTNERS

Ginevra Sforza PORTOLANO CAVALLO STUDIO LEGALE

Massimiliano Silvetti LEGÁLIA

Luca Sportelli CLEARY GOTTLIEB STEEN & HAMILTON LLP

Maria Antonietta Tanico STUDIO LEGALE TANICO

Andrea Tedioli STUDIO LEGALE TEDIOLI

Giuseppe Telesca AGENZIA DELLE ENTRATE

Roberto Tirone COCUZZA E ASSOCIATI

Francesca Tironi
PWC—TAX AND
LEGAL SERVICES

Giacinto Tommasini STUDIO LEGALE ASSOCIATO TOMMASINI E MARTINELLI

Luca Tormen PORTOLANO CAVALLO STUDIO LEGALE

Nicola Toscano STUDIO LEGALE ASSOCIATO AD ASHURST LLP

Silvia Totti
WHITE & CASE LLP
Stefano Tresca

ISEED

Luca Tufarelli RISTUCCIA TUFARELLI E ASSOCIATI

Valentina Turco PORTOLANO CAVALLO

Rachele Vacca de Dominicis GRIECO E ASSOCIATI

Mario Valentini PIROLA PENNUTO ZEI & ASSOCIATI

Elisabetta Ventrella BDALAW

Gloria Vigilante STUDIO LEGALE ASSOCIATO AD ASHURST LLP

Fabio Zanchi BDALAW

Nicola Zanotelli Emilio Zendri ARIETI S.P.A. ACEA GROUP

Filippo Zucchinelli PWC—TAX AND LEGAL SERVICES

JAMAICA

CARL CHEN & ASSOCIATES

INTERPLAN PWC JAMAICA

RIVI GARDENER &

Althea Anderson

Comnore Bennett

Gregory Bennett NATIONAL ENVIRONMENT & PLANNING AGENCY

Christopher Bovell DUNNCOX

Garfield Bryan OFFICE OF UTILITIES REGULATION

Errington Case

JAMAICA PUBLIC SERVICE

COMPANY LIMITED

Alexander Corrie LIVINGSTON, ALEXANDER & LEVY

Kevin Cunningham

ABTAX LIMITED

Joan Ferreira-Dallas ABTAX LIMITED

Nicole Foga FOGA DALEY

Patricia Francis TRADE FACILITATION SECRETARIAT

David Geddes OFFICE OF UTILITIES REGULATION

Kay-Ann Graham NUNES, SCHOLEFIELD DELEON & CO.

Narda Graham DUNNCOX

Gabrielle Grant
MYERS, FLETCHER & GORDON,
MEMBER OF LEX MUNDI

Matthieu H. J. Beckford
RATTRAY PATTERSON RATTRAY

Howard Harris FOGA DALEY

Hopeton Heron OFFICE OF UTILITIES REGULATION Michael Hylton HYLTON POWELL

Donovan Jackson NUNES, SCHOLEFIELD DELEON & CO.

Mikhail Jackson LIVINGSTON, ALEXANDER & LEVY

Topaz Johnson DUNNCOX

Joan Lawla UNIVERSITY OF TECHNOLOGY

Melinda Lloyd JAMAICA PUBLIC SERVICE COMPANY LIMITED

Rachael Lodge FOGA DALEY

Marlon Lowe JAMAICA CUSTOMS DEPARTMENT

Kerri-Anne Mayne MYERS, FLETCHER & GORDON, MEMBER OF LEX MUNDI

Horace Messado JAMAICA PUBLIC SERVICE COMPANY LIMITED

Alton Morgan LEGIS-ALTON E. MORGAN & CO. ATTORNEYS-AT-LAW

Sandralyn Nembhard *ABTAX LIMITED*

Shyvonne Osborne-Perry FOGA DALEY

Gina Phillipps Black MYERS, FLETCHER & GORDON, MEMBER OF LEX MUNDI

Shalise Porteous NATIONAL LAND AGENCY

Kevin Powell
HYLTON POWELL
Judith Ramlogan
COMPANIES OFFICE

Paul Randall
CREDITINFO JAMAICA LIMITED

Hilary Reid MYERS, FLETCHER & GORDON, MEMBER OF LEX MUNDI

Velma Ricketts Walker JAMAICA CUSTOMS DEPARTMENT

Trevor Riley
THE SHIPPING ASSOCIATION
OF IAMAICA

Camile Rose JAMAICA PUBLIC SERVICE COMPANY LIMITED

Bernard Shepherd LEX CARIBBEAN

Jacqueline Simmonds

JAMAICA PUBLIC SERVICE

COMPANY LIMITED

Chantal Simpson
MYERS, FLETCHER & GORDON,
MEMBER OF LEX MUNDI

Hakon Stefansson CREDITINFO JAMAICA LIMITED

Craig Stephen CREDITINFO JAMAICA LIMITED

Danielle Stiebel MYERS, FLETCHER & GORDON, MEMBER OF LEX MUNDI

Stuart Stimpson HART MUIRHEAD FATTA ATTORNEYS AT LAW Marlene Street Forrest

JAMAICA STOCK EXCHANGE

Humprey Taylor
TAYLOR CONSTRUCTION LTD.

Sherica Taylor LEX CARIBBEAN

Kanika Tomlinson THE TRADE BOARD

Kris-Anthony Turner DUNNCOX

Cheriese Walcott NATIONAL LAND AGENCY

Andre Williams JAMAICA CUSTOMS DEPARTMENT

Dominic Williams JAMAICA PUBLIC SERVICE COMPANY LIMITED

Kelley Wong LIVINGSTON, ALEXANDER & LEVY

Angelean Young-Daley

JAMAICA PUBLIC SERVICE

COMPANY LIMITED

JAPAN

NIPPON EXPRESS CO. LTD.

T. Adachi SANKYU INC OSAKA BR.

Daiki Akahane LAW OFFICES OF AKAHANE, ISEKI & HONDA (AIH LAW)

Masaaki Aono MINISTRY OF JUSTICE

Junji Arai KINDEN CO.

Nakamura Atushi TOKYO ELECTRIC POWER COMPANY INC.

Fumika Cho WHITE & CASE

Takuya Eguchi MORI HAMADA & MATSUMOTO—OSAKA

Toyoki Emoto ATSUMI & SAKAI

Kayoko Fujii JAPAN CREDIT INFORMATION REFERENCE CENTER CORP.

Kiyoshi Fujita ADACHI, HENDERSON, MIYATAKE & FUJITA

Miho Fujita ADACHI, HENDERSON, MIYATAKE & FUJITA

Rika Fukazawa FUKAZAWA SHAROUSHI OFFICE

Tatsuya Fukui

ATSUMI & SAKAI

Shinnosuke Fukuoka

NISHIMURA & ASAHI Taichi Haraguchi

Norio Harasawa ISHIKAWA-GUMI LTD.

Yuichi Hasegawa ADACHI, HENDERSON, MIYATAKE & FUJITA

Shunsuke Honda ANDERSON MORI & TOMOTSUNE

Akiko Hori SHIHOSHOSHI LAWYER OFFICE AKIKO HORI Kei Horiguchi

Harufumi Hoshino KANSAI ELECTRIC POWER

Masaak lino BE AMBITIOUS SOCIAL INSURANCE LABOR CONSULTANT CORPORATION

Shouichi Imanishi

Hiroshi Inagaki HANKYU HANSHIN EXPRESS CO. LTD.

Ryuji Ino

Koichi Ishikawa ANDERSON MORI & TOMOTSUNE

Yukitaka Ishizaka TOKYO ELECTRIC POWER COMPANY INC.

Akiko Isoyama PWC TAX JAPAN

Takeshi Kakeya TOKYO ELECTRIC POWER COMPANY INC.

Hiroaki Kakihira CHUO SOGO LAW OFFICE

Saki Kamiya ANDERSON MORI & TOMOTSUNE

Kazuo Kasai WHITE & CASE Hiroshi Kasuya

BAKER MCKENZIE Takumi Kiriyama

NISHIMURA & ASAHI
Akemi Kito

PWC TAX JAPAN Akiko Kobayashi

CREDIT INFORMATION CENTER CORP.

Masayoshi Kobayashi BAKER MCKENZIE

Daizo Kodama TOKYO ELECTRIC POWER COMPANY INC.

Hiroyuki Konishi KONISHI TAX AND ACCOUNTING

Yasuyuki Kuribayashi CITY-YUWA PARTNERS

Daisuke Matsui SHEARMAN & STERLING LLP

Hiroaki Matsui NISHIMURA & ASAHI Naoki Matsuo CITY-YUWA PARTNERS

Nobuaki Matsuoka

OSAKA INTERNATIONAL

Kazuya Miyakawa PWC TAX JAPAN Reimi Miyamoto

LAW OFFICES

Toshio Miyatake ADACHI, HENDERSON, MIYATAKE & FUJITA

Teppei Mogi OH-EBASHI LPC & PARTNERS

Kenjiro Mori OSAKA INTERNATIONAL BUSINESS PROMOTION CENTER

Michihiro Mori NISHIMURA & ASAHI Yuka Morita MINISTRY OF LAND, INFRASTRUCTURE, TRANSPORT AND TOURISM

Tatsuaki Murakami NISHIMURA & ASAHI Hirosato Nabika CITY-YUWA PARTNERS

Satoshi Nagaura NAGAURA PERSONNEL MANAGEMENT OFFICE

Hideto Nakai KINDEN CO.

Kohei Nakajima *EY*

Jumpei Nakata

Ken Nakatsuka NAKATSUKA KEN TAX ACCOUNTING OFFICE

Masahiro Nakatsukasa CHUO SOGO LAW OFFICE

Noriyuki Nishi N&A LEGAL OFFICE

Hiromasa Nishibayashi NISHIBAYASHI LABOR AND SOCIAL SECURITY ATTORNEY'S OFFICE

Keisuke Nishimura WHITE & CASE Miho Niunova

ATSUMI & SAKAI

Hiroko Numata LABOR AND SOCIAL SECURITY ATTORNEY HARNESS, INC.

Fumiya Obinata NISHIMURA & ASAHI

Takashi Oguchi CHUO SOGO LAW OFFICE

Takeshi Ogura
OGURA ACCOUNTING OFFICE

Takashi Ohira NIPPON TELEGRAPH AND TELEPHONE CORPORATION

Hajime Ohkubo JAPAN CREDIT INFORMATION REFERENCE CENTER CORP.

Kotaro Okamoto

Isamu Onishi MINISTRY OF JUSTICE

Yoshihiko Ono LABOR AND SOCIAL SECURITY ATTORNEY YOSHIHIKO ONO OFFICE

Anna Redmond TORAY INDUSTRIES, INC.

Yoko Sagawa SAGAWA LABOR AND SOCIAL SECURITY ATTORNEY

Takashi Saito CITY-YUWA PARTNERS

Yoko Saito WHITE & CASE LLP JAPAN

Hitomi Sakai KOJIMA LAW OFFICES

Yuka Sakai CITY-YUWA PARTNERS

Keiko Sakurai SAKURA INTERNATIONAL LEGAL PARTNER

Sara Sandford GARVEY SCHUBERT BARER LAW FIRM Hitoshi Saruwatari KINKI TSUKAN CO. LTD.

Kei Sasaki ANDERSON MORI & TOMOTSUNF

Ichiro Sato
Tetsuro Sato
BAKER MCKENZIE

Yuri Sugano *NISHIMURA & ASAHI*

Junya Suzuki BAKER MCKENZIE

Nobuhiko Suzuki SHEARMAN & STERLING LLP

Yasuyuki Suzuki HAYABUSA ASUKA LAW OFFICES

Hiroaki Takahashi ANDERSON MORI & TOMOTSUNE

Hiroto Takahashi ATSUMI & SAKAI

Yohei Takayanagi KANSAI ELECTRIC POWER

Junichi Tobimatsu TOBIMATSU LAW Kazuki Toriuchi ALPS LOGISTICS CO. LTD.

Takaharu Totsuka ANDERSON MORI & TOMOTSUNE

Naohiro Toyoda AEON FINANCIAL SERVICE CO. LTD.

Hiroe Toyoshima NAKAMOTO & PARTNERS

Yoshito Tsuji OBAYASHI CORPORATION Takeo Tsukamoto

NISHIMURA & ASAHI

Ichiro Tsumiomri EY

Shougo Tsuruta PWC TAX JAPAN Yusuke Tuii

MINISTRY OF JUSTICE
Toru Ueno

TOKYO ELECTRIC POWER COMPANY INC. Tomoko Unaki

JAPAN INTERNATIONAL COOPERATION AGENCY (JICA) Yuichi Urata

OH-EBASHI LPC & PARTNERS

Jun Usami *WHITE & CASE*

Kenji Utsumi NAGASHIMA OHNO & TSUNEMATSU

Kosei Watanabe Michi Yamagami ANDERSON MORI & TOMOTSUNE

Akihiro Yamamoto TOBIMATSU LAW

Shunichi Yamamoto YAMAMOTO TAX ACCOUNTING OFFICE

Takayuki Yamashita GARVEY SCHUBERT BARER LAW FIRM

Hiroaki Yotabun TOKYO HIGH COURT

JORDAN

BARGHOUTI KIRFAN HATTAR ADVOCATES

ΕY

JORDAN SECURITIES COMMISSION

PWC JORDAN

Hisham Ababneh SAFWAN MOUBAYDEEN LAW FIRM IN ASSOCIATION WITH DENTONS

Yafa Abourah AL TAMIMI & COMPANY ADVOCATES & LEGAL CONSULTANTS

Hayja'a Abu Al Hayja'a TALAL ABU GHAZALEH LEGAL SERVICES CO.

Nayef Abu Alim PREMIER LAW FIRM LLP

Hanin Abughazaleh AL TAMIMI & COMPANY ADVOCATES & LEGAL CONSUITANTS

Waleed Adi EMRC ENERGY AND MINERALS REGULATORY COMMISSION

Ahmad Alalem JORDAN CUSTOMS

Fadi Al-Tawabini CRIF JORDAN

Bassam Gh Al Abdallat QUDAH LAW FIRM

Zeina Al Nabih AL TAMIMI & COMPANY ADVOCATES & LEGAL CONSULTANTS

Wijdan Al Rabadi EMRC ENERGY AND MINERALS REGULATORY COMMISSION

Ziad Al Shufiyyen EMRC ENERGY AND MINERALS REGULATORY COMMISSION

Suliman Al Talib

Eman M. Al-Dabbas INTERNATIONAL BUSINESS LEGAL ASSOCIATES

Islam Alharhashi IHOAO

Omar Aljazy ALJAZY & CO. ADVOCATES & LEGAL CONSULTANTS

Mohanna Al-Kattan GREATER AMMAN MUNICIPALITY

Sabri S. Al-Khassib AMMAN CHAMBER OF COMMERCE

Faris Al-Louzi SANAD LAW GROUP, IN ASSOCIATION WITH EVERSHEDS SUTHERLAND

Liana Al-Mufleh HAMMOURI & PARTNERS LAW FIRM

Asma'a Al-Reqeb CENTRAL BANK OF JORDAN

Moath Alsbin
EMRC ENERGY AND MINERALS
REGULATORY COMMISSION

Hussien Alsorakhi

1310

Essa Amawi AMAWI & CO. ADVOCATES & LEGAL CONSULTANTS Mohammed Amawi AMAWI & CO. ADVOCATES & LEGAL CONSULTANTS

Ahmad Amoudi CRIF JORDAN

Faisal Asfour KHALIFEH & PARTNERS LAWYERS

Raaed Asfour

Mazen M. Badwan DEPARTMENT OF LANDS & SURVEY

Arianna Barilaro EREIFEJ & PARTNERS INTERNATIONAL LAW FIRM

Aya Bassoumi HAMMOURI & PARTNERS I AW FIRM

Ayham Batarseh ZALLOUM & LASWI LAW FIRM

Yotta Bulmer HAMMOURI & PARTNERS LAW FIRM

Fares Dabbas SANAD LAW GROUP, IN ASSOCIATION WITH EVERSHEDS SUTHERLAND

Waddah El Chaer EL CHAER LAW FIRM

Mohammad Mufleh El-Qudah QUDAH LAW FIRM

Haytham Ereifej EREIFEJ & PARTNERS INTERNATIONAL LAW FIRM

Bashar Gammaz HAMMOURI & PARTNERS I AW FIRM

Aya Garbieh

CENTRAL BANK OF JORDAN

Ziad Ghanma CENTRAL BANK OF JORDAN

Nabeel Ghazaleh
TALAL ABU GHAZALEH
LEGAL SERVICES CO.

Lana Habash SANAD LAW GROUP, IN ASSOCIATION WITH EVERSHEDS SUTHERLAND

Tariq Hammouri HAMMOURI & PARTNERS LAW FIRM

George Hazboun INTERNATIONAL CONSOLIDATED FOR LEGAL CONSULTATIONS

Reem Hazboun
INTERNATIONAL CONSOLIDATED
FOR LEGAL CONSULTATIONS

Tayseer Ismail Ibrahim NOUR ALSHARQ TRADE COMPANY ENGINEERING & COMPANY SERVICES

Farah Jaradat
HAMMOURI & PARTNERS

Basel Kawar KAWAR TRANSPORT & TRANSIT KARGO

Ahmed Khalifeh
HAMMOURI & PARTNERS
LAW FIRM

Ammar Krayim KRAYIM CONSTRUCTION

Lama Krayim KRAYIM CONSTRUCTION Mahmoud Kreishan SANAD LAW GROUP, IN ASSOCIATION WITH EVERSHEDS SUTHERLAND

Rasha Laswi ZALLOUM & LASWI LAW FIRM

AbdelRahman Malhas ALI SHARIF ZU'BI, ADVOCATES & LEGAL CONSULTANTS, MEMBER OF LEX MUNDI

Ali Mnawer AMMAN MAGISTRATE'S COURT

Dana Mubaidien KHALIFEH & PARTNERS LAWYERS

Tareef Nabeel NABEEL LAW OFFICES

Naith Nabulsi ZALLOUM & LASWI LAW FIRM

Thaer Najdawi A & T NAJDAWI LAW FIRM

Adnan Naji CENTRAL BANK OF JORDAN

Khaldoun Nazer
KHALIFEH & PARTNERS

Majd Nemeh
INTERNATIONAL CONSOLIDATED
FOR LEGAL CONSULTATIONS

Hazem Nimri MAISAM ARCHITECTS

Ramzi Nuzha COMPANIES GENERAL CONTROLLER

Rami Obeid CENTRAL BANK OF JORDAN

Hamza Obidat
INTERNATIONAL CONSOLIDATED
FOR LEGAL CONSULTATIONS

Mahmoud Ibrahim Odeh ARCH GLOBAL LOGISTICS

Ala'a Qattan QATTAN LAW FIRM

Osama Y. Sabbagh THE JORDANIAN ELECTRIC POWER CO. LTD. (JEPCO)

Tareq Sahouri SAHOURI & PARTNERS LLC

Wesam Said
JORDAN CUSTOMS

Siwar Saket KHALIFEH & PARTNERS LAWYERS

Majdi Salaita ALI SHARIF ZU'BI, ADVOCATES & LEGAL CONSULTANTS, MEMBER OF LEX MUNDI

Khaled Saqqaf AL TAMIMI & COMPANY ADVOCATES & LEGAL CONSULTANTS

Omar Sawadha HAMMOURI & PARTNERS LAW FIRM

Mohammad Sawafeen LAND AND SURVEY DIRECTORATE

Manhal Sayegh THE JORDANIAN ELECTRIC POWER CO. LTD. (JEPCO)

Mouen M. Sayegh DEPARTMENT OF LANDS & SURVEY

Firas Sharaiha RABAH AND SHARAIHA LEGAL CONSULTANTS Rahaf Shneikat
HAMMOURI & PARTNERS
I AW FIRM

Batool Ghassan Tanash QUDAH LAW FIRM

Moawyah Tarawneh KHALIFEH & PARTNERS LAWYERS

Khaled Tuffaha KPMG KAWASMY & PARTNERS CO.

Basel Uraiqat
URAIQAT ARCHITECTS

Basma Abdallah Uraiqat URAIQAT ARCHITECTS

Ala' Z. Jardaneh JARDANEH LAW FIRM

Azzam Zalloum ZALLOUM & LASWI LAW FIRM

Deema Abu Zulaikha TALAL ABU GHAZALEH LEGAL SERVICES CO.

KAZAKHSTAN

ALMATY BAR ASSOCIATION

Emil Halilyevich Abdrashitov NOTARY ASSOCIATION OF THE ALMATY CITY

Sardar Inarovich Abdysadykov NOTARY ASSOCIATION OF THE ALMATY CITY

Kuben Abzhanov BAKER MCKENZIE Dariga Adanbekova

CENTIL LAW FIRM Kirill Afanasyev SCHNEIDER GROUP

llgar Agalar MUGAN

Bulat Ahmetov ARHICO ARHSTUDIO

Zulfiya Akchurina GRATA INTERNATIONAL

Saparbek Akzhambaev
MINISTRY OF JUSTICE

Gaukhar Alibekova NATIONAL BANK OF

Assel Aralbayeva SUPREME COURT

Yermek Aubakirov MICHAEL WILSON & PARTNERS LTD.

Aigul Baizhanova MINISTRY OF JUSTICE

Kulbarshyn Bazarbekova PKF SAPA-AUDIT

Aidos Bekov JSC STATE CREDIT BUREAU

Dina Bektemirova SYNERGY PARTNERS LAW FIRM

Maja Bektemurova ALMATY ENERGO ZBYT

Timur Bizhanov MINISTRY OF REGIONAL DEVELOPMENT

Aizhan Bozaeva MINISTRY OF FINANCE

Aziza Bozhakanova MINISTRY OF JUSTICE Shynggys Chotuyev

CENTIL LAW FIRM

Alexander Chumachenko AEQUITAS LAW FIRM LLP Yuliya Chumachenko AEQUITAS LAW FIRM LLP

Dmitriy Chumakov SAYAT ZHOLSHY & PARTNERS

Ali Dautalinov SYNERGY PARTNERS LAW FIRM

Ruslan Degtyarenko DENTONS KAZAKHSTAN LLP

Yerzhan Dossymbekov GRANT THORNTON LLP

Aidana Duisen

Ilyas Dusenov NUCLEAR AND ENERGY SUPERVISION AND CONTROL COMMITTEE OF THE MINISTRY OF ENERGY

Sofia Dushkina NATIONAL BANK OF KAZAKHSTAN

Inara Elemanova CENTIL LAW FIRM

Sungat Essimkhanov NUCLEAR AND ENERGY SUPERVISION AND CONTROL COMMITTEE OF THE MINISTRY OF ENERGY

Asror Fayzov CENTIL LAW FIRM

Alexander Giros PARADIGM PROJECTS KAZAKHSTAN

Daniyar Isabekov NUCLEAR AND ENERGY SUPERVISION AND CONTROL COMMITTEE OF THE MINISTRY OF ENERGY

Gulnar Batzhanovna Isabekova ALATAU ZHARYK

Majra Iskakova *ALMATY ENERGO ZBYT*

Yerlan Ismailov NATIONAL BANK OF KAZAKHSTAN

Dinara Jarmukhanova CENTIL LAW FIRM

Galiya Joldybayeva MINISTRY OF INVESTMENTS AND DEVELOPMENT

Mariyash Kabikenova REHABILITATION MANAGER

Assel Kabiyeva GRATA INTERNATIONAL

Elena Kaeva PWC KAZAKHSTAN

Marina Kahiani GRATA INTERNATIONAL

Aktoty Kajyrgalieva NUCLEAR AND ENERGY SUPERVISION AND CONTROL COMMITTEE OF THE MINISTRY OF ENERGY

Zhansaya Kalybekova

Mira Kamzina NATIONAL BANK OF KAZAKHSTAN

Maksud Karaketov CENTIL LAW FIRM

Yerbol Karimov OLYMPEX ADVISERS

Alimzhan Karkinbaev MINISTRY OF REGIONAL DEVELOPMENT

Anel Kassabulatova SIGNUM LAW FIRM Madina Kazhimova MINISTRY OF NATIONAL ECONOMY

Saltanat Kemalova SIGNUM LAW FIRM

Aigoul Kenjebayeva DENTONS KAZAKHSTAN LLP Yekaterina Khamidullina

AEQUITAS LAW FIRM LLP Zhansaja Konirbayeva

MINISTRY OF JUSTICE
Askar Konysbayev
GRATA INTERNATIONAL

Nikita Korolkov DELOITTE

Ibragim Kouky GRATA INTERNATIONAL

Gaukhar Kudaibergenova SIGNUM LAW FIRM

Tair Kulteleev
AEQUITAS LAW FIRM LLP

Sabyr Kulyshov KAZLOGISTICS (UNION OF TRANSPORT AND LOGISTICS COMPANIES AND ASSOCIATIONS)

Oleg Kunayev AGRO STAR GRAIN LLC

Dinara S. Kunenova BMF PARTNERS LAW FIRM LLP

Gulfiya Kurmanova

Romina Kushkenova GRATA INTERNATIONAL

Gulmira Lamacharipova MINISTRY OF JUSTICE

Elena Lee MICHAEL WILSON & PARTNERS LTD.

Akbota Maksatova SYNERGY PARTNERS LAW FIRM

Zhanar Mamagulova NATIONAL BANK OF KAZAKHSTAN

Marzhan Mardenova PWC KAZAKHSTAN

Yessen Massalin OLYMPEX ADVISERS

Nurkhan Mermankulov SUPREME COURT

Bolat Miyatov GRATA INTERNATIONAL

Victor Mokrousov
DECHERT KAZAKHSTAN LLP

Murat Moldashev DHL INTERNATIONAL KAZAKHSTAN

Elena Motovilova MINISTRY OF FINANCE

Andrei Mukazhanov

Assel Mukhambekova GRATA INTERNATIONAL

Abylkhair Nakipov SIGNUM LAW FIRM Aisulu Narbayeva

BAKER TILLY KAZAKHSTAN Yevgeniya Nossova

DECHERT KAZAKHSTAN LLP Islambek Nurzhanov SYNERGY PARTNERS LAW FIRM

Ruslan Omarov FIRST CREDIT BUREAU Sergazy Omash SUPREME COURT

Kazieva Orynkul STATE REVENUE COMMITTEE

Abubakirsydyk Perdebaev NUCLEAR AND ENERGY SUPERVISION AND CONTROL COMMITTEE OF THE MINISTRY OF ENERGY

Andrey Yuriyevich Ponomarenko ALMATY BRANCH OF THE RSE RESEARCH AND PRODUCTION CENTER OF LAND CADASTRE

Darya Ryapissova GRATA INTERNATIONAL

Malika Sadykova GRATA INTERNATIONAL

Muhambet Sambetov ASSOCIATION OF KAZAKHSTAN NATIONAL FREIGHT FORWARDERS

Talgat Sariev

Yerlan Serikbayev MICHAEL WILSON & PARTNERS I TO

Aida Shadirova

DECHERT KAZAKHSTAN I I P

Yerzhan Shermakhanbetov NATIONAL BANK OF KAZAKHSTAN

Gennady Shestakov KAZAKHSTAN LOGISTICS SERVICE

Meruert Sisembaeva MINISTRY OF FINANCE

Alzhan Stamkulov SYNERGY PARTNERS LAW FIRM

Nurzhan Stamkulov SYNERGY PARTNERS LAW FIRM

Ulan Stybayev
SIGNUM LAW FIRM

Roza Taizhanova OLYMPEX ADVISERS

Yerbol Temirov NUCLEAR AND ENERGY SUPERVISION AND CONTROL COMMITTEE OF THE MINISTRY OF ENERGY

Dana Tokmurzina PWC KAZAKHSTAN

Yerzhan Toktarov SAYAT ZHOLSHY & PARTNERS

Botanova Totynur
STATE REVENUE COMMITTEE
Aigul Turetaveva

GRATA INTERNATIONAL
Maria Turganbaeva

MINISTRY OF JUSTICE

Nurken Turmakhambetov

MINISTRY OF REGIONAL

DEVELOPMENT Alexandr Tyo CENTIL LAW FIRM

Azim Usmanov CENTIL LAW FIRM

Aliya Utegaliyeva PWC KAZAKHSTAN

Nikita Sergeevich Vasilchuk ENERGOPROMSTROIPROEKT

Sergei Vataev DECHERT KAZAKHSTAN LLP Michael Wilson
MICHAEL WILSON &
PARTNERS I TO

Kaisar Yegizbayev GRATA INTERNATIONAL

Olga Olegovna Yershova NOTARY ASSOCIATION OF THE ALMATY CITY

Yerzhan Yessimkhanov GRATA INTERNATIONAL

Marina Yudina PANALPINA WORLD TRANSPORT LLP

Zhanar Zh. Zhandossova BMF PARTNERS LAW FIRM LLP

Alim Zhabelov PANALPINA WORLD TRANSPORT LLP

Saken Zhailauov CONSTRUCTION COMPANY GRAND STROY

Darya Zhanysbayeva GRATA INTERNATIONAL

Zarina Zhazykbayeva ZM GESHEFT

Bulat Zhulamanov SUPREME COURT

Liza Zhumakhmetova SIGNUM LAW FIRM

Sofiya Zhylkaidarova SIGNUM LAW FIRM

Anton Zinoviev

KENYA

Job Achoki DALY & INAMDAR ADVOCATES

Chrysostom Akhaabi ISEME, KAMAU & MAEMA ADVOCATES

Philip Aluku SDV TRANSAMI

Simon B. Luseno KENYA REVENUE AUTHORITY

John Bett KENYA TEA DEVELOPMENT AGENCY

Hillary Biwott CAPITAL MARKETS AUTHORITY

Philip Coulson BOWMANS, COULSON HARNEY LLP

Rainbow Field BOWMANS, COULSON HARNEY LLP

Oliver Fowler KAPLAN & STRATTON

Peter Gachuhi KAPLAN & STRATTON

Harveen Gadhoke

DELOITTE KENYA

Stephen Gatama ARIYA LEASING LIMITED

Francis Gichuhi Kamau A4 ARCHITECT

William Ikutha Maema ISEME, KAMAU & MAEMA ADVOCATES

Mungai James Njenga ANJARWALLA & KHANNA ADVOCATES

Gatuyu Justice WARUHIU K'OWADE & NG'ANG'A ADVOCATES

Mary Kahura MMC AFRICA LAW Isaac Kalua HONDA MOTORCYCLE KENYA I TD

Kenneth Kamaitha KAPLAN & STRATTON

Martha Kamanu-Mutugi KENYA POWER

Cathrine Kamau DELUXE INKS LIMITED

Samuel Kamunyu
CAPITAL MARKETS AUTHORITY

Margaret Kanini THE KENYA POWER AND LIGHTING COMPANY LTD.

Beth Karanja CAPITAL MARKETS AUTHORITY

Apollo Karumba PWC KENYA

John Keriako PWC KENYA

Hassan Kibet ISEME, KAMAU & MAEMA ADVOCATES

Alan Kigen KAMOTHO MAIYO & MBATIA ADVOCATES

Timothy Kiman SIGINON GROUP

Boniface Kioko AFRICAN BANKING CORPORATION

Meshack T. Kipturgo SIGINON GROUP

Anita Kiriga BOWMANS, COULSON HARNEY LLP

Calistus Kizito O. Onyuka HIGH COURT OF KENYA AT MILIMANI COMMERCIAI DIVISION

Owen Koimburi MAZARS KENYA

John Kungʻu WARUHIU KʻOWADE & NGʻANGʻA ADVOCATES

Esther Manthi
CAPITAL MARKETS AUTHORITY

Joyce Mbui BOWMANS, COULSON HARNEY LLP

James Mburu Kamau ISEME, KAMAU & MAEMA ADVOCATES

Ken Melly
ISEME KAMAU & MAEMA
ADVOCATES (DLA PIPER)

Emma Miloyo DESIGN SOURCE

Mansoor A. Mohamed
RUMAN SHIPCONTRACTORS
LIMITED

Peter Momanyi MAZARS KENYA

George Muchiri
DALY & INAMDAR ADVOCATES

Maureen Mujera O & M LAW LLP

Titus Mukora PWC KENYA

Sylvia Mukuna BOWMANS, COULSON HARNEY I I P

Julie Mulindi

DALY & INAMDAR ADVOCATES

Diana Mumo OFFICE OF THE ATTORNEY GENERAL

Benjamin Musau
B.M. MUSAU & CO.
ADVOCATES

Gilbert Musau HORWATH ERASTUS & CO. MEMBER, CROWE HORWARTH INTERNATIONAL

Peter Musyimi KENYA LAW REFORM COMMISSION

Bernard Musyoka MMC AFRICA LAW

Arnold Mutisya BOWMANS, COULSON HARNEY LLP

Joshua Mutua KENYA POWER

Caroline Mutuku BUSINESS COURT USERS COMMITTEE

Jane Mutulili LA FEMME ENGINEERING SERVICES LTD.

James Ndegwa KENYA POWER

Christina Nduba-Banja BOWMANS, COULSON HARNEY LLP

Mbage Ngʻangʻa WARUHIU KʻOWADE & NGʻANGʻA ADVOCATES

Jassan Njani NAIROBI CITY COUNTY GOVERNMENT

Victor Njenga KAPLAN & STRATTON

Jacqueline Njoroge
B.M. MUSAU & CO.
ADVOCATES

Kamunyu Njoroge CAPITAL MARKETS AUTHORITY

Rose Nyongesa ISEME, KAMAU & MAEMA ADVOCATES

Conrad Nyukuri *AXIS KENYA*

Fred Ochieng
HIGH COURT OF
KENYA AT MILIMANI
COMMERCIAL DIVISION

Mary Ochola KENYA POWER

Milly Odari ISEME, KAMAU & MAEMA ADVOCATES

Robert Oimeke ENERGY REGULATORY COMMISSION (ERC)

Boaz Okeyo PWC KENYA

Kennedy Okoyo *PWC KENYA*

Sam Omukoko
METROPOL CORPORATION LTD.

Esther Omulele MMC AFRICA LAW

Andrew Ondieki PWC KENYA

Belinda Ongonga BOWMANS, COULSON HARNEY LLP

Phillip Onyango O & M LAW LLP Tom Odhiambo Onyango TRIPLEOKLAW ADVOCATES

Tony Osambo UNIVERISTY OF NAIROBI

Beatrice Osicho
OFFICE OF ATTORNEY
GENERAL & DEPARTMENT
OF JUSTICE, BUSINESS
REGISTRATION SERVICE

Cephas Osoro HORWATH ERASTUS & CO. MEMBER, CROWE HORWARTH INTERNATIONAL

Charles Osundwa KAPLAN & STRATTON

Ambrose Rachier RACHIER & AMOLLO ADVOCATES

Sonal Sejpal ANJARWALLA & KHANNA ADVOCATES

Alex Semutwa KENYA TEA DEVELOPMENT AGENCY

Smita Sharma BOWMANS, COULSON HARNEY I I P

Elizabeth Tanui MILIMANI LAW COURTS IN NAIROBI

Joseph Taracha CENTRAL BANK OF KENYA

Maureen W. Makutano AXIS KENYA

Angela Waki BOWMANS, COULSON HARNEY LLP

Evelyn Wamae KENYA TRADE NETWORK AGENCY (KENTRADE)

Eunice Wanja Kariuki HIGH COURT OF KENYA AT MILIMANI COMMERCIAI DIVISION

Serah Wanjiru Nduati KAMOTHO MAIYO & MBATIA ADVOCATES

Angela Waweru
KAPLAN & STRATTON
John Wekesa

KENYA POWER

MINISTRY OF COMMERCE, INDUSTRY AND COOPERATIVES

MINISTRY OF FINANCE AND ECONOMIC DEVELOPMENT

Mary Amanu MOEL TRADING CO. LTD.

Kenneth Barden ATTORNEY-AT-LAW

Anthony Frazier Kiata Tebau Kabure KK & SONS LAW FIRM

Willie Karakaua Maen MOEL TRADING CO. LTD.

Motiti Moriati Koae DEVELOPMENT BANK OF KIRIBATI

Mary Kum Kee MOEL TRADING CO. LTD.

Terengauea Maio KIRIBATI TRADES UNION CONGRESS

Tion Neemia SHIPPING AGENCY OF KIRIBATI Retire Reboro
KIRIBATI TRADES
LINION CONGRESS

Tiiroa Roneti MINISTRY OF COMMERCE, INDUSTRY AND TOURISM

Batetaake Taatoa MINISTRY OF LABOUR AND HUMAN RESOURCE DEVELOPMENT

Peter Taboia MINISTRY OF PUBLIC WORKS AND UTILITIES

Mautaake Tannang KIRIBATI ELECTRICAL CONSULTING & CONTRACTING SERVICES

Naare Taukoriri SWIRE SHIPPING SERVICE

Kanata Tebebeku KIRIBATI TRADES UNION CONGRESS

Teewe Tekaata MINISTRY OF INFRASTRUCTURE AND SUSTAINABLE ENERGY

Naata Tekeaa DEVELOPMENT BANK OF KIRIBATI

KOREA, REP.

DAECHEONG SHIPPING CO. LTD.

NATIONAL COURT ADMINISTRATION

Arnold Yoohum Baek

Jennifer Min-Sook Chae

Paavan Chhabra HEALY CONSULTANTS GROUP PLC

Min Kyong Cho WHITE & CASE LLP FOREIGN LEGAL CONSULTANT OFFICE

Young-Dae Cho KIM & CHANG

Jin Seok Choi YULCHON LLC Jinhyuk Choi

BARUN LAW LLC

Kyung-Joon Choi

KIM. CHANGE & LEE

Paul Jihoon Choi BARUN LAW LLC

Jin Yeong Chung KIM & CHANG

Neelesh Datir

Robert Flemer

Mark Goodrich
WHITE & CASE LLP FOREIGN
LEGAL CONSULTANT OFFICE

Sang-Goo Han YOON & YANG LIC

Young Huh HAN KYUNG ACCOUNTING CORP.

Ji-Sang Hur KOREA CUSTOMS SERVICE

C.W. Hyun KIM & CHANG

Won Joon Jang

James I.S. Jeon SOJONG PARTNERS

Changho Jo SAMIL PRICEWATERHOUSECOOPERS

Bo Moon Jung KIM & CHANG Haeng Chang Jung

HANARO TNŠ Kyung-Won Kang

SAMIL PRICEWATERHOUSECOOPERS

Seoyeon Kang
LEE & KO
Chul Man Kim
YULCHON LLC

Hyo-Sang Kim

Jennifer Min Sun Kim SOJONG PARTNERS

Jisan Kim WHITE & CASE Ki Young Kim YULCHON LLC

Kwang Soo Kim WOOSUN ELECTRIC COMPANY LTD.

Sang-jin Kim KEPCO

Seong Won (David) Kim HANARO TNS

Sun Kyoung Kim YULCHON LLC

Wonhyung Kim YOON & YANG LLC

Yoon Young Kim HMP LAW (PREVIOUSLY KNOWN AS HWANG MOK PARK PC)

Seong-Cheon Ko

PRICEWATERHOUSECOOPERS

Denai Koh KIM & CHANG

Alex Joong-Hyun Lee SAMIL PRICEWATERHOUSECOOPERS

Jae-Hahn Lee KIM, CHANGE & LEE

Kyu Wha Lee LEE & KO

Kyung Yoon Lee KIM & CHANG Moonsub Lee

SOJONG PARTNERS
Sangmin Lee
KIM & CHANG

Seung Yoon Lee KIM & CHANG Su Yeon Lee

YULCHON LLC
Yong-Hee Lim

PRICEWATERHOUSECOOPERS

Young Min Kim YOON & YANG LLC

Rashi Mittal HEALY CONSULTANTS GROUP PLC

Hyun Kyung Noh LEE & KO

Jae Wook Oh BARUN LAW LLC Yon Kyun Oh KIM & CHANG Grace Park

KIM & CHANG

Hyemin Park

KIM & CHANG

Sang Il Park HMP LAW (PREVIOUSLY KNOWN AS HWANG MOK PARK PC)

Yong Seok Park SHIN & KIM

Jeong Seo HANNURI LAW

Minah Seo HMP LAW (PREVIOUSLY KNOWN AS HWANG MOK PARK PC)

Sungjean Seo KIM & CHANG

Ji Seon Kim HMP LAW (PREVIOUSLY KNOWN AS HWANG MOK PARK PC)

Changho Seong SEOUL CENTRAL DISTRICT COURT

Moon-Bae Sohn KOREA CREDIT BUREAU

Ahn Sooyoung
HMP LAW (PREVIOUSLY
KNOWN AS HWANG
MOK PARK PC)

Kiwon Suh CHEONJI ACCOUNTING CORPORATION

Seung Yong KEPCO

Jae-Yoon Yoon KOREA CUSTOMS SERVICE

Huiwon Yun

κοςονο

KOSOVO BUSINESS REGISTRATION AGENCY

KPMG ALBANIA SHPK

MINISTRY OF ECONOMIC DEVELOPMENT (MED)

MINISTRY OF TRADE

USAID PARTNERSHIPS FOR DEVELOPMENT PROJECT

Bahri Berisha KOSOVO CUSTOMS

Alexander Borg Olivier INTERLEX ASSOCIATES LLC

Gani Bucaj ENERGY REGULATORY OFFICE

Destan Bujupaj DESTAN BUJUPAJ ENFORCEMENT AGENT

Ardiana Bunjaku SOCIETY OF CERTIFIED ACCOUNTANTS AND AUDITORS OF KOSOVO (SCAAK)

Shyqiri Bytyqi VALA CONSULTING

Arber Canhasi ARHING

Ali Curri KESCO

Faton Demaj PRO TRANSPORT

Naim Devetaku

VALA CONSULTING

Palush Doda BAKER TILLY KOSOVO

Sokol Elmazaj BOGA & ASSOCIATES

Mirjeta Emini BOGA & ASSOCIATES

Yllka Emini TAX ADMINISTRATION OF KOSOVO

Lorena Gega PRICEWATERHOUSECOOPERS AUDIT SH.P.K.

Jashar Goga KOSOVO CUSTOMS

Valon Hasani *LAWYER*

Rudina Heroi-Puka KESCO

Rifat Hyseni TAX ADMINISTRATION OF KOSOVO

Ardiana Ibrahimi BOGA & ASSOCIATES

Bejtush Isufi INTERLEX ASSOCIATES LLC

Liresa Kadriu VALA CONSULTING

Arben Kelmendi KELMENDI & PARTNERS LLC

Burim Kida TED AF SH.P.K Abedin Matoshi INTERLEX ASSOCIATES LLC

Leonik Mehmeti DELOITTE

Fitore Mekaj BOGA & ASSOCIATES

Delvina Nallbani BOGA & ASSOCIATES

Driton Nikaj RAIFFEISEN LEASING KOSOVA SH.P.K.

Besim Osmani AB OLIVIER & ASSOCIATES LLC

Valdet Osmani ARCHITECT ASSOCIATION OF KOSOVO

Loreta Peci PRICEWATERHOUSECOOPERS AUDIT SH.P.K.

Naser Prapashtica DAI GLOBAL LLC Blerim Prestreshi

SCLR PARTNERS Jerina Qarri

KALO & ASSOCIATES
Vigan Rogova

ROGOVA & ASSOCIATES Ariana Rozhaja VALA CONSULTING

Shendrit Sadiku

PRICEWATERHOUSECOOPERS

KOSOVO

Sami Salihu TAX ADMINISTRATION OF KOSOVO

Jeton Shala NNSH CAD PARTNERS

Arbena Shehu NOTARY CHAMBER OF THE REPUBLIC OF KOSOVO

Ardi Shita SHITA & ASSOCIATES LLC Servet Spahiu
MINISTRY OF ENVIRONMENT
AND SPATIAL PLANNING
OF KOSOVO

Arbresha Tuhina BAKER TILLY KOSOVO

Valon Uka

Gëzim Xharavina ARCHITECTURAL, DESIGN AND ENGINEERING

Arta Xhema

BAKER TILLY KOSOVO

Lulzim Zeka BAKER TILLY KOSOVO

Petrit Zeka BAKER TILLY KOSOVO

Shpend Zeka
PRICEWATERHOUSECOOPERS
KOSOVO

Ruzhdi Zenelaj *DELOITTE*

Ruzhdi Zeqiri DAI GLOBAL LLC

Leke Zogaj 2M CONSULTING

Shaha Zylfiu CENTRAL BANK OF THE REPUBLIC OF KOSOVO

KUWAIT

KUWAIT INSURANCE COMPANY

TALAL ABU-GHAZALEH LEGAL (TAG-LEGAL)

Maha Abbas MACC

Maged Abd Al Hady HORWATH AL-MUHANNA & CO.

Nader Abdelaziz

ASAR—AL RUWAYEH

& PARTNERS

Maged Abdella
ASAR—AL RUWAYEH
& PARTNERS

Ahmed Abdou ASAR—AL RUWAYEH & PARTNERS

Abdulrazzaq Abdullah ABDULRAZZAQ ABDULLAH & PARTNERS LAW FIRM

Hossam Abdullah AL-HOSSAM LEGAL

Shadi Abdullah AGILITY KUWAIT

Sarry Abou Daya ICB KUWAIT

Mohammad Abulwafa ASAR—AL RUWAYEH & PARTNERS

Lina Adlouni ADLOUNI & PARTNER LAW FIRM, LEGAL CONSULTANTS AND ATTORNEYS

Hossam Afify
PRICEWATERHOUSECOOPERS
A1-SHATTI & CO

Adel Al Asousi INTERNATIONAL COUNSEL BUREAU

Khaled Al Fahad CAPITAL MARKET AUTHORITY OF KUWAIT

Ali Al Faqan INTERNATIONAL COUNSEL BUREAU Zeyad Al Fleej CAPITAL MARKET AUTHORITY OF KUWAIT

Faisal Al Ghannam CAPITAL MARKET AUTHORITY OF KUWAIT Hanan Al Gharabally

AUTHORITY OF KUWAIT Sarah F. Al Kandari CAPITAL MARKET AUTHORITY OF KUWAIT

CAPITAL MARKET

Shahad Al Khubaizi CAPITAL MARKET AUTHORITY OF KUWAIT

Osman Al Neghimesh CAPITAL MARKET AUTHORITY OF KUWAIT

Ibthal Al Shamali CAPITAL MARKET AUTHORITY OF KUWAIT

Nayef Al Yaseen RSM ALBAZIE & CO.

Fahad Al Zumai KUWAIT UNIVERSITY

Waleed Al-Awadhi CENTRAL BANK OF KUWAIT

Abdullah Al-Ayoub

ABDULLAH KH. AL-AYOUB

& ASSOCIATES, MEMBER
OF LEX MUNDI

Abrar Alazemi MINISTRY OF FINANCE

Anwar Al-Bisher ALBISHER LEGAL GROUP

Ahmed Aldhoayan *ALRAAI LAW FIRM* Areej Aldulaimi

MINISTRY OF JUSTICE

Omar Hamad Yousuf Al-Essa
THE LAW OFFICE OF

AL-ESSA & PARTNERS
Mashari Aleyada
ALEYADA GROUP

Lulwha Alfahad MINISTRY OF FINANCE

Nada F.A. Al-Fahad GEC DAR GULF ENGINEERS CONSULTANTS

Adaweyah Alfailakawi MINISTRY OF COMMERCE AND INDUSTRY

Hussein Al-Ghareeb MESHARI AI OSAIMI LAW FIRM

Nizar Al-Hamwi AGILITY KUWAIT Abdullah Alharoun INTERNATIONAL

COUNSEL BUREAU

Nora Al-Haroun

CAPITAL MARKET

AUTHORITY OF KUWAIT

Abdulrahman Alhumaidan MASHORA ADVOCATES & LEGAL CONSULTANTS

Abdullah AlKharafi INTERNATIONAL COUNSEL BUREAU

Abdullah Al-Mehri CREDIT INFORMATION NETWORK

Fahad Al-Menayes CREDIT INFORMATION NETWORK

Hanan Almudhahkah MINISTRY OF FINANCE Rabea Saad Al-Muhanna HORWATH AL-MUHANNA & CO

Jasem Al-Oun

AREF INVESTMENT GROUP

Waleed Alowaiyesh CAPITAL MARKET AUTHORITY OF KUWAIT

Hashem Al-Qallaf KUWAIT CITY COURT OF FIRST INSTANCE, COMMERCIAL CIRCUIT

Laila Al-Rashid LAILA AL-RASHID LEGAL FIRM

Yousef Alroumi CAPITAL MARKET AUTHORITY OF KUWAIT

Jasem Alsharekh *ALRAAI LAW FIRM*

Adnan Alsharrah CREDIT INFORMATION NETWORK

Tariq Hamad Alshatti AL-DOSTOUR LAW FIRM

Yousef Alshereedah INTERNATIONAL COUNSEL BUREAU

Ahmad Almoatassem Alshorbagy *AL HAMAD LEGAL GROUP*

Fahed Al-Subaih CAPITAL MARKET AUTHORITY OF KUWAIT

Dalal AlSulaiti MESHARI AL OSAIMI LAW FIRM

Haya Alzayed MINISTRY OF JUSTICE

Akusa Batwala ASAR—AL RUWAYEH & PARTNERS

Lamiya Baz PRICEWATERHOUSECOOPERS AL-SHATTI & CO.

Piyush Bhandari INTUIT MANAGEMENT CONSULTANCY

Priyanka Bhandari INTUIT MANAGEMENT CONSULTANCY

Twinkle Anie Chacko ABDULRAZZAQ ABDULLAH & PARTNERS LAW FIRM

Mohandas Chowrira CAESARS INTERNATIONAL SHIPPING & LOGISTICS

Alok Chugh EY

Bader Ali Dashti CUSTOMS—GENERAL ADMINISTRATION

Dania Dib AL RUWAYEH & PARTNERS (ASAR)

Talal Edan CUSTOMS—GENERAL ADMINISTRATION

Amr Elsayed KUWAIT DIRECT INVESTMENT PROMOTION AUTHORITY

Mahmoud Ezzat CAPITAL MARKET AUTHORITY OF KUWAIT

Jomon George HORWATH AL-MUHANNA & CO. Mohammad H. Al-Juaan MESHARI AL OSAIMI LAW FIRM

Sam Habbas ASAR—AL RUWAYEH & PARTNERS

Mohammad T. Hussain AL-AHLIA CONTRACTING GROUP

Samir Ibrahim

Wael S. Khalifa GLOBAL CLEARINGHOUSE SYSTEMS

Mazen A. Khoursheed PACKAGING & PLASTIC INDUSTRIES CO. KSCC

Dany Labaky
THE LAW OFFICE OF
AL-ESSA & PARTNERS

Ahmed Labib ASAR—AL RUWAYEH & PARTNERS

Vincent Laurin INTERNATIONAL COUNSEL BUREAU

Areej Marwan Al Dulimi MINISTRY OF JUSTICE

Abbas Mayahi SSH INTERNATIONAL

Husain Mirza Hasan CAPITAL MARKET AUTHORITY OF KUWAIT

Abdulrahman Mohamad CAPITAL MARKET AUTHORITY OF KUWAIT

Ahmad N. Mohammad CAPITAL MARKET AUTHORITY OF KUWAIT

Seth Ochieng
HEALY CONSULTANTS
GROUP PLC

Mohammed Radwan ALRAAI LAW FIRM

Johnson Rajan INTUIT MANAGEMENT CONSULTANCY

Ganesh Ramanath
PRICEWATERHOUSECOOPERS
AL-SHATTI & CO.

Ola Saab MASHORA ADVOCATES & LEGAL CONSULTANTS

Eyad Sadallah CAPITAL MARKET AUTHORITY OF KUWAIT

Abdulwahab Abdullatif Sadeq
MEYSAN PARTNERS

Mai Sartawi *AL HAMAD LEGAL GROUP*

Ibrahim Sattout

ASAR—AL RUWAYEH

& PARTNERS

Sherif Shawki
PRICEWATERHOUSECOOPERS
AL-SHATTI & CO.

Ramy Shehata ASAR—AL RUWAYEH & PARTNERS

Bader Sultan
AL BUSTAN AL KHALEEJI CO.

Rami Wadie David Walker ASAR—AL RUWAYEH & PARTNERS

KYRGYZ REPUBLIC

Almaz Abdiev STATE REGISTRATION SERVICE UNDER THE GOVERNMENT OF KYRGYZ REPUBLIC

Yulia Abdumanapova BAKER TILLY BISHKEK LLC

Maksat Abdykaparov AVEP PUBLIC FUND

Mike Ahern

Shuhrat Akhmatakhunov KALIKOVA & ASSOCIATES LAW FIRM

Gulnara Akhmatova I AWYFR

Atabek Akhmedov GRATA INTERNATIONAL

Sanzhar Aldashev GRATA INTERNATIONAL

Bayansulu Bassepova PWC KAZAKHSTAN

Kerim Begaliev CENTIL LAW FIRM

Elena Bit-Avragim VERITAS LAW AGENCY

Vasiliy Vasilievich Bulankin SEVERELEKTRO

Kwang Young Choi KYRGYZ INVESTMENT AND CREDIT BANK

Samara Dumanaeva KOAN LORENZ

Nurlan Dzhusumaliev MINISTRY OF ECONOMY

Bakytbek Dzhusupbekov STATE REGISTRATION SERVICE UNDER THE GOVERNMENT OF KYRGYZ REPUBLIC

Akjoltoi Elebesova CREDIT INFORMATION BUREAU ISHENIM

Chynara Esengeldieva KOAN LORENZ

Albina Fakerdinova DELOITTE

Kymbat Ibakova KOAN LORENZ

Indira Ibraimova MEGA STROY LLC

Dastan Imanaliev INTERNATIONAL BUSINESS COUNCIL

Aidaraliev Erkin Isagalievich ALTERNATIVA GARANT LAW FIRM

Kubanychbek Junusaliev ASSOCIATION OF SPECIAL ADMINISTRATORS

Saara Kabaeva KOAN LORENZ

Merim Kachkynbaeva KALIKOVA & ASSOCIATES LAW FIRM

Elena Kaeva PWC KAZAKHSTAN

Amanbek Kebekov STATE REGISTRATION SERVICE UNDER THE GOVERNMENT OF KYRGYZ REPUBLIC

Sultan Khalilov KALIKOVA & ASSOCIATES LAW FIRM Nurdin Kumushbekov USAID BEI BUSINESS ENVIRONMENT IMPROVEMENT PROJECT (BY PRAGMA CORPORATION)

Nurbek Maksutov INTERNATIONAL BUSINESS COUNCIL

Kuttubai Marzabaev
ORION CONSTRUCTION
COMPANY

Ekaterina Mayorova DELOITTE

Rustam Mirrakhimov VERITAS LAW AGENCY

Umtul Murat KOAN LORENZ

Indira Mursabekova
MINISTRY OF ECONOMY

Karlygash Ospankulova IGROUP, PUBLIC ASSOCIATION

Nargiz Sabyrova VERITAS LAW AGENCY

Nuria Sabyrova VERITAS LAW AGENCY

Aisanat Safarbek GRATA INTERNATIONAL

Aijan Erkinovna Satybekova CENTRAL COLLATERAL REGISTRATION OFFICE UNDER MINISTRY OF JUSTICE

Kanat Seidaliev GRATA INTERNATIONAL

Temirbek Shabdanaliev FREIGHT OPERATORS ASSOCIATION OF KYRGYZSTAN

Saodat Shakirova ARTE LAW FIRM

Iskender Sharsheyev FOREIGN INVESTORS ASSOCIATION

Anvar Suleimanov PWC KAZAKHSTAN

Guljan Tashimova
ORION CONSTRUCTION
COMPANY

Nurlan Sadykovich Temiraliev MINISTRY OF JUSTICE

Jibek Tenizbaeva KOAN LORENZ

Kanat Tilekeyev UNIVERSITY OF CENTRAL ASIA

Gulnara Uskenbaeva AUDIT PLUS

Mansur Usmanov MEGA STROY LLC

Ali Ramazanovich Vodyanov ELECTROSILA

LAO PDR

LAO SECURITIES COMMISSION OFFICE

LS ELECTRICAL ENGINEERING CO. LTD.

PP ELECTRIC CD SOLE COMPANY LIMITED

VIENTIANE CAPITAL NATIONAL RESOURCES & ENVIRONMENT DIVISION

Stephan Aeschbach J&C SERVICES Anthony Assassa VDB LOI Siri Boutdakham LAO LAW & CONSULTANCY GROUP

Francis Chagnaud AGROFOREX COMPANY

Lasonexay Chanthavong

Sirikarn Chattrastrai LAO PREMIER INTERNATIONAL LAW OFFICE

Rawat Chomsri LAO PREMIER INTERNATIONAL I AW OFFICE

Agnès Couriol DFDL (THAILAND) LIMITED

Aristotle David ZICO LAW (LAOS) SOLE CO. LTD.

Sornpheth Douangdy VDB LOI

Daodeuane Duangdara

Bounlanh Kanekhamvongsa MINISTRY OF PUBLIC WORKS AND TRANSPORT

Boutsada Keomoungkhoune RAJAH & TANN (LAOS) SOLE CO. LTD.

Khao Keophouvanh SCL LAW GROUP

Bounchanh Keosythamma VIENTIANE CAPITAL DIVISION OF PUBLIC WORK AND TRANSPORT

Dokkeo Keovongsa BANK OF LAO PDR

Houmpheng Khamphasith DEPARTMENT OF ENTERPRISE REGISTRATION AND MANAGEMENT

Phetlamphone Khanophet BANK OF LAO PDR

Sisomephieng Khanthalivanh BANK OF LAO PDR

Somsavath Khemsuliyajack LAO-FOREIGN CONSULTANT CO. LTD.

Phetsavanh Malaban LAO REVENUE SERVICE DIVISION

Ha Manh Nguyen

Anongsack Manilak SCL LAW GROUP

Varavudh Meesaiyati SCL LAW GROUP

Bounmy Mimala BANK OF LAO PDR Sibasish Mohapatra

Todd Moore SAFFRON COFFEE

VDB LOI

Tuan Nhu Nguyen

Viengsavanh Phanthaly PHANTHALYLAW

Siriphone Phanthavongs ELECTRICAL CIVIL MECHANICAL ENGINEERING SOLE CO. LTD.

Vardsana Phetlamphanh ÉLECTRICITÉ DU LAOS

Anousak Philangam EXIM COMPANY LIMITED Vanhmany Phimmasane DEPARTMENT OF INDUSTRY AND COMMERCE VIENTIANE CAPITAL

Ketsana Phommachanh MINISTRY OF JUSTICE

Bountheo Phommaseisy VIENTIANE ELECTRICAL ENGINEERING CO. LTD.

Daovang Phonekeo MINISTRY OF ENERGY AND MINES (MEM)

Lochlan Reef MacNicol ARION LEGAL

Pascale Rouzies

Prachith Sayavong SOCIETE MIXTE DE TRANSPORT (SMT)

Senesakoune Sihanouvong DFDL

Irving Sison
PRICEWATERHOUSECOOPERS
(LAO) LTD.

Ting Sounthavong VDB LOI

Phonexay Southiphong DESIGN GROUP CO. LTD.

Phouthong Southisan RAJAH & TANN (LAOS) SOLE CO. LTD.

Johann Spies ARION LEGAL

Khanti Syackhaphom RAJAH & TANN (LAOS) SOLE CO. LTD.

Latsamy Sysamouth MINISTRY OF JUSTICE

Damlong Thaphakone VIENTIANE TAX AUTHORITY

Apisit Thientrongpinyo PRICEWATERHOUSECOOPERS (LAO) LTD.

Khampiew Thiphavongphanh ACCMIN CONSULTING AND SERVICES CO. LTD.

Danyel Thomson DFDL (THAILAND) LIMITED

Suntisouk Vandala RAJAH & TANN (LAOS) SOLE CO. LTD.

Huong Vu EY

Xaysana Xaiyalath EXIM COMPANY LIMITED

Namseng Xathousinh MINISTÈRE DE FINANCE, STATE ASSETS MANAGEMENT DEPARTMENT, REGISTRATION DIVISION (REGISTRY)

Chintala Xayyaveth ARION LEGAL

LATVIA

COLLIERS INTERNATIONAL

Martins Aljens COBALT LEGAL

Arvids Bugoveckis BALTIC LEGAL

Raivis Bušmanis STATE LABOUR INSPECTORATE

Andis Čonka LATVIJAS BANKA Anete Dimitrovska
ELLEX KLAVINS, MEMBER
OF LEX MUNDI

Valters Diure
ELLEX KLAVINS, MEMBER
OF LEX MUNDI

Edvīns Draba SORAINEN

Zlata Elksniņa-Zaščirinska

Kalvis Engīzers COBALT LEGAL

Kaspars Freimanis BDO LAW

Andris Ignatenko ESTMA LTD.

Viesturs Kadiķis PUBLIC UTILITIES COMMISSION

Valters Kalme PUBLIC UTILITIES COMMISSION

Toms Kārlis Broks SORAINEN

Irina Kostina ELLEX KLAVINS, MEMBER OF LEX MUNDI

Maris Kumerdanks COURT ADMINISTRATION

Indriķis Liepa COBALT LEGAL

Janis Likos FORT

Dainis Locs
COURT ADMINISTRATION

Andris Mālnieks MINISTRY OF ECONOMICS

Zane Markvarte MARKVARTE LEXCHANGE LAW OFFICE

Ivo Maskalans COBALT LEGAL

Janis Negribs
PUBLIC UTILITIES COMMISSION

Zane Paeglite SORAINEN

Guna Paidere REGISTER OF ENTERPRISES

Baiba Plaude LAW OFFICES BLUEGER & PLAUDE

Ilze Rauza PWC LATVIA

Lelde Rozentale STATE LAND SERVICE OF THE REPUBLIC OF LATVIA

Elina Rozulapa

Marika Salmiņa NATIONAL CUSTOMS BOARD OF THE STATE REVENUE SERVICE

Gabriela Santare COBALT LEGAL

Andris Škutāns *DN-NP*

Darja Tagajeva *PWC LATVIA*

Ruta Teresko AZ SERVICE LTD.

Jānis Timermanis AS KREDĪTINFORMĀCIJAS BIROJS

Edgars Timpa
STATE LABOUR INSPECTORATE

Ingus Užulis

PUBLIC UTILITIES COMMISSION

Maris Vainovskis EVERSHEDS BITĀNS

Elina Vilde EVERSHEDS BITĀNS

Armands Viskers

BALTIC LEGAL Agate Ziverte PWC LATVIA

Daiga Zivtina ELLEX KLAVINS, MEMBER OF LEX MUNDI

LEBANON

Nadim Abboud LAW OFFICE OF A. ABBOUD & ASSOCIATES

Paul Abbound NGE

Nina Abdallah KHATTAR ASSOCIATES

Nada Abdelsater-Abusamra *ABDELSATER ABUSAMRA & ASSOCIATES*—*ASAS LAW*

Marie Abi Antoun ABDELSATER ABUSAMRA & ASSOCIATES—ASAS LAW

Wael Abou Habib ABOU JAOUDE & ASSOCIATES LAW FIRM

Carlos Abou Jaoude ABOU JAOUDE & ASSOCIATES LAW FIRM

Rima Abou Mrad EPTALEX—AZIZ TORBEY LAW FIRM

Riham Al Ali SMAYRA LAW OFFICE

Ramy Antar RAPHAËL & ASSOCIÉS

Elie Azzi MATTA ET ASSOCIÉS

Zeina Azzi ORFID & MEDAWAR I AW FIRM

Corinne Baaklini MENA CITY LAWYERS

Jean Baroudi BAROUDI & ASSOCIATES

Boutros Bou Lattouf EBL BUREAU IN BEIRUT

Tony Boutros RUSSELL BEDFORD INTERNATIONAL

Claudia Caluori EPTALEX—AZIZ TORBEY LAW FIRM

Bassem Chalhoub EKP IN ASSOCIATION WITH HFW

Mohamad Chamas MENA CITY LAWYERS

Nayla Chemaly
MENA CITY LAWYERS

Najib Choucair CENTRAL BANK OF LEBANON

Alice Choueiri MENA CITY LAWYERS

Hadi Diab SMAYRA LAW OFFICE

Pierre Edmond EPTALEX—AZIZ TORBEY LAW FIRM

Salim El Banna NATIONAL ELECTRICAL UTILITY COMPANY S.A.L. Waddah El Chaer EL CHAER LAW FIRM Lina El Cheikh

MENA CITY LAWYERS
Hanadi El Hajj

MENA CITY LAWYERS

Simon El Kai ABOU JAOUDE & ASSOCIATES LAW FIRM

Richard El Mouallem PWC LEBANON

Michel El Murr URBAN DEVELOPMENT DEPARTMENT, DIRECTORAT GÉNÉRAL D'URBANISME (DGU)

Antoine Elkhoury *ABNIAH*

Nada Elsayed PWC LEBANON

Georges N. Estephan NGE

Hanna Fares LEBANESE CUSTOMS

Jenny Fares HYAM G. MALLAT LAW FIRM

Hadi Fathallah ESCO FATHALLAH & CO.

Izzat Fathallah ESCO FATHALLAH & CO.

Wafic Fathallah ESCO FATHALLAH & CO.

Elie Feghali BADRI AND SALIM EL MEOUCHI LAW FIRM, MEMBER OF INTERLEGES

Lea Ferzli BAROUDI & ASSOCIATES

Samir Gaoui GAWI GROUP ARCHITECTS

Elias J. Ghanem GHANEM LAW FIRM Serena Ghanimeh ABDELSATER ABUSAMRA &

ASSOCIATES—ASAS LAW Samir Ghaoui BUREAU ARCHITECTURE

Ghassan Haddad BADRI AND SALIM EL MEOUCHI LAW FIRM, MEMBER OF INTERLEGES

Louay Hajj Chehadeh MINISTRY OF FINANCE

Rawad Halawi Joseph Hatem *EL CHAER LAW FIRM*

Abdallah Hayek
HAYEK GROUP

Kamal Hayek ELECTRICITÉ DU LIBAN Nicolas Hayek

HAYEK GROUP

Rayan Hdayfe EMEA LEGAL COUNSELS

Walid Honein BADRI AND SALIM EL MEOUCHI LAW FIRM, MEMBER OF INTERI EGES

Fady Jamaleddine MENA CITY LAWYERS Karim Jamaleddine MENA CITY LAWYERS

Mohammad Joumaa PWC LEBANON Elie Kachouh
ELC TRANSPORT SERVICES SAL

Georges Kadige KADIGE & KADIGE LAW FIRM

KADIGE & KADIGE LAW FIRM Raydan Kakoun BADRI AND SALIM EL MEOUCHI LAW FIRM,

Michel Kadige

MEMBER OF INTERLEGES
Tatiana Kehdy
BAROUDI & ASSOCIATES

Wael Khaddage MINISTRY OF FINANCE

Joelle Khater BADRI AND SALIM EL MEOUCHI LAW FIRM, MEMBER OF INTERLEGES

Najib Khattar KHATTAR ASSOCIATES

Nabil F. Khouri

Sheryne Koteiche AWADA TYAN LAW FIRM

Georges S. Maarrawi LAND REGISTRY AND CADASTRE

Abdo Maatouk SMAYRA LAW OFFICE

Souraya Machnouk ABOU JAOUDE & ASSOCIATES LAW FIRM

Fady Mahfouz

Georges Mallat HYAM G. MALLAT LAW FIRM

Aline Matta
TALAL ABU-GHAZALEH
LEGAL (TAG-LEGAL)

Rachad Medawar OBEID & MEDAWAR I AW FIRM

Youssef Moawad

Mario Mohanna PATRIMOINE CONSEIL SARI

Mirvat Mostafa MENA CITY LAWYERS Houssam Mourtada

EPTALEX—AZIZ TORBEY LAW FIRM Andre Nader

NADER LAW OFFICE
Rana Nader
NADER LAW OFFICE
Toufic Nehme

LAW OFFICES OF

Mireille Richa

TOUFIC NEHME Brian Onaissy

KHATTAR ASSOCIATES
Hala Raphael
RAPHAËI & ASSOCIÉS

TYAN & ZGHEIB LAW FIRM Jihad Rizkallah BADRI AND SALIM EL

MFOUCHI LAW FIRM

MEMBER OF INTERLEGES
Yara Romanos
BADRI AND SALIM EL
MEOUCHI LAW FIRM,
MEMBER OF INTERLEGES

Fadi Saadeh *ABNIAH*

Mustafa Saadeh TYAN & ZGHEIB LAW FIRM Lilia Sabbagh BADRI AND SALIM EL MEOUCHI LAW FIRM, MEMBER OF INTERLEGES

Yalda Sacre SADER ASSOCIATES

Rany J. Sader SADER ASSOCIATES

Christelle Sakr

Nisrine Mary Salhab HYAM G. MALLAT LAW FIRM

Rita Samia EPTALEX—AZIZ TORBEY LAW FIRM

Mona Sfeir HYAM G. MALLAT LAW FIRM

Makram Shehayeb MENA CITY LAWYERS

Rami Smayra SMAYRA LAW OFFICE

Adolphe Tyan AWADA TYAN LAW FIRM

Hala Tyan AWADA TYAN LAW FIRM

Nady Tyan TYAN & ZGHEIB LAW FIRM

Gerard Zahr
NOTARY—BEIRUT

Alaa Zeineddine EMEA LEGAL COUNSELS

LESOTHO

BIDVEST PANALPINA LOGISTICS KHATLELI TOMANE MOTEANE (KTM) ARCHITECTS

Mahashe Chaka LAND ADMINISTRATION AUTHORITY

Thakane Chimombe NALEDI CHAMBERS INC.

Mannete Khotle
COMPUSCAN LESOTHO

Qhalehang Letsika MEI & MEI ATTORNEYS INC.

Mateboho Litlhakanyane QUANTUM QUANTITY SURVEYORS PTY LTD.

Monica Louro
WEBBER NEWDIGATE

Thabo Makeka ASSOCIATION OF LESOTHO EMPLOYERS AND BUSINESS

Morne Stuart Maree WEBBER NEWDIGATE

Renate Mholo

Denis Molyneaux WEBBER NEWDIGATE

Mamophete Mophethe PHILLIPS CLEARING & FORWARDING AGENT (PTY) LTD.

Phillip Mophethe
PHILLIPS CLEARING
& FORWARDING
AGENT (PTY) LTD.

Thato Mosethe

DU PREEZ LIEBETRAU & CO.

CIVSOL CONSULTING ENGINEERS PTY. LTD.

Tseko Nyesemane LESOTHO REVENUE AUTHORITY Thato Qhojeng TQ ARCHITECTS PTY. LTD.

Motene Rafoneke NALEDI CHAMBERS INC.

Ikaneng Raphoolo ELECTROMECH CONSULTING ENGINEERS PTY. LTD.

Daan Roberts WEBBER NEWDIGATE

Lindiwe Sephomolo
ASSOCIATION OF LESOTHO
EMPLOYERS AND BUSINESS

Starford Sharite

Hennie Smit PWC SOUTH AFRICA

Marorisang Thekiso SHEERAN & ASSOCIATES CHARTERED ACCOUNTANTS (LESOTHO)

Phoka Thene LETŠENG DIAMONDS

George Thokoa MASERU ELECTRO SERVICES PTY LTD.

Dieter Winkler
COMPUSCAN LESOTHO

LIBERIA

Arthur Abdulai EXPRESS HANDLING SERVICES

Kofi Abedu-Bentsi BAKER TILLY LIBERIA

Adebayo M. Adeyemi TSC ENGINEERING AND CONSTRUCTION CONSULTANTS, INC.

Betty Lamin Blamol SHERMAN & SHERMAN

Golda A. Bonah SHERMAN & SHERMAN

Henry N. Brunson FEDEX

F. Augustus Caesar Jr. CAESAR ARCHITECTS, INC.

Eva-Mae Campbell CAESAR ARCHITECTS, INC.

Preston Chea Doe THELMA LAW & ASSOCIATES

John Davis LIBERIA BANK FOR DEVELOPMENT AND INVESTMENT

Morris Davis
KEMP & ASSOCIATES

Samuel Dennis Jr. SEB ELECTRICAL TEAM

Wisdom Cudjoe Dzilewosi *PWC*

Emmanuel Enders SEB ELECTRICAL TEAM

George Fonderson BAKER TILLY LIBERIA

Arthur W.B. Fumbah BAKER TILLY LIBERIA

Ruth Jappah JSGB & ASSOCIATES LEGAL CONSULTANTS

Cyril Jones JONES & JONES

Kenneth Kafumba LIBERIA AGRICULTURE COMMODITY REGULATORY AUTHORITY (LACRA) Abu Kamara LIBERIA BUSINESS REGISTRY

Momolu G. Kanda Kai CONGLOE AND ASSOCIATES INC.

Jonah Soe Kotee ASSOCIATION OF LIBERIAN HUMAN RESOURCE PROFESSIONALS (ALHRP)

Bob Weetol Livingstone UNITED METHODIST UNIVERSITY

Bill Nyumah BRO'S ELECTRIC AND CONSTRUCTION ASSOCIATES (BECCA)

Arabella Reed PWC

Saa Saamoi DEPARTMENT OF CUSTOMS OF THE LIBERIA REVENUE AUTHORITY

Charlene Sevee PWC

Boakai M. Sheriff MERCY CORPS

Albert S. Sims SHERMAN & SHERMAN

Robert Smallwood PWC

Lucia Diana Sonii Gbala HERITAGE PARTNER & ASSOCIATES, INC.

Ambrose Taplah KEMP & ASSOCIATES

J. Awia Vankan HERITAGE PARTNER & ASSOCIATES, INC.

Alvin W. Yelloway LAWYER

LIBYA

ALTERAZ ENGINEERING CONSULTANTS

ZAHAF & PARTNERS LAW FIRM

Ahmed Abdulaziz MUKHTAR, KELBASH & ELGHARABLI

Rajab Al Bakhnug AL BAKHNUG LAW OFFICE

Huwaida Elfnayesh TUMI LAW FIRM

Abdudayem Elgharabli MUKHTAR, KELBASH & ELGHARABLI

Abdul Salam El-Marghani PWC

Husam Elnaili *PWC*

Ahmed Ghattour AHMED GHATTOUR & CO.

Paolo Greco P&A LEGAL

Morajea A. Karim HRHOUSE LIBYA

Bahloul Kelbash MUKHTAR, KELBASH & ELGHARABLI

Belkasem Magid Obadi GENERAL ELECTRICITY COMPANY OF LIBYA (GECOL)

Mahmud Mukhtar MUKHTAR, KELBASH & ELGHARABLI Ali Naser LIBYAN CREDIT INFORMATION CENTER

Abuejila Saif Annaser SAIF ANNASER LAW OFFICE

Muftah Saif Annaser SAIF ANNASER LAW OFFICE

Abdulkarim Tayeb LIBYAN CREDIT INFORMATION CENTER

Mazen Tumi TUMI LAW FIRM

LITHUANIA

Pavel Balbatunov ARCHITECT

Lina Balbatunova

Petras Baltusevičius DSV TRANSPORT UAB

Donatas Baranauskas VILNIAUS MIESTO 14–ASIS NOTARU BIURAS

Kornelija Basijokiene GLIMSTEDT

Vilius Bernatonis TGS BALTIC

Andrius Bogdanovičius JSC CREDITINFO LIETUVA

Alina Burlakova LAW FIRM ELLEX VALIUNAS IR PARTNERIAI, MEMBER OF LEX MUNDI

Daiva Čekanavičienė GLIMSTEDT

Justas Ciomanas LITHUANIAN CHAMBER OF NOTARIES

Giedre Dailidenaite PRIMUS ATTORNEYS-AT-LAW

Giedre Domkute AAA LAW Artur Drapeko

LAW FIRM SORAINEN & PARTNERS Reda Gabrilavičiūtė

MINISTRY OF JUSTICE
Aida Ganusauskaitė

LAW FIRM ELLEX VALIUNAS IR PARTNERIAI, MEMBER OF LEX MUNDI

Joana Gramakovaitė PWC LITHUANIA

Dovile Greblikiene ELLEX VALIUNAS

Skomantas Grigas D. ZABIELA, M. RINDINAS AND S. GRIGAS LAW FIRM ZRG

Frank Heemann BNT ATTORNEYS-AT-LAW

Vytaute Janusaityte LAW FIRM SORAINEN & PARTNERS

leva Kairytė PWC LITHUANIA

Romas Karaliūnas BANK OF LITHUANIA

Romualdas Kasperavičius STATE ENTERPRISE CENTRE OF REGISTERS

Jonas Kiauleikis LAW FIRM SORAINEN & PARTNERS

Augustas Klezys LAW FIRM SORAINEN & PARTNERS Egidijus Kundelis PWC LITHUANIA

Žilvinas Kvietkus COBALT LEGAL

Edita Lukaševičiūtė BANK OF LITHUANIA Lauras Lukosius BALTIC FREIGHT SERVICES

Asta Mačionienė

MINISTRY OF JUSTICE

Odeta Maksvytytė PRIMUS ATTORNEYS-AT-LAW

Linas Margevicius LEGAL BUREAU OF LINAS MARGEVICIUS

Rytis Martinkėnas LAW FIRM SORAINEN & PARTNERS

Danielius Matonis LAW FIRM MARKEVICIUS, GERASICKINAS AND PARTNERS

Laura Matukaityte LAW FIRM SORAINEN & PARTNERS

Tautginas Mickevicius MINISTRY OF JUSTICE

Maciej Mikelevič AAA LAW

Bronislovas Mikūta STATE ENTERPRISE CENTRE OF REGISTERS

Donata Montvydaitė LAW FIRM ELLEX VALIUNAS IR PARTNERIAI, MEMBER OF LEX MUNDI

Nerijus Nedzinskas PWC LITHUANIA

Michail Parchimovič MOTIEKA & AUDZEVIČIUS

Algirdas Pekšys LAW FIRM SORAINEN & PARTNERS

Petras Pinevičius PRIMUS ATTORNEYS-AT-LAW

Šarūnė Prankonytė PRIMUS ATTORNEYS-AT-LAW

Marius Rindinas
D. ZABIELA, M. RINDINAS AND
S. GRIGAS LAW FIRM ZRG

Greta Roguckytė TGS BALTIC Vita Sabalytė LAW FIRM SORAINEN

& PARTNERS

Svajone Saltauskiene
VILNIUS CITY 29TH
NOTARY'S OFFICE

Simona Šarkauskaitė D. ZABIELA, M. RINDINAS AND S. GRIGAS LAW FIRM ZRG

Aušra Sičiūnienė

VILNIUS CITY MUNICIPALITY

Rimantas Simaitis COBALT LEGAL Donatas Šliora

TGS BALTIC Alius Stamkauskas

UAB ELMONTA Jonas Stamkauskas UAB FLMONTA

Agneska Stanulevic PWC LITHUANIA

Ruta Steckienė MINISTRY OF ECONOMY Arnas Stonys BNT ATTORNEYS-AT-LAW

Marius Stračkaitis LITHUANIAN CHAMBER OF NOTARIES

leva Tarailiene STATE ENTERPRISE CENTRE OF REGISTERS

Monika Tukačiauskaitė LAW FIRM SORAINEN & PARTNERS

Laura Tunkevičiūtė

Daiva Ušinskaitė-Filonovienė TGS BALTIC

Vykintas Valiulis GRANT THORNTON BALTIC UAB

Liutauras Vasiliauskas LAW FIRM SORAINEN & PARTNERS

Kestutis Vaskevicius AB ESO

Adrijus Vegys BANK OF LITHUANIA

Agnietė Venckiene LAW FIRM SORAINEN & PARTNERS

Darius Zabiela D. ZABIELA, M. RINDINAS AND S. GRIGAS LAW FIRM ZRG

Ernesta Žiogienė PRIMUS ATTORNEYS-AT-LAW

Povilas Žukauskas LAW FIRM ELLEX VALIUNAS IR PARTNERIAI, MEMBER OF LEX MUNDI

Audrius Žvybas GLIMSTEDT

LUXEMBOURG

PWC LUXEMBOURG

Tom Baumert

CHAMBER OF COMMERCE

OF THE GRAND-DUCHY

OF LUXEMBOURG

Louis Berns ARENDT & MEDERNACH SA

Sébastien Binard ARENDT & MEDERNACH SA

Eleonora Broman LOYENS & LOEFF LUXEMBOURG SARL

Christel Dumont DENTONS

Thomas Feider ADMINISTRATION DE L'ENREGISTREMENT ET DES DOMAINES

Manuel Fernandez
GSK STOCKMANN + KOLLEGEN

Nicolas Fries

Andreas Heinzmann GSK STOCKMANN + KOLLEGEN

Véronique Hoffeld LOYENS & LOEFF LUXEMBOURG SARL

Chantal Keereman BONN & SCHMITT

François Kremer ARENDT & MEDERNACH SA

Olivier Lardinois BNP PARIBAS

Frédéric Lemoine BONN & SCHMITT

Tom Loesch LAW FIRM LOESCH

Evelyne Lordong
ARENDT & MEDERNACH SA

Hawa Mahamoud GSK STOCKMANN + KOLLEGEN Jeannot Medinger

CREOS LUXEMBOURG SA
Philipp Metzschke

ARENDT & MEDERNACH SA

Marco Peters CREOS LUXEMBOURG SA

Elisa Ragazzoni PAUL WURTH GEPROLUX SA

Jean-Luc Schaus
DECKER BRAUN AVOCATS

Roger Schintgen
PAUL WURTH GEPROLUX SA

Phillipe Schmit

ARENDT & MEDERNACH SA

Alex Schmitt

Marielle Stevenot MNKS LAW FIRM

Bénédicte Zahnd

MACEDONIA, FYR

DOM—DIZAJN

GRADBA BAJASEN

Igor Aleksandrovski APOSTOLSKA & PARTNERS

Ljubinka Andonovska CENTRAL REGISTER OF THE REPUBLIC OF MACEDONIA

Marjan Andreev

GAVRILOSKI & PARTNERS

Natasha Andreeva NATIONAL BANK OF THE REPUBLIC OF MACEDONIA

Krste Andronovski CITY OF SKOPJE

Martina Angelkovic
DDK ATTORNEYS-AT-LAW

Zlatko Antevski LAWYERS ANTEVSKI

Goran Atanasovksi ADING

Dragan Blažev TIMELPROJECT ENGINEERING

Vladimir Bocevski CAKMAKOVA ADVOCATES

Marija Boshkovska Jankovski CENTRAL REGISTER OF THE REPUBLIC OF MACEDONIA

Vladimir Boshnjakovski DDK ATTORNEYS-AT-LAW

Jela Boskovic Ognjanoska LAWELL ATTORNEYS

Kiril Crvenkoski

Ljupco Cvetkovski

DDK ATTORNEYS-AT-LAW Dragan Dameski

DDK ATTORNEYS-AT-LAW Ana Dangova Hug INTER PARTES LAW FIRM

Dimce Dimov

LAW FIRM TRPENOSKI

Daniela Dineska ITS ISKRATEL Mihajlo Drenkovski ITS ISKRATEL

Ana Georgievska DIMA FORWARDERS

Boris Georgievski MUNICIPALITY OF GAZI BABA—SKOPJE

Dimche Georgievski DIMA FORWARDERS

Gjorgji Georgievski ODI LAW MACEDONIA

Bojan Gerovski IKRP ROKAS & PARTNERS

Katarina Ginoska GEORGI DIMITROV ATTORNEYS

Angelina Gogusevska TITANIJA DOOEL—SKOPJE

Ana Gorgioska MINISTRY OF TRANSPORT AND COMMUNICATIONS

Aleksandar Ickovski

Vase Jakov MUNICIPALITY OF GAZI BABA—SKOPJE

Marija Jankuloska GEORGI DIMITROV ATTORNEYS

Biljana Joanidis LAW & PATENT OFFICE JOANIDIS

Svetlana Jovanoska MUNICIPALITY OF GAZI BABA—SKOPJE

Aneta Jovanoska Trajanovska LAWYERS ANTEVSKI

Emilija Kelesoska Sholjakovska DDK ATTORNEYS-AT-LAW

Risto Kitev MEPOS OPERATIVA LTD.

Dejan Knezović LAW OFFICE KNEZOVIC & ASSOCIATES

Vlado Kocare VIATOR & VEKTOR

Zlatko T. Kolevski KOLEVSKI LAW OFFICE

Vladimir Kostoski APOSTOLSKA & PARTNERS

Aleksandar Kralevski CAKMAKOVA ADVOCATES

Aleksandar Krsteski CAKMAKOVA ADVOCATES

Dragan Lazarov LAW OFFICE LAZAROV

Nikolcho Lazarov LAW OFFICE LAZAROV

llinka Lega Grchevska KOLEVSKI LAW OFFICE

Ivana Lekic PWC MACEDONIA

Georgi Markov PWC MACEDONIA

Tijana Markovic

KOLEVSKI LAW OFFICE

Mirjana Markovska LAW OFFICE OF MARKOVSKA & ANDREVSKI

Vesna Markovska MINISTRY OF TRANSPORT AND COMMUNICATIONS

Emil Miftari EMIL MIFTARI LAW OFFICE

Vlatko Mihailov EMIL MIFTARI LAW OFFICE Petra Mihajlovska CAKMAKOVA ADVOCATES

Oliver Mirchevski

lvan Mishev PAPAZOSKI AND MISHEV LAW FIRM

Irena Mitkovska LAWYERS ANTEVSKI

Biljana Mladenovska Dimitrova LAWYERS ANTEVSKI

Vesna Mojsoska *KPMG*

Martin Monevski MONEVSKI LAW FIRM

Vojdan Monevski MONEVSKI LAW FIRM

Filip Nacevski DONEVSKI LAW FIRM

Svetlana Neceva LAW OFFICE PEPELJUGOSKI

Ilija Nedelkoski CAKMAKOVA ADVOCATES

Elena Nikodinovska EMIL MIFTARI LAW OFFICE

Zorica Nikolovska LAW OFFICE NIKOLOVSKI Goran Nikolovski

LAW OFFICE NIKOLOVSKI Martin Odzaklieski

MINISTRY OF TRANSPORT AND COMMUNICATIONS Aleksandar Penovski

LAW FIRM TRPENOSKI Ana Pepeljugoska

LAW OFFICE PEPELJUGOSKI Valentin Pepeljugoski LAW OFFICE PEPELJUGOSKI

Iva Petrovska

CAKMAKOVA ADVOCATES

Blagoj Petrovski TECHNO KAR

Sonja Petrusheva LAW OFFICE PETRUSHEVA

Kristijan Polenak POLENAK LAW FIRM

Ljubica Ruben MENS LEGIS LAW FIRM

Sasho Saltirovski EVN MACEDONIA

Lidija Sarafimova-Danevska NATIONAL BANK OF THE REPUBLIC OF MACEDONIA

Simonida Shosholceva-Giannitsakis IKRP ROKAS & PARTNERS

Tatjana Siskovska POLENAK LAW FIRM

Borche Smilevski DELOITTE Milena Spasovska

GEORGI DIMITROV ATTORNEYS Aleksandar Spasovski VIATOR & VEKTOR

Ana Stojanovska ODI LAW MACEDONIA

Sonja Stojcevska CAKMAKOVA ADVOCATES

Blagoj Stojevski EVN MACEDONIA

Ana Stojilovska ANALYTICA MK Gjoko Tanasoski CUSTOMS ADMINISTRATION

Dragica Tasevska NATIONAL BANK OF THE REPUBLIC OF MACEDONIA

Kristina Tilic NOVA CONSULTING, MEMBER OF PKF INTERNATIONAL

Paul Tobin
PWC BUI GARIA

Borjanka Todorovska DONEVSKI LAW FIRM

Elena Todorovska

LAWELL ATTORNEYS

Ivica Tosic TOSIC AND JEVTIC

Toni Trajanov MACEDONIAN CREDIT BUREAU AD SKOPJE

Dragan Trajkovski

Toni Trajkovski MUNICIPALITY OF GAZI BARA—SKOPIF

Svetlana Trendova APOSTOLSKA & PARTNERS

Stefan Trost EVN MACEDONIA

Viktorija Trpenovska LAW FIRM TRPENOSKI

Vladimir Vasilevski BETASPED D.O.O. Ivana Velkovska

PWC MACEDONIA
Tome Velkovski

Zlatko Veterovski CUSTOMS ADMINISTRATION

Sladjana Zafirova TIVA-AS DOOEL-VALANDOVO

Dragisa Zlatkovski

MADAGASCAR

BUILD CONSULTING ENGINEERS DIRECTION GÉNÉRALE

DES DOUANES
Serge Andretseheno
CABINET AS ARCHITECTE

Laura Andriamanjato SMR & HR ASSOCIATES SA

Clément Andriamasinony BNI MADAGASCAR Eric Robson Andriamihaja ECONOMIC DEVELOPMENT

BOARD OF MADAGASCAR Eva Andriamihaja MIHAJA TRANSIT

Tsiry Andriamisamanana Aimée Andrianasolo

OFFICE DE REGULATION ÉLECTRICITÉ (ORE) Andry Andriantsilavo OFFICE DE REGULATION

ÉLECTRICITÉ (ORE)
Frédéric Christophe Ranjatoely

Yves Duchateau BOLLORÉ AFRICA LOGISTICS MADAGASCAR

Raphaël Jakoba MADAGASCAR CONSEIL INTERNATIONAL

Rakotomalala Mamy Njatoson REGISTRE DU COMMERCE ET DES SOCIÉTÉS (RNCS) Pascaline R. Rabearisoa DELTA AUDIT DELOITTE

Rija Rabeharisoa CABINET MAZARS FIVOARANA

Michelle Rafenomanjato

Pierrette Rajaonarisoa BOLLORÉ AFRICA LOGISTICS MADAGASCAR

Jean Sylvio Rajaonson ETUDE MAÎTRE RAJAONSON

Fetrahanta Sylviane Rakotomanana PRICEWATERHOUSECOOPERS TAX & LEGAL MADAGASCAR— PWC MADAGASCAR

Harivola Joan Rakotomanjaka

Hery Michel Rakotonarivo PRICEWATERHOUSECOOPERS TAX & LEGAL MADAGASCAR— PWC MADAGASCAR

Corinne Holy Rakotoniaina PRICEWATERHOUSECOOPERS TAX & LEGAL MADAGASCAR— PWC MADAGASCAR

Ralidera Junior Rakotoniaina JOHN W. FFOOKS & CO.

Hery Rakotonindrainy OFFICE DE REGULATION ÉLECTRICITÉ (ORE)

Harotsilavo Rakotoson SMR & HR ASSOCIATES SA

Lanto Tiana Ralison
PRICEWATERHOUSECOOPERS
TAX & LEGAL MADAGASCAR—
PWC MADAGASCAR

Barijaona Ramaholimihaso BNI MADAGASCAR

Gérard Ramarijaona PRIME LEX

Roland Ramarijaona DELTA AUDIT DELOITTE

Harenkanto Ranaivoson RANDRANTO

André Randranto RANDRANTO

Iloniaina Randranto RANDRANTO

William Randrianarivelo
PRICEWATERHOUSECOOPERS
TAX & LEGAL MADAGASCAR—
PWC MADAGASCAR

Sylvia Rasoarilala BANKY FOIBEN'I MADAGASIKARA / BANQUE CENTRALE DE MADAGASCAR

Rivaharilala Rasolojaona OFFICE DE REGULATION ÉLECTRICITÉ (ORE)

Théodore Raveloarison JARY—BUREAU D'ÉTUDES ARCHITECTURE INGÉNIERIE

Andriamisa Ravelomanana PRICEWATERHOUSECOOPERS TAX & LEGAL MADAGASCAR— PWC MADAGASCAR

Landy Raveloson

CABINET HK JURIFISC

Andrianina Ravoajanahary ETUDE ANDRIANINA RAVOAJANAHARY

Arielle Razafimahefa JOHN W. FFOOKS & CO.

Jean Marcel Razafimahenina DELTA AUDIT DELOITTE

Chantal Razafinarivo CABINET RAZAFINARIVO Parson Harivel Razafindrainibe ETUDE RAZAFINDRAINIBE/ RAVOAJANAHARY

Lisiniaina Razafindrakoto

Louis Sagot CABINET D'AVOCAT LOUIS SAGOT

Ida Soamiliarimana MADAGASCAR CONSEIL INTERNATIONAL

MALAWI

Chipulumutso Bakali JAMES FINLAY (BLANTYRE) LTD.

Everson Bandawe ALLIANCE FREIGHT SERVICES LIMITED

Austin Changazi SUKAMBIZI ASSOCIATION TRUST

Marshal Chilenga TF & PARTNERS

Andrew Chimpololo UNIVERSITY OF MALAWI (POLYTECHNIC COLLEGE)

Ricky Chingota SAVJANI & CO.

Maryann Chitseko *EY*

Gautoni D. Kainja KAINJA & DZONZI

Griffin Kamanga SPINE CARGO CO.

Cyprian Kambili CONSULTANT

Dannie J. Kamwaza KAMWAZA DESIGN PARTNERSHIP

Alfred Kaponda

Mavbuto Kasote KAMWAZA DESIGN PARTNERSHIP

Alfred Majamanda MBENDERA & NKHONO ASSOCIATES

James Masumbu
TEMBENU, MASUMBU & CO.

Noel Misanjo SAVJANI & CO.

Vyamala Aggriel Moyo PWC MAI AWI

Patrick Gray Mpaka
DESTONE & CO. LEGAL
PRACTITIONERS

Modecai Msisha NYIRENDA & MSISHA LAW OFFICES

Misheck Msiska FY

Matthews Mwadzangati BLANTYRE CITY COUNCIL

Patricia Mwase CREDIT DATA CREDIT REFERENCE BUREAU LTD.

Patrice Nkhono MBENDERA & NKHONO ASSOCIATES

Zolomphi Nkowani ZOLOMPHI LAWYERS

Yusuf Nthenda CHIDOTHE, CHIDOTHE & COMPANY Andrea Nyiorongo BLANTYRE HIGH COURT

Grant Nyirongo ELEMECH DESIGNS

Reena Purshtam

Krishna Savjani SAVJANI & CO.

Donns Shawa RD CONSULTANTS

Duncan Singano SAVJANI & CO.

MALAYSIA

BANK NEGARA MALAYSIA BURSA MALAYSIA

ΕY

FEDERATION OF MALAYSIAN MANUFACTURERS (FMM)

Mohd Rashdi Ab Hamid TENAGA NASIONAL BERHAD

Nor Azimah Abdul Aziz COMPANIES COMMISSION

Mohd Azlan Shah Abdullah CITY HALL OF KUALA LUMPUR

Muhammad Riyadhul Hanif Abdullah AZMI & ASSOCIATES

Sonia Abraham AZMAN, DAVIDSON & CO.

Wilfred Abraham
ZUL RAFIQUE & PARTNERS,
ADVOCATE & SOLICITORS

Mohammed Alamin MALAYSIA PRODUCTIVITY CORPORATION

Haji Mohamed Ali BASHIR ELECTRIC SDN BHD

Aniz Amirudin CECIL ABRAHAM & PARTNERS

Sasireka Amplagan PWC MALAYSIA

Mohd Arief Emran Bin Arifin WONG & PARTNERS

Nur Sajati Binti Asan Mohamed *AZMI & ASSOCIATES*

Datuk Aslam Zainuddin CHIEF REGISTRAR'S OFFICE

Zaily Ayub ROYAL MALAYSIAN CUSTOMS

Shamsuddin Bardan MALAYSIAN EMPLOYERS FEDERATION

Mohd Shahrul Faisal Bin Ismail CITY HALL OF KUALA LUMPUR

Abdul Aziz Bin Mahamad DATARANREKA ARCHITECT

Ahmad Fuad bin Md Kasim TENAGA NASIONAL BERHAD

Mohd Yushanizar Bin Md Yusoff CITY HALL OF KUALA LUMPUR

Che Adnan Bin Mohamad NADI CONSULT ERA SDN BHD

Firdaus Bt Md Isa FEDERAL COURT OF MALAYSIA

KC Chan FREIGHT TRANSPORT NETWORK SDN BHD Hong Yun Chang TAY & PARTNERS

David Cheah

DCDA ARCHITECT

Grace Cheah
CECIL ABRAHAM & PARTNERS
David Cheah

DCDA ARCHITECT
Chris Chee
EAST ORIENT CONSULT
SDN BHD

Tony Chia SINCERE SHIPPING & FORWARDING

Chow Keng Chin INDRA GANDHI & CO.

Eric Chin CTOS DATA SYSTEMS SDN BHD

Ho Kwong Chin FEDERAL COURT OF MALAYSIA

Nicholas Tan Choi Chuan SHEARN DELAMORE & CO.

Chin Long Chong NORTH PORT (MALAYSIA) BHD Jack Chor CHRISTOPHER & LEE ONG

Eddie Chuah WONG & PARTNERS

Walter Culas AIR FREIGHT FORWARDERS ASSOCIATION OF MALAYSIA (AFAM)

Melinda Marie D'Angelus AZMI & ASSOCIATES

Neelesh Datir

Ruzaida Daud ENERGY COMMISSION

Chai Mee Faum PERUNDING MAJUJAYA

Wai Fong La SHEARN DELAMORE & CO.

Azlinda Binti Abd. Ghani SPAN NATIONAL WATER SERVICES COMMISSION (SURUHANJAYA PERKHIDMATAN AIR NEGARA)

Suresh Kumar J. Gorasia THE ELECTRICAL AND ELECTRONICS ASSOCIATION OF MALAYSIA

Sheba Gumis SKRINE, MEMBER OF LEX MUNDI

Asfahani binti Hamzah FEDERAL COURT OF MALAYSIA

Muhammad Arif Harinder TITIMAS LOGISTICS SDN BHD

Khalid Hashim

AZMI & ASSOCIATES

Fahad Hassan

PWC MALAYSIA

Andrew Heng
FERRIER HODGSON
MH SON BHD

Abdul Hafiz Bin Hidzir TENAGA NASIONAL BERHAD

Wong Hin Loong AZMAN, DAVIDSON & CO.

Simon Hogg LAWYER

Ng Chia How ZAID IBRAHIM & CO. (ZICO)

Azura Megat Ibrahim INDAH WATER KONSORTIUM

Kumarakuru Jai FERRIER HODGSON MH SDN BHD Abdul Azis Japri TENAGA NASIONAL BERHAD

Norhaiza Jemon COMPANIES COMMISSION

Eu John Teo SHEARN DELAMORE & CO.

Dato' Dr. Ir. Andy K. H. Seo MALAYSIAN NATIONAL SHIPPERS COUNCIL

Nadia binti Mohd. Kamal FEDERAL COURT OF MALAYSIA

Komathi P. Karuppanan AZMI & ASSOCIATES

Sharifah Athirah Izyan Bt Wan Kassim KUALA LUMPUR CITY HALL

Muhd Khuzaifah OMEC CONSULT

Chun Yik Koh JEFF LEONG, POON & WONG

LOH Kok Leong RUSSELL BEDFORD LC & COMPANY—MEMBER OF RUSSELL BEDFORD INTERNATIONAL

Jessica Kong Yin Yin AZMAN, DAVIDSON & CO.

Dawn Lai RAM CREDIT INFORMATION SDN BHD

Azhar Lee PLATINUM TAX CONSULTANTS SDN BHD

Christopher Lee CHRISTOPHER & LEE ONG

Seen Yin Lee JEFF LEONG, POON & WONG

JEFF LEONG, POON & WONG

Jeff Leona

Neoh Li Ting
AZMAN, DAVIDSON & CO.
Anne Liew

RAM CREDIT INFORMATION
SDN BHD

Koon Huan Lim SKRINE, MEMBER OF LEX MUNDI

Lim Khim Yeng K Y LIM & PARTNERS Lim Litt FERRIER HODGSON

MH SDN BHD
Chea Hee Loo
BUMI-MARINE
SHIPPING SDN BHD

Kin Sin Low JEFF LEONG, POON & WONG

Ahmad Lutfi Abdull Mutalip AZMI & ASSOCIATES Chen Lynn Ng

CHRISTOPHER & LEE ONG

Ir. Bashir Ahamed Maideen

Jonathan Maria

TTL & CPC ELECTRICAL SUPPLY
Dennis Martin
CTOS DATA SYSTEMS SDN BHD

John Matthew CHRISTOPHER & LEE ONG

Khairon Niza Md Akhir COMPANIES COMMISSION

Mohamed Noh Md Seth
TENAGA NASIONAL BERHAD

Arvind Menon RANHILL BERSEKUTU SDN BHD

Muhammad Kamal Mohamad Alwi *ARKITEK KAMAL ALWI*

Norsherryna Mohamed Ishak TENAGA NASIONAL BERHAD

Mohammad Ashraf Mohamed Sopiee AZMI & ASSOCIATES

AZIVII & ASSUCIATES

Hanani Hayati Mohd Adhan AZMI & ASSOCIATES

Azmi Mohd Ali AZMI & ASSOCIATES

Muzzamir Mohd Mydin AZMI & ASSOCIATES

Zuhaidi Mohd Shahari AZMI & ASSOCIATES

Khairunnajihah Aqila Mohd Sofian AZMI & ASSOCIATES

Dato' Sri Latifah Mohd Tahar CHIEF REGISTRAR'S OFFICE

Mohd Yusoff Mokhzani Aris MALAYSIA PRODUCTIVITY CORPORATION

Datuk Hj Mohd Najib Bin Hj Mohd CITY HALL OF KUALA LUMPUR

Selina Ng CREDIT BUREAU MALAYSIA SDN BHD

Swee-Kee Ng SHEARN DELAMORE & CO.

Anisah Normah binti Muhammad Nor FEDERAL COURT OF MALAYSIA

Marhaini Nordin SHEARN DELAMORE & CO.

Allison Ong AZMAN, DAVIDSON & CO.

Hock An Ong

Effendy Othman ZAID IBRAHIM & CO. (ZICO)

Ng Oy Moon CREDIT BUREAU MAI AYSIA SON BHO

MALAYSIA SDN BHD Kim Yong Pang FERRIER HODGSON

MH SDN BHD Aurobindo Ponniah PWC MALAYSIA

Azahar Rabu FIRE AND RESCUE DEPARTMENT OF MALAYSIA

Aminah Bt Abd Rahman MINISTRY OF URBAN WELLBEING, HOUSING AND LOCAL GOVERNMENT

Rabindra S. Nathan SHEARN DELAMORE & CO.

Muzawipah Bt Md. Salim TENAGA NASIONAL BERHAD

Sugumar Saminathan MALAYSIA PRODUCTIVITY CORPORATION

Zamzuri Selamat SYARIKAT BEKALAN AIR SELANGOR SDN BHD (SYABAS)

Fiona Sequerah
CHRISTOPHER & LEE ONG

SKRINE, MEMBER OF LEX MUNDI Jagdev Singh PWC MALAYSIA

Manshan Singh SKRINE, MEMBER OF LEX MUNDI

Veerinderjeet Singh

Adeline Thor Sue Lyn RUSSELL BEDFORD LC & COMPANY—MEMBER OF RUSSELL BEDFORD INTERNATIONAL

Nor Fajariah Sulaiman CITY HALL OF KUALA LUMPUR

Muhendaran Suppiah MUHENDARAN SRI

Sharifah Ummu Amierah Syed Hamid

AZMI & ASSOCIATES
Esther Tan

ZUL RAFIQUE & PARTNERS, ADVOCATE & SOLICITORS

Gene M. ("GM") Tan GM TAN & COMPANY

Kar Peng Tan KAMARUDDIN WEE & CO. ADVOCATES & SOLICITORS

Shu Shuen Tan
ZUL RAFIQUE & PARTNERS,
ADVOCATE & SOLICITORS

Raphael Tay CHOOI & COMPANY

Wai Keong Teh
EQUATORIAL LOGISTICS
SDN BHD.

Hemant Thakore
RANHILL BERSEKUTU SDN BHD

Kenneth Tiong
THE ASSOCIATED CHINESE
CHAMBERS OF COMMERCE
AND INDUSTRY OF
MALAYSIA (ACCCIM)

Siti Wahida Binti Sheikh Hussien CREDIT BUREAU MALAYSIA SDN BHD

Elison Wong
ELISON WONG ADVOCATES
& SOLICITORS

Keat Ching Wong
ZUL RAFIQUE & PARTNERS,
ADVOCATE & SOLICITORS

Michelle Sook King Wong JEFF LEONG, POON & WONG

T. Y. Wong MERCURY EXPRESS LOGISTICS SDN BHD

Yeoh Keng Yao TITIMAS LOGISTICS SDN BHD

Yau Tze Yip WONG & PARTNERS

Khairani M. Yusof MALAYSIA PRODUCTIVITY CORPORATION

Zuraidi Yusoff AHA ARCHITECT

Nor Aznira Zainal Ariffin COMPANIES COMMISSION

MALDIVES

AVANT-GARDE LAWYERS BANK OF MALDIVES PLC

MALDIVES MONETARY AUTHORITY

Junaina Ahmed SHAH, HUSSAIN & CO. BARRISTERS & ATTORNEYS Madeeh Ahmed CTL STRATEGIES LLP

Mohamed Ahsan ARCHENG STUDIO

Mohamed Shahdy Anwar SUOOD ANWAR & CO.—ATTORNEYS-AT-LAW

Jatindra Bhattray PWC MALDIVES

Asma Chan-Rahim SHAH, HUSSAIN & CO. BARRISTERS & ATTORNEYS

Ali Hussain Didi Aishath Haifa SHAH, HUSSAIN & CO. BARRISTERS & ATTORNEYS

Mohamed Hameed ANTRAC HOLDING PVT. LTD.

Dheena Hussain SHAH, HUSSAIN & CO. BARRISTERS & ATTORNEYS

Hamdulla Hussain CTL STRATEGIES LLP

Suha Hussain SHAH, HUSSAIN & CO. BARRISTERS & ATTORNEYS

Abdul Rasheed Ibrahim CUSTOMS SERVICE

Ishan Ibrahim
ASIA FORWARDING PVT. LTD.

Yameen Ibrahim SUOOD ANWAR & CO—ATTORNEYS-AT-LAW

Fathuhulla Ismail CTL STRATEGIES LLP

Savithri Karunaratne EY

Prasanta Misra PWC MALDIVES Saffah Mohamed

PRAXIS LAW FIRM
Ibrahim Muthalib
ASSOCIATION OF
CONSTRUCTION INDUSTRY

Ali Naeem

Ismail Nashid
MALDIVES CUSTOMS SERVICE

Sulakshan Ramanan *EY*

Mohamed Shafaz Wajeeh PRAXIS LAW FIRM

Shuaib M. Shah SHAH, HUSSAIN & CO. BARRISTERS & ATTORNEYS

Aishath Shaifa Shahid SHAH, HUSSAIN & CO. BARRISTERS & ATTORNEYS

Husam Shareef
CTL STRATEGIES LLP

Mizna Shareef SHAH, HUSSAIN & CO. BARRISTERS & ATTORNEYS

Manal Shihab
SUOOD ANWAR &
CO.—ATTORNEYS-AT-LAW

Fathimath Sodhaf
MALDIVES CUSTOMS SERVICE

Abdullah Waheed Abdulla Wars CTL STRATEGIES LLP

Sumudu Wijesundara *EY* Hussain Zaidan Jaleel CTL STRATEGIES LLP

MALI

BCEAO

CREDITINFO VOLO

Faradji Baba TRIBUNAL DE GRANDE INSTANCE DE LA COMMUNE III DE BAMAKO

Oumar Bane JURIFIS CONSULT

Abou Bemgaly SOCIÉTÉ FRUITIÈRE BOUGOUNI SA

Kassé Camara DRUH-DB

Mahamane I. Cisse CABINET LEXIS CONSEILS

Aly Coulibaly
DOUANES MALIENNES

Famakan Dembele MINISTÈRE DE LA JUSTICE, GARDE DES SCEAUX

Sekou Dembele ETUDE MAÎTRE SEKOU DEMBELE

Moussa Syvlain Diakité SCS INTERNATIONAL

Abou Diallo API MALI

Sine Diarra CABINET COMPTABLE SINE DIARRA

Fatimata Dicko Zouboye NOTAIRE

Baba Haidara ETUDE GAOUSSOU HAIDARA

Adama Kane SCAF

Abdoul Karim Samba Timbo Konaté AGENCE D'ARCHITECTURE CADET

Gaoussou A.G. Konaté AGENCE D'ARCHITECTURE CADET

Abdoul Karim Kone CABINET BERTH—KONE— AVOCATS ASSOCIÉS

Soumaguel Maiga API MALI

Bérenger Y. Meuke JURIFIS CONSULT

Arielle Razafimahefa
JOHN W. FFOOKS & CO.

Oumar Sanogo DIRECTION DE L'INSPECTION DU TRAVAIL

Mamadou Moustapha Sow CABINET SOW & ASSOCIÉS

Moussa Ismaïla Toure API MALI

Imirane A. Touré

DIRECTION NATIONALE DE
L'URBANISME ET DE L'HABITAT

Lasseni Touré ETUDE GAOUSSOU HAIDARA

Baba Traore BOLLORÉ AFRICA LOGISTICS

Alassane Traoré ICON SARL

MALTA

Christabelle Agius GVZH ADVOCATES

Shawn Agius
OFFICE OF THE COMMISSIONER
FOR REVENUE

Francesca Anastasi GVZH ADVOCATES

Anthony Azzopardi DEPARTMENT OF INDUSTRIAL AND EMPLOYMENT RELATIONS

Kevan Azzopardi MALTA FINANCIAL SERVICES AUTHORITY (MFSA)

Leonard Bonello

GANADO ADVOCATES

Christopher Borg ENEMALTA PLC

Kris Borg DR. KRIS BORG & ASSOCIATES—ADVOCATES

Mario Raymond Borg OFFICE OF THE COMMISSIONER FOR REVENUE

Josianne Brimmer
FENECH & FENECH ADVOCATES

Joseph Buhagiar MALTA ENTERPRISE

Daniel Buttigieg
FENECH & FENECH ADVOCATES

Stefan Camilleri CAMILLERI CASSAR ADVOCATES

Joseph Caruana MALTA FINANCIAL SERVICES AUTHORITY (MFSA)

Michael Caruana CENTRAL BANK OF MALTA

Laragh Cassar CAMILLERI CASSAR ADVOCATES

Nicolette Cassar CENTRAL BANK OF MALTA

Andrea Darmanin CAMILLERI CASSAR ADVOCATES

Kyle DeBattista CAMILLERI PREZIOSI Ariana Falzon

GVZH ADVOCATES

Martin Farrugia
BUILDING REGULATION OFFICE

Bettina Gatt GANADO ADVOCATES

Neville Gatt

Joseph Ghio FENECH & FENECH ADVOCATES

Steve Gingell PWC MALTA

Sandro Grech
SG MALTA LIMITED—
CORRESPONDENT OF RUSSELL
BEDFORD INTERNATIONAL

Karl Grech Orr

Stefan Grima BANK OF VALLETTA

Roberta Gulic Hammett
PWC MALTA

Edward Micallef WORLD EXPRESS LOGISTICS

Henri Mizzi CAMILLERI PREZIOSI Jesmond Pule CENTRAL BANK OF MALTA

Jude Schembri PWC MAITA

Pierre Theuma
MALTA ENTERPRISE

Amanda Vella GVZH ADVOCATES

Andrei Vella

CAMILLERI PREZIOSI

Luca Vella GVZH ADVOCATES

Andrew J. Zammit GVZH ADVOCATES

Alistair Zarb CENTRAL BANK OF MALTA

MARSHALL ISLANDS

MARSHALLS ENERGY COMPANY

Helkena Anni MARSHALL ISLANDS REGISTRY

Kenneth Barden
ATTORNEY-AT-LAW

William Brier MINISTRY OF PUBLIC WORKS

Tatyana E. Cerullo MARSHALL ISLANDS LAWYERS

Melvin Dacillo MINISTRY OF PUBLIC WORKS

Raquel De Leon MARSHALL ISLANDS SOCIAL SECURITY ADMINISTRATION

Anthony Frazier

Nathan Gaudio POLES, TUBLIN, STRATAKIS & GONZALEZ, LLP

Kenneth Gideon PII SHIPPING

Avelino R. Gimao Jr. MARSHALL ISLANDS SOCIAL SECURITY ADMINISTRATION

Dwight Heine

MARSHALL ISLANDS SOCIAL
SECURITY ADMINISTRATION

Don Hess COLLEGE OF THE MARSHALL ISLANDS

Jerry Kramer PACIFIC INTERNATIONAL, INC.

Philip Okney
OKNEY & HAMLIN

Dennis James Reeder REEDER & SIMPSON

Perry Rilang
ENVIRONMENTAL PROTECTION
AGENCY—MARSHALL ISLANDS

David M. Strauss ATTORNEY-AT-LAW

Itibo Tofinga MARSHALL ISLANDS TAX AUTHORITY

MAURITANIA

Mohamed Abdallahi Bellil L'OBSERVATOIRE MAURITANIEN DE LUTTE CONTRE LA CORRUPTION, JOURNALISTE CHERCHEUR EN COMMUNICATION ET GOUVERNANCE

Sid'Ahmed Abeidna SOGECO MAURITANIA Jemal Abde Nasser Ahmed DIRECTION GÉNÉRALE DES DOLIANES

Kane Aly GUICHET UNIQUE! MEF MAURITANIA

Mohamed Lemine Ould Babiye BANQUE CENTRALE DE MAURITANIE

Cheikh Abdellahi Ahmed Babou ETUDE MAÎTRE CHEIKH

ABDELLAH AHMED BABOU
Dieng Adama Boubou

BANQUE CENTRALE DE MAURITANIE

Mohamed Marouf Bousbe CABINET D'AVOCAT

Moulaye Ahmed Boussabou BANQUE CENTRALE DE MAURITANIE

Mohamed Cheikh Abdallah AFACOR—AUDIT FINANCE ASSISTANCE COMPTABLE ORGANISATION SARL

Brahim Ebety

Fadel Elaoune MINISTÈRE DES AFFAIRES ECONOMIQUES ET DU DÉVELOPPEMENT

Abdellahi Gah ETUDE GAH

Boumiya Hamoud LAWYER

Cheikhany Jules
CHEIKHANY JULES LAW OFFICE

Mohamed Koum Maloum BETEM INGENIERIES DE L'ENERGIE ET DE L'EAU

Hamed Limam CAISSE NATIONALE DE SECURITE SOCIALE

Moustapha Maouloud GUICHET UNIQUE/ MEF MAURITANIA

Bah Elbar M'beirik CHAMBRE COMMERCIALE AUPRÈS DE LA COUR D'APPEL DE NOUAKCHOTT

Abdou M'Bodj

Ould Med Yahya DIRECTION GÉNÉRALE DES DOMAINES ET DU PATRIMOINE DE L'ÉTAT

Mazar Mohamed Mahmoud Hmettou SOCIÉTÉ MAURITANIENNE D'ELECTRICITÉ (SOMELEC)

Oumar Mohamed Moctar AVOCATS MAURITANIE

Adil Morsad CABINET D'AVOCATS MORSAD

Mine Ould Abdoullah CABINET D'AVOCAT OULD ABDOULLAH

Ishagh Ould Ahmed Miské CABINET ISHAGH MISKE

M'Hamed Ould Bouboutt MINISTÈRE DES AFFAIRES ECONOMIQUES ET DU DÉVELOPPEMENT

Ahmed Salem Ould Bouhoubeyni CABINET BOUHOUBEYNI

Abdellahi Ould Charrouck ATELIER ARCHITECTURE ET DESIGN Mohamed Yeslem Ould El Vil RÉSEAU DES PETITES ET MOYENNES ENTREPRISES MAURITANIENNES

Moulaye El Ghali Ould Moulaye Ely AVOCAT

Ahmed Ould Radhi BANQUE CENTRALE DE MAURITANIE

Abdelkader Said

Aliou Sall ETUDE ME ALIOU SALL & ASSOCIÉS

Abdellahi Seyid UNION NATIONALE DU PATRONAT MAURITANIEN (UNPM)

Mohamed Yarguett MINISTÈRE DU PÉTROLE, DE L'ENERGIE ET DES MINES

MAURITIUS

SUPREME COURT

Daygarasen Amoomoogum MAURITIUS CHAMBER OF COMMERCE AND INDUSTRY

Zahra Auchoybur UTEEM CHAMBERS

Rasheed Aumjaud ALPINA TRADING LTD.

Keshav Beeharry MCB GROUP LIMITED

Khoushwant Bheem Singh NOTARY

Nazeer Ahmud Bhugaloo MORISON (MAURITIUS)

Valerie Bisasur
BLC ROBERT & ASSOCIATES
Deepti Bismohun

ENSAFRICA (MAURITIUS)
Nicolas Carcasse
DAGON INGENIEUR

CONSEIL LTÉE
Bernard Chan Sing
MAURITIUS NETWORK
SERVICES LTD.

Nushrut Chaumoo

D.P. Chinien CORPORATE AND BUSINESS REGISTRATION DEPARTMENT

Stephanie Chong Mei Lin Ah Tow

MCB GROUP LIMITED
Chandansingh Chutoori
VYYAASS CONSULTING

ENGINEER LTD.

Jessen Coolen

MCB GROUP LIMITED

Ravin Dajee BARCLAYS BANK

Afzal Delbar
CUSTOMS HOUSE
BROKERS ASSOCIATION

Jayesh Desai DESAI & ASSOCIATES LTD.

Shalinee Dreepaul-Halkhoree JURISTCONSULT CHAMBERS

Swaley Duman UNITED CARGO Amil Emandin

ASSOCIATION
PROFESSIONNELLE DES
TRANSITAIRES

Yannick Fok
EVERSHEDS SUTHERLAND
(MAURITIUS)

Poonam Geemul EVERSHEDS SUTHERLAND (MAURITIUS)

Gilbert Gnany
MCB GROUP LIMITED

Tilotma Gobin Jhurry
BANK OF MAURITIUS

Moorari Gujadhur MADUN GUJADHUR CHAMBERS

Gopaul Gupta VELOGIC LTD.

Arvin Halkhoree JURISTCONSULT CHAMBERS

Navindranath Jowaheer WASTEWATER MANAGEMENT AUTHORITY

Geetendra Singh Kim Currun PROPERTY DESIGN & MANAGEMENT CONSULTANTS LTD.

Thierry Koenig ENSAFRICA (MAURITIUS) Mylène Lai Yoon Him

MCB GROUP LIMITED

Anthony Leung Shing

PWC MAURITIUS

Benjamin Lowe
PWC MAURITIUS

Jayram Luximon
CENTRAL ELECTRICITY BOARD

Charles Gerard Maguitte ABC MOTORS

Antish Maroam ABAX CORPORATE SERVICES LTD.

Bala Moonsamy CMT INTERNATIONAL LTD.

Ramdas Mootanah ARCHITECTURE & DESIGN LTD.

Ashwin Mudhoo JURISTCONSULT CHAMBERS Loganayagan Munian

ARTISCO INTERNATIONAL
Khemila Narraidoo
JURISTCONSULT CHAMBERS

Preetam Narrayen COMPAGNIE MAURICIENNE DE TEXTILE

Nicholas Ng EVERSHEDS SUTHERLAND (MAURITIUS)

Daniel Ng Cheong Hin MAURITIUS CARGO COMMUNITY SERVICES LTD.

Lovendra Nulliah LOVENDRA NULLIAH LAWYER

Stéphanie Odayen JURISTCONSULT CHAMBERS

Jean Christophe Ohsan-Bellepeau

Nawsheen Oozeer BOARD OF INVESTMENT (MAURITIUS)

Renganaden Padayachy BANK OF MAURITIUS

Kessaven Payandi Pillay *UTEEM CHAMBERS* Hasanali Pirbhai *MADUN GUJADHUR*

CHAMBERS

Hornali Pirbhai FREEPORT OPERATORS ASSOCIATION

Daya Ragoo VELOGIC LTD.

Iqbal Rajahbalee BLC ROBERT & ASSOCIATES

Vivekanand Ramburun MRA CUSTOMS DEPARTMENT

Dhanraj Ramdin MAURITIUS REVENUE AUTHORITY

Jayshen Rammah MERITS CONSULTING ENGINEERS LTD.

Marie Annabelle Ribet JURISTCONSULT CHAMBERS

Nicolas Richard JURISTCONSULT CHAMBERS

Lilowtee Rjmunjoosery MEXA

André Robert BLC ROBERT & ASSOCIATES

Abdool Samad Sairally REGISTRAR GENERAL

Keeranlallsing Santokhee
CITY COUNCIL OF PORT LOUIS

Hurrydeo Seebchurrun CENTRAL ELECTRICITY BOARD

Geetanjali Seewoosurrun CENTRAL ELECTRICITY BOARD

Gilbert Seeyave BDO FINANCIAL SERVICES LTD.

Steven Sarangavany Sengayen STEVEN & ASSOCIATES LAW FIRM

Bhavish Sewraz JURISTCONSULT CHAMBERS

Yengambarum Soopramanien RAPID CARGO SERVICES LTD.

Sunjay Summun CENTRAL ELECTRICITY BOARD

Menzie Sunglee CENTRAL ELECTRICITY BOARD

Vidisha Vim Sunkur MADUN GUJADHUR CHAMBERS

Anshee Sunnassee PWC MAURITIUS

Tarveen Teeluck
PWC MAURITIUS

Dhanesswurnath Vikash

Thakoor BANK OF MAURITIUS Natasha Towokul-Jiagoo

JURISTAX

Muhammad R.C. Uteem

UTEEM CHAMBERS
Rachel Wan Wing Kai
ENSAFRICA (MAURITIUS)

Delphine Yeung Sik Yuen EVERSHEDS SUTHERLAND (MAURITIUS)

MEXICO

ARIZPE, VALDÉS & MARCOS ABOGADOS—SAN PEDRO GARZA GARCÍA

INSTITUTO REGISTRAL Y CATASTRAL DEL ESTADO DE NUEVO LEÓN

JUNTA LOCAL DE CONCILIACIÓN Y ARBITRAJE CIUDAD DE MÉXICO JUNTA LOCAL DE CONCILIACIÓN Y ARBITRAJE DE NUEVO LEON

NOTARÍA PÚBLICA 62

SECRETARIAT OF LABOUR AND SOCIAL WELFARE

Alejandro Aldrete Aguirre A2M ABOGADOS

Miguel Andrade Gómez ASOCIACIÓN MEXICANA DE AGENTES

José Manuel Arce Ruíz STANDARD GO

Carlos Argüelles González SANTAMARINA Y STETA SC

José Alejandro Astorga Hilbert INSTITUTO FEDERAL DE ESPECIALISTAS DE CONCURSOS MERCANTILES

Elsa Regina Ayala Gómez SECRETARÍA DE ECONOMÍA, DIRECCIÓN GENERAL DE NORMATIVIDAD MERCANTIL (RUG)

Jorge Barrero Stahl SANTAMARINA Y STETA SC

Reginaldo Berrones Mejorado ELECTRO CONSTRUCCIONES FALCÓN SA DE CV

Luis Horacio Bortoni Vazquez SECRETARIA DE DESARROLLO URBANO (SEDUE)— SECRETARIAT FOR URBAN DEVELOPMENT AND ECOLOGY

Lorena Bustamante Quiroz CREEL, GARCÍA-CUÉLLAR, AIZA Y ENRIQUEZ SC

Maria Fernanda Bustindui Nieblas INSTITUTO FEDERAL DE ESPECIALISTAS DE CONCURSOS MERCANTILES

Gilberto Calderon GALAZ, YAMAZAKI, RUIZ URQUIZA SC, MEMBER OF DELOITTE TOUCHE TOHMATSU LIMITED

Gabriela Calderón Güémez MINISTRY OF FINANCE

Adrian Martin Camacho Fernandez COMISIÓN FEDERAL DE FI ECTRICIDAD

Laura Campos WHITE & CASE SC

Tomás Cantú González CANTU ESTRADA Y MARTINEZ (CEM ABOGADOS)

Carlos Carbajal J.A. TREVIÑO ABOGADOS SA DE CV

Fernando Antonio Cardenas Gonzalez NOTARY PUBLIC #44

Lisa Carral F. SANTAMARINA Y STETA SC

Pedro Carreon PWC MEXICO

María Casas López BAKER MCKENZIE

Alexandra Cavazos BAKER MCKENZIE

Kathalina Chapa Peña CAF-SIAC CONTADORES

Ernesto Chávez INTERCONTINENTAL NETWORK SERVICES Carlos Chávez Alanís GALICIA ABOGADOS SC

Carlos A. Chávez Pereda J.A. TREVIÑO ABOGADOS SA DE CV

Rodrigo Conesa RITCH MUELLER, HEATHER Y NICOLAU. SC

Bruno Cordova

Rodrigo Cue Medina GOODRICH, RIQUELME Y ASOCIADOS

David Cuellar PWC MEXICO

Javier Curiel

MARTINEZ, ALGABA, DE HARO,
CURIEL Y GALVAN-DUQUE SC

Alfonso Curiel Valtierra BAKER MCKENZIE

Jorge de Presno BASHAM, RINGE Y CORREA, MEMBER OF IUS LABORIS

Franco Alberto Del Valle Prado DEL VALLE, PRADO Y FERNANDEZ, SC

Tracy Delgadillo Miranda J.A. TREVIÑO ABOGADOS SA DE CV

Felipe Dominguez MOORE STEPHENS OROZCO MEDINA SC

Dolores Enriquez
PWC MEXICO

David Escalante
KPMG CARDENAS DOSAL SC

Alejandro Escandon COMISIÓN FEDERAL DE ELECTRICIDAD

Isaura Natali Escobar Ávila DELEGACIÓN DE AZCAPOTZALCO

Miguel Espitia
BUFETE INTERNACIONAL

Victor Fernandez Sanchez COMISIÓN FEDERAL DE ELECTRICIDAD

Pedro Flores MOORE STEPHENS OROZCO MEDINA SC

Julio Flores Luna GOODRICH, RIQUELME Y ASOCIADOS

Juan Francisco Galarza PWC MEXICO

Manuel Galicia GALICIA ABOGADOS SC

Maria Antonieta Galvan Carriles TRIBUNAL SUPERIOR DE JUSTICIA DEL LA CIUDAD DE MÉXICO

Mauricio Gamboa TRANSUNION DE MEXICO SA SIC

Brenda Garcia PWC MEXICO

Jose Alberto Gonzalez

KPMG CARDENAS DOSAL SC

Ricardo Gonzalez Orta GALAZ, YAMAZAKI, RUIZ URQUIZA SC, MEMBER OF DELOITTE TOUCHE TOHMATSU LIMITED Antonio Gonzalez Rodriguez GALAZ, YAMAZAKI, RUIZ URQUIZA SC, MEMBER OF DELOITTE TOUCHE TOHMATSU LIMITED

Jose Gonzalez-Elizondo BAKER MCKENZIE

Alvaro Gonzalez-Schiaffino BASHAM, RINGE Y CORREA, MEMBER OF IUS LABORIS

Neftali Gracida Rescalvo NOTARIO NEFTALI GRACIDA

James Graham 3CT

Sergio Granados PWC MEXICO

Antonio Guerra Gomez GUERRA GOMEZ, ABOGADOS

Hugo Adolfo Gutierrez Flores SÁNCHEZ DEVANNY ESEVERRI SC

Luis Guzman GALAZ, YAMAZAKI, RUIZ URQUIZA SC, MEMBER OF DELOITTE TOUCHE TOHMATSU LIMITED

Yves Hayaux-du-Tilly NADER, HAYAUX & GOEBEL

Diego Hernández WHITE & CASE SC

F. Abimael Hernández SOLÓRZANO, CARVAJAL, GONZÁLEZ Y PÉREZ-CORREA SC

Sophia Huidobro RIVADENEYRA, TREVINO & DE CAMPO SC

Ivan Imperial
KPMG CARDENAS DOSAL SC

María Concepción Isoard Viesca RITCH MUELLER, HEATHER Y NICOLAU, SC

Jorge Jiménez RUSSELL BEDFORD MÉXICO—MEMBER OF RUSSELL BEDFORD INTERNATIONAL

Alejandro Juárez Liceaga C&JM LAW FIRM

Diana Juárez Martínez BAKER MCKENZIE

Adrian Kohlmann KOVA INNOVACIÓN

Alfredo Kupfer Dominguez SÁNCHEZ DEVANNY ESEVERRI SC

Josue Lee SORDO MADALENO AROUITECTOS

Ricardo León-Santacruz SÁNCHEZ DEVANNY ESEVERRI SC

Luis Leyva Martinez COMISIÓN NACIONAL BANCARIA Y DE VALORES

Eduardo Lobatón Guzmán

Carlos López Juárez GOODRICH, RIQUELME Y ASOCIADOS

Rogelio Lopez-Velarde LOPEZ VELARDE, HEFTYE Y SORIA SC

Jose Antonio Lozada Capetillo TRIBUNAL SUPERIOR DE JUSTICIA DEL LA CIUDAD DE MÉXICO Arturo Lozano Guerrero CANTU ESTRADA Y MARTINEZ (CEM ABOGADOS)

Gabriel Manrique RUSSELL BEDFORD MÉXICO—MEMBER OF RUSSELL BEDFORD INTERNATIONAL

José Antonio Marquez González NOTARY PUBLIC #2

Carlos Manuel Martinez PWC MEXICO

Gerardo Martínez RIVADENEYRA, TREVINO & DE CAMPO SC

Victor Hugo Núñez Martínez MEXICAN TAX ADMINISTRATION SERVICE (SAT)

Juan Sergio Alfonso Martínez González COMISIÓN FEDERAL DE FLECTRICIDAD

Fernando Martínez Villarreal SÁNCHEZ DEVANNY ESEVERRI SC

Mariana Maxinez GALAZ, YAMAZAKI, RUIZ URQUIZA SC, MEMBER OF DELOITTE TOUCHE TOHMATSI I I IMITED

Rodrigo Méndez Ayala CREEL, GARCÍA-CUÉLLAR, AIZA Y ENRIQUEZ SC

Carla E. Mendoza Pérez BAKER MCKENZIE

Juan Ángel Montalvo Nava COLEGIO DE INGENIEROS MECÁNICOS ELECTRICISTAS Y ELECTRÓNICOS DE NUEVO LEÓN (CIME-NL)

Angel Humberto Montiel Trujano TRIBUNAL SUPERIOR DE JUSTICIA DEL LA CIUDAD DE MÉXICO

Ignacio R. Morales Lechuga NOTARÍA 116

Guillermo Moran GALAZ, YAMAZAKI, RUIZ URQUIZA SC, MEMBER OF DELOITTE TOUCHE TOHMATSI I I MITED

Gustavo Morante
TORRES MORANTE SC

Emilio Rodriguez Muniz MEXICAN TAX ADMINISTRATION SERVICE (SAT)

Diana Muñoz Flor SECRETARÍA DE ECONOMÍA, DIRECCIÓN GENERAL DE NORMATIVIDAD MERCANTIL (RUG)

Jorge Narváez Hasfura BAKER MCKENZIE

Jesus Alberto Navarro Hernandez GRUPO DOVELA

Javier Luis Navarro Velasco BAKER MCKENZIE

Mario Neave GALAZ, YAMAZAKI, RUIZ URQUIZA SC, MEMBER OF DELOITTE TOUCHE TOHMATSU LIMITED

Pablo Nosti Herrera MIRANDA & ESTAVILLO SC Maria Olivares PWC MEXICO

Monica Ortegal COMISIÓN NACIONAL BANCARIA Y DE VALORES

María José Ortiz Haro GALICIA ABOGADOS SC

Luis Cartas Paredes MEXICAN TAX ADMINISTRATION SERVICE (SAT)

Sonia Paredes Sepúlveda PENA MOURET ABOGADOS SC

Victor Paz CAF-SIAC CONTADORES

Gabriel Peña Mouret
PENA MOURET ABOGADOS SC

Sergio Peña Zazueta TRANSUNION DE MEXICO SA SIC

Arturo Perdomo GALICIA ABOGADOS SC

Eduardo Perez Armienta MOORE STEPHENS OROZCO MEDINA SC

Luis Uriel Pérez Delgado GOODRICH, RIQUELME Y ASOCIADOS

José Jacinto Pérez Silva OPERADORA TERRA REGIA SA

Pablo Perezalonso Eguía RITCH MUELLER, HEATHER Y NICOLAU. SC

Fernando Pérez-Correa SOLÓRZANO, CARVAJAL, GONZÁLEZ Y PÉREZ-CORREA SC

Guillermo Piecarchio PMC LAW SC

José Piecarchic Cohen PMC LAW SC Gizeh Polo

CREEL, GARCÍA-CUÉLLAR, AIZA Y ENRIQUEZ SC

Francisco Puente Peña INSTALACIONES ELÉCTRICAS EN ALTA Y BAJA TENSIÓN ACEVEDO SA DE CV

David Eugenio Puente-Tostado SÁNCHEZ DEVANNY ESEVERRI SC

BUFETTE DE OBRAS, SERVICIOS Y SUMINISTROS SA DE CV Carolina Ramos Ballesteros

Manuel Ramos

MIRANDA & ESTAVILLO SC Juan Rebolledo Marquez Padilla MINISTRY OF FINANCE

Brindisi Reyes Delgado RITCH MUELLER, HEATHER Y NICOLAU, SC

Eduardo Reyes Díaz-Leal BUFETE INTERNACIONAL

Héctor Reyes Freaner BAKER MCKENZIE

Baldomero Riojas RUSELL BEDFORD MONTERREY S.C.

Claudia Ríos PWC MEXICO

Fernando Rivadeneyra RIVADENEYRA, TREVINO & DE CAMPO SC

Beatriz Robles
CAF-SIAC CONTADORES

Alba Rodriguez Chamorro COMISIÓN NACIONAL BANCARIA Y DE VALORES

Irazu Rodríguez Garza COMISIÓN FEDERAL DE ELECTRICIDAD

Julian Rodriguez Toffel NADER, HAYAUX & GOEBEL

Cecilia Rojas GALICIA ABOGADOS SC

Maria Eugenia Romero Torres MINISTRY OF FINANCE

Shaanty Rubio WHITE & CASE SC

Raúl Sahagun BUFETE INTERNACIONAL

Juan Pablo Sainz NADER, HAYAUX & GOEBEL

José Roberto Salinas SALINAS PADILLA, ROMAN ÁVILA & ASSOCIATES, LEGAL FIRM SC

Jorge Sanchez GALAZ, YAMAZAKI, RUIZ URQUIZA SC, MEMBER OF DELOITTE TOUCHE TOHMATSU LIMITED

Lucero Sánchez de la Concha BAKER MCKENZIE

Luis Sanchez Galguera GALAZ, YAMAZAKI, RUIZ URQUIZA SC, MEMBER OF DELOITTE TOUCHE TOHMATSU LIMITED

Cristina Sanchez Vebber

Cristina Sánchez-Urtiz MIRANDA & ESTAVILLO SC

Ricardo Sandoval Ortega COMISIÓN FEDERAL DE ELECTRICIDAD

María Esther Sandoval Salgado INSTITUTO FEDERAL DE ESPECIALISTAS DE CONCURSOS MERCANTILES

José Santiago GRUPO IMEV, SA DE CV

Monica Schiaffino Pérez LITTLER MEXICO

Pedro Strobl BASHAM, RINGE Y CORREA, MEMBER OF IUS LABORIS

Arturo Suárez

KPMG CARDENAS DOSAL SC

Diego Ivan Suarez Torres BAKER MCKENZIE

Juan Francisco Torres Landa Ruffo

HOGAN LOVELLS

Jaime A. Tovar Villegas

NOTARÍA 116
Jaime A. Treviño

J.A. TREVIÑO ABOGADOS

Alfonso Vargas

RITCH MUELLER, HEATHER Y NICOLAU, SC

Layla Vargas Muga GOODRICH, RIQUELME Y ASOCIADOS

Camilo Vazquez Lopez SANTAMARINA Y STETA SC

Denise Carla Vazquez Wallach SECRETARÍA DE ECONOMÍA, DIRECCIÓN GENERAL DE NORMATIVIDAD MERCANTIL (RUG) José Luis Vega Garrido GOODRICH, RIQUELME Y ASOCIADOS

Diego Velasco-Fuhrken GALICIA ABOGADOS SC

Carlos Velázquez de León BASHAM, RINGE Y CORREA, MEMBER OF IUS LABORIS

Enrique Lavin Velez MEXICAN TAX ADMINISTRATION SERVICE (SAT)

Claudio Villavicencio GALAZ, YAMAZAKI, RUIZ URQUIZA SC, MEMBER OF DELOITTE TOUCHE TOHMATSU I IMITED

Juan Pablo Villela Vizcaya CREEL, GARCÍA-CUÉLLAR, AIZA Y ENRIQUEZ SC

Judith A. Wilson BRYAN, GONZALEZ VARGAS & GONZALEZ BAZ SC

Antonio Zuazua KPMG CARDENAS DOSAL SC

MICRONESIA, FED. STS.

Marcelino Actouka POHNPEI UTILITIES CORPORATION

Nixon Anson POHNPEI UTILITIES CORPORATION

Kenneth Barden
ATTORNEY-AT-LAW

Lam Dang CONGRESS OF THE FSM

Erick Divinagracia RAMP & MIDA LAW FIRM

Wallet Elias POHNPEI STATE DEPARTMENT OF LANDS AND NATURAL RESOURCES

Mark Heath
MICRONESIA REGISTRATION
ADVISORS, INC.

Ronald Pangelinan A&P ENTERPRISES INC.

Sam Peterson POHNPEI EXPORT ASSOCIATION

Salomon Saimon MICRONESIAN LEGAL SERVICES CORPORATION

Donna Scheuring POHNPEI STATE ENVIRONMENTAL PROTECTION AGENCY

Nora Sigrah FSM DEVELOPMENT BANK

Mike Thomas

Joseph Vitt POHNPEI TRANSFER & STORAGE, INC.

MOLDOVA

NATIONAL COMMISSION FOR FINANCIAL MARKETS

Călin Bobuțac COBZAC & PARTNERS

Alexei Bosneaga MINISTRY OF REGIONAL DEVELOPMENT AND CONSTRUCTION

Valentina Chiper MINISTRY OF ECONOMY AND INFRASTRUCTURE Olesea Chirică PWC MOLDOVA

Ludmila Ciubaciuc PWC MOLDOVA

Daniel Cobzac COBZAC & PARTNERS

Valentin Cobzari INSIGMA-LUX

Anastasia Dereveanchina PWC MOLDOVA

Fernando Flano Fernandez ICS RED UNION FENOSA SA

Silviu Foca
BIROUL DE CREDIT—MOLDOVA

Ana Galus TURCAN CAZAC

Vasile Gherasim
POPA & ASSOCIATES

Jose Luis Gomes Pascual ICS RED UNION FENOSA SA

Ruslan Gonceariuc ICS RED UNION FENOSA SA

Victoria Goncearuc COBZAC & PARTNERS

Laurentiu Gorun

Silvia Grosu PWC MOLDOVA

Roman Ivanov VERNON DAVID & ASSOCIATES

Alexandru Leonte
MINISTRY OF ECONOMY
AND INFRASTRUCTURE

Andrei Lopusneac ICS RED UNION FENOSA SA

Mihail Lupascu MINISTRY OF ECONOMY AND INFRASTRUCTURE

Angela Matcov AGENCY OF LAND RELATIONS AND CADASTRE STATE ENTERPRISE CADASTRU

Mihaela Mitroi PWC ROMANIA

Nina Mudrea GORUN LAW FIRM

Alexandru Munteanu PWC MOLDOVA

Serghei Munteanu MINISTRY OF REGIONAL DEVELOPMENT AND CONSTRUCTION

Oxana Novicov NATIONAL UNION OF JUDICIAL OFFICERS

Vladimir Palamarciuc TURCAN CAZAC

Bodiu Pantelimon

SRL RECONSCIVIL

Carolina Parcalab

ACI PARTNERS LAW OFFICE

Vladimir Plehov

Igor Popa POPA & ASOCIATII LAWYERS

Dumitru Popescu PWC MOLDOVA

Irina Rotari
MINISTRY OF ECONOMY
AND INFRASTRUCTURE

Elena Sadovici Alexandru Savva

Victor Secrii

ASIST PROIECT

Tatiana Stavinschi PWC MOLDOVA

Liviu Surdu GLORINAL IMOBIL SRL

Lilia Tapu PWC MOLDOVA

Alexander Turcan TURCAN CAZAC

Carolina Vieru IM PAA SRL

Elena Vintea

COBZAC & PARTNERS

Vitalie Zama ASSOCIATE LAWYERS OFFICE NAGACEVSCHI & PARTNERS

MONGOLIA

Odgerel Amgalan MONLOGISTICS WORLDWIDE LLC

Dunnaran Baasankhuu MINTER ELLISON

Telenged Baast MONLOGISTICS WORLDWIDE LLC

Nandinchimeg Banzragch
TSOGT & NANDIN

Delgermaa Bataa NEW LOGISTICS LLC

Khulan Batbayar GTS ADVOCATES LLP

Dashzeveg Bat-Erdene DELOITTE

Munkhbayar Batkhuu ANDERSON AND ANDERSON LLP

Azzaya Batsuuri
ELECTROSETIPROJECT LLC

Solongo Battulga GTS ADVOCATES LLP

Altanduulga Bazarragchaa *UBEDN* Shairiibuu Boldoo

MINTER ELLISON

Bayar Budragchaa
ELC LLP ADVOCATES

David Buxbaum ANDERSON AND ANDERSON I I P

Tsendmaa Choijamts
PWC MONGOLIA

Khatanbat Dashdarjaa
ARLEX CONSULTING SERVICES

Zoljargal Dashnyam GTS ADVOCATES LLP

Tsendsuren Davaa INTERNATIONAL COOPERATION DIVISION CUSTOMS GENERAL ADMINISTRATION OF MONGOLIA

Otgontuya Davaanyam ANDERSON AND ANDERSON LLP

Uyanga del Sol

Onchinsuren Dendevsambuu DELOITTE

Gerel Enebish LEHMAN LAW MONGOLIA LLP

Tsolmonchimeg Enkhbat GTS ADVOCATES LLP Sanikhand Erdenebaatar

PWC MONGOLIA

Tuya Erdenechuluun LEHMAN LAW MONGOLIA LLP

Dulguun Gantumur MINTER ELLISON

Myagmarsuren Jambaldorj ANDERSON AND ANDERSON LLP

Enkhsaruul Jargalsaikhan GTS ADVOCATES LLP Saidolim Kodirov HEALY CONSULTANTS

GROUP PLC
Bat-Ulzii Lkhaasuren
MONSAR LLC

Azzaya Lkhachin PWC MONGOLIA

Amarjargal Lkhagvaa LEHMAN LAW MONGOLIA LLP

Ganzorig Luvsan UBEDN

Daniel Mahoney
MAHONEY LIOTTA LLP

Erdenedalai Odkhuu MELVILLE ERDENEDALAI (M&E) LLP

Ariuntuya Rentsen MAHONEY LIOTTA LLP

Mendsaikhan Rentsen
ARLEX CONSULTING SERVICES

Sebastian Rosholt MINTER ELLISON Scott Schlink MINTER ELLISON

Tumurkhuu Sukgbaatar

Ganbayar Surmaajav THE BANK OF MONGOLIA

Ganbagana Togtokhbayar

Narandalai Tsedevsuren THE BANK OF MONGOLIA

Ganzaya Tsogtgerel ANDERSON AND ANDERSON LLP

Dudgen Turbat THE BANK OF MONGOLIA

Khosbayar Zorig ARLEX CONSULTING SERVICES

MONTENEGRO

CEDIS

CUSTOMS ADMINISTRATION MONTENEGRO

ENERGY REGULATORY AUTHORITY OF MONTENEGRO

MINISTRY OF ECONOMY

Anja Abramovic PRELEVIĆ LAW FIRM Aleksandar Adamovic

PGS MONTENEGRO
Filip Aleksic

STUDIO FAADU Nikola Angelovski LAW OFFICE VUJAČIĆ

Jelena Bogetić

BDK ADVOKATI

Bojana Bošković MINISTRY OF FINANCE

Vanja Bošković *LAW OFFICE VUJAČIĆ* Dragoljub Cibulić

BDK ADVOKATI

Milan Dakic

Savo Djurović ADRIATIC MARINAS D.O.O.

Dragan Draca PRICEWATERHOUSECOOPERS CONSULTING D.O.O.

Veselin Dragićević CHAMBER OF ECONOMY OF MONTENEGRO, SECTOR FOR ASSOCIATIONS AND ECONOMIC DEVELOPMENT

Robin Gellately-Smith MONTENEGRO ARCHITECTS

Ana Jankov BDK ADVOKATI

Nada Jovanovic CENTRAL BANK OF MONTENEGRO

Milica Jovicevic
MONTENOMAX

Dražen Jurišić ARHITEKTONSKI ATELJE

Ana Krsmanović MINISTRY OF FINANCE

Nikola Martinović ADVOKATSKA KANCELARIJA

Milica Milanovic PRICEWATERHOUSECOOPERS CONSULTING D.O.O.

Nenad Pavličić PAVLIČIĆ LAW OFFICE

Novica Pesic PESIC & BAJCETA LAW OFFICE

Zorica Pesic Bajceta PESIC & BAJCETA LAW OFFICE

Luka Popović BDK ADVOKATI

Andrea Radonjanin MORAVČEVIĆ VOJNOVIĆ I PARTNERI IN COOPERATION WITH SCHOENHERR

Nina Radović MORAVČEVIĆ VOJNOVIĆ I PARTNERI IN COOPERATION WITH SCHOENHERR

Radovan Radulovic MONTENOMAX

Ivan Radulović MINISTRY OF FINANCE

Dražen Raičković FINANCEPLUS

Branka Rajicic

PRICEWATERHOUSECOOPERS

CONSULTING D.O.O.

Sead Salkovic FINANCEPLUS

Slaven Šćepanović SCEPANOVIC LAW OFFICE

Miljan Sestovic ASSOCIATION OF FREIGHT FORWARDERS

Tijana Simonović PRELEVIĆ LAW FIRM

Marko Tintor
CENTRAL BANK OF
MONTENEGRO

Luka Veljović MORAVČEVIĆ VOJNOVIĆ I PARTNERI IN COOPERATION WITH SCHOENHERR

Vera Vučelić Radunović HARRISONS SOLICITORS

Saša Vujačić LAW OFFICE VUJAČIĆ Tatjana Vujisevic MINISTRY OF SUSTAINABLE DEVELOPMENT AND TOURISM

Jelena Vujisić LAW OFFICE VUJAČIĆ

Djordje Zejak BDK ADVOKATI

Jelena Zelinčević HARRISONS SOLICITORS

MOROCCO

KETTANI LAW FIRM

Idriss Abou Mouslim
BHIRAT

Sidimohamed Abouchikhi CREDITINFO MAROC

Youssef Adouani YOUSSEF ADOUANI NOTAIRE

Abdelkrim Karim Adyel CABINET ADYEL

Abdelaziz Ahmani LYDEC

Medhi Alami *NEXANS*

Ali Alamri MOROCCAN CARGO PARTNER

Aishah Alkaff Amina Ammor

CREDITINFO MAROC Tariq Arif RENAULT MAROC

Redouane Assakhen CENTRE RÉGIONAL D'INVESTISSEMENT

Ekaterina Azizova HEALY CONSULTANTS GROUP PLC

Taoufik Azzouzi TAOUFIK AZZOUZI NOTAIRE

Fassi-Fihri Bassamat CABINET BASSAMAT & ASSOCIÉE

Mostafa Bayad CONSULTING MAINTENANCE ELEC

Nabil Belahcen CAGERE

Toufiq Benali MINISTÈRE DE L'URBANISME ET DE L'AMÉNAGEMENT DU TERRITOIRE

Jalal Benhayoun PORTNET SA

Azel-Arab Benjelloun

AGENCE D'ARCHITECTURE

D'URBANISME ET DE

DECORATION

Badria Benjelloun MINISTÈRE DE L'URBANISME ET DE L'AMÉNAGEMENT DU TERRITOIRE

Mohamed Benkhalid CAISSE NATIONALE DE SÉCURITÉ SOCIALE

Karim Benkirane ESPACE TRANSIT

Mohamed Benkirane BENKIRANE LAW FIRM

Mohamed Benkirane

Monsef Bentaibi

Meryem Benzakour CABINET D'AVOCATS MORSAD Ali Bougrine UGGC LAW FIRM

Bouchaib Chahi AGENCE NATIONALE DE LA CONSERVATION FONCIÈRE DU CADASTRE ET DE LA CARTOGRAPHIE (ANCFCC)

Abdallah Chater CENTRE RÉGIONAL D'INVESTISSEMENT

Abdelhafid Chentouf ABDELHAFID CHENTOUF

Anas Chorfi AGENCE MAROCAINE POUR LE DEVELOPPEMENT DE L'ENTREPRISE (AMDE)

Sayon Coulibaly ETUDE NOTARIALE HASSANE RAHMOUN

Merieme Diouri ETUDE DE NOTARIAT MODERNE

Nihma El Gachbour HAJJI & ASSOCIÉS

Soufiane El Khiati SYN

Tarik Elidrissi LYDEC

Hamid Errida ACCOUNTHINK MAROC SARLAU

Abderrafi Errouihane MINISTÈRE DE LA JUSTICE

Safia Fassi-Fihri BFR ASSOCIÉS Fahd Guasmi LYDEC

Simon Guidecoa

Kamal Habachi BAKOUCHI & HABACHI—HB LAW FIRM LLP

Amin Hajji HAJJI & ASSOCIÉS

Zohra Hasnaoui CABINET HHH AVOCATS

Mahmoud Hassen LAWYER

Ahmad Hussein CABINET HHH AVOCATS

Bahya Ibn Khaldoun UNIVERSITÉ M.V. SOUISSI RABAT

Younes Jalal TRANSIT JALAL

Yassir Khalil YASSIR KHALIL STUDIO

Houda Laalaj CHASSANY WATRELOT & ASSOCIÉS

Abdelatif Laamrani LAAMRANI LAW OFFICE

Hakim Lahlou LAHLOU-ZIOUI & ASSOCIÉS

Mhammed Lahlou ETUDE DE NOTARIAT MODERNE

Abdelaziz Lahrizi TTAM

Zineb Laraqui CABINET ZINEB LARAQUI

Amine Mahfoud

AMINE MAHFOUD NOTAIRE

Adil Morsad CABINET D'AVOCATS MORSAD

Ahmed Morsad CABINET D'AVOCATS MORSAD Ahmed Mouflih
ASSOCIATION MAROCAINE
DES PRODUCTEURS
ET PRODUCTEURS
EXPORTATEURS DE FRUITS
ET LÉGUMES (APEFEL)

Mohamed Oulkhouir CHASSANY WATRELOT & ASSOCIÉS

Abderrahim Outass FONCTION LIBÉRALE

Yannick Poulain
OIL ARGAN & OIL CACTUS BIO

Hassane Rahmoun ETUDE NOTARIALE HASSANE RAHMOUN

Morgane Saint-Jalmes

Ghalia Sebti AIT MANOS

Farhat Smail ADMINISTRATION DES DOUANES ET IMPÔTS INDIRECTS

Rachid Tahri ASSOCIATION DES FREIGHT FORWARDERS DU MAROC

Cathérine Taoudi SAFRAN ELECTRICAL & POWER

Rim Tazi LPA-CGR AVOCATS

Kenza Yamani CHASSANY WATRELOT & ASSOCIÉS

Amine Zniber ZNIBER AMINE NOTAIRE

Meryem Zoubir CHASSANY WATRELOT & ASSOCIÉS

MOZAMBIQUE

AUTORIDADE TRIBUTÁRIA DE MOÇAMBIQUE

BOLLORÉ TRANSPORT & LOGISTICS MOÇAMBIQUE

CÂMARA DOS DEPACHANTES ADUANEIROS DE MOÇAMBIQUE (CDA)

Amina Abdala TTA—SOCIEDADE DE ADVOGADOS, MEMBER OF PLMJ LEGAL NETWORK

Soraia Abdula SOCIEDADE DE DESENVOLVIMENTO DO PORTO DE MAPUTO (MPDC)

Florentina Virgílio Alberto FLORENTINA V. ALBERTO— DESPACHANTE ADUANEIRA

Karen Morais Aly VDA—VIEIRA DE ALMEIDA & ASSOCIADOS

Duarte Amaral da Cruz MC&A—SOCIEDADE DE ADVOGADOS RL

Luís Antunes LUFTEC—TÉCNICAS ELÉCTRICAS LDA

Ana Babo KPMG AUDITORES E CONSULTORES SA

Samuel Banze BANCO DE MOÇAMBIQUE

Gonçalo Barros Cardoso GUILHERME DANIEL & ASSOCIADOS

Ebrahim Bhikhá *LAWYER* Abubacar Calú ELECTROVISAO LDA

Eduardo Calú SAL & CALDEIRA, ADVOGADOS, LDA

Alexandra Carvalho Monjardino *ATTORNEY-AT-LAW*

Iracema Casimiro
MARROQUIM, NKUTUMULA,
MACIA & ASSOCIADOS—
SOCIEDADE DE ADVOGADOS

Helder Simao Cau FLORENTINA V. ALBERTO— DESPACHANTE ADUANEIRA

Liliana Chacon CGA—COUTO, GRAÇA E ASSOCIADOS, SOCIEDADE DE ADVOGADOS

Aulivio João Chambe GARP-CF GAMA AFONSO DESPACHANTE OFICIAL LDA

Madalena dos Anjos Chambul MADALENA DOS ANJOS CHAMBUL—DESPACHANTE ADUANEIRA, LDA.

Pedro Chilengue MOTT MACDONALD PDNA MOCAMBIQUE, LDA

Dixon Chongo
DIXON CHONGO &
ASSOCIADOS DESPACHANTES
ADIJANEIROS I DA

Pedro Couto CGA—COUTO, GRAÇA E ASSOCIADOS, SOCIEDADE DE ADVOGADOS

Paulino Cumbane DHL MOÇAMBIQUE

Avelar da Silva INTERTEK INTERNATIONAL LTD.

Guilherme Daniel GUILHERME DANIEL & ASSOCIADOS

Fabrícia de Almeida Henriques HENRIQUES, ROCHA & ASSOCIADOS (MOZAMBIQUE LEGAL CIRCLE ADVOGADOS)

Carla de Sousa FL&A—FERNANDA LOPES & ASSOCIADOS ADVOGADOS

Alferio Dgedge FL&A—FERNANDA LOPES & ASSOCIADOS ADVOGADOS

Fulgêncio Dimande MANICA FREIGHT SERVICES SARL

Abílio Sualé Mário Paulo Diole CGA—COUTO, GRAÇA E ASSOCIADOS, SOCIEDADE DE ADVOGADOS

Yara Dos Santos CONSELHO MUNICIPAL DE MAPUTO

Teresa Empis Falcão

VDA—VIEIRA DE ALMEIDA

& ASSOCIADOS

Ahmad Essak PWC MOZAMBIQUE

Ivan Fernandes DIXON CHONGO & ASSOCIADOS DESPACHANTES ADUANEIROS LDA

Osvaldo Fernandes
INTERTEK INTERNATIONAL LTD.

Vanessa Fernandes CGA—COUTO, GRAÇA E ASSOCIADOS, SOCIEDADE DE ADVOGADOS

Telmo Ferreira CGA—COUTO, GRAÇA E ASSOCIADOS, SOCIEDADE DE ADVOGADOS

Maria Fatima Fonseca MAPUTO CITY COURT (COMMERCIAL CHAMBER)

Kheyser Gafur GAFUR, GOVAN & ASSOCIADOS—SOCIEDADE DE ADVOGADOS

Aline Gama Afonso GARP-CF GAMA AFONSO DESPACHANTE OFICIAL LDA

Tania Gemuce FLORENTINA V. ALBERTO— DESPACHANTE ADUANEIRA

Venâncio Victor Gonemoda LBH MOÇAMBIQUE

Nipul K. Govan GAFUR, GOVAN & ASSOCIADOS—SOCIEDADE DE ADVOGADOS

Jorge Graça CGA—COUTO, GRAÇA E ASSOCIADOS, SOCIEDADE DE ADVOGADOS

Abdul Satar Hamid BDO MOZAMBIQUE

Zara Jamal

Adriano João PWC MOZAMBIQUE

Francisco João Inroga ELECTRICIDADE DE MOÇAMBIQUE E.P.

Pais Juma CONSELHO MUNICIPAL DE MAPUTO

Katia Jussub CM&A—CARLOS MARTINS & ASSOCIADOS

Gimina Langa SAL & CALDEIRA, ADVOGADOS, LDA

Rui Loforte CGA—COUTO, GRAÇA E ASSOCIADOS, SOCIEDADE DE ADVOGADOS

Fernanda Lopes FL&A—FERNANDA LOPES & ASSOCIADOS ADVOGADOS

Mara Lopes HENRIQUES, ROCHA & ASSOCIADOS (MOZAMBIQUE LEGAL CIRCLE ADVOGADOS)

Osório Lucas SOCIEDADE DE DESENVOLVIMENTO DO PORTO DE MAPUTO (MPDC)

Eugénio Luis BANCO DE MOÇAMBIQUE

Rosario da Silva Macajo FLORENTINA V. ALBERTO— DESPACHANTE ADUANEIRA

Yussuf Mahomed KPMG AUDITORES E CONSULTORES SA

lsaac Mangue LBH MOÇAMBIQUE

Élia dos Reis Manhiça ÉLIA REIS LDA—DESPACHANTE ADUANEIRO Simeão Ernesto Manhiça GARP-CF GAMA AFONSO DESPACHANTE OFICIAL LDA

Crescencio Maposse
ARCUS CONSULTORES LTDA

Duarte Marques da Cruz MC&A—SOCIEDADE DE ADVOGADOS RL

Vítor Marques da Cruz MC&A—SOCIEDADE DE ADVOGADOS RL

Stayleir Marroquim MARROQUIM, NKUTUMULA, MACIA & ASSOCIADOS— SOCIEDADE DE ADVOGADOS

Carlos Martins CM&A—CARLOS MARTINS & ASSOCIADOS

João Martins PWC MOZAMBIQUE

Tiago Martins TRANSITEX GLOBAL LOGISTICS OPERATIONS PTY. LTD.

João Mayer Moreira VDA—VIEIRA DE ALMEIDA & ASSOCIADOS

Ester Fátima Ngove Muchope MADALENA DOS ANJOS CHAMBUL—DESPACHANTE ADUANEIRA, LDA.

Junaide Mussa DIXON CHONGO & ASSOCIADOS DESPACHANTES ADUANEIROS LDA

Tejas Nataraj DP WORLD MAPUTO

Angelino Nhacalangue GARP-CF GAMA AFONSO DESPACHANTE OFICIAL LDA

llidio Nhamahango BDO MOZAMBIQUE

Daisy Nogueira CGA—COUTO, GRAÇA E ASSOCIADOS, SOCIEDADE DE ADVOGADOS

Joaquim Oliveira INTERTEK INTERNATIONAL LTD.

Diana Ramalho SAL & CALDEIRA, ADVOGADOS, LDA

Mozer Rolando LBH MOÇAMBIQUE

Tânia Santhim SAL & CALDEIRA, ADVOGADOS, LDA

Xavier Sicanso FL&A—FERNANDA LOPES & ASSOCIADOS ADVOGADOS

Hector Sousa TIBA GROUP MOZAMBIQUE

Mário Sumburane J.FAIFE—DESPACHANTE ADUANEIRO

Acacio Tembe MOTT MACDONALD PDNA MOÇAMBIQUE, LDA

Cândido Timana RÖHLIG-GRINDROD MOÇAMBIQUE LDA

Gabriel Timana RÖHLIG-GRINDROD MOÇAMBIQUE LDA

Leonardo Uamusse ELECTRICIDADE DE MOÇAMBIQUE E.P. Liana Utxavo MANICA FREIGHT SERVICES SARL

Cesar Vamos Ver SAL & CALDEIRA, ADVOGADOS, LDA

Joaquim Vilanculos SAL & CALDEIRA, ADVOGADOS, LDA

MYANMAR

AGX LOGISTICS MYANMAR CO. LTD.

DEPARTMENT OF AGRICULTURAL LAND MANAGEMENT AND STATISTICS

RÖDL & PARTNER CO. LTD.

Mar Mar Aung DFDL Thida Aye

DFDI

DFDL
Kate Baillie

ASSOCIATES LIMITED
Jaime Casanova

Thomas Chan KPMG (ADVISORY) MYANMAR LTD.

Sher Hann Chua TILLEKE & GIBBINS MYANMAR LTD.

Paul Cornelius PRICEWATERHOUSECOOPERS MYANMAR CO. LTD.

Suk Peng Ding PRICEWATERHOUSECOOPERS MYANMAR CO. LTD.

William Greenlee DFDL

Henri-Frédéric Hibon DFDL

Daw Hlaing Maw Oo YANGON CITY DEVELOPMENT COMMITTEE

Ayush Jhunjhunwala ALLEN & GLEDHILL LLP

Lee Jun Yee ALLEN & GLEDHILL LLP

Nay Myo Myat Ko CARE FREIGHT SERVICES LTD.

U Nyein Kyaw *RAJAH & TANN LLP*

Alan Laichareonsup TILLEKE & GIBBINS

Tin Latt

JLPW LEGAL SERVICES

Ahlonn Maung DFDL

Myo Min

Ong Minn U. MYANMAR GLOBAL LAW FIRM

Cho Cho Myint INTERACTIVE CO. LTD.

Mya Myint Zu

Win Naing WIN & CHO LAW FIRM

Minn Naing Oo ALLEN & GLEDHILL LLP

Tin Nwe Soe SUPREME COURT OF THE UNION Geraldine Oh
ZICO LAW MYANMAR LIMITED

Hla Oo GOOD BROTHERS MACHINERY CO. LTD.

Nwe Oo TILLEKE & GIBBINS MYANMAR LTD.

Sebastian Pawlita
LINCOLN LEGAL SERVICES
(MYANMAR) LTD.

May Phyo Kin MYANMAR GLOBAL LAW FIRM

Key Pwint Phoo Wai
CARE FREIGHT SERVICES LTD.

Nada Songsasen TILLEKE & GIBBINS MYANMAR LTD.

Priyank Srivastava ALLEN & GLEDHILL LLP

Phyo May Thaw PRICEWATERHOUSECOOPERS MYANMAR CO. LTD.

Yuwadee Theanngarm TILLEKE & GIBBINS MYANMAR LTD.

Danyel Thomson DFDL (THAILAND) LIMITED

Aung Thu Htoon ZEYA & ASSOCIATES CO. LTD.

Zaw Thura SUPREME COURT OF THE UNION

Zeya Thura Mon ZEYA & ASSOCIATES CO. LTD.

Thuzar Tin ZICO LAW MYANMAR LIMITED

Lucy Wayne LUCY WAYNE & ASSOCIATES LIMITED

Htut Khaung Win YANGON CITY DEVELOPMENT COMMITTEE

Zaw Win YANGON CITY DEVELOPMENT COMMITTEE

Cho Cho Wynn Ko Ko Ye' Lwin

Kyaw Ye Tun

MINISTRY OF FINANCE
Khin 7aw

ZEYA & ASSOCIATES CO. LTD.

NAMIBIA

ELLIS SHILENGUDWA Gino Absai

KPMG ADVISORY SERVICES (NAMIBIA) PTY. LTD.

Joos Agenbach KOEP & PARTNERS

Tiaan Bazuin NAMIBIAN STOCK EXCHANGE

Adeline Beukes STANDARD BANK NAMIBIA LIMITED

Daneale C. Beukes ENGLING, STRITTER & PARTNERS

Clifford Bezuidenhout ENGLING, STRITTER & PARTNERS

Benita Blume H.D. BOSSAU & CO. Chris Brandt CHRIS BRANDT & ASSOCIATES

Elysia Brits BANK WINDHOEK

Stephanie Busch ENSAFRICA

Marjorie Claasen BANK WINDHOEK LTD.

Myra Craven

Carla da Silva BANK WINDHOEK LTD.

Marcha Erni TRANSUNION Ismeralda Hangue

Ismeralda Hangue DEEDS OFFICE

Denis Hyman PWC NAMIBIA

Jerome John Gaya FISHER, QUARBY & PFEIFER

Gert Kandinda

Frank Köpplinger KÖPPLINGER BOLTMAN

Norbert Liebich
TRANSWORLD CARGO
PTY LTD

Anneri Lück

Prisca Mandimika MINISTRY OF LAND REFORM

John Mandy MMM CONSULTANCY

Marie Mandy MMM CONSULTANCY

Memory Mbai

KPMG ADVISORY SERVICES
(NAMIBIA) PTY. LTD.

lan McLaren
INVESTMENT TRUST COMPANY

Johan Nel PWC NAMIBIA

Deidre Nels
INVESTMENT TRUST COMPANY

Tim Parkhouse
NAMIBIAN EMPLOYER'S
FEDERATION

Frank Sauerbach DEUTSCHE GESELLSCHAFT FÜR INTERNATIONALE ZUSAMMENARBEIT (GIZ)

Andre Swanepoel DR. WEDER, KAUTA & HOVEKA INC.

Hugo Van den Berg KOEP & PARTNERS

Nevadia van Zyl DR. WEDER, KAUTA & HOVEKA INC.

NFPAI

Lalit Aryal

LA & ASSOCIATES CHARTERED

ACCOUNTANTS

Lokendra Ayer JKK AND ASSOCIATES

Narayan Bajaj

Jaya Raj Bhandari NEPAL ELECTRICITY AUTHORITY

Pratistha Bhandari PIONEER LAW ASSOCIATES

Komal Chitracar K.B. CHITRACAR & CO. BM Dhungana
B&B ASSOCIATES—
CORRESPONDENT OF RUSSELL
BEDFORD INTERNATIONAL

Sarita Duwal JKK AND ASSOCIATES

Suraj Guragain LA & ASSOCIATES CHARTERED ACCOUNTANTS

Rabin K.C.

CORPORATE LAW ASSOCIATES

Shreedhar Kapali SHANGRI-LA FREIGHT PVT. LTD.

Jha Kaushlendra JKK AND ASSOCIATES

Jagat Bahadur Khadka NEPAL SHIPPING & AIR LOGISTICS PVT. LTD.

Gourish K. Kharel KTO INC.

Edward Koos

Tek Narayan Kunwar MAKWANPUR DISTRICT COURT

Amir Maharjan SAFE CONSULTING ARCHITECTS & ENGINEERS PVT. LTD.

Pradip Maharjan AGRO ENTERPRISE CENTRE (FNCCI)

Ashok Man Kapali SHANGRI-LA FREIGHT PVT. LTD.

Matrika Niraula

NIRAULA LAW CHAMBER & CO.

Tilak Bikram Pandey PIONEER LAW ASSOCIATES

Usha Pandey PRADHAN, GHIMIRE & ASSOCIATES

Sewa Pathak

Dev Raj Paudyal UNIVERSITY OF SOUTHERN QUEENSLAND

Sabana Poudel PIONEER LAW ASSOCIATES

Devendra Pradhan PRADHAN, GHIMIRE & ASSOCIATES

Kusum Shrestha

P. L. Shrestha EVERGREEN CARGO SERVICES PVT. LTD.

Prashanna Shrestha PRADHAN, GHIMIRE & ASSOCIATES

Rajeshwor Shrestha SINHA VERMA LAW CONCERN

Sudheer Shrestha Suman Lal Shrestha H.R. LOGISTIC PVT. LTD.

Ram Chandra Subedi APEX LAW CHAMBER

Mahesh Kumar Thapa SINHA VERMA LAW CONCERN

NETHERLANDS

ABN AMRO BANK NV ALLEN & OVERY LLP

Joost Achterberg KENNEDY VAN DER LAAN

Maarten Appels VAN DOORNE NV

Janine Bender KADASTER, LAND REGISTRATION & GEOGRAPHY Ruud Berndsen

Mieke Bestebreurtje VAN DEN HERIK & VERHULST ADVOCATEN

Reint Bolhuis

AKD LAWYERS, CIVIL LAW

NOTARIES & TAX LAWYERS

Matthijs Bolkenstein EVERSHEDS SUTHERLAND NETHERLANDS BV

Jurriën Boon
ALLARD ARCHITECTURE

Roland Brandsma PWC NETHERLANDS

Ate Bremmer KENNEDY VAN DER LAAN

Mirjam de Blecourt BAKER MCKENZIE AMSTERDAM NV

Margriet de Boer JUST LITIGATION ADVOCATUUR BV

Wyneke de Gelder PWC NETHERLANDS

Taco de Lange AKD LAWYERS, CIVIL LAW NOTARIES & TAX LAWYERS

Pete De Reeveur ALLARD ARCHITECTURE

Rolef de Weijs HOUTHOFF BURUMA

Marc Diepstraten PWC NETHERLANDS

Sharon Edoo EVERSHEDS SUTHERLAND NETHERLANDS BV

Frank Heijmann CUSTOMS ADMINISTRATION OF THE NETHERLANDS

Jan Hockx *LEXENCE*

Mick Hurks HÖCKER ADVOCATEN

Leon Kanters
KPMG NETHERLANDS

llse Kersten BAKER MCKENZIE AMSTERDAM NV

Marcel Kettenis PWC NETHERLANDS

Edwin M.A.J. Kleefstra STOLP+KAB ADVISEURS EN ACCOUNTANTS BV

Lisa Kloot LEEMAN VERHEIJDEN HUNTJENS ADVOCATEN

Andrej Kwitowski AKADIS BV

Lucas Lustermans EVERSHEDS SUTHERLAND NETHERLANDS BV

Danique Meijer HVK STEVENS LEGAL BV

Gert Mulder GROENTENFRUIT HUIS

Sharon Neven PWC NETHERLANDS

Hugo Reumkens

Miranda Roijers-Melger PWC NETHERLANDS

Jan Willem Schenk HVK STEVENS LEGAL BV Maaike Sips PWC NETHERLANDS

Liesbeth Slappendel TLN-FENEX

Manon Ultee
PWC NETHERLANDS

Gert-Jan van Gijs VAT LOGISTICS (OCEAN FREIGHT) BV

Toni van Hees STIBBE

Job van Hooff STIBBE

Jasper van Hulst HÖCKER ADVOCATEN

Wies van Kesteren DE BRAUW BLACKSTONE WESTBROEK

IJsbrand Van Straten STIBBE

Vanessa Vijn STICHTING BUREAU KREDIET REGISTRATIE

Jacques Vos KADASTER, LAND REGISTRATION & GEOGRAPHY

Reinout Vriesendorp DE BRAUW BLACKSTONE WESTBROEK

Stephan Westera LEXENCE

Marcel Willems FIELDFISHER NV

Bianco Witjes

LIANDER

Christiaan Zijderveld HOUTHOFF BURUMA

NEW ZEALAND

INLAND REVENUE DEPARTMENT

Mo Al Obaidi HESKETH HENRY LAWYERS

Wendy Maree Alexander SMITH AND PARTNERS

Tim Allen
WEBB HENDERSON

Stuart Baxter

Michael Brosnahan
MINISTRY OF BUSINESS,
INNOVATION & EMPLOYMENT

Daniel Brunt NEW ZEALAND CUSTOMS SERVICE

Paul Chambers ANDERSON CREAGH LAI LIMITED

Philip Coombe PANALPINA WORLD TRANSPORT LLP

Robyn Cox
MINISTRY OF BUSINESS,
INNOVATION & EMPLOYMENT

George Culver PWC NEW ZEALAND

Matthew Curtis

Matthew Davie BELL GULLY

Cory Dixon
PWC NEW ZEALAND

Igor Drinkovic MINTER ELLISON RUDD WATTS Ashton Dunn ASTECH ELECTRICAL LTD.

Jonathan Embling
MINTER ELLISON RUDD WATTS

Alexandra Flaus
WEBB HENDERSON

Michael Gartshore WEBB HENDERSON

lan Gault

BELL GULLY

Tony Gault

Syvaie Ghamry
MINTER ELLISON RUDD WATTS

Craig Harris LAND INFORMATION NEW ZEALAND

PWC NEW ZEALAND

Lucy Harris SIMPSON GRIERSON, MEMBER OF LEX MUNDI

James Hawes SIMPSON GRIERSON, MEMBER OF LEX MUNDI

Matthew Kersey
RUSSELL MCVEAGH

Samantha Knott RUSSELL MCVEAGH

Kate Lane
MINTER ELLISON RUDD WATTS

Michael Langdon
MINTER ELLISON RUDD WATTS

Annaliese McIntyre
WEBB HENDERSON

Andrew Minturn QUALTECH INTERNATIONAL LTD.

Phillipa Muir SIMPSON GRIERSON, MEMBER OF LEX MUNDI

Robert Muir LAND INFORMATION NEW ZEALAND

Mihai Pascariu

MINTER ELLISON RUDD WATTS

Jose Paul

AUCKLAND CITY COUNCIL

Marcus Playle RUSSELL MCVEAGH

David Quigg QUIGG PARTNERS

Silvana Schenone
MINTER ELLISON RUDD WATTS

Peter Smith SMITH AND PARTNERS

Andrew Tetzlaff
SIMPSON GRIERSON,
MEMBER OF LEX MUNDI

Ben Upton
SIMPSON GRIERSON,
MEMBER OF LEX MUNDI

Simon Vannini Jordan Yates PWC NEW ZEALAND

NICARAGUA

ASOCIACIÓN NICARAGÜENSE DE AGENTES NAVIERAS

CARRION CRUZ CONSTRUCCIONES

ESTUDIO JURÍDICO ADUANERO

Ana Victoria Abea Gómez

Guillermo Abella

Samantha Aguilar LATAMLEX NICARAGUA

Yara Valesia Alemán Sequeira ARIAS LAW

Cristhian Julissa Altamirano Tórres CETREX

Bernardo Arauz BAUTRANS & LOGISTICS

Guillermo Areas Cabrera BDGROUP

Alfredo Artiles KPMG

Soledad Balladares
SUPERINTENDENCIA DE BANCOS

Ana Carolina Baquero Urroz LATIN ALLIANCE

Minerva Adriana Bellorín Rodríguez

ACZÁLAW
Flavio Andrés Berríos Zepeda
MULTICONSULT & CIA LTDA

Yaser Bonilla MOLINA Y ASOCIADOS

Orlando Cardoza BUFETE JURIDICO OBREGON Y ASOCIADOS

Juan Carvajal *PRONICARAGUA*

Diana Fonseca ARIAS LAW

Luis Fuentes Balladares ARQUITECTURA FUENTES

Terencio Garcia Montenegro GARCÍA & BODÁN

Kassandra Gómez Pineda PRONICARAGUA

Maryeling Suyen Guevara Sequeira *ARIAS LAW* Federico Gurdian

GARCÍA & BODÁN Eduardo Gutierrez PACHECO COTO

Gerardo Hernandez CONSORTIUM LEGAL

Rodrigo Ibarra Rodney ARIAS LAW

Myriam Jarquín IPRA-CINDER Eduardo Lacayo

TRANSUNION
Tiffany Lam
WHITE & CASE

Ramon Lopez PWC NICARAGUA Leonardo José Maldonado

ARIAS LAW Sara Mayorga Díaz

González

ARIAS LAW Maria Ofelia Medina Cortéz

GARCÍA & BODÁN

Jose Ivan Mejia Miranda

GARCÍA & BODÁN

Xiomara Mena

Soraya Montoya Herrera MOLINA & ASOCIADOS CENTRAL LAW

Jeanethe Morales Núñez SUPERINTENDENCIA DE BANCOS Tania Muñoz

Luis Murillo REX CARGO NICARAGUA SA

Dania Navarrete GARCÍA & BODÁN

Jose René Orúe Cruz

Silvio Guillermo Otero Quiroz GLOBALTRANS INTERNACIONAL

Ivania Lucía Paguaga Cuadra ARIAS LAW

Rosa Catalina Pérez Montero ARIAS LAW

Alonso Porras
PACHECO COTO

Olga Renee Torres LATIN ALLIANCE

Yader Oswaldo Reyes Membreno GRUPO VESTA

Erwin Rodriguez PWC NICARAGUA

Patricia Rodríguez MULTICONSULT & CIA LTDA

Paúl Rodríguez GARCÍA & BODÁN

Alfonso José Sandino Granera CONSORTIUM LEGAL

Naimeh Suárez BUFETE JURIDICO OBREGON Y ASOCIADOS

Rodrigo Taboada

CONSORTIUM LEGAL

Carlos Taboada Rodríguez CONSORTIUM LEGAL

Diógenes Velásquez V. ACZALAW

Carlos Zarruk
PRONICARAGUA

NIGER

BCEAO

CREDITINFO VOLO

FIDUCIAIRE CONSEILS ET AUDIT

MINISTÈRE DE L'ENERGIE

PROJET SÉCURITÉ DES INSTALLATIONS ELECTRIQUES INTÉRIEURES AU NIGER (SIEIN)

Kassoum Abarry VILLE DE NIAMEY

Harouna Soungaize Abdoul Razak MAISON DE L'ENTREPRISE NIGER

Daouda Adamou OFFICE NOTARIAL AHD

Sidi Sanoussi Baba Sidi CABINET D'AVOCATS SOUNA-COULIBALY

Issouf Baco SOCIÉTÉ NIGÉRIENNE DE TRANSIT (NITRA)

Moussa Bola PROJET DE DÉVELOPEMENT DES EXPORTATIONS DES MARCHÉS AGRO-SYLVO-PASTORAUX (PRODEX)

Amadou Boukar CELLULE D'ANALYSE DES POLITIQUES PUBLIQUES ET SUIVI DE L'ACTION GOUVERNEMENTALE Mohamed Amadou Boukar ETUDE DE MAÎTRE MOHAMED AMADOU BOUKAR

Moustapha Boukari CABINET BOUKARI

Moussa Coulibaly
CABINET D'AVOCATS
SOUNA-COULIBALY

Moussa Dantia MAISON DE L'ENTREPRISE NIGER Abdou Djando

FMTFF

Mai Moussa Elhadji Basshir TRIBUNAL DE GRANDE INSTANCE HORS CLASSE DE NIAMEY

Boureïma Fodi CABINET D'AVOCATS SOUNA-COULIBALY

Abder Rhamane Halidou Abdoulaye CHAMBRE NATIONALE DES NOTAIRES DU NIGER

Souley Hammi Illiassou CABINET KOUAOVI

Abdou Hima PROJET DE DÉVELOPEMENT DES EXPORTATIONS DES MARCHÉS AGRO-SYLVO-PASTORAUX (PRODEX)

Diori Maïmouna Idi Malé LAITIÈRE DU SAHEL SARL

Ali Idrissa Sounna TOUTELEC NIGER SA

Aboubacar Iro

Moustapha Issaka Wakasso DIRECTION GÉNÉRAL DES IMPÔTS

Boube Issouf
NEGOCE INTERNATIONAL NIGER

Elh. Moustapha Kadri SAFIE/NIGER OIGNON IMPORT—EXPORT

Bernar-Oliver Kouaovi CABINET KOUAOVI

Boubacar Nouhou Maiga

Barhoumi Maliki
CHAMBRE DE COMMERCE

ET D'INDUSTRIE DU NIGER
Aly Mamadou Ousmane
MINISTÈRE DU COMMERCE

ET DE LA PROMOTION DU SECTEUR PRIVÉ Sabiou Mamane Naissa TRIBUNAL DE COMMERCE

DE NIAMEY
Mamane Sani Manane
BUREAU D'ETUDES

BALA & HIMO

Ali Moctar

Ali Moctar
CHAMBRE DES
NOTAIRES DU NIGER
Sadou Mounkaila

HASKÉ SOLAIRE Yayé Mounkaïla CABINET D'AVOCATS MOUNKAILA-NIANDOU

Ibrahim Mounouni BUREAU D'ETUDES BALA & HIMO

Daouda Moussa CHAMBRE DE COMMERCE ET D'INDUSTRIE DU NIGER Arielle Razafimahefa JOHN W. FFOOKS & CO.

Ousseini Zika Saidou DIRECTION DE FISCALITE FONCIERE ET CADASTRALE

Harouna Saidou Yaye OFFICE NOTARIAL AHD

Abdou Moussa Sanoussi ENGE

Idrissa Tchernaka SCPA LBTI & PARTNERS Wouro Yahia

SCPA LBTI & PARTNERS
Tinni Younoussa

Tinni Younoussa BATE INTERNATIONAL

Djibrilla Ali Zourkaleïni Maïga SONGHOY ARTS

NIGERIA

NIGERIAN MARITIME ADMINISTRATION & SAFETY AGENCY

Patrick Abah LATEEF O. FAGBEMI SAN & CO.

ljeoma Abalogu GBENGA BIOBAKU & CO.

Lateefah Abdulkareem LATEEF O. FAGBEMI SAN & CO.

Bala Abdullahi BANK OF AGRICULTURE

Fariha Abdullahi DIKKO AND MAHMOUD SOLICITORS AND ADVOCATES

Mohammed K. Abdulsalam *GITRAS LTD.*

Innocent Abidoye NNENNA EJEKAM ASSOCIATES

Michael Abiiba BANWO & IGHODALO

Lemea Abina PRIMERA AFRICA LEGAL

Oluseyi Abiodun Akinwunmi AKINWUNMI & BUSARI LEGAL PRACTITIONERS

Theophilus Abolarin AKINWUNMI & BUSARI LEGAL PRACTITIONERS

Zainab Abolarin CRC CREDIT BUREAU LIMITED

Faith Aboyeji BABALAKIN & CO.

Alhaji Garba Abubakar CORPORATE AFFAIRS COMMISSION

Akinbiyi Abudu FY

Peter Adaji CORPORATE AFFAIRS COMMISSION

Bashir H. Adamu DESIGN PLUS

Oluwatomiwa Adedayo-Salau AKINWUNMI & BUSARI LEGAL PRACTITIONERS

Busayo Adedeji BLOOMFIELD LAW PRACTICE

Opeyemi Adediran *ALIANT LAW*

Joseph Adegbite NIGERIAN PORTS AUTHORITY

Kunle Adegbite
CANAAN SOLICITORS

Olabode Adegoke BLOOMFIELD LAW PRACTICE Steve Adehi STEVE ADEHI AND CO.

Olufunke Adekoya ÆLEX LEGAL PRACTITIONERS & ARBITRATORS

Adetola Adeleke CROWNCOURT ATTORNEYS

Green Ademola
OLAM NIGERIA

Esther Adeniji BANWO & IGHODALO

Ademola Adesalu CRC CREDIT BUREAU LIMITED

Taiwo Adeshina JACKSON, ETTI & EDU

Adedayo Adesina OYEWOLE & ADESINA

Tosin Adesina KPMG

Adebayo Adetomiwa
MATRIX SOLICITORS

Mary Adey
DIKKO AND MAHMOUD
SOLICITORS AND ADVOCATES

Agbolade Adeyemi
UDO UDOMA & BELO-OSAGIE

Oluwatodimu Adeyemi PRIMERA AFRICA LEGAL

Albert Adu ALLIANCE LAW FIRM

Nosa Afe LOGISTIQ XPEDITORS LIMITED

Omolaja Agboke FIRST BANK NIGERIA LIMITED

Omoede Agbontaen
OLAJIDE OYEWOLE LLP

Daniel Agbor
UDO UDOMA & BELO-OSAGIE

Shuaheeb Agoro

LAND BUREAU—LAGOS

Tokunbo Agoro JAIYE AGORO & CO.

Matina Aguocha BABALAKIN & CO. Nasir Ahmad

IBRAHIM M. BOYI & CO
Oluwatoyin Aiyepola

JACKSON, ETTÍ & EDU Michael Ajaegbo ALLIANCE LAW FIRM

KUNLE AJAGBE
PERCHSTONE & GRAEYS

Temidayo Ajayi

DETAIL COMMERCIAL

SOLICITORS

Babatunde Ajibade SPA AJIBADE & CO.

Olayinka Ajose AEC LEGAL

Odein Ajumogobia AJUMOGOBIA & OKEKE

Blessing Ajunwo
ALLIANCE LAW FIRM

Ahmed Akanbi

AKANBI & WIGWE LEGAL

PRACTITIONERS

Azeez Akande JACKSON, ETTI & EDU Olabimpe Akande

ALIANT LAW

Ayodeji Akindeire PERCHSTONE & GRAEYS Iwilade Akintayo KUSAMOTU & KUSAMOTU

Bukola Akinwonmi OLANIWUN AJAYI LP

Akinkunmi Akinwunmi CHRIS OGUNBANJO LP

Jesuloba Akinyele *OLANIWUN AJAYI LP*

Soji Akinyele OFFICE OF THE VICE PRESIDENT

Jamiu Akolade *ADCAX NOMINEES LTD.* Folake Alabi

OLANIWUN AJAYI LP Temidayo Alade OLANIWUN AJAYI LP

Ezinne Alajemba AKANBI & WIGWE LEGAL

Toyosi Alasi BANWO & IGHODALO

Joke Aliu ALUKO & OYEBODE

Al-Amin Aliyu CORPORATE AFFAIRS COMMISSION

Usman Aliyu Mahmud NIGERIAN COMMUNICATIONS COMMISSION

Bologi Alli TEMPLARS LAW OFFICE

Chioma Amadi AKANBI & WIGWE LEGAL PRACTITIONERS

Francis Amadi CORPORATE AFFAIRS COMMISSION

Michael Amadi OLANIWUN AJAYI LP Joshua Amusan-Giwa

AEC LEGAL
Frances Anaekwe
ÆLEX LEGAL PRACTITIONERS

& ARBITRATORS

Sola Arifayan

IKEYI & ARIFAYAN

Mayowa Arokodare THE LAW CREST LLP Oluseye Arowolo

DELOÍTTE
Richard Arowolo
PERCHSTONE & GRAEYS

Olalekan Ashas MATRIX SOLICITORS Zion Athora

Popoola Atilola Omosanya LATEEF O. FAGBEMI SAN & CO.

Ebunoluwa Awosika AJUMOGOBIA & OKEKE

Kayode Awoyo IKEYI & ARIFAYAN

Efe Awure

OAKWELL PARTNERS

Anthony Ayalogu NIGERIAN CUSTOMS Adetola Ayanru

SPA AJIBADE & CO. Adeniyi Ayodele SPA AJIBADE & CO.

Olusola Ayodele NIGERIA EMPLOYERS' CONSULTATIVE ASSOCIATION (NECA) OreOluwa Ayodele OLANIWUN AJAYI LP

Lady Azuka Azinge CORPORATE AFFAIRS COMMISSION

Seth Azubuike PERCHSTONE & GRAEYS

Tomilehin Babafemi G. ELIAS & CO. SOLICITORS AND ADVOCATES

Clare Bako STEVE ADEHI AND CO.

Modupe Balogun JACKSON, ETTI & EDU

Kofoworola Bamgbose ÆLEX LEGAL PRACTITIONERS & ARBITRATORS

Toyin Bashir OFFICE OF THE VICE PRESIDENT

Risikat Bukola Bello MINISTRY OF PHYSICAL PLANNING AND URBAN DEVELOPMENT

Betty Biayeibo
PUNUKA ATTORNEYS
& SOLICITORS

Oladeji Bodunwa DELOITTE

Ibidolapo Bolu SPA AJIBADE & CO.

Temitayol Bukoye G. ELIAS & CO. SOLICITORS AND ADVOCATES

Cephas Caleb
ALUKO & OYEBODE

Afolabi Caxton-Martins ADCAX NOMINEES LTD.

Mercy Chibuike-Iheama CENTRE FOR MANAGEMENT DEVELOPMENT (CMD)

Chukwuemeka Chime PWC NIGERIA

Victor Chimezie
RATIO LEGAL PRACTITIONERS

Ukata Christian
AFRIGLOBE SHIPPING LINES LTD.

Chukwunedum Orabueze UDO UDOMA & BELO-OSAGIE

Abimbola Claudius-Akinyemi MINISTRY OF PHYSICAL PLANNING AND URBAN DEVELOPMENT

David Coker SKB LOGISTICS

Adekunmi da-Silva MATRIX SOLICITORS

Obinna Dike ALLIANCE LAW FIRM

Rebecca Dokun

Damilola Durosimi-Etti OLANIWUN AJAYI LP

Colin Egemonye

GOLDSMITHS SOLICITORS

Osaro Eghobamien S.A.N. PERCHSTONE & GRAEYS

Oyindamola Ehiwere UDO UDOMA & BELO-OSAGIE

Chiazor Ejekam

NNENNA EJEKAM ASSOCIATES

Nnenna Ejekam NNENNA EJEKAM ASSOCIATES

Offiong Ekpenyong
CENTRAL BANK OF NIGERIA

Tunde Ekundayo GIANT VIEWS PLUS

Makbul Elahi KANO DISTRIBUTION ELECTRICITY COMPANY

Theophilus I. Emuwa ÆLEX LEGAL PRACTITIONERS & ARBITRATORS

Kenneth Erikume PWC NIGERIA

Hosanna Esene TRLP LAW Samuel Etuk

Ekiomado Ewere-Isaiah JACKSON, ETTI & EDU

Simisola Eyisanmi CHRIS OGUNBANJO LP

Nosike Ezebo IKEYI & ARIFAYAN

Chijioke Ezeibe AINA BLANKSON LP

Anse Agu Ezetah CHIEF LAW AGU EZETAH & CO.

Kenechi Ezezika IKEYI & ARIFAYAN

Violet Ezirike AINA BLANKSON LP

Lateef O. Fagbemi San LATEEF O. FAGBEMI SAN & CO.

Babatunde Fagbohunlu ALUKO & OYEBODE

Olufunke Fawehinmi
OLAJIDE OYEWOLE LLP

Olubunmi Fayokun ALUKO & OYEBODE

Augustine Fischer APM TERMINALS

Fatai Folarin

Bolaji Gabari SPA AJIBADE & CO.

Lionel Garrick
FORTELEGAL PARTNERS

Adejoke A. Gbenro

ADEBANKE ADEOLA & CO

Akalonu Gertrude Uzochikwa

CORPORATE AFFAIRS

Temitope Giwa

OLANIWUN AJAYI LP

COMMISSION

Osayaba Giwa-Osagie GIWA-OSAGIE & CO.

Zainab Gobir FEDERAL INLAND REVENUE SERVICE

Zainab Halliru DIKKO AND MAHMOUD SOLICITORS AND ADVOCATES

Amira Hamisu DIKKO AND MAHMOUD SOLICITORS AND ADVOCATES

Ibrahim Hashim ELECTROMECH PRIME UTILITY RESOURCES LTD.

Akeem Hassan FIRST BANK NIGERIA LIMITED

Sani Khalil Ibrahim ARCHITECTURAL SERVICES AND DEVELOPMENT CONSULTANTS

Tokunbo Ibrahim PWC NIGERIA

Yakubu Othman Ibrahim JONATHAN OLUBI & CO.

Joseph Idiong ASSOCIATION OF NIGERIAN EXPORTERS

Maymunah Idris
FEDERAL MINISTRY OF JUSTICE

Anjola Ige OLANIWUN AJAYI LP

Williams Iheme AINA BLANKSON LP

Chidinma Ihemedu ALLIANCE LAW FIRM

Lawal Ijaodola G. ELIAS & CO. SOLICITORS AND ADVOCATES

ljeoma Nwala UDO UDOMA & BELO-OSAGIE

Oluwabukola Iji SPA AJIBADE & CO.

Nduka Ikeyi IKEYI & ARIFAYAN

Femi David Ikotun ZIONGATE CHAMERS

Ebelechukwu Ikpeoyi BLOOMFIELD LAW PRACTICE

Ifedolapo Ilesanmi KUSAMOTU & KUSAMOTU

Ifedayo Iroche
PERCHSTONE & GRAEYS

Kemfon Josephneke
1ST ATTORNEYS

Tosin Kalegha PERCHSTONE & GRAEYS

Paul Kalejaiye KUSAMOTU & KUSAMOTU

Olufunmbi Kehinde ÆLEX LEGAL PRACTITIONERS & ARBITRATORS

Dolapo Kokuyi DETAIL COMMERCIAL SOLICITORS

Olupeju Kolajo MATRIX SOLICITORS

Babatunde Kolawole HLB Z.O. OSOSANYA & CO.

Adamu Kudu FEDERAL INLAND REVENUE SERVICE

Malandi Umar Kura KANO STATE BUREAU FOR LAND MANAGEMENT

Ayodele Kusamotu KUSAMOTU & KUSAMOTU

Folabi Kuti PERCHSTONE & GRAEYS

Alhassan L. Alhassan HOPE ATTORNEYS

Abubakar Ladi Dahiru CORPORATE AFFAIRS COMMISSION

Hadiyah Lawal

Usman Lawan Bello H.H. KARKASARA & CO.

Salman Luqman CORPORATE AFFAIRS COMMISSION

Obinna Maduako OLANIWUN AJAYI LP

Abubakar Mahmoud DIKKO AND MAHMOUD SOLICITORS AND ADVOCATES

Bello Mahmud CORPORATE AFFAIRS COMMISSION Muhammad Mainassara CENTRAL BANK OF NIGERIA

Oghogho Makinde ALUKO & OYEBODE

Kolawole Mayomi SPA AJIBADE & CO.

Tosanbami Mene-Afejuku AKANBI & WIGWE LEGAL PRACTITIONERS

Amjad Mohammad AMJAD MOHAMMAD GALADIMA & CO.

Felicia Mosuro ADCAX NOMINEES LTD.

Bashir Mudi KANO URBAN PLANNING AND DEVELOPMENT AUTHORITY (KNUPDA)

Ismail Muftau

JACKSON, ETTI & EDU

Victor Munis TRLP LAW

Olatunji Muritala THE LAW CREST LLP

Abdulsalam Musbau M.A. ABDULSALAM & CO.

Haliru Musia CORPORATE AFFAIRS COMMISSION

Oluwatoyin Nathaniel G. ELIAS & CO. SOLICITORS AND ADVOCATES

Ugochi Ndebbio *KPMG*

Justine Nidiya CORPORATE AFFAIRS COMMISSION

Uche Nwabudike
ALSEC NOMINEES LIMITED

Chioma Nwachukwu AINA BLANKSON LP

Ifunanya Nwajagu FEDERAL MINISTRY OF JUSTICE

Victor Nwakasi OLISA AGBAKOBA & ASSOCIATES

Kiadum Nwakoh PRIMERA AFRICA LEGAL

Obinna Nwankwo CENTRAL BANK OF NIGERIA

Yeye Nwidaa Patrick Nzeh

Chikwerem Obi NIGERIAN ELECTRICITY REGULATORY COMMISSION (NERC)

V. Uche Obi ALLIANCE LAW FIRM

Anigbogu Obinna Jude JUDE & PARTNERS Nnamdi Obinwa

KPMG
Chisom Obiokoye
PERCHSTONE & GRAEYS

Debbie N. Obodoukwu

OFFICE OF THE VICE PRESIDENT
Onyinye Odionye

FIRST BANK NIGERIA LIMITED
Chijioke Odo
DELOITTE

Jude Oboh

Abutu Odu OLAJIDE OYEWOLE LLP Jumoke Oduwole OFFICE OF THE VICE PRESIDENT

Anita Omonuwa Ogbalu TEMPLARS LAW OFFICE

Ugonna Ogbuagu ÆLEX LEGAL PRACTITIONERS & ARBITRATORS

Godson Ogheneochuko *UDO UDOMA & BELO-OSAGIE* Ozofu Ogiemudia

UDO UDOMA & BELO-OSAGIE

Kunle Ogunbamowo DELOITTE

Abimbola Ogunbanjo CHRIS OGUNBANJO LP

Ifeoluwa Ogunbufunmi OFFICE OF THE VICE PRESIDENT

Ayokunle Ogundipe PERCHSTONE & GRAEYS

Yvonne Ogunoiki IKEYI & ARIFAYAN Adebola Ogunsanya

OLANIWUN AJAYI LP
Oladimeji Ojo

ALUKO & OYEBODE
Cindy Ojogbo
OLANIWUN AJAYI LP
Orevaoghene Ojuh

ALUKO & OYEBODE

Chudi Ojukwu

INFRASTRUCTURE

CONSULTING PARTNERSHIP

Mercy Ojukwu CENTRAL BANK OF NIGERIA

Chinyere Okafor G. ELIAS & CO. SOLICITORS AND ADVOCATES

Ikenna Okafor PERCHSTONE & GRAEYS

Rashidat Okafor STEVE ADEHI AND CO. Emeka Okekeze TALAL ARLI GHAZALEH

CONSULTANTS LIMITED
Aisha Okeshola

BANWO & IGHODALO
Toritseju Okitikpi
DELE OLANIYAN & CO.

Nseobong Okon

Ngo-Martins Okonmah ALUKO & OYEBODE Chukwuma Okoroafor

SOLOLA & AKPANA Eze Okorocha ASSOCIATED ATTORNEY

DELOITTE
Oluwatosin Okunrinboye

AJUMOGOBIA & OKEKE Michelle Okwusogu

KPMG

Taiwo Okunade

Stephen Ola Jagun JAGUN ASSOCIATES

Adetola Olafimihan PERCHSTONE & GRAEYS Ayo Olaifa

ALLIANCE LAW FIRM Olusegun Olaiya AEC LEGAL

Moshood Olajide PWC NIGERIA Lanre Olaoluwa MATRIX SOLICITORS

Olayimika Olasewere SPA AJIBADE & CO.

Jide Olasite MATRIX SOLICITORS

Musa Olasupo CENTRAL BANK OF NIGERIA

Eniola Olatunji ADEKUNLE OMOTOLA & CO.

Ebele Oliko BABALAKIN & CO.

Kunle Olley FEDERAL INLAND REVENUE SERVICE

Funmilayo Olofintuyi KUSAMOTU & KUSAMOTU

Ajibola Olomola

Afolasade Olowe JACKSON, ETTI & EDU

Yomi Olugbenro DELOITTE Christina Olusile

KPMG

Olufunke Olutoye ALUKO & OYEBODE

Peter Oluwafemi JUDE & PARTNERS

Temitope Oluwasemilore IKFYI & ARIFAYAN

Tolulope Omidiji PWC NIGERIA

Bayo Omole

MATRIX SOLICITORS

David Omoleye KANO DISTRIBUTION ELECTRICITY COMPANY

Oluwatunmise Omotoyinbo OLANIWUN AJAYI LP

Ekundayo Onajobi UDO UDOMA & BELO-OSAGIE

Adefunke Onakoya AKINWUNMI & BUSARI LEGAL PRACTITIONERS

Kate Onianwa AJUMOGOBIA & OKEKE

Gabriel Onojason
ALLIANCE LAW FIRM

Joseph Onugwu OLISA AGBAKOBA & ASSOCIATES

Fred Onuobia G. ELIAS & CO. SOLICITORS AND ADVOCATES

Ogechi Onuoha OLAJIDE OYEWOLE LLP

Nnamdi Oragwu PUNUKA ATTORNEYS & SOLICITORS

Benedict Oregbemhe SPA AJIBADE & CO.

Tunde Osasona WHITESTONE WORLDWIDE LTD.

Tiwalola Osazuwa ÆLEX LEGAL PRACTITIONERS & ARBITRATORS

Gbemisola Osibo TUNDE & ADISA LEGAL PRACTITIONERS

Olufunmilayo Osifuye LAGOS STATE PHYSICAL PLANNING & DEVELOPMENT AUTHORITY Ope Osinbubi SHEARMAN & STERLING LLP

Olufemi Ososanya HLB Z.O. OSOSANYA & CO.

Noah Osu OFFICE OF THE VICE PRESIDENT

Patrick Osu
AJUMOGOBIA & OKEKE

Vera Osuji CREDIT REGISTRY SERVICES (CREDIT BUREAU) PLC

Davidson Oturu ÆLEX LEGAL PRACTITIONERS & ARBITRATORS

Olajumoke Oyebode PWC NIGERIA

Taiwo Oyedele PWC NIGERIA

Damilola Oyelade PERCHSTONE & GRAEYS

Abiodun Oyeledun DETAIL COMMERCIAL SOLICITORS

Bukola Oyeneyin AKANBI & WIGWE LEGAL PRACTITIONERS

Olubukola Oyerinde PWC NIGERIA

Ayo Oyewole CREDIT REGISTRY SERVICES (CREDIT BUREAU) PLC

Patrick Oyong
FEDERAL MINISTRY OF JUSTICE

Deborah Patrick-Akhaba GOLDSMITHS SOLICITORS

Moses Pila TEMPLARS LAW OFFICE

Olajumoke Popoola OFFICE OF THE VICE PRESIDENT

Tunde Popoola CRC CREDIT BUREAU LIMITED

Moshood Quadri
ÆLEX LEGAL PRACTITIONERS
& ARRITRATORS

Samuel Salako

Kofo Salam-Alada CENTRAL BANK OF NIGERIA

Sheriff Salami CRC CREDIT BUREAU LIMITED

Ashok Saraf EKO ELECTRICITY DISTRIBUTION PLC

Yewande Senbore OLANIWUN AJAYI LP

Eric Sesu PWC NIGERIA

Jameelah Sharrieff-Ayedun CREDIT REGISTRY SERVICES (CREDIT BUREAU) PLC

Taofeek 'Bola Shittu IKEYI & ARIFAYAN

Christine Sijuwade
UDO UDOMA & BELO-OSAGIE

Olugbenga Sodipo

Serifat Solebo

LAND SERVICES DIRECTORATE

Similoluwa Somuyiwa OLANIWUN AJAYI LP

Umar Sulaiman Muhammad STRONG GOALS GENERATION CONSULT Adeola Sunmola UDO UDOMA & BELO-OSAGIE

Olufemi Sunmonu ALIANT LAW

Rafiu Sunmonu DELMORE ENGINEERING AND CONSTRUCTION COMPANY LIMITED

Tokunbo Adewale Toriola ARMAJARO NIGERIA LIMITED

Eresi Uche TEMPLARS LAW OFFICE

ljeoma Uche KPMG

Uchenna Udechukwu OYEWOLE & ADESINA

Anthony Udenze
NIGFRIAN CUSTOMS

Kelechi Ugbeva
BLACKWOOD AND STONE LP

Orji Uka BABALAKIN & CO.

Jideofor Ukachukwu JULEX ASSOCIATES

Aniekan Ukpanah UDO UDOMA & BELO-OSAGIE

Amala Umeike JACKSON, ETTI & EDU

Okechukwu Umemuo THE LAW CREST LLP

Adamu M. Usman F.O. AKINRELE & CO.

Ezinwanyi Uwa LATEEF O. FAGBEMI SAN & CO.

Febuk Uya AEC LEGAL

David Uzosike

OFFICE OF THE VICE PRESIDENT

Ebere Uzum

UDO UDOMA & BELO-OSAGIF

Bhagu Vasnani PRIMLAKS NIG LTD.

Uzoamaka Wemambu STANBIC IBTC BANK LTD.

Uche Wigwe AKANBI & WIGWE LEGAL PRACTITIONERS

Kamaluddeen Yahaya KAMALUDDEEN YAHAYA & CO.

Samuel Yisa *KPMG*

Isma'ila M. Zakari AHMED ZAKARI & CO.

Maria Zubairu KANO URBAN PLANNING AND DEVELOPMENT AUTHORITY (KNUPDA)

NORWAY

NORWEGIAN BUILDING AUTHORITY

Nanette Arvesen ADVOKATFIRMAET THOMMESSEN AS

Frederik Astrup Borch FRICK LANGSETH ADVOKATFIRMA DA

Jan L. Backer WIKBORG REIN ADVOKATFIRMA AS

Eli Beck Nilsen PWC NORWAY Stig Berge ADVOKATFIRMAET THOMMESSEN AS

Elin Bergman
MENON ECONOMICS

John Ole Bjørnerud HAFSLUND

Ingrid Fladberg Brucker ADVOKATFIRMA SIMONSEN VOGT WIIG

Tron Dalheim

ARNTZEN DE BESCHE

ADVOKATERMA AS

Lars Davidsen HAFSLUND

Lill Egeland ADVOKATFIRMA SIMONSEN VOGT WIIG

Knut Ekern
PWC NORWAY

Turid Ellingsen STATENS KARTVERK

Marius Gisvold WIKBORG REIN ADVOKATFIRMA AS

Gjermund Grimsby MENON ECONOMICS

Leo A. Grünfeld

MENON ECONOMICS

Jarand Gule
YARA INTERNATIONAL ASA

Solfrid Brænd Haaskjold ARNTZEN DE BESCHE ADVOKATFIRMA AS

Johan Astrup Heber WIKBORG REIN ADVOKATFIRMA AS

Heidi Holmelin ADVOKATFIRMAET SELMER DA

Odd Hylland PWC NORWAY

Anette Istre ADVOKATFIRMA SIMONSEN VOGT WIIG

Kyrre Width Kielland
ADVOKATFIRMAET RÆDER AS

Jarle Kjelingtveit UNIL AS

Eirin Kogstad ARNTZEN DE BESCHE ADVOKATFIRMA AS

Peter L. Brechan

ADVOKATFIRMAET SCHJØDT AS

Don Lawrence
ARCHITECT
Per Finar Lunde

Per Einar Lunde
PWC NORWAY
Leif Petter Madsen

WIKBORG REIN ADVOKATFIRMA AS Arne Reisegg Myklestad

DARK ARKITEKTER
William Peter Nordan
ADVOKATFIRMA

SIMONSEN VOGT WIIG
Christina Norland
ADVOKATFIRMAET SELMER DA

Ole Kristian Olsby HOMBLE OLSBY ADVOKATERMA AS

Einar Riddervold PWC NORWAY

Astrid Rindal HOMBLE OLSBY ADVOKATFIRMA AS Karoline Sandvik WIKBORG REIN ADVOKATFIRMA AS

Atle Skaldebø-Rød

ADVOKATFIRMAET BAHR AS

Trond Sollund

ADVOKATFIRMAET SCHJØDT AS

Gunnar Sørlie ADVOKATFIRMAET BAHR AS

Fredrik Sparre-Enger ADVOKATFIRMAET SELMER DA

Iselin Stolpestad THE BRONNOYSUND REGISTER CENTER

Svein Sulland

ADVOKATFIRMAET SELMER DA

Liss Sunde

ADVOKATFIRMAET RÆDER AS Kaare Christian Tapper

ADVOKATFIRMA AS
Jon Christian Thaulow

ADVOKATFIRMAET BAHR AS Ragnar Ulsund HAFSLUND

WIKBORG REIN

Oyvind Vagan
THE BRONNOYSUND
REGISTER CENTER

OMAN

DIRECTORATE GENERAL OF CUSTOMS

Mona Adel MY IP GLOBAL

Hussein Al Balushi
MAZOON ELECTRICITY
COMPANY

Shireen Al Busaidi SNR DENTON & CO.

Hamed Amur Al Hajri OMAN CABLES INDUSTRY (SAOG)

Alaa Al Hinai SASLO—SAID AL SHAHRY & PARTNERS

Wadhah Al Hinai SASLO—SAID AL SHAHRY & PARTNERS

Mohammed Al Khalili AL BUSAIDY MANSOOR JAMAL & CO.

Abdulredha Al Lawati SNR DENTON & CO.

Fatma Al Maamary AL BUSAIDY MANSOOR JAMAL & CO.

Habib Murad Al Raisi CENTRAL BANK OF OMAN (CBO)

Aadil Khalifa Al Saadi CENTRAL BANK OF OMAN (CBO) Thamer Al Shahry SASLO—SAID AL

SHAHRY & PARTNERS
Majid Al Toky
TROWERS & HAMLINS

Budoor Al Zadjali CURTIS MALLET—PREVOST, COLT & MOSLE LLP

Sawsan Al-Balushi
CURTIS MALLET—PREVOST,
COLT & MOSLE LLP

Mohammed Alshahri MOHAMMED ALSHAHRI & ASSOCIATES Umaima Al-Wahaibi SNR DENTON & CO.

Russell Aycock PWC OMAN

Hasan Juma Backer HASAN JUMA BACKER TRADING & CONTRACTING

Khaled Battash MY IP GLOBAL

Piyush Bhandari INTUIT MANAGEMENT CONSULTANCY

Priyanka Bhandari INTUIT MANAGEMENT CONSULTANCY

Michael Dunmore CURTIS MALLET—PREVOST, COLT & MOSLE LLP

Jamie Gibson TROWERS & HAMLINS

Justine Harding SNR DENTON & CO.

Balkrishn Kamath RUSSELL BEDFORD INTERNATIONAL

Faiz Khan AL BUSAIDY MANSOOR JAMAL & CO.

Ajay Kummar OMAN CABLES INDUSTRY (SAOG)

O.A. Kuraishy HASAN JUMA BACKER TRADING & CONTRACTING

P.E. Lalachen MJ KHALIFA AL HINAI ADVOCATES & LEGAL CONSULTANCY

Kenneth MacFarlane PWC OMAN

Pushpa Malani PWC OMAN

Mansoor Jamal Malik
AL BUSAIDY MANSOOR
JAMAI & CO.

Fathia Mbarak
TROWERS & HAMLINS

Budoor Moosa
SNR DENTON & CO.

Bruce Palmer CURTIS MALLET—PREVOST, COLT & MOSLE LLP

Raghavendra Pangala SEMAC & PARTNERS LLC

Himadri Pathak INTUIT MANAGEMENT CONSULTANCY

Dhanalakshmi Pillai Perumal SNR DENTON & CO.

Lubna Qarmash TALAL ABU-GHAZALEH LEGAL (TAG-LEGAL)

Maria Mariam Rabeaa Petrou SASLO—SAID AL SHAHRY & PARTNERS

Darshi Sanganee SNR DENTON & CO.

Nick Simpson SNR DENTON & CO.

Roy Thomas OMAN CABLES INDUSTRY (SAOG)

Rajesh Vaidyanathan

PAKISTAN

BAIG LAW ASSOCIATES

FACILITIES SHIPPING AGENCY

FITE DEVELOPMENT & MANAGEMENT COMPANY CHAIRMAN

KARACHI WATER & SEWERAGE BOARD

I FSCO

M. ISHAQ ALI & CO.

PAKISTAN INTERNATIONAL FREIGHT FORWARDERS ASSOCIATION

Asad Abbas Butt ASAD ABBAS BUTT & CO.

Zaheer Abbas Chughtai QAISER & ABBAS ATTORNEYS & CORPORATE COUNSELLORS

Mahmood Abdul Ghani MAHMOOD ABDUL GHANI & CO.

Mohammad Ameen Memon Abdullah Sillat CREDIT CONTROL SERVICES

Shafat Ali Abid LAWYER

Zahra Abid HAIDERMOTA BNR & CO.

Ahmed Aga Zafar AGA FAQUIR MOHAMMAD & CO.

Imran Ahmad STATE BANK OF PAKISTAN

Nadeem Ahmad
ORR. DIGNAM & CO.

Taqi Ud Din Ahmad A.F. FERGUSON & CO. CHARTERED ACCOUNTANTS, A MEMBER FIRM OF PWC NETWORK

Waheed Ahmad WAHEED LAW FIRM

Zahur Ahmad ZA ASSOCIATES

Akhtiar Ahmed STATE BANK OF PAKISTAN

Munir Ahmed K-ELECTRIC

Feroz Akbar SHAHAEEN AIRPORT SERVICES

Mehmood Alam
TMT LAW SERVICES

Muhammad Aleem Zubair A.F. FERGUSON & CO., CHARTERED ACCOUNTANTS, A MEMBER FIRM OF PWC NETWORK

Abbas Ali EY

Shabana Ali SHABANA ALI & ASSOCIATES

Shabbir Ali SHABBIR & PARTNERS

Syed Mustafa Ali RIAZ AHMAD & COMPANY

Tabassum Ali TMT LAW SERVICES

Javed Anjum

APEX CONSULTANTS

Muhammad Saqlain Arshad SAOLAIN

Muhammad Asif MALIK IMRAN LAW ASSOCCIATE Jam Asif Mehmood AHMED & QAZI

Nadeem Aslam AL-RIAZ LAW ASSOCIATE

Muhammad Awais

Jahanzeb Awan KHALID ANWER & CO.

Malik Nasir Ayub LAWYER

Shaheryar Aziz A.F. FERGUSON & CO. CHARTERED ACCOUNTANTS, A MEMBER FIRM OF PWC NETWORK

Shaezer Azmat EY

Fawad Baluch
KHALID ANWER & CO.

Hasan Hameed Bhatti LAHORE WASTE MANAGEMENT COMPANY

Akeel Bilgrami NAJMI BILGRAMI COLLABORATIVE PVT. LTD.

Rameez Bilwani YAKOOB & RAMEEZ ASSOCIATES

Huzaima Bukhari HUZAIMA & IKRAM

Zainab Butt KPMG TASEER HADI & CO.

Maqsood Ahmad Chaudhary MAQSOOD LAW ASSOCIATES

Faisal Daudpota KHALID DAUDPOTA & CO.

Junaid Daudpota KHALID DAUDPOTA & CO.

Diana Dsouza DATACHECK PVT. LTD.

Huma Ejaz Zaman *MANDVIWALLA & ZAFAR*

Mian Faisal LAHORE DEVELOPMENT AUTHORITY

Akmal Farooq
AL-RIAZ LAW ASSOCIATE

Sarah Frazer

Aman Ghanchi UNILEVER PAKISTAN LIMITED

Asma Ghayoor SINDH BUILDING CONTROL AUTHORITY

Hamza Gulzar HAMZA GULZAR LAW ASSOCIATES

Irfan Mir Halepota LAW FIRM IRFAN M. HALEPOTA

Waqas Ahmed Hanif BISMILLAH LOGISTICS (PVT.) LTD.

Ikramul Haq HUZAIMA & IKRAM

Salman Haq *EY*

Faiz-ul Hassan LAND ADMINISTRATION & REVENUE MANAGEMENT INFORMATION SYSTEM (LARMIS)

Mohammad Hassan Bakshi ASSOCIATION OF BUILDERS AND DEVELOPERS OF PAKISTAN (ABAD) Inayat Hussain STATE BANK OF PAKISTAN

Munawar Hussain MUNAWAR ASSOCIATES CHARTERED ACCOUNTANTS

Shaukat Hussain SECURITIES AND EXCHANGE COMMISSION OF PAKISTAN

Mushtaq Ibrahim Soomro SINDH BUILDING CONTROL AUTHORITY

Pearl Indrias
KPMG TASEER HADI & CO.

Azhar Igbal

QURESHI LAW ASSOCIATES

UHY HASSAN NAEEM & CO.
Pervaiz Iqbal
AMC CREDIT SOLUTIONS

Wasif Iqbal

PAKISTAN PVT LIMITED

Abid Ismail
MUNAWAR ASSOCIATES
CHARTERED ACCOUNTANTS

Muhammad Javad Ismail
STATE BANK OF PAKISTAN

Ilyas Jabbar STATE BANK OF PAKISTAN

Zahid Jamil JAMIL AND JAMIL

Tariq Nasim Jan DATACHECK PVT. LTD.

Burhan Javed

Ayesha Jawad
PEARL MANAGEMENT
COUNSULTANTS

Farrukh Junaidy
JUNAIDY SHOAIB ASD

Iffat Kamal LAHORE DEVELOPMENT AUTHORITY

Asif Karim

Minam Karim LMA EBRAHIM HOSAIN, BARRISTERS, ADVOCATES & CORPORATE LEGAL CONSULTANTS

Habib Kazi KHALID ANWER & CO.

Mayhar Kazi RIAA BARKER GILLETTE

Qalb-e-Abbas Kazmi BANK AL HABIB LIMITED

Ameer Khan
INDUS MOTORS CO. LTD.
Aquil A. Khan

UNITED BANK LIMITED
Shabar Ali Khan
JUNAIDY SHOAIB ASD

Saima Khawaja PROGRESSIVE ADVOCATES & LEGAL CONSULTANTS

Misbah Kokab
TMT LAW SERVICES

Asif Ali Lakhiar SIRAJUL HAQUE & CO.

Waqas Liaqat MASTER CONSULTING ENGINEERS

Shomaila Loan
BANK AL HABIB LIMITED

Adeem Lodhi KPMG TASEER HADI & CO.

Sami Majeed

Amyn Malik KPMG TASEER HADI & CO.

Arshad Malik Awan MALIK NOOR MUHAMMAD AWAN & AMA LAW ASSOCIATES

Basharat Mehmood
OURESHI LAW ASSOCIATES

Mubashar Mehmood RIAZ AHMAD & COMPANY

Aitzaz Manzoor Memon RIAA BARKER GILLETTE

Mohammad Mansoor Mir MIR & MIR LAW ASSOCIATES

Lt. Col. (R) Faiz Miran OVERLAND UNITED

Muzzafar Ahmed Mirza SECURITIES AND EXCHANGE COMMISSION OF PAKISTAN

Minha Mohammad Ali LUCKY CEMENT

Mizloryo Abdul Moeez Mohammad Ameen A. A. VALUATORS (PVT.) LTD

Imran Mohmand FEDERAL BOARD OF REVENUE

Mishka Khan Mohmand PLANNING AND DEVELOPMENT DEPARTMENT, GOVERNMENT OF PUNIAB

Najeeb Moochhala HORWATH HUSSAIN CHAUDHURY & CO-CHARTERED ACCOUNTANTS—MEMBER OF CROWE HORWATH

M. Usman Moosa IMPACT, ENGINEERING, PLANNING AND MANAGEMENT

Sarjeel Mowahid Minhas ABS & CO. ADVOCATES AND CORPORATE COUNSELS

Muhammad Mudassir ADVOCATE HIGH COURT

Rana Muhammad
RANA IIAZ & PARTNERS

Muhammad Muazzam Akram Muhammad Akram SULTAN & PARTNERS

Syed Muhammad Ijaz *HUZAIMA & IKRAM*

Adeel Mumtaz

ADEEL MUMTAZ PROJECT MANAGEMENT Sadaf Muneer RAVIAN INTERNATIONAL

AGENCIES

Daniyal Muzaffar

UNITED BANK LIMITED

Shariq Naseem
CENTRAL DEPOSITORY
COMPANY OF PAKISTAN LTD.

Saqib Naseer
A.F. FERGUSON & CO.
CHARTERED ACCOUNTANTS,
A MEMBER FIRM OF
PWC NETWORK

Naveed Nasim ALLIED BANK LIMITED

Mehwish Naveed SECURITIES AND EXCHANGE COMMISSION OF PAKISTAN Omaimah Nazir SECURITIES AND EXCHANGE COMMISSION OF PAKISTAN

Anam Shahid Niazi MANDVIWALLA & ZAFAR

Ghulam Dastagir Paracha RAVIAN INTERNATIONAL AGENCIES

Owais Patel DATACHECK PVT ITD

Shahbakht Pirzada RIAA BARKER GILLETTE

Shahzada Qamer S. OAMER & CO.

Usman Qazi LAWYER

Adnan Oureshi **QURESHI LAW ASSOCIATES**

Muhammad Ali R. Merchant M R MERCHANT & CO.

Zaki Rahman LMA EBRAHIM HOSAIN, BARRISTERS, ADVOCATES & CORPORATE LEGAL CONSULTANTS

Rai Muhammad Saleh Azam AZAM & RAI (ADVOCATES & LEGAL CONSULTANTS)

Bilal Rana KAZMI AND RANA

Kashif Rasheed PAK SUZUKI MOTOR CO. LTD.

Mian Haseeh Rasheed SULTAN & PARTNERS

Ghulam Rasool HAIDER SHAMSI & CO. CHARTERED ACCOUNTANTS

Hamid Rasul FOTON JW AUTO PARK

Tayyab Raza TMT LAW SERVICES

Khalid A Rehman SURRIDGE & BEECHENO

Abdul Rehman Baitanai STATE BANK OF PAKISTAN

Sehrish Saad AZAM & RAI (ADVOCATES & LEGAL CONSULTANTS)

Saad Saboor

Zeeshan Safdar MUNAWAR ASSOCIATES CHARTERED ACCOUNTANTS

Usman Akram Sahi CORNELIUS LANE & MUFTI

Rana Saijad RANA IJAZ & PARTNERS

Aftab Salahuddin FY

Mian Saleem Akhtar LAWYER

Inayat Ullah Sandhu SANDHU & CO. CHARTERED **ACCOUNTANTS**

Muhammad Sarfraz

Mohammad Ali Seena SURRIDGE & REECHENO

Ali Kabir Shah ALL & ASSOCIATES

Saima Shaikh PUNJAB INFORMATION TECHNOLOGY BOARD

Arshad Shehzad TAXPERTS

Muneeb Ahmed Sheikh MA ADVOCATES

Kamran Siddiqui KAMIL & ASSOCIATES, CONSULTING ENGINEERS & ARCHITECTS

Masood Siddiqui A. SHAKOOR & BROS.

Rehan Siddiqui RAKER TILLY CHARTERED **ACCOUNTANTS**

Hameer Arshad Sirai SIRAILII HAOLIF & CO

Mian Hamdoon Subhani M.H.S. ASSOCIATES

Namdar Subhani GOVERNMENT OF THE PUNJAB

Ameena Suhail **OURESHI LAW ASSOCIATES**

Haris Syed Raza GERRY'S DNATA PVT. LTD.

Muhammad Tahir STATE BANK OF PAKISTAN

Lamya Taipur ALI & ASSOCIATES

M. Talha SUPER LAW SERVICES

Wagas Ahmed Tamimi DELOITTE KARACHI

Naghma Tehniat FEDERAL BOARD OF REVENUE

Fawad Tipu FORM & FUNCTION **CONSULTING ARCHITECTS** & TOWN PLANNERS

Chaudhary Usman I MA FBRÁHIM HOSAIN. RARRISTERS ADVOCATES & CORPORATE LEGAL CONSULTANTS

Khalil Waggan

Aamir Younas

Muhammad Yousuf HAIDER SHAMSI & CO. CHARTERED ACCOUNTANTS

Sheheryar Zaidi

Mohhamad Zain Khan

Muhammad Zubair MZ ASSOCIATES

PALAU

CARLOS MARIANO LAW FIRM

Jun Aclan CTSLI OGISTICS

Kenneth Barden ATTORNEY-AT-LAW

THE PACIFIC DEVELOPMENT LAW GROUP

Tito Cabunagan PALAU PUBLIC UTILITY CORPORATION

Maria Cristina Castro WESTERN CAROLINE TRADING CO.

Suzanne Finney PALAU HISTORIC PRESERVATION OFFICE Anthony Frazier

Ltelatk LT Fritz SMALL BUSINESS

DEVELOPMENT CENTER (SBDC)

Bill Iskawa BUREAU OF CUSTOMS AND BORDER PROTECTION

Wilbert Kamerang PALAU SHIPPING COMPANY, INC.

Ramsey Ngiraibai KOROR PLANNING AND ZONING OFFICE

Lily Rdechor PÁLAU ENVIRONMENTAL QUALITY PROTECTION BOARD

V Tikei Shal FINANCIAL INSTITUTIONS

Svlcerius Tewalei **BUREAU OF LABOUR**

J. Uduch Sengebau LAW OFFICE OF J. UDUCH SENGEBAU SENIOR

Juanita Utui PALAU LAND REGISTRY

PANAMA

Ricardo Aleman MORGAN & MORGAN

Aleiandro Alemán ALFARO, FERRER & RAMÍREZ

Aichell Alvarado ARIAS LAW

Aristides Anguizola
MORGAN & MORGAN

Khativa Asvat PATTON, MORENO & ASVAT

Fernando Aued PATTON, MORENO & ASVAT

Gustavo Adolfo Bernal

Klaus Bieberach Schriebl ΤΑΧ@ΡΑΝΑΜΑ

Luis Carlos Bustamante PANAMÁ SOLUCIONES LOGÍSTICAS INT.—PSLI

Giovanna Cardellicchio APC BURÓ SA

José Carrizo Durling MORGAN & MORGAN

Johanna Castillo ARIAS LAW

Luis Chalhoub ICAZA, GONZALEZ-RUIZ & ALEMAN

Gonzalo Córdoba APC RURÓ SA

Eduardo De Alba ARIAS, FÁBREGA & FÁBREGA

Claudio De Castro ARIAS, FÁBREGA & FÁBREGA

ICAZA, GONZALEZ-RUIZ & ALFMAN

ARIAS LAW

Felipe Escalona GALINDO, ARIAS & LÓPEZ María Cristina Fábrega

Juan Pablo Fábrega Polleri FÁBREGA, MOLINO & MULINO

Luciano Fernandes THE PANAMA MARITIME CHAMBER

Michael Fernandez CÁMARA PANAMEÑA DE LA CONSTRUCCIÓN (CAPAC)

Enna Ferrer ALFARO, FERRER & RAMÍREZ

Evans Gonzalez **EVANS GONZALEZ** MORENO & ASOCIADOS

Edgar Herrera GALINDO, ARIAS & LÓPEZ

Jorge L. Lara T. INGENIERÍA LARA SA

Karla Leon **FVANS GONZALEZ** MORENO & ASOCIADOS

Cristina Lewis de la Guardia GALINDO, ARIAS & LÓPEZ

Esteban López Moreno KATZ Y I ÓPEZ

David M. Mizrachi Fidanque MIZRACHI, DAVARRO & URIOLA

Erick Rogelio Muñoz SUCRE, ARIAS & REYES

Mayrolis Parnther ARÍAS I AW

Hassim Patel WILLIAMS & WILLIAMS

Sebastián Perez UNION FENOSA—FDFMFT—FDFCHI

Alfredo Ramírez Jr. ALFARO, FERRER & RAMÍREZ

Mario Rognoni AROSEMENA NORIEGA & CONTRERAS

Nelson E. Sales ALFARO, FERRER & RAMÍREZ

Mayte Sánchez González MORGAN & MORGAN

Daniel Sessa GALINDO, ARIAS & LÓPEZ

Yinnis Solís de Amava FENOSA—FDFMFT—FDFCHI

Hermes Tello ELECTROMECHANICAL CONSULTING GROUP

Ramón Varela MORGAN & MORGAN

Gabriela Vasquez GALINDO, ARIAS & LÓPEZ

PAPUA NEW GUINEA

CREDIT & DATA **BUREAU LIMITED**

PWC PAPUA NEW GUINEA

Paul Barker **CONSULTATIVE** IMPLEMENTATION & MONITORING COUNCIL

Simon Bendo DEPARTMENT OF LANDS AND PHYSICAL PLANNING

Moses Billy BILLY ARCHITECTS

ASHURST LLP Richard Flynn ASHURST LLP

Moira Eka

Anthony Frazier Simon Guidecog

Lea Henao STEAMSHIPS TRADING COMPANY LTD.

Clarence Hoot INVESTMENT PROMOTION ALITHORITY

Jerome Kadamongariga ASHURST LLP

Theresa Kawi DENTONS

ALLENS

Stanley Kewa PNG POWER LTD. Sarah Kuman

Peter Lowing LEAHY LEWIN NUTLEY SULLIVAN

Stephen Massa DENTONS

Christopher Miviri **DFNTONS**

Lou Pipi NCDC MUNICIPALITY

Nancy Pogla DEPARTMENT OF JUSTICE & ATTORNEY GENERAL, STATE SOLICITOR'S OFFICE

Tony Raats AGILITY LOGISTICS

Renee Siaguru ALLENS

Sinton Spence Mbe SINTON SPENCE CHARTERED **ACCOUNTANTS**

Thomas Taberia KIINA TARFRIA KIRI IWI ACCOUNTANTS & ADVISORS

Alex Tongayu
INVESTMENT PROMOTION AUTHORITY

Stuart Wilson LCS ELECTRICAL & MECHANICAI CONTRACTORS

Alicia Yen HEALY CONSULTANTS **GROUP PLC**

PARAGUAY

Jorge Acosta

Perla Alderete VOUGA ABOGADOS

Enrique Renitez **BDO AUDITORES CONSULTORES**

Maximo Gustavo Benitez Gimenez SUPERINTENDENCIA DE BANCOS-BCP

Alex Berkemeyer BERKEMEYER, ATTORNEYS & COLINSFLORS

Hugo T. Berkemeyer BMK—BERKEMEYER

Juan Ramírez Biedermann ESTUDIO JURÍDICO LIVIERES GUGGIARI

Carlos Cañete BDO AUDITORES CONSULTORES

Victor Carron KEMPER—DEJESUS & PANGRAZIO ABOGADOS Y CONSULTORFS

Carlos Codas FERRERE AROGADOS

Camila Colombo ESTUDIO MERSAN ABOGADOS

Marcelo Corrales MERSÁN ABOGADOS Pedro Cuevas

ADMINISTRACIÓN NACIONAL

DE ELECTRICIDAD

Sergio Dejesus KEMPER—DEJESUS & PANGRAZIO ABOGADOS Y CONSULTORES

Natalia Enciso Benitez NOTARY PUBLIC

Juan Bautista Fiorio Gimenez FIORIO, CARDOZO & ALVARADO

Néstor Gamarra SERVIMEX SACI

Liliana Maria Giménez de Castillo DIRECCIÓN GENERAL DE LOS REGISTROS PÚBLICOS

Lourdes Gonzalez DIRECCIÓN GENERAL DE LOS REGISTROS PÚBLICOS

Nadia Gorostiaga PWC PARAGUAY

Sigfrido Gross Brown ESTUDIO JURÍDICO GROSS BROWN

Marcelo Gul Pavoni TMF GROUP

Carl Gwynn
GWYNN & GWYNN—LEGAL
COUNSELLORS

Norman Gwynn SUPREME COURT OF JUSTICE

Christian Kemper KEMPER—DEJESUS & PANGRAZIO ABOGADOS Y CONSULTORES

Gabriel Lamas ONIX SACI CONSULTING + ENGINEERING

Daniela Leguizamón VOUGA ABOGADOS

Pablo Livieres Guggiari ESTUDIO JURÍDICO LIVIERES GUGGIARI

Nestor Loizaga FERRERE ABOGADOS

Augusto Mengual

Carlos Mersan
ESTUDIO MERSAN ABOGADOS

Oscar A. Mersan Galli MERSÁN ABOGADOS

María Esmeralda Moreno Rodríguez Alcalá *MORENO RUFFINELLI* & ASOCIADOS

Monica Núñez BERKEMEYER, ATTORNEYS & COUNSELORS

Rita Ortiz NGO SAECA

Anibal Pangrazio
KEMPER—DEJESUS &
PANGRAZIO ABOGADOS
Y CONSUITORES

Rocío Penayo MORENO RUFFINELLI & ASOCIADOS

Yolanda Pereira BERKEMEYER, ATTORNEYS & COUNSELORS

Lourdes Quintana INFORMCONF SA

Oscar Ramirez
VOUGA ABOGADOS

Adolfo Rautenberg FIORIO, CARDOZO & ALVARADO

Rafael Salomoni
SALOMONI & ASOCIADOS

Jazmín Sapienza ESTUDIO JURÍDICO GROSS BROWN

Juan Ignacio Tellechea PWC PARAGUAY

Ninfa Rolanda Torres de Paredes AGENCIA PAREDES

Maria Gloria Triguis Gonzalez BERKEMEYER, ATTORNEYS & COUNSELORS

Ana Belen Vera VOUGA ABOGADOS

Andres Vera VOUGA ABOGADOS

David Vera VOUGA ABOGADOS

Walter Vera VOUGA ABOGADOS

Carlos Vouga VOUGA ABOGADOS

Rodolfo Vouga Muller VOUGA ABOGADOS

Lía Zanotti-Cavazonni PERONI, SOSA, TELLECHEA, BURT & NARVAJA, MEMBER OF LEX MUNDI

PERU

AGUIRRE ABOGADOS & ASESORES

Guillermo Acuña Roeder RUBIO LEGUÍA NORMAND

Fanny Aguirre ESTUDIO ALVAREZ CALDERON

Marco Antonio Alarcón Piana ESTUDIO LUIS ECHECOPAR GARCÍA SRI

Carlos Alayza Bettocchi ALAYZA CONSULTORES ABOGADOS

Antonio Alvarado EXPERIAN PERÚ SAC

Patricia Siles Alvarez DIAZ PALAO & SILES ABOGADOS

Alfonso Alvarez Calderón ESTUDIO ALVAREZ CALDERON

Napoleón de Jesús Alvarez Vargas BANCO DE CRÉDITO DEL PERU BCP

Cesar Angulo MUÑIZ, RAMÍREZ, PERÉZ-TAIMAN & OLAYA ABOGADOS

Evelin Aragon Grados ADEX

Pamela Arce REBAZA, ALCÁZAR & DE LAS CASAS

Gonzalo Arias Schereiber CONUDFI

Abogado Oscar Arrús GARRIGUES

Guilhermo Auler AULER Y PINTO ABOGADOS

Arelis Avila Tagle CONUDFI Jose Luis Ayllon Carreño CÁMARA PERUANA DE LA CONSTRUCCIÓN

Michelle Barclay Thorne
CMS GRAU ABOGADOS

Macarena Barrios
BARRIOS & FUENTES
AROGADOS

Mauricio Bohórquez RUBIO LEGUÍA NORMAND

Nicolas Botto ESTUDIO LLONA & BUSTAMANTE ABOGADOS

Guillermo Bracamonte MIRANDA & AMADO

Eli Bustinza CONUDFI

Cristian Calderon Rodriguez CONUDFI

Jorge Calle

RUBIO LEGUÍA NORMAND

Renzo Camaiora GALLO BARRIOS PICKMANN

Alfredo Cardona EXPERIAN PERÚ SAC

Ursula Caro RUBIO LEGUÍA NORMAND

Patricia Carrillo CONUDFI

Fernando Castro MUÑIZ, RAMÍREZ, PERÉZ-TAIMAN & OLAYA ABOGADOS

Renatto Castro Macedo ANDINA FREIGHT

Octavio Chirinos CONUDFI

Rommy Collantes SCOTIABANK PERU

Tomas Cosco RUSSELL BEDFORD PERÚ—MEMBER OF RUSSELL BEDFORD INTERNATIONAL

Jorge Davila ESTUDIO OLAECHEA, MEMBER OF LEX MUNDI

Peter Davis CONUDFI

Ricardo de la Piedra ESTUDIO MUNIZ

Gonzalo de las Casas REBAZA, ALCÁZAR & DE LAS CASAS

Jose Dedios PAYET, REY, CAUVI, PÉREZ ABOGADOS

PÉREZ ABOGADOS Cesar Diaz Palao DIAZ PALAO & SILES

ABOGADOS

Alexandra Egas GALLO BARRIOS PICKMANN

María del Pilar Falcón Castro ESTUDIO LLONA & BUSTAMANTE ABOGADOS

Fiama Fernandez Saldamando CONUDFI

Carlos Flores EXPERIAN PERÚ SAC

Sandra Flores Llayeri

Jose Francisco Meier GARRIGUES

Jorege Fuentes GARRIGUES Luis Fuentes
BARRIOS & FUENTES
AROGADOS

Julio Gallo

GALLO BARRIOS PICKMANN

Lorena Galvez

GALLO BARRIOS PICKMANN

Claudia Garcia Bustamante RODRIGUEZ ANGOBALDO ABOGADOS

Diego Garcia Sayan ESTUDIO MUNIZ

Alejandra Giufra Chavez ESTUDIO LLONA & BUSTAMANTE ABOGADOS

Jorge Luis Gonzales Loli NOTARIA GONZALES LOLI Evelin Aragón Grados

CONUDFI

Karen Guevara Lobatón

NOTARIA TAMBINI Carlos Alberto Hernández

Ladera

RANSA COMERCIAL SA

Jose Antonio Honda ESTUDIO OLAECHEA, MEMBER OF LEX MUNDI

Juan Jose Hopkins BARRIOS & FUENTES ABOGADOS

Ambra Huaman ANDINA FREIGHT

Fidel Huamaní Macetas

JUZGADO DE PAZ LETRADO—

LINCE Y SAN ISIDRO

César Ballón Izquierdo RANSA COMERCIAL SA

Prashant Jalan OLAM AGRO PERÚ S.A.C.

José Antonio Jiménez REBAZA, ALCÁZAR & DE LAS CASAS

Roxana Jiménez Vargas-Machuca CMS GRAU ABOGADOS

Sacha Larrea SCOTIABANK PERU

Diego León RODRIGUEZ ANGOBALDO ABOGADOS

Juan Carlos Leon Siles CONUDFI

German Lora PAYET, REY, CAUVI, PÉREZ ABOGADOS

Rafael Lulli Meyer REBAZA, ALCÁZAR & DE LAS CASAS

Cesar Luna Victoria RUBIO LEGUÍA NORMAND

Milagros Maravi Sumar RUBIO LEGUÍA NORMAND Guillermo Marcial C.

ANDINA FREIGHT
Jean Marco Martinez
ZENTRUM LOGISTIC

Carlos Martínez RUBIO LEGUÍA NORMAND

Jesús Matos ESTUDIO OLAECHEA, MEMBER OF LEX MUNDI

Humberto Medrano ESTUDIO RODRIGO ELÍAS Y MEDRANO Beatriz Melo ESTUDIO MUNIZ Gino Menchola

Gino Menchola PWC PERU

Augusto Millones Volpe CASAHIERRO ABOGADOS

Manuel Montes SUNARP

Diego Muñiz ESTUDIO OLAECHEA, MEMBER OF LEX MUNDI

Franco Muschi Loayza GARRIGUES

Sofía Ode

SOFIA ODE PEREYRA NOTARY Lilian Oliver

SUNARP

Alexandra Orbezo REBAZA, ALCÁZAR & DE LAS CASAS

Nélida Palacios SUNARP

Max Panay Cuya SUNARP

Edmundo Paredes SUPERINTENDENCY OF BANKING, INSURANCE AND PRIVATE PENSION FUND ADMINISTRATOR

Javier Paredes Mendoza ALAYZA CONSULTORES ABOGADOS

Mario Pinatte Cabrera CARRERA, PINATTE & BACA ALVAREZ ABOGADOS S. CIVIL DE R.L.

Adolfo Pinillos RODRIGUEZ ANGOBALDO AROGADOS

Lucianna Polar ESTUDIO OLAECHEA, MEMBER OF LEX MUNDI

Angélica Portillo

SUNARP
Juan Manuel Prado
Bustamante
ESTUDIO LLONA &
BUSTAMANTE AROGADOS

Maribel Príncipe Hidalgo RUBIO LEGUÍA NORMAND

Manuel Quindimil CÁMARA DE COMERCIO AMERICANA DEL PERÚ

Oscar Quiñones CONUDFI

Bruno Marchese Quintana RUBIO LEGUÍA NORMAND

Carlos Martín Ramírez Rodríguez ESTUDIO ZUZUNAGA, ASSERETO Y ZEGARRA ABOGADOS

Fernando M. Ramos BARRIOS & FUENTES ABOGADOS

Alonso Rey Bustamante PAYET, REY, CAUVI, PÉREZ ABOGADOS

Andres Rieckhof REBAZA, ALCÁZAR & DE LAS CASAS

Lourdes Ríos SUNARP

Anggie Rivera BARRIOS & FUENTES ABOGADOS Alfredo Rodríguez Neira GRUPO LATINGER

Erick Rojas CÁMARA PERUANA DE LA CONSTRUCCIÓN

Cynthia Rojas Bernedo CARRERA, PINATTE & BACA ALVAREZ ABOGADOS S. CIVIL DE R.L.

Vanessa Romero EXPERIAN PERÚ SAC

Mario Rosario Guaylupo SUNARP

Claudia Rossi GARRIGUES

Felix Arturo Ruiz Sanchez RUBIO LEGUÍA NORMAND

Emil Ruppert RUBIO LEGUÍA NORMAND

Carolina Sáenz RUBIO LEGUÍA NORMAND

Luis Sala Bacigalupo SALA ARQUITECTOS

Karla Salazar EXPERIAN PERÚ SAC

Raul Sanchez Sabogal TRANSOCEANIC

Dante Sanguinetti PHILIPPI PRIETOCARRIZOSA FERRERO DU & URÍA

Pablo Santos Curo

Malena Sanz García GRUPO LATINGER

Victor Scarsi LUZ DEL SUR

Martin Serkovic ESTUDIO OLAECHEA, MEMBER OF LEX MUNDI

Hugo Silva RODRIGO, ELÍAS, MEDRANO ABOGADOS

José Francisco Silva EXPERIAN PERÚ SAC

Carla Sinchi PAYET, REY, CAUVI, PÉREZ ABOGADOS

Ruth de Lourdes Sipión Chunga RANSA COMERCIAL SA

Enrique Sebastián Soto Ruiz CONGRESO DE LA REPUBLICA

Jose Steck NPG ABOGADOS

Mónica Tambini Ávila NOTARIA TAMBINI

Carlos Tapia NPG ABOGADOS

Claudia Tejada BARRIOS & FUENTES ABOGADOS

Rolando León Tenicela TAX FORCE PERÚ SAC

Jonathan Thorne CASAHIERRO ABOGADOS

Angélica Torres SUNARP

John Trujillo TRUST CARGO CONSULTING

Arturo Tuesta PWC PERU

Walter Urteaga ANDINA FREIGHT

VAINSTEIN & INGENIEROS SA

Erick Valderrama RUSSELL BEDFORD PERÚ—MEMBER OF RUSSELL BEDFORD INTERNATIONAL

Mitchell Alex Valdiviezo Del Carpio RUBIO LEGUÍA NORMAND

Rafael Varela

Agustín Yrigoyen GARCÍA SAYÁN ABOGADOS

Fernando Zuzunaga ZUZUNAGA, ASSERETO & ZEGARRA ABOGADOS

PHILIPPINES

CREDIT INFORMATION CORPORATION

ELECON CONSTRUCTION CORP.

Vincent Patrick A. Bayhon PUNO AND PUNO LAW OFFICES

Ernesto A. Camarillo Jr. LAND REGISTRATION AUTHORITY

Florydette Erica A. Cuales BUREAU OF INTERNAL REVENUE

Go Abigail SIGUION REYNA MONTECILLO & ONGSIAKO

Juan Paolo Agbayani MARTINEZ VERGARA GONZALEZ & SERRANO

Ma. Carmen Agcaoili-Orena AGCAOILI & ASSOCIATES

Arveen Agunday
CASTILLO LAMAN TAN
PANTALEON & SAN JOSE

Marilyn C. Alberto KINTETSU WORLD EXPRESS, INC.

Shirley Alinea MARTINEZ VERGARA GONZALEZ & SERRANO

Christine Antonio OCAMPO & SURALVO LAW OFFICES

Francis Avellana BAP CREDIT BUREAU, INC.

Gladis B. Gallaza

AB GARCIA

CONSTRUCTION INC.
Alex B. Runes
MFRAI CO

Jane B. Baldemora ELECTRONIC COURT ADMINISTRATION OF THE PHILIPPINES

Melvelyn S. Barrozo

CARPO LAW AND ASSOCIATES

Jose Bautista SOCIAL SECURITY SYSTEM PHILIPPINES

Jose B. Bautista REPUBLIC OF THE PHILIPPINES SOCIAL SECURITY SYSTEM

Merope Bautista TRADECON TRADING & CONSTRUCTION

Samuel C. Bautista ACADEMY OF DEVELOPMENTAL LOGISTICS—INTERNATIONAL NETWORK OF CUSTOMS UNIVERSITIES

Ma. Luisa Belen BUREAU OF INTERNAL REVENUE Ronald Bernas QUISUMBING TORRES, MEMBER FIRM OF BAKER MCKENZIE INTERNATIONAL

Harvey A. Bilang SYCIP SALAZAR HERNANDEZ & GATMAITAN

Juan Arturo Iluminado Cagampang de Castro DE CASTRO & CAGAMPANG-DE CASTRO LAW FIRM

Renato Calma

ORTEGA, BACORRO, ODULIO,

CALMA & CARBONELL

Helena Rosales Calo PUNO & PUNO LAW OFFICES

Jeric Mar Calonge KPMG R.G. MANABAT & CO.

Rolando Calonzo RL CALONZO ELECTRICAL CONTRACTOR

Anna Carmi Calsado-Amoroso QUISUMBING TORRES, MEMBER FIRM OF BAKER MCKENZIE INTERNATIONAL

Ernesto Caluya Jr JIMENEZ GONZALES BELLO VALDEZ CALUYA & FERNANDEZ

Roselle Caraig ISLA LIPANA & CO.

Mia Carmela Imperial QUISUMBING TORRES, MEMBER FIRM OF BAKER MCKENZIE INTERNATIONAL

Jon Edmarc R. Castillo SYCIP SALAZAR HERNANDEZ & GATMAITAN

Nelia Castillo BUREAU OF INTERNAL REVENUE

Ramon Castro
RAMON R. CASTRO JR.
ELECTRICAL CONTRACTOR
AND CONSTRUCTION

Theodore Chan KPMG R.G. MANABAT & CO.

ictor Cheng

Ria Danielle Ching KPMG R.G. MANABAT & CO.

Kenneth L. Chua QUISUMBING TORRES, MEMBER FIRM OF BAKER MCKENZIE INTERNATIONAL

Yvette Chua ROMULO, MABANTA, BUENAVENTURA, SAYOC & DE LOS ANGELES, MEMBER OF LEX MUNDI

Alexis Cimagala QUISUMBING TORRES, MEMBER FIRM OF BAKER MCKENZIE INTERNATIONAL

Thomas John Thaddeus de Castro

AGCAOILI & ASSOCIATES

Karren Mae de Chavez

SYCIP SALAZAR HERNANDEZ & GATMAITAN Emerico O. de Guzman

ANGARA ABELLO CONCEPCION REGALA & CRUZ LAW OFFICES (ACCRALAW)

Anthony Dee SYCIP SALAZAR HERNANDEZ & GATMAITAN

Corazon Del Castillo SIGUION REYNA MONTECILLO & ONGSIAKO Rafael del Rosario ROMULO, MABANTA, BUENAVENTURA, SAYOC & DE LOS ANGELES, MEMBER OF LEX MUNDI

Aimee Rose dela Cruz ISLA LIPANA & CO.

Kenny Diokno QUEZON CITY DEPARTMENT OF THE BUILDING OFFICIAL

Joachim Alfonso Dompor SYCIP SALAZAR HERNANDEZ & GATMAITAN

Winston Esguerra JIMENEZ GONZALES BELLO VALDEZ CALUYA & FERNANDEZ

Manuel Fernando
EMAN ELECTRICAL SERVICES

Pablito Lito Freo POWERLOOPS Sonny R. Freo POWERLOOPS

Gilberto Gallos ANGARA ABELLO CONCEPCION REGALA & CRUZ LAW OFFICES (ACCRALAW)

Arnelito Garcia

AB GARCIA

CONSTRUCTION INC.

Geraldine S. Garcia FOLLOSCO MORALLOS & HERCE

Vicente Gerochi IV SYCIP SALAZAR HERNANDEZ & GATMAITAN

Ma. Cecilia Gironella GIRONELLA LAW OFFICE

Carlo Miguel Romeo S. Go SYCIP SALAZAR HERNANDEZ & GATMAITAN

Annabelle Gollon HYPERVOLT

Alfredo Gomez AYG ELECTRICAL CONTRACTOR

Francisco Gonzalez Jr. SOCIETY OF PHILIPPINE ELECTRICAL CONTRACTORS AND SUPPLIERS (SPECS)

Arvin Philip Gotladera LOCAL GOVERNMENT OF QUEZON CITY

Isabel Guidote SYCIP SALAZAR HERNANDEZ & GATMAITAN

Judy Hao ANGARA ABELLO CONCEPCION REGALA & CRUZ LAW OFFICES (ACCRALAW)

Tadeo F. Hilado ANGARA ABELLO CONCEPCION REGALA & CRUZ LAW OFFICES (ACCRALAW)

Nancy Joan M. Javier JAVIER LAW

Justin Vincent La Chica ROMULO, MABANTA, BUENAVENTURA, SAYOC & DE LOS ANGELES, MEMBER OF LEX MUNDI

Carina Laforteza SYCIP SALAZAR HERNANDEZ & GATMAITAN

Fredieric Landicho
NAVARRO AMPER & CO.

Hiyasmin Lapitan SYCIP SALAZAR HERNANDEZ & GATMAITAN Everlene Lee ANGARA ABELLO CONCEPCION REGALA & CRUZ LAW OFFICES (ACCRAI AW)

Jeva Lee AB GARCIA CONSTRUCTION INC.

Francisco Ed. Lim ANGARA ABELLO CONCEPCION REGALA & CRUZ LAW OFFICES (ACCRALAW)

Francis Lopez INTERCOMMERCE NETWORK SERVICES

Roane Alfredo Lopez ORTEGA, BACORRO, ODULIO, CALMA & CARBONELL

Olrando Lustre O.C. LUSTRE ELECTRICAL CONTRACTOR

Herbert M. Bautista LOCAL GOVERNMENT OF QUEZON CITY

Cecilia M. Tuazon
PUNO AND PUNO LAW OFFICES

Bienvenido Marquez QUISUMBING TORRES, MEMBER FIRM OF BAKER MCKENZIE INTERNATIONAL

Jadelee I. Marquez ELECTRONIC COURT ADMINISTRATION OF THE PHILIPPINES

Hector A. Martinez
PLATON, MARTINEZ FLORES
SAN PEDRO & LEAÑO

Enriquito J. Mendoza ROMULO, MABANTA, BUENAVENTURA, SAYOC & DE LOS ANGELES, MEMBER OF LEX MUNDI

TJ (Timothy Joseph) Mendoza QUISUMBING TORRES, MEMBER FIRM OF BAKER MCKENZIE INTERNATIONAL

Maria Teresa Mercado-Ferrer SYCIP SALAZAR HERNANDEZ & GATMAITAN

Jose Salvador Mirasol ROMULO, MABANTA, BUENAVENTURA, SAYOC & DE LOS ANGELES, MEMBER OF LEX MUNDI

Jesusito G. Morallos FOLLOSCO MORALLOS & HERCE

Ferdinand A. Nague NAGUE MALIC MAGNAWA & ASSOCIATES— CUSTOMS BROKERS

Gregorio S. Navarro NAVARRO AMPER & CO.

Jomini C. Nazareno ROMULO, MABANTA, BUENAVENTURA, SAYOC & DE LOS ANGELES, MEMBER OF LEX MUNDI

Perpetua Calliope Ngo MARTINEZ VERGARA GONZALEZ & SERRANO

Harold Ocampo ISLA LIPANA & CO.

Jude Ocampo OCAMPO & SURALVO LAW OFFICES

Karen Ocampo OCAMPO & SURALVO LAW OFFICES Rechilda Oquias BUREAU OF CUSTOMS

Ronald Ortile LAND REGISTRATION AUTHORITY

Maria Christina Ortua SYCIP SALAZAR HERNANDEZ & GATMAITAN

Mary Jean Pacheco

DEPARTMENT OF TRADE

AND INDUSTRY

Ma. Milagros Padernal
UY SINGSON ABELLA & CO.

Nicanor N. Padilla SIGUION REYNA MONTECILLO & ONGSIAKO

Benedicto Panigbatan SYCIP SALAZAR HERNANDEZ & GATMAITAN

Ma. Patricia Paz SYCIP SALAZAR HERNANDEZ & GATMAITAN

John Philipps Reposo JIMENEZ GONZALES BELLO VALDEZ CALUYA & FERNANDEZ

Maria Pilar Pilares-Gutierrez
CASTILLO LAMAN TAN
PANTALEON & SAN JOSE

Maybellyn Pinpin-Malayo ISLA LIPANA & CO.

Des Politado-Aclan
P&A GRANT THORNTON

Renato Santiago Puno QUASHA ANCHETA PENA & NOLASCO

Revelino Rabaja ISLA LIPANA & CO.

Elaine Patricia S. Reyes-Rodolfo ANGARA ABELLO CONCEPCION REGALA & CRUZ LAW OFFICES (ACCRALAW)

Dante Ricarte
UY SINGSON ABELLA & CO.

Leandro Ben Robediso KPMG R.G. MANABAT & CO.

Jacqueline Romero-Laurel ROMULO, MABANTA, BUENAVENTURA, SAYOC & DE LOS ANGELES, MEMBER OF LEX MUNDI

Ricardo J. Romulo ROMULO, MABANTA, BUENAVENTURA, SAYOC & DE LOS ANGELES, MEMBER OF LEX MUNDI

Eleanor Roque
P&A GRANT THORNTON

Renz Jeffrey A. Ruiz SYCIP SALAZAR HERNANDEZ & GATMAITAN

Patrick Henry D. Salazar QUISUMBING TORRES, MEMBER FIRM OF BAKER MCKENZIE INTERNATIONAL

Wilfrido Santiago COMPUSCAN GLOBAL

Cesar Santos

BAP CREDIT BUREAU, INC.

Nikko Emmanuel Silva SYCIP SALAZAR HERNANDEZ & GATMAITAN

Erlinda Simple BUREAU OF INTERNAL REVENUE

Neil Sison
SISON CORILLO PARONE & CO.

Manilyn Rose Sotelo ISLA LIPANA & CO.

Erdan Suero

Cristina Suralvo
OCAMPO & SURALVO
LAW OFFICES

Shennan Sy KALAW SY VIDA SELVA & CAMPOS

Jeoffrey Tacio
BUREAU OF CUSTOMS

Pacifico Rolando Tacub BUREAU OF CUSTOMS

Jaime R. Tapay
JR TAPAY CONSTRUCTION

Doris P. Torres STAMM INTERNATIONAL, INC.

Diana Jean M. Tuazon CARPO LAW AND ASSOCIATES

Bernard Joseph Tumaru ANGARA ABELLO CONCEPCION REGALA & CRUZ LAW OFFICES (ACCRALAW)

BUREAU OF INTERNAL REVENUE

Denise Anne V. Sales ROMULO, MABANTA, BUENAVENTURA, SAYOC & DE LOS ANGELES, MEMBER OF LEX MUNDI

Charles Veloso QUISUMBING TORRES, MEMBER FIRM OF BAKER MCKENZIE INTERNATIONAL

Priscela Verzonilla LOCAL GOVERNMENT OF QUEZON CITY

Normita Villaruz VILLARUZ, VILLARUZ AND CO. CPAS

Donabel Villegas ISLA LIPANA & CO.

Chiu Ying Wong

Albert Vincent Yu Chang GATMAYTAN YAP PATACSIL GUTIERREZ & PROTACIO (C&G LAW)

Oliver S. Yuan YUAN & ASSOCIATES LAW FIRM

Redentor C. Zapata QUASHA ANCHETA PENA & NOLASCO

Gil Roberto Zerrudo QUISUMBING TORRES, MEMBER FIRM OF BAKER MCKENZIE INTERNATIONAL

POLAND

ECE PROJEKTMANAGEMENT POLSKA SP. Z O.O.

ENERGY REGULATORY OFFICE

Wojciech Andrzejewski KANCELARIA PRAWNA PISZCZ, NOREK I WSPÓLNICY SP.K.

Marcin Bącal CDZ LEGAL ADVISORS

Tomasz Baranczyk
PWC POLAND

Michał Barłowski WARDYŃSKI & PARTNERS

Justyna Bartnik MORAWSKI & PARTNERS LAW FIRM

Paulina Blukacz MINISTRY OF FINANCE Joanna Bugajska

Łukasz Chruściel RACZKOWSKI PARUCH LAW FIRM IUS LABORIS POLAND GLOBAL HR LAWYERS

Karolina Czapska RACZKOWSKI PARUCH LAW FIRM IUS LABORIS POLAND GLOBAL HR LAWYERS

Magdalena Czarnecka DLA PIPER WIATER SP.K.

Dariusz Dąbrowski REGIONAL COMMERCIAL COURT

Michał Dąbrowski MINISTRY OF JUSTICE

Aleksandra Danielewicz DLA PIPER WIATER SP.K.

Andrzej Dmowski RUSSELL BEDFORD POLAND SP. Z O.O.—MEMBER OF RUSSELL BEDFORD INTERNATIONAL

Bartosz Draniewicz KANCELARIA PRAWA GOSPODARCZEGO I EKOLOGICZNEGO DR BARTOSZ DRANIEWICZ

Edyta Dubikowska SQUIRE PATTON BOGGS

Patryk Filipiak FILIPIAKBABICZ LEGAL, ZIMMERMAN FILIPIAK RESTRUKTURYZACJA SA

Marek Gajowczyk

Maciej Geromin KRÓLIKOWSKI | MARCZUK I GEROMIN

Jacek Gizinski DLA PIPER WIATER SP.K.

Michał Gliński WARDYŃSKI & PARTNERS

Rafał Godlewski WARDYŃSKI & PARTNERS

Bartosz Groele TOMASIK, PAKOSIEWICZ, GROELE ADWOKACI I RADCOWIE PRAWNI SP.P.

Andrzej Grześkiewicz GRIDNET

Małgorzata Herda WHITE & CASE M. STUDNIAREK I WSPÓLNICY—KANCELARIA PRAWNA SP.K.

Marcin Hołówka KANCELARIA ADWOKATA MARCINA HOŁÓWKI

Michal Jadwisiak WHITE & CASE M. STUDNIAREK I WSPÓLNICY—KANCELARIA PRAWNA SP.K.

Jakub Jędrzejak WKB WIERCIŃSKI KWIECIŃSKI BAFHR

Magdalena Kalińska WKB WIERCIŃSKI KWIFCIŃSKI BAFHR

Mateusz Kaliński KANCELARIA PRAWA RESTRUKTURYZACYJNEGO I UPADLOSCIOWEGO TATARA I WSPOLPRACOWNICY

Karolina Kalucka DLA PIPER WIATER SP.K.

Aleksandra Kaminska DENTONS Tomasz Kański SOŁTYSIŃSKI KAWECKI & SZLEZAK

Iwona Karasek-Wojciechowicz KARASEK & WEJMAN I AW FIRM

Igor Kondratowicz CMS CAMERON MCKENNA

Błażej Korczak MINISTRY OF INFRASTRUCTURE AND CONSTRUCTION

Tomasz Korf THE ODRA-VISTULA FLOOD MANAGEMENT PROJECT COORDINATION UNIT

BAKER MCKENZIE
Anna Krzanicka-Burda

Jacek Korzeniewski

DLA PIPER WIATER SP.K.

Michal Kuratowski DLA PIPER WIATER SP.K.

Iga Kwasny MOORE STEPHENS CENTRAL AUDIT SP. Z O.O.

Ewa Łachowska-Brol Wierzbowski Eversheds Sutherland Sp.K., Member OF Eversheds Sutherland (FUROPE) HIMITED

Wojciech Langowski MILLER CANFIELD

Katarzyna Lawinska BAKER MCKENZIE

Monika Leszko DLA PIPER WIATER SP.K.

Konrad Piotr Lewandowski MAURICE WARD & CO. SP. Z.O.O.

Agnieszka Lisiecka WARDYŃSKI & PARTNERS

Tomasz Listwan MOORE STEPHENS CENTRAL AUDIT SP. Z O.O.

Paweł Ludwiniak ELTECH

Konrad Marciniuk MILLER CANFIELD

Marta Marczak KANCELARIA ADWOKATA MARCINA HOŁÓWKI

Adam Marszałek DLA PIPER WIATER SP.K.

Radosław Maruszkin DLA PIPER WIATER SP.K.

Pawel Meus GIDE LOYRETTE NOUEL POLAND WARSAW

Tomasz Michalik MDDP MICHALIK DŁUSKA DZIEDZIC I PARTNERZY

Anna Miernik CLIFFORD CHANCE

Adriana Mikołajczyk KAMIŃSKI & PARTNERS KANCELARIA PRAWNICZA SP. K.

Tomasz Milewski MILLER CANFIELD

Justyna Mlodziaowska SOŁTYSIŃSKI KAWECKI & SZLEZAK

Joanna Młot CMS CAMERON MCKENNA

Marcin Moj KANCELARIA ADWOKATA MARCINA HOŁÓWKI Adam Morawski MORAWSKI & PARTNERS I AW FIRM

Grzegorz Namiotkiewicz CLIFFORD CHANCE

Michal Niemirowicz-Szczytt LEX IUVAT KANCELARIA RADCY PRAWNEGO MICHAL NIEMIROWICZ-SZCZYTT

Bogdan Nowak THE ODRA-VISTULA FLOOD MANAGEMENT PROJECT COORDINATION UNIT

Marcin Olechowski SOŁTYSIŃSKI KAWECKI & SZLĘZAK

Filip Opoka DLA PIPER WIATER SP.K.

Marta Osowska-Buba WHITE & CASE M. STUDNIAREK I WSPÓLNICY—KANCELARIA PRAWNA SP.K.

Tomasz Ostrowski WHITE & CASE M. STUDNIAREK I WSPÓLNICY—KANCELARIA PRAWNA SP.K.

Sławomir Paruch RACZKOWSKI PARUCH LAW FIRM IUS LABORIS POLAND GLOBAL HR LAWYERS

Miroslav Paszczyk THE ODRA-VISTULA FLOOD MANAGEMENT PROJECT COORDINATION UNIT

Krzysztof Pawlak SOŁTYSIŃSKI KAWECKI & SZLEZAK

Szymon Piechowiak
MINISTRY OF INFRASTRUCTURE
AND CONSTRUCTION

Jan Pierzgalski SOŁTYSIŃSKI KAWECKI & SZLĘZAK

BAKER MCKENZIE Edyta Prociak SOŁTYSIŃSKI KAWECKI

Malgorzata Pietrzak-Paciorek

& SZLĘZAK

Mariusz Purgał

TOMASIK, PAKOSIEWICZ,
GROELE ADWOKACI I
RADCOWIE PRAWNI SP.P.

Anna Ratajczyk-Sałamacha GIDE LOYRETTE NOUEL POLAND WARSAW

Radosław Rudnik CDZ LEGAL ADVISORS

Michal Rusin DLA PIPER WIATER SP.K. Szymon Sakowski

DLA PIPER WIATER SP.K.

Marek Sawicki DLA PIPER WIATER SP.K.

Piotr Siciński PIOTR SICIŃSKI NOTARY Karol Skibniewski

SOŁTYSIŃSKI KAWECKI & SZLĘZAK Jarosław Sosnowski MINISTRY OF INFRASTRUCTURE

AND CONSTRUCTION
Maciej Stepien
PWC POLAND

Ewelina Stobiecka TAYLOR WESSING

Michal Suska

Filip Świtała MINISTRY OF FINANCE

Leonart Szanajca-Kossakowski DLA PIPER WIATER SP.K.

Emil Szczepanik
MINISTRY OF JUSTICE

Łukasz Szegda WARDYŃSKI & PARTNERS

Karol Tatara KANCELARIA PRAWA RESTRUKTURYZACYJNEGO I UPADLOSCIOWEGO TATARA I WSPOLPRACOWNICY

Dariusz Tokarczuk GIDE LOYRETTE NOUEL POLAND WARSAW

Mateusz Tusznio
WARDYŃSKI & PARTNERS

Maciej Urbaniak MINISTRY OF INFRASTRUCTURE AND CONSTRUCTION

Dominika Wagrodzka BNT NEUPERT ZAMORSKA & ZAMORSKA PARTNERZY SP.J.

Emilia Waszkiewicz BAKER MCKENZIE

Wojciech Wątor CLIFFORD CHANCE

Cezary Wernic
MINISTRY OF FINANCE

Sebastian Wieczorek DENTONS

Anna Wietrzyńska-Ciołkowska DLA PIPER WIATER SP.K.

Jakub Wiewióra KAMIŃSKI & PARTNERS KANCELARIA PRAWNICZA SP. K.

Patrick Wilhelmsen KANCELARIA ADWOKATA MARCINA HOŁÓWKI

Anna Wojciechowska WKB WIERCIŃSKI KWIECIŃSKI BAEHR

Jakub Woliński BNT NEUPERT ZAMORSKA & ZAMORSKA PARTNERZY SP.J.

Steven Wood BLACKSTONES

Edyta Zalewska GIDE LOYRETTE NOUEL POLAND WARSAW

Maciej Zalewski WHITE & CASE M. STUDNIAREK I WSPÓLNICY—KANCELARIA PRAWNA SP.K.

Dariusz Zimnicki CDZ LEGAL ADVISORS

Agnieszka Ziółek CMS CAMERON MCKENNA

Katarzyna Zukowska WARDYŃSKI & PARTNERS

Krzysztof Żyto CDZ LEGAL ADVISORS

PORTUGAL

Victor Abrantes
INTERNATIONAL SALES AGENT

Maria Isabel Abreu
POLYTECHNIC INSTITUTE
OF BRAGANCA

Francisco Vieira de Almeida MORAIS LEITÃO, GALVÃO TELES, SOARES DA SILVA & ASSOCIADOS, MEMBER OF LEX MUNDI Bruno Andrade Alves PWC PORTUGAL

Igor Amarii MBS ADVOGADOS

Luís Antunes LUFTEC—TÉCNICAS ELÉCTRICAS LDA

Filipa Arantes Pedroso MORAIS LEITÃO, GALVÃO TELES, SOARES DA SILVA & ASSOCIADOS, MEMBER OF LEX MUNDI

Miguel Azevedo GARRIGUES PORTUGAL SLP—SUCURSAL

João Banza PWC PORTUGAL

Manuel P. Barrocas BARROCAS ADVOGADOS

Jeanine Batalha Ferreira PWC PORTUGAL

Mark Bekker BEKKER LOGISTICA

Andreia Bento Simões MORAIS LEITÃO, GALVÃO TELES, SOARES DA SILVA & ASSOCIADOS, MEMBER OF LEX MUNDI

João Bettencourt da Camara CREDINFORMAÇÕES—EQUIFAX

Cristina Bogado Menezes RSA RAPOSO SUBTIL E ASSOCIADOS

Susana Caetano PWC PORTUGAL

Rui Capote PLEN—SOCIEDADE DE ADVOGADOS, RL

Fernando Cardoso da Cunha GALI MACEDO & ASSOCIADOS

João Carneiro MIRANDA & ASSOCIADOS

Isa Carvalho
MBS ADVOGADOS

Rui Carvalho

ABREU ADVOGADOS

Jaime Carvalho Esteves PWC PORTUGAL

Tiago Castanheira Marques ABREU ADVOGADOS

Vitor Coropos EDP DISTRIBUIÇÃO— ENERGIA, SA

Pedro Costa ERSE

Luis Dias BANCO DE PORTUGAL

João Duarte de Sousa GARRIGUES PORTUGAL SLP—SUCURSAL

Sara Ferraz Mendonça MORAIS LEITÃO, GALVÃO TELES, SOARES DA SILVA & ASSOCIADOS, MEMBER OF LEX MUNDI

Ana Luisa Ferreira ABREU ADVOGADOS

Rita Ferreira Lopes MORAIS LEITÃO, GALVÃO TELES, SOARES DA SILVA & ASSOCIADOS, MEMBER OF LEX MUNDI

Eduardo Fonseca PWC PORTUGAL Joana Galvão Teles MORAIS LEITÃO GALVÃO TELES SOARES DA SILVA & ASSOCIADOS

Antonio Garcia
BANCO DE PORTUGAL

Francisco Gomes
PWC PORTUGAI

Jorge Salvador Gonçalves GARRIGUES PORTUGAL SI P—SUCURSAL

Carlos Guedes Vaz SGOC SOUSA GUEDES, OLIVEIRA COUTO & ASSOCIADOS, SOC. ADVOGADOS RL

Nuno Gundar da Cruz MORAIS LEITÃO, GALVÃO TELES, SOARES DA SILVA & ASSOCIADOS, MEMBER OF LEX MUNDI

Tiago Lemos PLEN—SOCIEDADE DE ADVOGADOS, RL

Bruno Lobato MOUTEIRA GUERREIRO, ROSA AMARAL & ASSOCIADOS—SOCIEDADE DE ADVOGADOS RL

Jorge Pedro Lopes POLYTECHNIC INSTITUTE OF BRAGANÇA

Helga Lopes Ribeiro MOUTEIRA GUERREIRO, ROSA AMARAL & ASSOCIADOS—SOCIEDADE DE ADVOGADOS RL

Tiago Gali Macedo GALI MACEDO & ASSOCIADOS

Ana Margarida Maia MIRANDA & ASSOCIADOS

Daniela Marques Marinho
GALI MACEDO & ASSOCIADOS

Catarina Medeiros PWC PORTUGAL

Patricia Melo Gomes MORAIS LEITÃO, GALVÃO TELES, SOARES DA SILVA & ASSOCIADOS, MEMBER OF LEX MUNDI

Joaquim Luís Mendes GRANT THORNTON CONSULTORES LDA.

Andreia Morins PWC PORTUGAL

António Mouteira Guerreiro MOUTEIRA GUERREIRO, ROSA AMARAL & ASSOCIADOS—SOCIEDADE DE ADVOGADOS RL

Rita Nogueira Neto GARRIGUES PORTUGAL SLP—SUCURSAL

Catarina Nunes PWC PORTUGAL

Armando Palavras EDP DISTRIBUIÇÃO— ENERGIA, SA

Eduardo Paulino MORAIS LEITÃO, GALVÃO TELES, SOARES DA SILVA & ASSOCIADOS, MEMBER OF LEX MUNDI

Rui Peixoto Duarte ABREU ADVOGADOS

Eduardo Pereira PWC PORTUGAL Fernando Pereira AUTORIDADE TRIBUTÁRIA E ADUANEIRA

Mónica Pimenta GARRIGUES PORTUGAL SLP—SUCURSAL

Pedro Catão Pinheiro GALI MACEDO & ASSOCIADOS

Isabel Pinheiro Torres

ABREU ADVOGADOS

Acácio Pita Negrão PLEN—SOCIEDADE DE ADVOGADOS, RL

Margarida Ramalho ASSOCIAÇÃO DE EMPRESAS DE CONSTRUÇÃO, OBRAS PÚBLICAS E SERVIÇOS

Sara Reis MIRANDA & ASSOCIADOS

Maria João Ricou CUATRECASAS, GONÇALVES PEREIRA, RL (PORTUGAL)

Filomena Rosa INSTITUTO DOS REGISTOS E DO NOTARIADO

Maria do Ceu Santiago MBS ADVOGADOS

Filipe Santos Barata GÓMEZ-ACEBO & POMBO ABOGADOS, SLP SUCURSAL EM PORTUGAL

Cláudia Santos Malaquias MIRANDA & ASSOCIADOS

Ana Sofia Silva CUATRECASAS, GONÇALVES PEREIRA, RL (PORTUGAL)

Pedro Soares da Silva MORAIS LEITÃO, GALVÃO TELES, SOARES DA SILVA & ASSOCIADOS, MEMBER OF LEX MUNDI

Rui Silva PWC PORTUGAI

João Silva Pereira BARROCAS ADVOGADOS

Francisco Sousa Guedes SGOC SOUSA GUEDES, OLIVEIRA COUTO & ASSOCIADOS, SOC. ADVOGADOS RL

Carmo Sousa Machado ABREU ADVOGADOS

Adriano Squilacce URÍA MENÉNDEZ—PROENÇA DE CARVALHO

Henrique Valente
MIRANDA & ASSOCIADOS

Gonçalo Vaz Osório BIND SOCIEDADE DE ADVOGADOS

Ricardo Veloso RICARDO VELOSO & ADVOGADOS ASSOCIADOS

António Vicente Marques AVM ADVOGADOS

Diogo Vitorino Martins MOUTEIRA GUERREIRO, ROSA AMARAL & ASSOCIADOS—SOCIEDADE DE ADVOGADOS RL

PUERTO RICO (U.S.)

AUTORIDAD DE ENERGÍA ELÉCTRICA

Alfredo Alvarez-Ibañez O'NEILL & BORGES LLC Olga Angueira COLEGIO DE ARQUITECTOS Y ARQUITECTOS PAISAJISTAS DE PUERTO RICO

Hermann Bauer O'NEILL & BORGES LLC

O'NEILL & BORGES LLC
Pedro Ortiz Bey
BUFETE ORTIZ UBIÑAS

Nicole Berio

& ALDAHONDO

Jorge Capó Matos

O'NEILL & BORGES I I C

Vilna Cedano O'NEILL & BORGES LLC

Odemaris Chacon

Carla Diaz

Francisco Dox GOLDMAN ANTONETTI & CÓRDOVA LLC

Alfonso Fernández

Denisse Flores
PWC PUERTO RICO

Carla Garcia
O'NEILL & BORGES LLC

Ricardo Garcia-Negron MCCONNELL VALDÉS LLC

Nelson William González COLEGIO DE NOTARIOS DE PUERTO RICO

Pedro Janer CMA ARCHITECTS & ENGINEERS LLP

Antonio Molina PIETRANTONI MÉNDEZ & ALVAREZ LLC

Jose Armando Morales Rodriguez JAM CARGO SALES INC.

Jhansel Núñez

Virmarily Pacheco COLEGIO DE NOTARIOS DE PUERTO RICO

Jorge Peirats PIETRANTONI MÉNDEZ & ALVAREZ LLC

Diego R. Puello Álvarez MCCONNELL VALDÉS LLC

O'NEILL & BORGES LLC
Jesus Rivera
BANCO POPULAR DE

Marta Ramirez

PUERTO RICO
Kenneth Rivera-Robles
FPV & GALÍNDEZ CPAS,
PSC—MEMBER OF RUSSELL
REDEORD INTERNATIONAL

Victor Rodriguez
MULTITRANSPORT

Griselda Rodriguez Collado
CENTRO JUDICIAL DE SAN JUAN

Antonio Roig
O'NEILL & BORGES LLC

Edgardo Rosa FPV & GALÍNDEZ CPAS, PSC—MEMBER OF RUSSELL BEDFORD INTERNATIONAL

Jorge M. Ruiz Montilla MCCONNELL VALDÉS LLC Eliot Santos COLEGIO DE ARQUITECTOS Y ARQUITECTOS PAISAJISTAS DE PUERTO RICO

Jaime Santos PIETRANTONI MÉNDEZ & ALVAREZ LLC

Tania Vazquez Maldonado BANCO POPULAR DE PUERTO RICO

Raúl Vidal y Sepúlveda OMNIA ECONOMIC SOLUTIONS LLC

Nayuan Zouairabani O'NEILL & BORGES LLC

OATAR

MINISTRY OF ECONOMY AND COMMERCE

Sajedah Abu Farah BADRI AND SALIM EL MEOUCHI LAW FIRM, MEMBER OF INTERLEGES

Hani Al Naddaf AL TAMIMI & COMPANY IN ASSOCIATION WITH ADV. MOHAMMED AL MARRI

Abdulla Mohamed Al Naimi
OATAR CREDIT BUREAU

Grace Alam BADRI AND SALIM EL MEOUCHI LAW FIRM, MEMBER OF INTERLEGES

Rashed Albuflasa
NOBLE GLOBAL LOGISTICS

Farhat Ali PWC QATAR

Mohammad Alkhalifa
MINISTRY OF JUSTICE

Maream Al-Mannai QATAR CREDIT BUREAU

Maitha Al-Naemi MINISTRY OF JUSTICE

Jassem AlShibani QATAR GENERAL ELECTRICITY AND WATER CORPORATION (KAHRAMAA)

Ahmed Al-Thani QATAR CREDIT BUREAU

Zied Alzobi MINISTRY OF JUSTICE

Jose Jason Arnedo NOBLE GLOBAL LOGISTICS

Amira Awad
MINISTRY OF JUSTICE

Ayed Ayad QATAR CREDIT BUREAU

Imran Ayub KPMG QATAR

Nikka Badana PWC QATAR

Hatim Dalal NOBLE GLOBAL LOGISTICS

Michael Earley
SULTAN AL-ABDULLA
& PARTNERS

Ahmed Eljaale AL TAMIMI & COMPANY IN ASSOCIATION WITH ADV. MOHAMMED AL MARRI

Mohammed Fouad SULTAN AL-ABDULLA & PARTNERS Ahmed Jaafir AL TAMIMI & COMPANY IN ASSOCIATION WITH ADV. MOHAMMED AL MARRI

Tamsyn Jones KPMG QATAR Dani Kabbani EVERSHEDS

Upuli Kasthuriarachchi PWC QATAR

Pradeep Kumar DIAMOND SHIPPING SERVICES

Frank Lucente AL TAMIMI & COMPANY IN ASSOCIATION WITH ADV. MOHAMMED AL MARRI

Frank Lucinti
AL TAMIMI & COMPANY IN
ASSOCIATION WITH ADV.
MOHAMMED AL MARRI

Seem Maleh AL TAMIMI & COMPANY IN ASSOCIATION WITH ADV. MOHAMMED AI MARRI

Julie Menhem EVERSHEDS

Ahmed Morsi FD CONSULT

Ahmed Tawfik Nassim
AHMED TAWFIK & CO.
CERTIFIED PUBLIC ACCOUNTANT

Neil O'Brien PWC OATAR

Ferdinand Ray Ona II
NOBLE GLOBAL LOGISTICS

Michael Palmer SQUIRE PATTON BOGGS (MEA) LLP

Sony Pereira NATIONAL SHIPPING AND MARINE SERVICES COMPANY WLL

Paul Prescott
PINSENT MASONS LLP

Lilia Sabbagh BADRI AND SALIM EL MEOUCHI LAW FIRM, MEMBER OF INTERLEGES

Mohamed Samy MINISTRY OF JUSTICE

Murad Sawalha
AL TAMIMI & COMPANY IN
ASSOCIATION WITH ADV.
MOHAMMED AL MARRI

Zain Al Abdin Sharar QATAR INTERNATIONAL COURT AND DISPUTE RESOLUTION CENTRE

Ali Sophie TALAL ABU-GHAZALEH LEGAL (TAG-LEGAL)

ROMANIA

Daniel Alexie MARAVELA & ASOCIAȚII

Cosmin Anghel
CLIFFORD CHANCE BADEA SPRL

Mihai Anghel ŢUCA ZBÂRCEA & ASOCIAŢII

Gabriela Anton
TUCA ZBÂRCEA & ASOCIATII

Raluca Diana Antonescu NESTOR NESTOR DICULESCU KINGSTON PETERSEN

Francesco Atanasio ENEL Ioana Avram EVERSHEDS LINA & GUIA SCA

Cristina Badea NESTOR NESTOR DICULESCU KINGSTON PETERSEN

Anca Băițan MARAVELA & ASOCIAȚII

Georgiana Balan D&B DAVID ŞI BAIAS LAW FIRM Florina Balanescu

Irina Elena Bănică POP & PARTNERS SCA ATTORNEYS-AT-LAW

FNFI

Sorina Baroi

MARAVELA & ASOCIATII

Monica Biciusca

ANGHEL STABB & PARTNERS

Sebastian Boc WOLF THEISS Maria Cambien PWC ROMANIA

George Căta MUȘAT & ASOCIAȚII

loana Cercel D&B DAVID ŞI BAIAS LAW FIRM

Marius Chelaru STOICA & ASOCIAȚII— SOCIETATE CIVILĂ DE AVOCAȚI

Teodor Chirvase

Razvan Constantinescu DENTONS EUROPE—TODOR SI ASOCIATII SPARL

Anamaria Corbescu DENTONS EUROPE—TODOR SI ASOCIATII SPARL

Tiberiu Csaki DENTONS EUROPE—TODOR SI ASOCIATII SPARL

Radu Damaschin NESTOR NESTOR DICULESCU KINGSTON PETERSEN

Anca Danilescu ZAMFIRESCU RACOȚI & PARTNERS ATTORNEYS-AT-LAW

Dan Dascalu D&B DAVID ŞI BAIAS LAW FIRM

Adrian Deaconu TAXHOUSE SRL

Luminița Dima NESTOR NESTOR DICULESCU KINGSTON PETERSEN

Rodica Dobre PWC ROMANIA

Monia Dobrescu
MUŞAT & ASOCIAŢII

Mihai Dolhescu CLIFFORD CHANCE BADEA SPRL

Laura Adina Duca NESTOR NESTOR DICULESCU KINGSTON PETERSEN

Serban Epure BIROUL DE CREDIT

Iulia Ferăstrău-Grigore JINGA & ASOCIATII

Adriana Gaspar NESTOR NESTOR DICULESCU KINGSTON PETERSEN

Oana Gavril TUCA ZBÂRCEA & ASOCIAȚII

Isabela Gheorghe
DENTONS EUROPE—TODOR
SI ASOCIATII SPARL

George Ghitu *MUŞAT & ASOCIAŢII* Ciprian Glodeanu

WOLF THEISS
Adina Grosu
DENTONS EUROPE—TODOR

SI ASOCIATII SPARL Ana-Maria Hrituc PROTOPOPESCU, PUSCAS SI ASOCIAȚII

Alexandra Ichim

Mihaela loja NESTOR NESTOR DICULESCU KINGSTON PETERSEN

Diana Emanuela Ispas NESTOR NESTOR DICULESCU KINGSTON PETERSEN

Andra Joacalesne
ANGHEL STABB & PARTNERS

Cristian Lina EVERSHEDS LINA & GUIA SCA

Edita Lovin RETIRED JUDGE OF ROMANIAN SUPREME COURT OF JUSTICE

lleana Lucian MUŞAT & ASOCIAŢII

Flavia Lungu NESTOR NESTOR DICULESCU KINGSTON PETERSEN

Smaranda Mandrescu POP & PARTNERS SCA ATTORNEYS-AT-LAW

Gelu Titus Maravela MARAVELA & ASOCIAȚII

Alexandra-Mikaela Măruţoiu NESTOR NESTOR DICULESCU KINGSTON PETERSEN

Neil McGregor MCGREGOR & PARTNERS SCA

MARAVELA & ASOCIAȚII Maria Cristina Metelet POP & PARTNERS SCA

Mirela Metea

ATTORNEYS-AT-LAW

Cătălina Mihăilescu

ŢUCA ZBÂRCEA & ASOCIAŢII Mădălina Mihalcea ZAMFIRESCU RACOŢI & PARTNERS ATTORNEYS-AT-LAW

Stefan Mihartescu D&B DAVID ŞI BAIAS LAW FIRM

Mihaela Mitroi

PWC ROMANIA

Cosmin Mocanu STRATULA MOCANU & ASOCIATII

Gabriela Muresan
CLIFFORD CHANCE BADEA SPRL

Flaviu Nanu WOLF THEISS

Adriana Neagoe NATIONAL BANK OF ROMANIA

Manuela Marina Nestor NESTOR NESTOR DICULESCU KINGSTON PETERSEN

Theodor Catalin Nicolescu NICOLESCU & PERIANU LAW FIRM

Raluca Niță *MARAVELA & ASOCIAȚII*

Raluca Onufreiciuc SĂVESCU & ASOCIAȚII Andrei Ormenean MUȘAT & ASOCIAȚII Alexandra Paduraru DRAKOPOULOS LAW FIRM

Bogdan Papandopol DENTONS EUROPE—TODOR SI ASOCIATII SPARL

Mircea Parvu SCPA PARVU SI ASOCIATII

Ovidiu-Theodor Pârvu SCPA PARVU SI ASOCIATII

MARAVELA & ASOCIAȚII
Laurentiu Petre

Ada Pascu

SĂVESCU & ASOCIAȚII
Alina Pintica

TUCA ZBÂRCEA & ASOCIAȚII
Carolina Pletniuc

EVERSHEDS LINA & GUIA SCA Mihai Popa

MUŞAT & ASOCIAŢII
Alina Elena Popescu
MARAVELA & ASOCIAŢII

Iulian Popescu MUŞAT & ASOCIAŢII

Mariana Popescu NATIONAL BANK OF ROMANIA

Tiberiu Potyesz BITRANS LTD.

Olga Preda POP & PARTNERS SCA ATTORNEYS-AT-LAW

Laura Radu STOICA & ASOCIAŢII— SOCIETATE CIVILĂ DE AVOCAŢI

Magdalena Raducanu DENTONS EUROPE—TODOR SI ASOCIATII SPARL

Dana Rădulescu MARAVELA & ASOCIAȚII

Argentina Rafail
DENTONS EUROPE—TODO
SI ASOCIATII SPARL

Corina Ricman
CLIFFORD CHANCE BADEA SPRL

Alexandra-Elena Rimbu MARAVELA & ASOCIAȚII

Bogdan Riti
MUŞAT & ASOCIAŢII

Ioan Roman MARAVELA & ASOCIATII

TAXHOUSE SRL Adrian Roseti

DRAKOPOULOS LAW FIRM Cristina Sandu TAXHOUSE SRL

Angela Rosca

Raluca Sanucean
TUCA ZBÂRCEA & ASOCIATII

Andrei Săvescu Săvescu & Asociatii

Adina Mihaela Simion
DENTONS EUROPE—TODOR
SI ASOCIATII SPARL

Corina Simion PWC ROMANIA

Alina Solschi MUSAT & ASOCIATII

Oana Soviani DENTONS EUROPE—TODOR SI ASOCIATII SPARL

David Stabb

ANGHEL STABB & PARTNERS

Ionut Stancu
NESTOR NESTOR DICULESCU
KINGSTON PETERSEN

Ramona Stefan NESTOR NESTOR DICULESCU KINGSTON PETERSEN

Marie-Jeanne Stefanescu

Tania Stefanita TAXHOUSE SRL

Irina Stoicescu EVERSHEDS LINA & GUIA SCA

Sorin Corneliu Stratula STRATULA MOCANU & ASOCIATII

Felix Tapai MARAVELA & ASOCIAȚII

Diana Tătulescu NESTOR NESTOR DICULESCU KINGSTON PETERSEN

Amelia Teis D&B DAVID ŞI BAIAS LAW FIRM

Ciprian Timofte ŢUCA ZBÂRCEA & ASOCIAŢII

Anda Todor

DENTONS EUROPE—TODOR
SI ASOCIATII SPARL

Adela Topescu PWC ROMANIA

Madalina Trifan
DENTONS EUROPE—TODOR
SI ASOCIATII SPARL

Ada Ţucă JINGA & ASOCIAŢII Cristina Tutuianu PWC ROMANIA

Andrei Vartires

DENTONS EUROPE—TODOR
SI ASOCIATII SPARL

Cosmin Vasilescu
DENTONS EUROPE—TODOR
SI ASOCIATII SPARL

Anca Vatasoiu MUŞAT & ASOCIAŢII

Cristina Gabriela Vedel POP & PARTNERS SCA ATTORNEYS-AT-LAW

Luigi Vendrami DHL INTERNATIONAL ROMANIA

Daniel Nicolae Vinerean

Maria Vlad JINGA & ASOCIAŢII

Andrei Vlasin D&B DAVID ŞI BAIAS LAW FIRM

RUSSIAN FEDERATION

ARCKITEKTURNAYA MASTERSKAYA MIRONOVA

FEDERAL CUSTOMS SERVICE

FEDERAL SERVICE FOR STATE REGISTRATION, CADASTER AND CARTOGRAPHY IN MOSCOW

FEDERAL SERVICE FOR STATE REGISTRATION, CADASTER AND CARTOGRAPHY IN ST. PETERSBURG

FORTE TAX & LAW LLC

SAINT PETERSBURG SUPPLY COMPANY

Andrei Afanasiev BAKER MCKENZIE Anna Afanasveva

Anna Afanasyeva KHRENOV & PARTNERS

Teymur Akhundov ALRUD LAW FIRM Vera Akimkina

Anton Aleksandrov MONASTYRSKY, ZYUBA, STEPANOV & PARTNERS

Aleksey Alekseevich Dobashin KROST CONSTRUCTION

Mikhail Alyabyev ART DE LEX

Anatoly E. Andriash NORTON ROSE FULBRIGHT (CENTRAL EUROPE) LLP

Alexandr Androsov MOSENERGOSBYT

Olga Anikina BAKER MCKENZIE

Mikhail Antonov ASPECTUM LAW FRIM

Evgeniy Arbuzov ART DE LEX

David Arziani DECHERT LLP

Suren Avakov AVAKOV TARASOV & PARTNERS

Vladimir S. Averyanov LAW OFFICE OF AVERYANOV & OLENEV

Maksim Anatolyevich Bagel GARANT ENERGO

Stefan Bakh PUBLISHING HOUSE CUSTOMS TERMINALS

Tatiana Baklashova YUST LAW FIRM

Vladimir Barbolin CLIFFORD CHANCE Polina Bardina

PEPELIAEV GROUP
Marc Bartholomy

CLIFFORD CHANCE
Maryana Batalova

DECHERT LLP Roman Belanov

KHRENOV & PARTNERS Evgenia Belokon NORTON ROSE FULBRIGHT (CENTRAL EUROPE) LLP

Kirill Belyakov ASPECTUM LAW FRIM

ASPECTÚM LAW FRIM Victoria Belykh

OKB—UNITED CREDIT BUREAU

Artem Berlin KACHKIN & PARTNERS

Dmitry Bessolitsyn PRICEWATERHOUSECOOPERS LEGAL

Nikita Beylin
SQUIRE PATTON BOGGS
MOSCOW LLC

Ekaterina Boeva ALRUD LAW FIRM

Sergey Bogatyev BEITEN BURKHARDT RECHTSANWÄLTE (ATTORNEYS-AT-LAW)

Ruslana Bogdanova FAKT

Andrey Bondarchuk
COMMITTEE ON URBAN
DEVELOPMENT AND
ARCHITECTURE OF
ST. PETERSBURG
Thomas Brand

BRAND & PARTNER

NOTARY DMITRY BUBLY Anna Burdina KHRENOV & PARTNERS

Dmitry Bubly

Andrei Butsukin MINISTRY OF FINANCE

Maria Bykovskaya GIDE LOYRETTE NOUEL, MEMBER OF LEX MUNDI

Elena Chernevskaya Dmitry Churin CAPITAL LEGAL SERVICES

Svetlana Dagadina CLIFF LEGAL SERVICES

Darya Degtyareva ALRUD LAW FIRM

Tatyana Dementyeva ARBITR LEGAL BUREAU

Yana Dianova GRATA INTERNATIONAL

Daniel Dmitriev ENERGIA LLC

Olga Duchenko KACHKIN & PARTNERS

Anastasia Dukhina CAPITAL LEGAL SERVICES

Pavel Dunaev
DECHERT LLP
Anton Dzhuplin
ALRUD LAW FIRM

Alexey Eliseenko

KACHKIN & PARTNERS

Victoria Feleshtin LEVINE BRIDGE

Ilya Fomin GOLSBLAT BLP

Igor Gorokhov CAPITAL LEGAL SERVICES

Anton Grebennikov FWD LLC

Vladimir Grigoriyev COMMITTEE ON URBAN DEVELOPMENT AND ARCHITECTURE OF ST. PETERSBURG

lgor Guschev DUVERNOIX LEGAL

George Gutiev GOLSBLAT BLP Roman Ibriyev

MOESK

Eugene Isaev

AWARA GROUP

Anton Isakov GOLSBLAT BLP

Andrey Ivanov KHRENOV & PARTNERS

Marya Ivoylova KHRENOV & PARTNERS

Anton Kabakov AWARA GROUP

BAKER MCKENZIE

Polina Kachkina KACHKIN & PARTNERS Maxim Kalinin

Nadezhda Karavanova DEPARTMENT OF URBAN PLANNING POLICY OF MOSCOW

Alexey Karchiomov EGOROV PUGINSKY AFANASIEV & PARTNERS Denis Konstantinovich Karetkin LENAVIASNAR

Pavel Karpunin
CAPITAL LEGAL SERVICES

Ekaterina Karunets BAKER MCKENZIE Ivan Khaydurov HOUGH TROFIMOV

& PARTNERS

Alexander Khretinin
HERBERT SMITH
FREEHILLS CIS LLP

Viktoria Kim HYUNDAI MOTOR MANUFACTURING RUS, LLC

Snezhana Kitaeva *LENENERGO* Ilya Kokorin *BUZKO & PARTNERS*

Vitaly Kolesnikov FEDERAL TAX SERVICE OF THE RUSSIAN FEDERATION

Jeanna Kolesnikova PLESHAKOV, USHKALOV & PARTNERS

Vadim Kolomnikov DEBEVOISE & PLIMPTON LLP

Aleksey Konevsky PEPELIAEV GROUP Alexander Korkin BAKER MCKENZIE

Alexandr Korneev PUPLIC JOINT STOCK COMPANY ROSSETI

Ivan Korolenko LEVINE BRIDGE

Sergey Korolev MONASTYRSKY, ZYUBA, STEPANOV & PARTNERS

Evgenia Korotkova DECHERT LLP

Anna Aleksandrovna Korshunova CJSC BALTIYSKAYA ZHEMCHUZHINA

Evgeniy Koshkarov

Igor Kostennikov YUST LAW FIRM Yuri Kovalev

VOSKHOD Vadim Kovalyov

CAPITAL LEGAL SERVICES Alyona Kozyreva NORTON ROSE FULBRIGHT (CENTRAL EUROPE) LLP

Ekaterina Krylova MOSCOW INVESTORS ASSOCIATION

Elena Kukushkina BAKER MCKENZIE

Leonid Kulakov COMMITTEE ON URBAN DEVELOPMENT AND ARCHITECTURE OF ST. PETERSBURG

Yaroslav Kulik *ART DE LEX* Maxim Kulkov

KULKOV, KOLOTILOV & PARTNERS (KK&P)

Dmitry Kuptsov

ALRUD LAW FIRM

Roman Viktorovich Kurzener APPROVAL CENTER

Sergei L. Lazarev RUSSIN & VECCHI

Ekaterina Lazorina PWC RUSSIA

Bogdan Lebed BUDMAKS CONSTRUCTION

Sergei Lee CASTRÉN & SNELLMAN INTERNATIONAL LTD.

Sergey Likhachev GOLSBLAT BLP Yulia Litovtseva PEPELIAEV GROUP

Dmitry Lobachev KHRENOV & PARTNERS

Evgeny Lobanovsky ALRUD LAW FIRM

Maxim Losik CASTRÉN & SNELLMAN INTERNATIONAL LTD.

Oleg Lovtsov DENTONS

Stepan Lubavsky FINEC

Yulia Ludinova COMMITTEE ON URBAN DEVELOPMENT AND ARCHITECTURE OF ST. PETERSBURG

Sergey Lyadov

Aleksandr Lyuboserdov PROFESSIONAL LEGAL CENTER

Dmitry Magonya

Alexei Yurievich Makarovsky MOESK

Ivan Maksimov ASSOCIATION OF INSTITUTIONAL INVESTORS

Elena Malevich SQUIRE PATTON BOGGS MOSCOW LLC Ekaterina Malinina

KHRENOV & PARTNERS

Alisa Manaka MOESK Oleg Matyash

DENTONS Ekaterina Mayorova ALRUD LAW FIRM

Vladimir Meleshin EXPRESS REGISTRATOR Stanislav Mikhaylov HOLDING RBI

Ksenia Mikhaylova CLIFFORD CHANCE Andrey Minaev

KHRENOV & PARTNERS

Andrey Morozov

ASSOCIATION OF

INSTITUTIONAL INVESTORS

Michael Morozov KPMG RUSSIA

Sergey Morozov KHRENOV & PARTNERS

Natalya Morozova VINSON & ELKINS Elena Nazarova SCHNEIDER GROUP

Kliment Nechaev CAPITAL LEGAL SERVICES Dmitry Nekrestyanov KACHKIN & PARTNERS

Tatyana Neveeva EGOROV PUGINSKY AFANASIEV & PARTNERS

Alexey Nikitin BORENIUS ATTORNEYS RUSSIA LTD

Gennady Odarich
PRICEWATERHOUSECOOPERS
LEGAL

Elena Odud AWARA GROUP

Elena Ogawa *LEVINE BRIDGE*

Irina Onikienko CAPITAL LEGAL SERVICES

Aleksey Overchuk FEDERAL TAX SERVICE OF THE RUSSIAN FEDERATION

Olga Pankova BAKER MCKENZIE

Larisa Peshekhonova EGOROV PUGINSKY AFANASIEV & PARTNERS

Irina Peskova
MOSENERGOSBYT

Maya Petrova BORENIUS ATTORNEYS RUSSIA LTD.

Daniil Petrukh
CAPITAL LEGAL SERVICES

Sergey Pikin ENERGY DEVELOPMENT FUND

Leonid Poloskov Anna Ponomareva

GOLSBLAT BLP
Sergei Vladimirovich Popov
SKIV II C

Alexandr Pyatigor MOESK

Alexander Rostovsky CASTRÉN & SNELLMAN INTERNATIONAL LTD.

Alexander Rudyakov YUST LAW FIRM

Anna Rybalko DELOITTE & TOUCHE CIS

Gudisa Sakania MOESK

Kirill Saskov KACHKIN & PARTNERS

Ulf Schneider SCHNEIDER GROUP

Igor Semyonov BUSINESS-INVESTPROM

Lyubov Severinova LENTORG

Vladimir Shabanov YIT SAINT-PETERSBURG JSC

Anna Shalaginova LSR NEDVIZHIMOST-C3

Alexei Shcherbakov TSDS GROUP OF COMPANIES

Alexander Shevchuk ASSOCIATION OF INSTITUTIONAL INVESTORS

Aleksandra Shishova NEKTOROV, SAVELIEV & PARTNERS

Tatiana Shlenchakova DECHERT LLP Dmitry Shunaev HERBERT SMITH FREEHILLS CIS LLP

Vitaly Silin NEKTOROV, SAVELIEV & PARTNERS

Vladimir Skrynnik JUS PRIVATUM LAW FIRM

Mihail Sergeevich Smolko GSP GROUP

Nikolay Solodovnikov PEPELIAEV GROUP

Julia Solomkina LEVINE BRIDGE

Ksenia Soloschenko CASTRÉN & SNELLMAN INTERNATIONAL LTD.

Elena Solovyeva MOSCOW INVESTORS ASSOCIATION

Denis Nikolaevich Sorokin

Sergey Sosnovsky PEPELIAEV GROUP

Armen Stepanian *OPEN LAW* Timothy Stubbs

DENTONS

Ilya Sukharnikov EY VALUATION AND ADVISORY SERVICES LLC

Andrey Sukhov

DEPARTMENT OF URBAN

PLANNING POLICY

OF MOSCOW

Anna Sviridova DENTONS

Dmitry Tarasov AVAKOV TARASOV & PARTNERS

Ilya Tarbaev *ABZ-DORSTROY*

Tatiana Tereshchenko PRIME ADVICE ST. PETERSBURG LAW OFFICE

Vladlena Teryokhina PRICEWATERHOUSECOOPERS LEGAL

Evgeny Timofeev GOLSBLAT BLP

Sergey A. Treshchev SQUIRE PATTON BOGGS MOSCOW LLC

Alexander Tsakoev NORTON ROSE FULBRIGHT (CENTRAL EUROPE) LLP

Liubov Tsvetkova MOSCOW INVESTORS ASSOCIATION

Arman Tumasyan NEKTOROV, SAVELIEV & PARTNERS

Alexandra Ulezko
KACHKIN & PARTNERS

Vyacheslav Ushkalov PLESHAKOV, USHKALOV & PARTNERS

Artem Vasyutin
DELOITTE & TOUCHE CIS

Inna Vavilova PRIME ADVICE ST. PETERSBURG LAW OFFICE

Stanislav Veselov ALRUD LAW FIRM Dmitry Vlasov KULKOV, KOLOTILOV & PARTNERS (KK&P)

Aleksei Volkov NATIONAL BUREAU OF CREDIT HISTORIES

Alexander Volynets DENTONS

Vilena Voronich RUSSIN & VECCHI

Elena Yakusheva PLESHAKOV, USHKALOV & PARTNERS

Andrey Yakushin CENTRAL BANK OF RUSSIA

Vadim Yudenkov GEOTECHNIC LLC

Sergey Yurlov SQUIRE PATTON BOGGS MOSCOW LLC

Vladislav Zabrodin CAPITAL LEGAL SERVICES

Roman Zaitsev DENTONS

Marina Zaykova CLOSED STOCK COMPANY STS ENERGY

Roman Zhavner EGOROV PUGINSKY AFANASIEV & PARTNERS

Evgeny Zhilin YUST LAW FIRM

Ekaterina Znamenskaya NEKTOROV, SAVELIEV & PARTNERS

RWANDA

BOLLORÉ AFRICA LOGISTICS FTHOS ATTORNEYS

& CONSULTANTS

Nzeyimana Aaron
CMA-CGM RWANDA

Ndaru Abdul TRANSAFRICA CONTAINER TRANSPORT LTD.

Saleh Abdullah HEALY CONSULTANTS GROUP PLC

Angel Phionah Ampurire TRUST LAW CHAMBERS

Ray Amusengeri PWC

Alberto Basomingera CABINET ZÉNITH LAW FIRM

Louis de Gonzague Mukerangabo *ELECTRITE*

Kunal Fabiani

Paul Frobisher Mugambwa PWC

Patrick Gashagaza GPO PARTNERS RWANDA

Jean Havugimana ECODESEP LTD.

Auwany Iligira RWANDA ENERGY UTILITY CORPORATION LIMITED

Johnson Kabera KIGALI ALLIED ADVOCATES

Assiel Kamanzi NOTARY PUBLIC

Désiré Kamanzi ENSAFRICA RWANDA Tushabe Karim
RWANDA DEVELOPMENT
ROARD

Eudes Kayumba LANDMARK STUDIO

Théophile Kazeneza CABINET D'AVOCATS KAZENEZA

Lewis Manzi Rugema LAWYER

Merard Mpabwanamaguru CITY OF KIGALI—ONE STOP CENTER FOR CONSTRUCTION

Elonie Mukandoli NATIONAL BANK OF RWANDA

Pascal Mutesa RWANDA ENERGY UTILITY CORPORATION LIMITED

Philippe Nahayo MULINDI FACTORY COMPANY LIMITED

Yannick Ngabonziza RWANDA ENERGY UTILITY CORPORATION LIMITED

Thierry Ngoga Gakuba LEGAL LINE PARTNERS

Grace Nishimwe RWANDA LAND MANAGEMENT AND USE AUTHORITY, OFFICE OF THE REGISTRAR OF LAND TITLES

Tite Niyibizi
INSTITUTE OF LEGAL PRACTICE
AND DEVELOPMENT

Issa Nkurunziza NATIONAL AGRICULTURAL EXPORT DEVELOPMENT BOARD (NAEB)

Martin Nkurunziza GPO PARTNERS RWANDA

Oreste Nshimiyimana MULINDI FACTORY COMPANY LIMITED

Jean Marie Ntakirutinka ENSAFRICA RWANDA

Pius Ntazinda TRUST LAW CHAMBERS

Christy Nyarwaya *PWC*

Dieudonne Nzafashwanayo ENSAFRICA RWANDA

Nelson Ogara

Josue Penaloza Quispe BRALIRWA LTD.

Fred Rwihunda RFM ENGINEERING LTD.

Yves Sangano K-SOLUTIONS AND PARTNERS

Landry Subira ENSAFRICA RWANDA

Valence Tuyizere RWANDA ENERGY UTILITY CORPORATION LIMITED

Asante Twagira ENSAFRICA RWANDA Maureen Wamahiu CREDIT REFERENCE BUREAU AFRICA LTD.

Stephen Zawadi
MILLENNIUM LAW CHAMBERS

SAMOA *BETHAM BROTHERS*

ENTERPRISES LTD.

LESA MA PENN VAAI HOGLUND &

VAAI HOGLUND & TAMATI LAW FIRM

Fiona Ey CLARKE EY KORIA LAWYERS

Anthony Frazier

Taulapapa Brenda Heather-Latu *LATU LAWYERS* Alatina loelu

SMALL BUSINESS ENTERPRISE CENTRE Fa'aolesa Katopau T. Ainu'u

MINISTRY OF JUSTICE & COURTS ADMINISTRATION Matafeo George Latu

LATU LAWYERS Tima Leavai

LEAVAI LAW
Tuala Pat Leota
PUBLIC ACCOUNTANT

Atuaisaute Misipati SMALL BUSINESS ENTERPRISE CENTRE

Keilani Soloi SOLOI SURVEY SERVICES

Wilber Stewart STEWART ARCHITECTURE

Leiataua Tom Tinai INSTITUTION OF PROFESSIONAL ENGINEERS SAMOA (IPES)

Helen Uiese MINISTRY OF COMMERCE, INDUSTRY AND LABOUR

Lautimuia Afoa Uelese Vaai SAMOA SHIPPING SERVICES LTD

SAN MARINO

CENTRAL BANK OF THE REPUBLIC OF SAN MARINO

Simone Arcangeli

AVVOCATO E NOTAIO

Renzo Balsimelli UFFICIO URBANISTICA

Gian Luca Belluzzi STUDIO COMMERCIALE BELLUZZI

Gianna Burgagni STUDIO LEGALE E NOTARILE

Cecilia Cardogna STUDIO LEGALE E NOTARILE Vincent Cecchetti

CECCHETTI, ALBANI & ASSOCIATI

Alberto Chezzi STUDIO CHEZZI

Marco Ciacci BANCA AGRICOLA COMMERCIALE S.P.A.

Alessandro de Mattia AZIENDA AUTONOMA DI STATO PER I SERVIZI PUBBLICI

Fabio Di Pasquale STUDIO LEGALE DI PASQUALE AVV. FABIO

Laura Ferretti
SEGRETERIA DI STATO
INDUSTRIA ARTIGIANATO E
COMMERCIO TRASPORTI E
RICERCA—DIPARTIMENTO
FCONOMIA

Marcello Forcellini

Simone Gatti

Marina Giovagnoli STUDIO GIOVAGNOLI

Cinzia Guerretti WORI D LINF

Anna Maria Lonfernini STUDIO LEGALE E NOTARILE LONFERNINI

Lucia Mazza
UFFICIO TECNICO DEL CATASTO

Daniela Mina

Gianluca Minguzzi ANTAO PROGETTI S.P.A.

Emanuela Montanari BANCA AGRICOLA COMMERCIALE S.P.A.

Lorenzo Moretti STUDIO LEGALE E NOTARILE

Alfredo Nicolini LAWYER

Sara Pelliccioni STUDIO LEGALE E NOTARILE AVV. MATTEO MULARONI—N ASSOCIAZIONE CON BUSSOLETTI NUZZO & ASSOCIATI

Cesare Pisani TELECOM ITALIA SAN MARINO S.P.A.

Giuseppe Ragini STUDIO LEGALE E NOTARILE GIUSEPPE RAGINI

Daniela Reffi
UFFICIO TECNICO DEL CATASTO

SÃO TOMÉ AND PRÍNCIPE

AGER—AUTORIDADE GERAL DE REGULACAO

GUICHÉ ÚNICO PARA EMPRESAS

António de Barros A. Aguiar *SOCOGESTA*

Eudes Aguiar

AGUIAR & PEDRONHO STUDIO

AGUIAR & PEDRONHO STUDIO
Carolina Almeida

MIRANDA & ASSOCIADOS

Adelino Amado Pereira

Adelino Amado Pereira OADL & ASSOCIADOS, SOCIEDADE DE ADVOGADOS, RL

Luisenda Andrade DIRECÇÃO GERAL DAS ALFÂNDEGAS

Jeanine Batalha Ferreira PWC PORTUGAL

Lara Beirão CENTRAL BANK OF SÃO TOMÉ E PRÍNCIPE

Miris Botelho Bernardo TRIBUNAL DE 1A INSTANCIA DE SAO TOMÉ (JUIZO CIVEL)

Paula Caldeira Dutschmann MIRANDA & ASSOCIADOS

Jaime Carvalho Esteves PWC PORTUGAL

Tânia Cascais MIRANDA & ASSOCIADOS

Inês Barbosa Cunha PWC PORTUGAL

Cláudia do Carmo Santos MIRANDA & ASSOCIADOS

Maria Figueiredo MIRANDA & ASSOCIADOS Saul Fonseca MIRANDA & ASSOCIADOS

Abdulay Godinho DIRECÇÃO DOS REGISTOS E NOTARIADO DE SÃO TOMÉ

Filipa Gonçalves STP COUNSEL, MEMBER OF THE MIRANDA ALLIANCE

Pascoal Lima Dos Santos Daio

Sofia Martins STP COUNSEL, MEMBER OF THE MIRANDA ALLIANCE

Herlander Rossi Medeiros DIRECÇÃO GERAL DOS REGISTROS E DO NOTARIADO

Virna Neves STP COUNSEL, MEMBER OF THE MIRANDA ALLIANCE

Ana Posser POSSER DA COSTA ADVOGADOS ASSOCIADOS

Hugo Rita

Leonor Rocha MIRANDA & ASSOCIADOS

Mário Teixeira

Manikson Trigueiros POSSER DA COSTA ADVOGADOS ASSOCIADOS

SAUDI ARABIA

DELOITTE AND TOUCHE & CO.—CHARTERED ACCOUNTANTS

THE LAW FIRM OF HATEM ABBAS GHAZZAWI & CO.

SAUDI PORTS AUTHORITY

Saleh A. Al-Oufi TAQNIA

Fayyaz Ahmad JONES LANG LASALLE

Ahmad Ali Alobaishi MFRAS

Looaye M. Al-Akkas VINSON & ELKINS

Naif Bader Al-Harbi UNIFIED REGISTRY—MINISTRY OF COMMERCE & INDUSTRY

Anas Akel MESHAL AL AKEEL LAW FIRM

Waleed Al Bassam ABDULELAH & IBRAHIM ABDULAZIZ ALMOUSA SON'S COMPANY

Fayez Al Debs PWC SAUDI ARABIA

Hassoun Al Hassoun THE LAW FIRM OF MEDHAT GAROUB

Naif Al Jbaly AL JBALY LAW FIRM

Mohammed Al Khliwi DIAZ, REUS & TARG, LLP

Faisal Al Otaibi THE LAW FIRM OF MEDHAT GAROUB

Tariq Al Sunaid KPMG

Sulaiman Al Tuwaijri SAUDI ARABIAN GENERAL INVESTMENT AUTHORITY

Khalid Al-Abdulkareem CLIFFORD CHANCE Gihad Al-Amri DR. MOHAMED AL-AMRI & CO.

Khalid Alaraj SAUDI ARABIA CUSTOMS

Nizar Al-Awwad SAUDI CREDIT BURFAU—SIMAH

Mohammed Aldakan SAUDI ARABIA CUSTOMS

Saad Al-Dileym CLIFFORD CHANCE

Eisa Aleisa SAUDI ARABIA CUSTOMS

Abdullah Al-Hagbani PETROCHEMICAL MANUFACTURERS COMMITTEE (PMC)

Mansour Alhaidary

Hesham Al-Homoud AL TAMIMI & COMPANY ADVOCATES & LEGAL CONSULTANTS

Omar AlHoshan ALHOSHAN CPAS & CONSULTANTS—MEMBER OF RUSSELL BEDFORD INTERNATIONAL

Ahmad Alkassem TALAL ABU-GHAZALEH LEGAL (TAG-LEGAL)

Mohammed Alkhliwi DIAZ REUS

Aiman Meqham Almeqham
AL-MEQHAM CERTIFIED
PUBLIC ACCOUNTANTS

Rami Ibrahim Alnajjar UNIFIED REGISTRY—MINISTRY OF COMMERCE & INDUSTRY

Naif I. Alnammi SAUDI ARABIA CUSTOMS

Ayedh Al-Otaibi SAUDI ARABIAN GENERAL INVESTMENT AUTHORITY

Sultan Alqudiry SAUDI CREDIT BUREAU—SIMAH

Yousef AlRashdan

Omar Alrasheed OMAR ALRASHEED & PARTNERS LAW FIRM

Waleed Khaled AlRudaian SAUDI ARABIAN GENERAL INVESTMENT AUTHORITY

Ahmad Alsadhan CLIFFORD CHANCE

Khaled A. Al-Sarra SAUDI AKNAN CONSULTANTS

Anwaar Alshammari SHEARMAN & STERLING LLP

Abdulmohsen Alshenify SAUDI ARABIA CUSTOMS

Wisam AlSindi ALSINDI LAW FIRM

Abdullah Alsowayan SAUDI ARABIAN MONETARY AGENCY

Badr Fahad AlSudairi BFS ARCHITECTS

Omar Alzamil ABDULLAH ALZAMIL CONTRACTING

Lamisse Bajunaid ALSINDI LAW FIRM John Balouziyeh

Nouf Bannan ALSINDI LAW FIRM

Nada Bashammakh ALSINDI LAW FIRM

Mohammed Bashraheel

Ihsan Bu Hulaiga JOATHA CONSULTING

Hanan Eesa DENTONS

Ahmad Garoub
THE LAW FIRM OF
MEDHAT GAROUB

Majed Mohammed Garoub LAW FIRM OF MAJED M. GAROUB

Medhat Garoub
THE LAW FIRM OF
MEDHAT GAROUB

Abdullah Habardi ABDULLAH HABARDI OFFICE OF LAWYERS AND CONSULTANTS

Fehem Hashmi CLIFFORD CHANCE

Chadi F. Hourani HOURANI & ASSOCIATES

Vijeesh M.K. ARABCO LOGISTICS

Zaid Mahayni SEDCO HOLDING

Mohammed Majed AlQahtani UNIFIED REGISTRY—MINISTRY OF COMMERCE & INDUSTRY

Tahir Malik
DB SCHENKER SAUDI ARABIA

Humaid Mudhaffr SAUDI CREDIT BUREAU—SIMAH

Reed Runnels

OMAR ALRASHEED &
PARTNERS I AW FIRM

Faisal Saad Al-Bedah
SAUDI ARABIA CUSTOMS

Muhammad Anum Saleem EVERSHEDS SUTHERLAND

Jawad Shabir KPMG

Arvind Sinha
RCS PVT. LTD. BUSINESS
ADVISORS GROUP

Mohammed Yaghmour PWC SAUDI ARABIA

Abdul Aziz Zaibag ALZAIBAG CONSULTANTS

SENEGAL

BCEAO

CREDITINFO VOLO
FALL & PARTNERS

ONAS

Baba Aly Barro PRICEWATERHOUSECOOPERS TAX & LEGAL SA

Ahmed Tidiane Ba GENI & KEBE

Mamadou Berthe
ATELIER D'ARCHITECTURE

Alassane Boye CENTRE DE GESTION AGRÉE DE DAKAR Baidalaye Cissokho CHAMBRE DES NOTAIRES DU SENEGAL

Ibrahima Diagne

Amadou Diouldé Diallo MINISTÈRE DE L'URBANISME ET DE L'ASSAINISSEMENT

Maciré Diallo SCP NDIAYE DIAGNE & DIALLO NOTAIRES ASSOCIÉS

Abdoul Aziz Dieng CENTRE DE GESTION AGRÉE DE DAKAR Mohamed Dieng

GENI & KEBE

Amadou Diop

GAINDE 2000

Angelique Pouye Diop APIX AGENCE CHARGÉE DE LA PROMOTION DE L'INVESTISSEMENT ET DES GRANDS TRAVAUX

Fodé Diop ART INGÉNIERIE SUARL

Oumar Diop COUMBA NOR THIAM

Ousmane Diouf DIRECTION GÉNÉRALE DES IMPÔTS ET DOMAINES

Abdoulaye Drame
CABINET ABDOULAYE DRAME

Moustapha Faye SOCIÉTÉ CIVILE PROFESSIONNELLE D'AVOCATS FRANCOIS SARR & ASSOCIÉS

Catherine Faye Diop ORDRE DES ARCHITECTES DU SÉNÉGAL

Antoine Gomis SCP SENGHOR & SARR, NOTAIRES ASSOCIÉS

Papa Bathie Gueye

Matthias Hubert PRICEWATERHOUSECOOPERS TAX & LEGAL SA

Malick Kandji APIX AGENCE CHARGÉE DE LA PROMOTION DE L'INVESTISSEMENT ET DES GRANDS TRAVAUX

Mahi Kane PRICEWATERHOUSECOOPERS TAX & LEGAL SA

Sidy Kanoute AVOCAT À LA COUR

Mouhamed Kebe GENI & KEBE Patricia Lake Diop

ETUDE ME PATRICIA LAKE DIOP Mamadou Lamine Ba APIX AGENCE CHARGÉE

APIX AGENCE CHARGÉE DE LA PROMOTION DE L'INVESTISSEMENT ET DES GRANDS TRAVAUX

Doudou Charles Lo FINKONE TRANSIT SA

Cheikh Loum Pouye FINKONE TRANSIT SA

Moussa Mbacke ETUDE NOTARIALE MOUSSA MBACKE

Mamadou Mbaye SCP MAME ADAMA GUEYE & ASSOCIÉS Ngouda Mbaye HECTO ENERGY Saliou Mbaye HECTO ENERGY

Birame Mbaye Seck DIRECTION DU DEVELOPPEMENT URBAIN

Sy Ndiaga SCP SY & KAMARA

Amadou Moustapha Ndiaye SCP NDIAYE DIAGNE & DIALLO NOTAIRES ASSOCIÉS

Elodie Dagneaux Ndiaye APIX AGENCE CHARGÉE DE LA PROMOTION DE L'INVESTISSEMENT ET DES **GRANDS TRAVAUX**

Faer Ndiave ARCHITECT

Macodou Ndour CABINET MACODOU NDOUR

Moustanha Ndove CABINET MAÎTRE MOUSTAPHA NDOYE

Ibrahima Niang ETUDE DE MAÎTRE IBRAHIMA NIANG

Macoumba Niang REGISTRE DU COMMERCE ET DU CREDIT MOBILIER

Souleymane Niang ETUDE DE MAÎTRE IRRAHIMA NIANG

Ba Ousmane TRIBUNAL DE COMMERCE HORS-CLASSE DE DAKAR

Mouhamadou Abass A Sall LAMTORO STUDIOS

Abibatou Samb-Diouck FTUDE SAMB-DIOUCK

François Sarr SOCIÉTÉ CIVILE PROFESSIONNELLE D'AVOCATS FRANÇOIS SARR & ASSOCIÉS

Daniel-Sédar Senghor SCP SENGHOR & SARR, NOTAIRES ASSOCIÉS

Djibril Thiam **ETUDE ME PATRICIA LAKE DIOP**

Ndève Khoudia Tounkara ETUDE ME MAYACINE TOUNKARA ET ASSOCIÉS

SFRBIA

AJILON SOLUTIONS

DEVELOPMENT CONSULTING GROUP Milos Anđelković

WOLF THEISS

Senka Anđelković

Aleksandar Andrejic PRICA & PARTNERS LAW OFFICE

Aleksandar Arsic **PRICEWATERHOUSECOOPERS** CONSULTING DOO

Andrea Arsic MARIĆ. MALIŠIĆ & DOSTANIĆ O.A.D.

Vlado Babic AIR SPEED

Marijana Batak PUBLIC POLICY SECRETARIAT. GOVERNMENT OF THE REPUBLIC OF SERBIA

Jelena Bojovic NATIONAL ALLIANCE FOR LOCAL ECONOMIC DEVELOPMENT

Bojana Bregovic WOLF THEISS Milan Brkovic

ASSOCIATION OF SERBIAN BANKS

Olivera Brković ZAVIŠIN SEMIZ & PARTNERS

Marina Bulatovic WOLF THEISS

Marija Čabarkapa VASOVIC & PARTNERS LAW OFFICE

Ana Čalić Turudija PRICA & PARTNERS LAW OFFICE

Dragoljub Cibulić BDK ADVOKATI

Jovan Ćirković HARRISONS

Vladimir Dahić THE INTERNATIONAL CENTER FOR FINANCIAL MARKET DEVELOPMENT

Marina Dacijar BELGRADE COMMERCIAL COURT

Milan Dakic BDK ADVOKATI

Kristian Dalea MARIĆ, MALIŠIĆ & DOSTANIĆ O.A.D.

Vladimir Dašić RDK ADVOKATI

DIRECT CAPITAL S, NOVI DOM RED. NEW VENTURE RED

ADVOKATSKA KANCELARIJA OLJAČIĆ & TODOROVIĆ

LAW OFFICES POPOVIC, POPOVIC & PARTNERS

Uroš Djordjević ŽIVKOVIĆ & SAMARDŽIĆ LAW OFFICE

Jelena Kuveljic Dmitric

Veljko Dostanic MARIĆ, MALIŠIĆ & DOSTANIĆ O.A.D.

Dragan Draca PRICEWATERHOUSECOOPERS CONSULTING D.O.O.

Iliia Drazic DRAŽIĆ, BEATOVIĆ & PARTNERS LAW OFFICE

Dragan Gajin DOKLESTIC & PARTNERS

Jelena Gazivoda LAW OFFICES JANKOVIĆ, POPOVIĆ & MITIĆ

Marija Gligorević BDK ADVOKATI

Danica Gligorijevic PRICA & PARTNERS LAW OFFICE

Ksenija Golubović Filipović ŽIVKOVIĆ & SAMARDŽIĆ LAW OFFICE

Mariia Ilić LAW OFFICE ILIĆ

Miloš Ilić ŽIVKOVIĆ & SAMARDŽIĆ LAW OFFICE

Marko Janicijevic TOMIC SINDÍELIC GROZA LAW OFFICE

Ana Jankov **BDK ADVOKATI**

Aleksandar Jovićević **HARRISONS**

Dušan Karalić DMK TAX & FINANCE

Marija Karalić DMK TAX & FINANCE

Ivana Kopilovic KOPILOVÍC & KOPILOVIC

Filip Kovacevic DELOITTE D.O.O. Vidak Kovacevic

WOLF THEISS Ivan Krsikapa NINKOVIĆ LAW OFFICE

Ana Krstic PRICA & PARTNERS LAW OFFICE

Zach Kuvizić KUVIZIC & TADIC LAW OFFICE

Rada Lació

KOPILOVIC & KOPILOVIC

Kosta D. Lazic LAW OFFICE KOSTA D. LAZIC

Milan Lazić KN KARANOVIĆ & NIKOLIĆ

Ružica Mačukat

SERBIAN BUSINESS REGISTERS AGENCY (SBRA) Miladin Maglov

SERBIAN BUSINESS REGISTERS AGENCY (SBRA)

Aleksandar Mančev PRICA & PARTNERS LAW OFFICE

Aleksandar Marić VASOVIC & PARTNERS LAW OFFICE

Predrag Matić DISTRIBUTION SYSTEM OPERATOR EPS DISTRIBUCIJA D.O.O. BEOGRAD (EPSD)

Ines Matijević-Papulin HARRISONS

Djordje Mijatov LÁW OFFICE ILIĆ

Predrag Milenković DRAŽIĆ, BEATOVIĆ & PARTNERS LAW OFFICE

Branko Milovanovic TERODIN D.O.O.

Milena Mitić KN KARANOVIĆ & NIKOLIĆ

Aleksandar Mladenović MLADENOVIC & STANKOVIC IN COOPERATION WITH ROKAS INTERNATIONAL LAW FIRM

Deian Mrakovic DELOITTE D.O.O.

Stefan Nešić HARRISONS

Veliko Nešić PRICA & PARTNERS LAW OFFICE

Igor Nikolic DOKLESTIC & PARTNERS

Dimitrije Nikolić GEBRUDER WEISS D.O.O.

Marija Nikolić KOPÍLOVIC & KOPILOVIC

Djurdje Ninković NINKOVIĆ LAW OFFICE Bojana Noskov **WOLF THEISS**

Zvonko Obradović SERBIAN BUSINESS REGISTERS AGENCY (SBRA)

Darija Ognjenović PRICA & PARTNERS LAW OFFICE

ADVOKATSKA KANCELARIJA OLIAČIĆ & TODOROVIĆ

Stefan Pavlovic
MLADENOVIC & STANKOVIC
IN COOPERATION WITH ROKAS INTERNATIONAL LAW FIRM

Časlav Petrović ZAVIŠIN SEMIZ & PARTNERS

Jasmina Petrović CITY OF BELGRADE, URBANISM DEPARTMENT

Ana Popovic ŽIVKOVÍĆ & SAMARDŽIĆ LAW OFFICE

Mihailo Prica PRICA & PARTNERS LAW OFFICE

Jasmina Radovanović NATIONAL ALLIANCE FOR LOCAL ECONOMIC DEVELOPMENT

Branka Rajicic *PRICEWATERHOUSECOOPERS* CONSULTING DOO

Branimir Rajsic KARANOVIC & NIKOLIC LAW FIRM

Milian Savić KOPILOVIC & KOPILOVIC

Stoian Semiz ZAVIŠIN SEMIZ & PARTNERS

Marko Srdanović MUNICIPALITY OF SURCIN

Ana Stankovic

DIRECT CAPITAL S. NOVI DOM RED, NEW VENTURE RED

Dragana Stanojević USAID BUSINESS ENABLING PROJECT—BY CARDNO EMERGING MARKETS USA LTD.

Petar Stojanović JOKSOVIĆ, STOJANOVIĆ AND PARTNERS

Nikola Sugaris ZAVIŠIN SEMIZ & PARTNERS

Marko Tesanovic **WOLF THEISS**

Mile Tomić

Ana Tomic JOKSOVIC, STOJANOVIĆ AND PARTNERS

Jovana Tomić ŽIVKOVIĆ & SAMARDŽIĆ LAW OFFICE

MUNICIPALITY OF SURCIN Snežana Tosić

SERBIAN BUSINESS REGISTERS AGENCY (SBRA)

Hristina Vojvodić PRICA & PARTNERS LAW OFFICE

Maja Vrcelj TEBODIN CONSULTANTS AND ENGINEERS

Goran Vucic JOKSOVIC, STOJANOVIĆ AND PARTNERS

Srećko Vujaković MORAVČEVIĆ VOJNOVIĆ I PARTNERI IN COOPERATION WITH SCHOENHERR

Tanja Vukotić Marinković SERBIAN BUSINESS REGISTERS AGENCY (SBRA)

Miloš Vulić PRICA & PARTNERS LAW OFFICE

Djordje Zejak BDK ADVOKATI

Miloš Živković ŽIVKOVIĆ & SAMARDŽIĆ I AW OFFICE

Igor Živkovski ŽIVKOVIĆ & SAMARDŽIĆ I AW OFFICE

SEYCHELLES

POOL & PATEL

PUBLIC UTILITIES CORPORATION

Fanette Albert SEYCHELLES PLANNING AUTHORITY

Justin Bacharie ELECTRICAL CONSULTANT SEYCHELLES

Jules Baker MINISTRY OF EMPLOYMENT, IMMIGRATION AND CIVII STATUS

Paul Barrack

Karishma Beegoo APPI FBY

Terry Biscornet SEYCHELLES PLANNING AUTHORITY

Juliette Butler APPI FRY Ronald Cafrine

Emmaline Camille Petar Chakarov

HEALY CONSULTANTS GROUP PLC Francis Chang-Sam LAW CHAMBERS OF

FRANCIS CHANG-SAM Alex Ellenberger ADD LOCUS ARCHITECTS LTD.

Joseph Francois SEYCHELLES PLANNING **AUTHORITY**

Bernard Georges GEORGES & GEORGES

Fred Hoareau COMPANY AND LAND REGISTRY

Bryan Julie RRYAN ILILIE I AW CHAMRERS

Malcolm Moller APPLEBY

Fred Morel Marcus Naiken HUNT, DELTEL & CO. LTD.

Margaret Nourice STAMP DUTY COMMISSION

Brian Orr MEJ ELECTRICAL

Flossy Payet

Wendy Pierre COMPANY AND LAND REGISTRY

Khothai Pillay EY SEYCHELLES Victor Pool
OFFICE OF THE
ATTORNEY GENERAL

Divino Sabino
PARDIWALLA TWOMEY
LABI ACHE

Jonathan Valentin
CENTRAL BANK OF SEYCHELLES

Brohnsonn Winslow
WINSLOW NAYA CONSULTING

SIERRA LEONE

COLE. KANU & PARTNERS

Amos Odame Adjei

Alfred Akibo-Betts NATIONAL REVENUE AUTHORITY

Padrina Ardua Annan PWC GHANA

Christian S. Asgill FREETOWN NOMINEES

Gideon Ayi-Owoo PWC GHANA

Isiaka Balogun *KPMG*

Abdul Akim Bangura ASSOCIATION OF CLEARING AND FORWARDING AGENCIES SIERRA LEONE

Mallay F. Bangura ELECTRICITY DISTRIBUTION AND SUPPLY AUTHORITY

Philip Bangura
BANK OF SIERRA LEONE

Claudius Bart-Williams PENNARTH GREENE & COMPANY LIMITED

Ayesha Bedwei PWC GHANA

Anthony Y. Brewah BREWAH & CO.

Medgar Brown

BALMED HOLDINGS LTD.

Sponsford Cole FREETOWN NOMINEES

Siman Mans Conteh
INCOME TAX BOARD OF
APPELLATE COMMISSIONERS

Kwesi Amo Dadson PWC GHANA

Momoh Dumbuya ELECTRICITY DISTRIBUTION AND SUPPLY AUTHORITY

Melvin Foday Khabenje PENNARTH GREENE & COMPANY LIMITED

Manilius Garber JARRETT-YASKEY, GARBER & ASSOCIATES: ARCHITECTS (JYGA)

Francis Kwame Gerber HALLOWAY & PARTNERS SOLICITORS

Eke Ahmed Halloway
HALLOWAY & PARTNERS
SOLICITORS

Mohamed Jalloh

AKIM AND SATU C&F AGENCY

Ahmed Yassin Jallo-Jamboria

Ransford Johnson

LAMBERT & PARTNERS,

PREMIERE CHAMBERS

Marcella Jones
PENNARTH GREENE &
COMPANY LIMITED

Jerrie S. Kamara
FREETOWN NOMINEES

Mohamed Kamara FREETOWN NOMINEES

George Kawaley
BABADORIE CLEARING
& FORWARDING CO.

Alievah Keita

Patrick Syl Kongo NATIONAL REVENUE AUTHORITY

Lansana Kotor-Kamara FAST TRACK COMMERCIAL COURT

George Kwatia PWC GHANA

Michala Mackay

CORPORATE AFFAIRS

COMMISSION OF SIERRA LEONE

Clifford Marcus-Roberts KPMG

Corneleius Max-Williams DESTINY SHIPPING AGENCIES LTD.

Francis Nyama ELECTRICITY DISTRIBUTION AND SUPPLY AUTHORITY

Afolabi Oluwole CUSTOMERWORTH

Eduard Parkinson
ELECTRICITY DISTRIBUTION
AND SUPPLY AUTHORITY

Cheryl Sembie ADVOCAID (SL)

Vivian Solomon SUPREME COURT OF SIERRA LEONE

Millicent Stronge Eddinia Swallow

WRIGHT & CO.
Alvin Tamba

KPMG

Ebun Tengbe COLE, KANU & PARTNERS

Oluyemisi Williams PENNARTH GREENE & COMPANY LIMITED

Prince Williams
CORPORATE AFFAIRS
COMMISSION OF SIERRA LEONE

Claudius Williams-Tucker VERITAS PROFESSIONAL SERVICES

Rowland Wright WRIGHT & CO.

SINGAPORE

EY SINGAPORE

MINISTRY OF MANPOWER
MINISTRY OF TRADE

& INDUSTRY

STATE COURTS

Yvonne Ang PUBLIC UTILITIES BOARD

Caroline Berube HJM ASIA LAW & CO LLC

Andrew Chan
ALLEN & GLEDHILL LLP

Ewe Jin Chan ECAS CONSULTANT PTE. LTD.

Yoh Chuang Chee RSM CHIO LIM LLP

Hooi Yen Chin POLARIS LAW CORPORATION

Eng Christopher INSOLVENCY AND PUBLIC TRUSTEE'S OFFICE

Kit Min Chye TAN PENG CHIN LLC

Kamil Dada TETRAFLOW PTE LTD.

Miah Fok CREDIT BUREAU SINGAPORE PTE. LTD.

Harold Foo INSOLVENCY AND PUBLIC TRUSTEE'S OFFICE

Joseph Foo NATIONAL ENVIRONMENTAL AGENCY

David Ho DHA+PAC

Don Ho DHA+PAC

Jay Jay JUST R. TRANSPORT ENTERPRISE PTE. LTD.

Hern Kuan Liu TAN PENG CHIN LLC

Huen Poh Lai RSP ARCHITECTS PLANNERS & ENGINEERS (PTE) LTD.

Yvonne Lay
INLAND REVENUE AUTHORITY

Lee Lay See RAJAH & TANN SINGAPORE LLP

Yuan Lee
WONG TAN & MOUY LIM LLC

Wendy Leo ACCOUNTING & CORPORATE REGULATORY AUTHORITY, ACRA

Edwin Leow
NEXIA TS TAX SERVICES
PTE. LTD.

Kenneth Lim ALLEN & GLEDHILL LLP

Meng May Lim
BUILDING & CONSTRUCTION
AUTHORITY

Peng Hong Lim
PH CONSULTING PTE. LTD.

William Lim CREDIT BUREAU SINGAPORE PTE. LTD.

Joseph Liow STRAITS LAW

Loh Meiling
NEXIA TS TAX SERVICES
PTE 1 TD

Girish Naik PWC SINGAPORE

Daryl Ng DNKH LOGISTICS

Eddee Ng TAN KOK QUAN PARTNERSHIP

Beng Hong Ong WONG TAN & MOLLY LIM LLC

Vincent Ooi Khay Hoe TAN PENG CHIN LLC

Alex Ow ACCOUNTING & CORPORATE REGULATORY AUTHORITY, ACRA Lim Bok Hwa Sandy JUST R. TRANSPORT ENTERPRISE PTE, LTD.

Martin Tan

URBAN REDEVELOPMENT

AUTHORITY

Tay Lek Tan PWC SINGAPORE

Joo Heng Teh
TEH JOO HENG ARCHITECTS

Siu Ing Teng SINGAPORE LAND AUTHORITY

Matthew Teo RAJAH & TANN SINGAPORE LLP

TAN KOK QUAN PARTNERSHIP Edwin Tong

ALLEN & GLEDHILL LLP
Keam Tong Wong
WOH HUP PRIVATE LIMITED

Kok Siong Wong STEVEN TAN RUSSELL BEDFORD PAC—MEMBER OF RUSSELL

BEDFORD INTERNATIONAL
Siew Kwong Wong
ENERGY MARKET AUTHORITY

Isaac Yong FIRE SAFETY & SHELTER DEPARTMENT

SLOVAK REPUBLIC

CUSTOMS

Jana Bacekova ALIANCIAADVOKÁTOV AK. S.R.O.

Branislav Brocko

Ján Budinský CRIF—SLOVAK CREDIT BUREAU, S.R.O.

Peter Čavojský CLS ČAVOJSKÝ & PARTNERS, S.R.O

Katarína Čechová ČECHOVÁ & PARTNERS S.R.O.

Tomas Cermak
WEINHOLD LEGAL

Tomáš Cibuľa WHITE & CASE S.R.O.

Peter Drenka HAMALA KLUCH VÍGLASKÝ S.R.O.

Jan Dvorecky SCM LOGISTICS S.R.O.

Matúš Fojtl GEODESY, CARTOGRAPHY AND CADASTRE AUTHORITY

Iveta Grossova FINANCIAL ADMINISTRATION OF THE SLOVAK REPUBLIC

Roman Hamala HAMALA KLUCH VÍGLASKÝ S R O

Tatiana Hlušková MINISTRY OF ECONOMY

Peter Hodál

WHITE & CASE S.R.O.

Simona Hofferovà MINISTRY OF JUSTICE

David Horváth BEATOW PARTNERS

Barbora Hrabcakova WHITE & CASE S.R.O. Veronika Hrušovská PRK PARTNERS S.R.O. Lucia Huntatová JNC LEGAL S.R.O.

Miroslav Jalec ZÁPADOSLOVENSKÁ DISTRIBUČNÁ AS

Lukáš Jankovič MINISTRY OF TRANSPORT AND CONSTRUCTION

Tomáš Kamenec PAUL Q. LAW FIRM

Marián Kapec ZÁPADOSLOVENSKÁ DISTRIBUČNÁ AS

Kristina Klenova
BEATOW PARTNERS

Martin Kluch HAMALA KLUCH VÍGLASKÝ S.R.O.

Roman Konrad PROFINAM, S.R.O.

Miroslav Kopac NATIONAL BANK OF SLOVAKIA

Jakub Kováčik CLS ČAVOJSKÝ & PARTNERS, S.R.O

Karol Kovács NOTARSKA KOMORA SLOVENSKEJ REPUBLIKY

Marián Krajčír NZES ENERGY

Gabriela Kubicová PWC SLOVAKIA

Martin Maliar
MINISTRY OF JUSTICE

MINISTRY OF JUSTICE Jakub Malý DETVAI LUDIK MALÝ UDVAROS

Magdaléna Markechová

MARKECHOVA JMJ LEGAL Alex Medek WHITE & CASE S.R.O.

Nina Molcanova PWC SI OVAKIA

Petra Murínová DEDÁK & PARTNERS

ZÁPADOSĽOVENSKÁ DISTRIBUČNÁ AS Jaroslav Niznansky

Miloš Nagy

JNC LEGAL S.R.O. Andrea Olšovská

PRK PARTNERS S.R.O. Adriana Palasthyova PWC SLOVAKIA

Martin Polónyi MINISTRY OF FINANCE

Simona Rapavá WHITE & CASE S.R.O.

Gerta Sámelová-Flassiková

ALIANCIAADVOKÁTOV

AK, S.R.O.

Zuzana Satkova PWC SLOVAKIA

Nikoleta Scasna PWC SLOVAKIA

Christiana Serugova PWC SLOVAKIA Iveta Šimončičová

MINISTRY OF ECONOMY Jaroslav Škubal PRK PARTNERS S.R.O.

Patrik Turosik MINISTRY OF ECONOMY Jakub Vojtko JNC LEGAL S.R.O.

Otakar Weis PWC SLOVAKIA Katarina Zaprazna

PWC SLOVÁKIA
Tomáš Zarecký Dentico

ZÁRECKÝ ZEMAN Michal Záthurecký WHITE & CASE S.R.O.

Dagmar Zukalová ZUKALOVÁ—ADVOKÁTSKA KANCELÁRIA S.R.O.

SLOVENIA

ODVETNISKA DRUZBA NEFFAT

lgor Angelovski LAW FIRM KAVČIČ, BRAČUN & PARTNERS, O.P., D.O.O.

Vladimir Bilic VLADIMIR BILIC LAW OFFICE LTD.

Jana Božič KAVČIČ, BRAČUN & PARTNERS, O.P., D.O.O.

Damijan Brulc BRULC, GABERŠČIK IN PARTNERJI, ODVETNIŠKA DRUŽBA

Branko Butala

Tomaž Čad

Mitja Čampa VEM OFFICE (AJPES LJUBLJANA BRANCH)

Martin Carni ODVETNIKI ŠELIH & PARTNERJI

Luka Dolinar
ELEKTROINSTALACIJE

Maša Drkušič ODI LAW SLOVENIA

Nada Drobnic *KPMG*

Andrej Ekart LOCAL COURT MARIBOR

Luka Fabiar

Mojca Fakin FABIANI, PETROVIČ, JERAJ, REJC ATTORNEYS-AT-LAW LTD.

Marina Ferfolja Howland FERFOLIA, LJUBIC IN PARTNERJI

Aleksander Ferk
PWC SVETOVANJE D.O.O.

Pavle Flere Marko Frantar

SCHOENHERR Sasa Galonia

MINISTRY FOR ENVIRONMENTAL AND SPATIAL PLANNING

Joze Globocnik COMARL D.O.O. Alenka Gorenčič

DELOITTE

Jan Gorjup KIRM PERPAR, LTD.

Eva Gostisa

JADEK & PENSA D.O.O.—O.P.

Hermina Govekar Vičič BANK OF SLOVENIA

Bara Gradišar DELOITTE Andreja Hocevar PROEVENT D.O.O. Barbara Hočevar PWC SVETOVANJE D.O.O.

Branko Ilić ODI LAW SLOVENIA

Tjasa Ivanc UNIVERSITY OF MARIBOR, FACULTY OF LAW

Luka Ivanic
MINISTRY FOR ENVIRONMENTAL
AND SPATIAL PLANNING

Andraž Jadek

Matjaž Jan ODI LAW SLOVENIA

Andrej Jarkovič LAW FIRM JANEŽIČ & JARKOVIČ LTD.

Jernej Jeraj FABIANI, PETROVIČ, JERAJ, REJC ATTORNEYS-AT-LAW LTD.

Sabina Jereb MINISTRY FOR ENVIRONMENTAL AND SPATIAL PLANNING

Miha Kač DOBRAVC TATALOVIČ AND KAČ

Boris Kastelic FINANCIAL INSTITUTION OF THE REPUBLIC OF SLOVENIA

Klavdija Kek ODVETNIKI ŠELIH & PARTNERJI

Miro Košak

NOTARY OFFICE KOŠAK Sana Koudila

KIRM PERPAR, LTD.
Neža Kranic

Neža Kranjc ODVETNIKI ŠELIH & PARTNERJI

Tomaz Kristof STUDIO KRISTOF ARHITEKTI D.O.O.

Uroš Križanec SKM LAW FIRM

Borut Leskovec

JADEK & PENSA D.O.O.—O.P.

Borce Malijanski SCHOENHERR

Miroslav Marchev
PWC SVETOVANJE D.O.O.

Peter Mele

LAW FIRM PETER MELE

Nastja Merlak

JADEK & PENSA D.O.O.—O.P.

Helena Miklavcic LJUBLJANA DISTRICT COURT, COMMERCIAL LAWSUITS DEPARTMENT

Darja Miklavčič ODVETNIKI ŠELIH & PARTNERJI, O.P., D.O.O.

Matjaž Miklavčič SODO D.O.O.

Aleksandra Mitić KAVČIČ, BRAČUN & PARTNERS, O.P., D.O.O.

Bojan Mlaj ENERGY AGENCY OF THE REPUBLIC OF SLOVENIA

Eva Možina SCHOENHERR

Blaž Ogorevc *ODVETNIKI ŠELIH & PARTNERJI*

Neli Okretič JADEK & PENSA D.O.O.—O.P.

Rok Oman OFIS ARHITEKTI Ela Omersa FABIANI, PETROVIČ, JERAJ, REJC ATTORNEYS-AT-LAW LTD.

Sonja Omerza DELOITTE

Matjaz Osvald SODO D.O.O. Maja Pangeršič

DELOITTE Iris Pensa

Iris Pensa LAW OFFICE JADEK & PENSA

Tamara Petrovic ODVETNIKI ŠELIH & PARTNERJI

Tomaž Petrovič FABIANI, PETROVIČ, JERAJ, REJC ATTORNEYS-AT-LAW LTD.

Valdi Pincin COMARL D.O.O.

Nataša Pipan-Nahtigal ODVETNIKI ŠELIH & PARTNERJI

Petra Plevnik LAW FIRM MIRO SENICA AND ATTORNEYS LTD.

Bojan Podgoršek NOTARIAT

Ester Prajs LJUBLJANA COUNTY COURT

Luka Pregelj Anja Primožič

DELOITTE

Nika Rebek VEM OFFICE (AJPES LJUBLJANA BRANCH)

Špela Remec *ODVETNIKI ŠELIH & PARTNERJI*

Jasmina Rešidović NOTARY OFFICE KOŠAK

Patricija Rot JADEK & PENSA D.O.O.—O.P.

Andreja Šabec FINANCIAL ADMINISTRATION OF THE REPUBLIC OF SLOVENIA

Bostjan Sedmak ODVETNIK SEDMAK

Branka Sedmak JADEK & PENSA D.O.O.—O.P.

Tadej Sinkovec SODO D.O.O.

Andreja Škofič Klanjšček DELOITTE

Nives Slemenjak SCHOENHERR

Kristijan Stamatovic ALFA SP D.O.O. LOGISTICS

Rok Starc NOTARY OFFICE KOŠAK

Gregor Strojin SUPREME COURT

Maja Šubic LAW FIRM MIRO SENICA AND ATTORNEYS LTD.

Tilen Terlep LAWYER

Blanka Tome VEM OFFICE (AJPES LJUBLJANA BRANCH)

Žiga Urankar JADEK & PENSA D.O.O.—O.P.

Katarina Vodopivec SUPREME COURT

Ana Vran

FABIANI, PETROVIČ, JERAJ, REJC ATTORNEYS-AT-LAW LTD. Katja Wostner BDO SVETOVANJE D.O.O.

Petra Zapušek

JADEK & PENSA D.O.O.—O.P.

Nina Žefran DELOITTE

Tomaž Žganjar VEM OFFICE (AJPES LJUBLJANA BRANCH)

Ljuba Zupančič Čokert LAW FIRM MIRO SENICA AND ATTORNEYS LTD.

SOLOMON ISLANDS

CREDIT & DATA BUREAU LIMITED

Agnes Atkin MINISTRY OF LAND, HOUSING AND SURVEY

Jesus Benito
EXPRESS FREIGHT
MANAGEMENT—
SOLOMON ISLANDS

Don Boykin
PACIFIC ARCHITECTS LTD.

Kenneth Bulehite HONIARA CITY COUNCIL

Anthony Frazier
Julie Haro
PREMIERE GROUP OF
COMPANIES LTD.

Douglas Hou PUBLIC SOLICITOR'S OFFICE

Sebastian Keso TRADCO SHIPPING

Hegstad Koga MINISTRY FOR JUSTICE AND LEGAL AFFAIRS

Wayne Morris MORRIS & SOJNOCKI CHARTERED ACCOUNTANTS

Andrew Radclyffe

Chaniel Sani HONIARA CITY COUNCIL

Gregory Joseph Sojnocki
MORRIS & SOJNOCKI
CHARTERED ACCOUNTANTS

Makario Tagini GLOBAL LAWYERS, BARRISTERS & SOLICITOR

Selwyn Takana MINISTRY OF FINANCE AND TREASURY

Cindrella Vunagi HONIARA CITY COUNCIL

Pamela Wilde MINISTRY FOR JUSTICE AND LEGAL AFFAIRS

Yolande Yates GOH & PARTNERS

SOMALIA

Hafsa Aamin

Nor Abdulle Afrah BENADIR UNIVERSITY

Abdulkadir Ali Adow MAYOR'S OFFICE AT THE MUNICIPALITY OF MOGADISHU

Ahmed Aweis MOGADISHU LAW OFFICE

Mohamed Dubad

Abdiwahid Osman Haji MOGADISHU LAW OFFICE Sadia Hasan

Mahdi Hassan DARYEEL SHIPPING AND FORWARDING

Abdirahman Hassan Wardere MOGADISHU UNIVERSITY

Ahmed Jama Kheire

ADAMI GENERAL SERVICE

Ahmed Mahmoud

Mariam Mohamed

Hassan Mohamed Ali MOGADISHU LAW OFFICE

Bashir Mohamed Sheikh MOGADISHU UNIVERSITY

Mohamed Mohamoud Hashi SOMALILAND LAWYERS ASSOCIATION (SOLLA)

Ali Mohamud Mahadalle HIJAZ CLEARANCE AND FORWARDING SERVICE

Osman Osman MOGADISHU LAW OFFICE

SOUTH AFRICA

Nicolaos Akritidis
PARADIGM ARCHITECTS

Okyerebea Ampofo-Anti WEBBER WENTZEL

Adriaan Basson WINGMAN ACCOUNTING

Lauren Becker WERKSMANS INC.

Kobus Blignaut ATTORNEY

Stan Bridgens SOUTH AFRICA INSTITUTE OF ELECTRICAL ENGINEERS

Philippa Bruyns GLYN MARAIS Jeff Buckland HOGAN LOVELLS

lan Burger NOVALEGAL

Mike Cary NETACTIVE Zamadeyi Cebisa

WEBBER WENTZEL
Vivien Chaplin
HOGAN LOVELLS

Brendon Christian

Saskia Cole

Haydn Davies WEBBER WENTZEL Gretchen de Smit

ENSAFRICA Lauren Fine NORTON ROSE FULBRIGHT

SOUTH AFRICA Monica Fourie GLYN MARAIS

Brian Frank GLYN MARAIS

Catherine Grainger GWE ARCHITECTURE

Daneille Halters

Cynthia Hlongwane

Ricky Infant

Timothy Johnson SAGE ARCHITECTS

Jonathan Jones NORTON ROSE FULBRIGHT SOUTH AFRICA

Raoul Kissun NORTON ROSE FULBRIGHT SOUTH AFRICA

Tiaan Klaassens
WINGMAN ACCOUNTING

Carlize Knoesen
DEPARTMENT OF RURAL
DEVELOPMENT AND
LAND REFORM

Lisa Koenig TRANSUNION

Jeffrey Kron NORTON ROSE FULBRIGHT SOUTH AFRICA

Johnathan Leibbrandt
WEBBER WENTZEI

Eric Levenstein WERKSMANS INC.

Jacques Maart CITY OF JOHANNESBURG

Kyle Mandy PWC SOUTH AFRICA

Johan Marais SAAFF

Jabu Masondo PWC SOUTH AFRICA

Patt Mazibuko
CITY OF JOHANNESBURG—
BUILDING DEVELOPMENT
MANAGEMENT

Terrick McCallum BAKER MCKENZIE

Burton Meyer CLIFFE DEKKER HOFMEYR INC.

Mahomed Fayaz Monga GROSSKOPFF LOMBART HUYBERECHTS & ASSOCIATES ARCHITECTS

Tshepo Mongalo MONASH SOUTH AFRICA

Darren Oliver ADAMS & ADAMS

Noushaad Omarjee SHEPSTONE & WYLIE

Graeme Palmer
GARLICKE & BOUSFIELD INC.

Marius Papenfus SOUTH AFRICAN REVENUE SERVICE

Attie Pretorious CLIFFE DEKKER HOFMEYR INC.

Malope Ramagaga CITYPOWER

Lucinde Rhoodie
CLIFFE DEKKER HOFMEYR INC.

Wesley Rosslyn-Smith
UNIVERSITY OF PRETORIA

Ferdie Schneider

David Short FAIRBRIDGES ATTORNEYS

Arvind Sinha RCS PVT. LTD. BUSINESS ADVISORS GROUP

Rajat Ratan Sinha RCS PVT. LTD. BUSINESS ADVISORS GROUP

Richard Steinbach NORTON ROSE FULBRIGHT SOUTH AFRICA Janke Strydom CLIFFE DEKKER HOFMEYR INC.

Maarten Strydom STRYDOM M. & ASSOCIATES

James Tubb BARLOWORLD EQUIPMENT

Nina Valetta SHEPSTONE & WYLIE Paul Vermeulen

Jean Visagie PWC SOUTH AFRICA

CITYPOWER

Rory Voller COMPANIES AND INTELLECTUAL PROPERTY COMMISSION (CIPC)

Anthony Whittaker CITYPOWER

St. Elmo Wilken ENSAFRICA

Merwyn Wolder REDLOW SOLAR POWER

SOUTH SUDAN

MINISTRY OF ELECTRICITY AND DAMS

Victoria Adeng Madut LIBERTY ADVOCATES LLP

Santino Tito Tipo Adibo Mufti Othaneil Akum MINISTRY OF JUSTICE

Roda Allison Dokolo LOMORO & CO. ADVOCATES

Monyluak Alor Kuol LIBERTY ADVOCATES LLP

Jimmy Araba Parata ENGINEERING COUNCIL OF SOUTH SUDAN

Gabriel Isaac Awow
MINISTRY OF JUSTICE

Leo Bouma NEWTON LAW GROUP

Biong Kuol Deng

Kuethpiny Deng Nhumrom

Halim Gebeili
NEWTON LAW GROUP

Ajo Noel Julius Kenyi AJO & CO. ADVOCATES

BENSON KARUIRUEY
Petro Maduk Deng

QATAR NATIONAL BANK SOUTH SUDAN

Peter Pitya MINISTRY OF HOUSING

Lomoro Robert Bullen
LOMORO & CO. ADVOCATES

Jeremiah Sauka MINISTRY OF JUSTICE

David Taban

James Tadiwe
NATIONAL CONSULTANTS
ASSOCIATION

Mut Turuk
TURUK & CO. ADVOCATES

Daniel Wani ENGINEERING COUNCIL OF SOUTH SUDAN

SPAIN

GRUPO AN

Basilio Aguirre REGISTRO DE LA PROPIEDAD DE ESPAÑA

Iñigo Alejandre ASHURST LLP

Maria Alonso DLA PIPER SPAIN SLU

Alfonso Alvarado Planas DIRECCIÓN GENERAL DE INDUSTRIA, ENERGÍA Y MINAS

Javier Álvarez J&A GARRIGUES SLP

Jacobo Archilla Martín-Sanz ASOCIACIÓN/ COLEGIO NACIONAL DE INGENIEROS DEL ICAI

Serena Argente Escartín RAPOSO BERNARDO & ASSOCIADOS

Nuria Armas BANCO DE ESPAÑA

Ana Armijo ASHURST LLP

Cristina Ayo Ferrándiz URÍA & MENÉNDEZ, MEMBER OF LEX MUNDI

Denise Bejarano PÉREZ-LLORCA

Monika Beltram MONEREO MEYER MARINEL-LO ABOGADOS

Vicente Bootello

J&A GARRIGUES SLP

Agustín Bou

Antonio Bravo EVERSHEDS NICEA

Laura Camarero BAKER MCKENZIE

Lola Cano BANCO DE ESPAÑA

Ignacio Castrillón Jorge IBERDROLA DISTRIBUCIÓN ELÉCTRICA SAU

Francisco Cervilla Sabio HORTIQUALITY, S.L.

Miguel Cruz Amorós
PWC SPAIN

Leonardo Felice Cultrera Muñoz

ASTER ABOGADOS Mariana de la Rosa URÍA & MENÉNDEZ, MEMBER OF LEX MUNDI

Pelayo de Salvador Morell DESALVADOR REAL ESTATE LAWYERS

lván Delgado González PÉREZ-LLORCA

Rossanna D'Onza BAKER MCKENZIE

Iván Escribano J&A GARRIGUES SLP

Blanca Fernández Barjau MINISTERIO DE ECONOMÍA, INDUSTRIA Y COMPETITIVIDAD

Julia Fernández Esteban EVERSHEDS NICEA

Pablo Fernández Martín URÍA & MENÉNDEZ, MEMBER OF LEX MUNDI

Ariadna Galimany GÓMEZ-ACEBO & POMBO ABOGADOS Patricia Garcia BAKER MCKENZIE

Valentín García González CUATRECASAS, GONÇALVES PEREIRA

Borja García-Alamán J&A GARRIGUES SLP

Ricardo Garcia-Nieto GNL RUSSELL BEDFORD AUDITORES SL

Manuel Gomez

J&A GARRIGUES SLP

Marta Gomez AYUNTAMIENTO DE MADRID

Ana Gómez MONEREO MEYER MARINEL-LO ABOGADOS

Juan Ignacio Gomeza Villa NOTARIO DE BILBAO Pilar Gonzalez Ariza

AYUNTAMIENTO DE MADRID Flaminia González-Barba Bolza

WHITE & CASE

Alvaro González-Escalada

Carmen González-Noain BAKER MCKENZIE

David Grasa Graell AGG

Andrés Herzog FOURLAW ABOGADOS Gabriele Hofmann

FOURLAW ABOGADOS Alejandro Huertas León J&A GARRIGUES SLP

Marta Jiménez von Carstenn-Licterfelde DESALVADOR REAL ESTATE LAWYERS

Marina Lorente J&A GARRIGUES SLP Alberto Lorenzo BANCO DE ESPAÑA

Julio Isidro Lozano
LVA LUIS VIDAL + ARCHITECTS

Joaquin Macias ASHURST LLP

Alberto Manzanares ASHURST LLP

Daniel Marín GÓMEZ-ACEBO & POMBO ABOGADOS

Marina Martinez
BAKER MCKENZIE

Eduardo Martínez-Matosas GÓMEZ-ACEBO & POMBO ABOGADOS

Jorge Martín-Fernández CLIFFORD CHANCE

THE SPAIN AMERICAN BAR ASSOCIATION

Alberto Mata

José Manuel Mateo J&A GARRIGUES SLP María Jesús Mazo Venero CONSEJO GENERAL

DEL NOTARIADO

José María Menéndez Sánchez
ASOCIACIÓN/
COLEGIO NACIONAL DE
INGENIEROS DEL ICAI

Valentín Merino López VALENTÍN MERINO ARQUITECTOS SL Alberto Monreal Lasheras

Pedro Moreira Dos Santos SCA LEGAL SLP

Eva Mur Mestre

Àlex Nistal Vázquez MONEREO, MEYER & MARINEL-LO ABOGADOS SLP

Nicolás Nogueroles Peiró COLEGIO DE REGISTRADORES DE LA PROPIEDAD Y MERCANTILES DE ESPAÑA

Rafael Núñez-Lagos de Miguel URÍA & MENÉNDEZ, MEMBER OF LEX MUNDI

Álvaro Felipe Ochoa Pinzón J&A GARRIGUES SLP

Juan Oñate

Jorge Ortiz EQUIFAX IBERICA

Francisco Pablo

Daniel Parejo Ballesteros J&A GARRIGUES SLP

Julio Peralta de Arriba WHITE & CASE

Patricia Pila DLA PIPER SPAIN SLU María José Plaza

ASOCIACIÓN/ COLEGIO NACIONAL DE INGENIEROS DEL ICAI

Carlos Pol JAUSAS

Carolina Posse GÓMEZ-ACEBO & POMBO ABOGADOS

Ignacio Quintana Elena PWC SPAIN

Nelson Raposo Bernardo RAPOSO BERNARDO & ASSOCIADOS

Ana Ribera JAUSAS

Kim Riddell

ANDALUS GLOBAL PRODUCE SL

Álvaro Rifá URÍA & MENÉNDEZ, MEMBER OF LEX MUNDI

Javier Rodríguez GÓMEZ-ACEBO & POMBO ABOGADOS Eduardo Rodríguez-Rovira

URÍA & MENÉNDEZ, MEMBER OF LEX MUNDI Álvaro Rojo J&A GARRIGUES SLP

Mireia Sabate

BAKER MCKENZIE
Eduardo Santamaría Moral

Pablo Santos Fita

DELOITTE ABOGADOS

Marcos Soberón LINKLATERS

Raimon Tagliavini URÍA & MENÉNDEZ, MEMBER OF LEX MUNDI

Francisco Téllez de Gregorio FOURLAW ABOGADOS

Adrián Thery
J&A GARRIGUES SLP

Alberto Torres Perez AYUNTAMIENTO DE MADRID

Juan Verdugo J&A GARRIGUES SLP

Fernando Vives Ruiz J&A GARRIGUES SLP

Beatriz Montes Yebra PÉREZ-LLORCA

SRI LANKA

ABU-GHAZALEH INTELLECTUAL PROPERTY (AGIP)

ASHADI

Asanka Abeysekera TIRUCHELVAM ASSOCIATES

Nihal Sri Ameresekere CONSULTANTS 21 LTD.

Nandi Anthony CREDIT INFORMATION BUREAU OF SRI LANKA

Mohamed Anverally ANVERALLY & SONS (PVT.) LTD.

Surangi Arawwawala PWC SRI LANKA

Peshala Attygalle NITHYA PARTNERS

Harsha Cabral CHAMBERS OF HARSHA CABRAI

Dilmini Cooray D.L. & F. DE SARAM

Ranjith Dayananda REGISTRAR GENERAL'S DEPARTMENT

Savantha De Saram

D.L. & F. DE SARAM Chamari de Silva E.J. & G. DE SARAM

Suvendrini Dimbulana D.L. & F. DE SARAM

Chamindi Ekanayake NITHYA PARTNERS

Manjula Ellepola F.J. & G. DE SARAM

Anjali Fernando F.J. & G. DE SARAM

Ayomi Fernando EMPLOYERS' FEDERATION OF CEYLON

P.N.R. Fernando COLOMBO MUNICIPAL COUNCII

Shanika Fernando D.L. & F. DE SARAM

Saman Gamage CEYLON ELECTRICITY BOARD

Thambippillai Gobalasingam DELOITTE

Jivan Goonetilleke D.L. & F. DE SARAM

Naomal Goonewardena NITHYA PARTNERS

Shanaka Gunasekara F.J. & G. DE SARAM

Ramal Gunasekera LAN MANAGEMENT DEVELOPMENT SERVICE

Shehara Gunasekera F.J. & G. DE SARAM

Niranjala Gunatilake TIRUCHELVAM ASSOCIATES

Thilanka Namalie Haputhanthrie JULIUS & CREASY Hettiarachchi Hemaratne THE COLOMBO TEA TRADERS' ASSOCIATION

Dulanjani Hettiarachchi F.J. & G. DE SARAM

M. Basheer Ismail DELOITTE

David Jacob FITS EXPRESS PVT. LTD.

Sonali Jayasuriya Rajapakse ATTORNEY-AT-LAW

Shamalie Jayatunge ATTORNEY-AT-LAW

Niral Kadawatharatchie FREIGHT LINKS INTERNATIONAL (PTE.) LTD.

H.E.I. Karunarathna COLOMBO MUNICIPAL COUNCII

Chamila Karunarathne F.J. & G. DE SARAM

Amila Karunaratne FREIGHT LINE INTERNATIONAL (PVT) I TD

Janaka Lakmal CREDIT INFORMATION BUREAU OF SRI LANKA

Oshadee Liyanapathirana

Heshan Mathugamage DEPARTMENT OF REGISTRAR OF COMPANIES

Jayavilal Meegoda

CÉYLON ELECTRICITY BOARD
Sujeewa Mudalige

PWC SRI LANKA

Dunya Peiris

D.L. & F. DE SARAM
Priyantha Peiris
COLOMBO MUNICIPAL

Dayaratne Perera COLOMBO MUNICIPAL COUNCII

COUNCIL

Nissanka Perera PWC SRI LANKA

Nishan Premathiratne CHAMBERS OF HARSHA CABRAL

Hiranthi Ratnayake PWC SRI LANKA

Sanjeewanie Ratnayake CREDIT INFORMATION BUREAU OF SRI LANKA

Mohamed Rizni SPEED INTERNATIONAL FREIGHT SYSTEMS LTD.

Shane Silva
JULIUS & CREASY

Volya Siriwardene TIRUCHELVAM ASSOCIATES

Priya Sivagananathan JULIUS & CREASY

Senai Somasekera URBAN DEVELOPMENT AUTHORITY OF SRI LANKA

Harshana Suriyapperuma SECURITIES & EXCHANGE COMMISSION

J.M. Swaminathan JULIUS & CREASY

Shehara Varia F.J. & G. DE SARAM

Hashintha Vidanapathir TIRUCHELVAM ASSOCIATES G.G. Weerakkody COLOMBO MUNICIPAL COUNCII

Malsha Wickramasinghe F.J. & G. DE SARAM

Oshani Wijewardena D.L. & F. DE SARAM

John Wilson JOHN WILSON PARTNERS

ST. KITTS AND NEVIS

Michella Adrien THE LAW OFFICES OF MICHELLA ADRIEN

Charlene Berry SCOTIABANK

Neil Coates GRANT THORNTON

Jan Dash LIBURD AND DASH

Rayana Dowden WEBSTER

Evelina E-M. Baptiste

Edward Gift
INLAND REVENUE AUTHORITY

Bernie Greaux

TROPICAL SHIPPING
Mechelle Liburd

DEPARTMENT OF LABOUR
Sherry-Ann Liburd-Charles

GONSALVES PARRY

Shaunette Pemberton GRANT THORNTON

Reginald Richards R & R ELECTRICAL ENGINEERING AIR CONDITIONING & REFRIGERATION SERVICES LTD.

Sanshe N.N. Thompson ST. KITTS ELECTRICITY DEPARTMENT

Warren Thompson CONSTRUCTION MANAGEMENT AND CONSULTING AGENCY INC. (CMCAI)

Deborah Tyrell HALIX CORPORATION

Larry Vaughan CUSTOMS AND EXCISE DEPARTMENT

Leonora Walwyn *WALWYNLAW*

Lennox Warner LENNOX WARNER AND PARTNER

Charles Wilkin QC KELSICK, WILKIN & FERDINAND

ST. LUCIA

LUCELEC

Clive Antoine MINISTRY OF SUSTAINABLE DEVELOPMENT, ENERGY, SCIENCE AND TECHNOLOGY

Natalie Augustin GLITZENHIRN AUGUSTIN & CO.

Francis Belle EASTERN CARIBBEAN SUPREME COURT

Sardia Cenac-Prospere FLOISSAC FLEMING & ASSOCIATES

Sean Compton
MELON|DESIGN:ARCHITECTURE

Casey Destang GRANT THORNTON

Geoffrey Duboulay FLOISSAC FLEMING & ASSOCIATES

Michael Duboulay FLOISSAC FLEMING & ASSOCIATES

Lydia Faisal RICHARD FREDERICK AND LYDIA FAISALS' CHAMBERS

Brenda Floissac-Fleming FLOISSAC FLEMING & ASSOCIATES

Peter I. Foster PETER I. FOSTER & ASSOCIATES

Carol J. Gedeon
CHANCERY CHAMBERS

Garth George ST. LUCIA ELECTRICITY SERVICES LTD.

Cheryl Goddard-Dorville FLOISSAC FLEMING & ASSOCIATES

Claire Greene-Malaykhan PETER I. FOSTER & ASSOCIATES

Leevie Herelle HERELLE, LEEVIE & ASSOCIATES

Adrian Hilaire ST. LUCIA AIR AND SEAPORT AUTHORITY

Natasha James EASTERN CARIBBEAN SUPREME COURT

GRANT THORNTON

John Larcher
J.H. LARCHER'S ELECTRICS LTD.

Kareem Larcher

J.H. LARCHER'S ELECTRICS LTD.

Richard Peterkin

Trevor Philipe TREVOR PHILIP AGENCIES LTD.

Martin S. Renee
RENEE'S CONSTRUCTION

Matthew T. Sargusingh TRI-FINITY ASSOCIATES

Catherine Sealys

Renee St. Rose PETER I. FOSTER & ASSOCIATES

Leandra Gabrielle Verneuil CHAMBERS OF JENNIFER REMY & ASSOCIATES

ST. VINCENT AND THE GRENADINES

Michaela N. Ambrose BAPTISTE & CO. LAW FIRM

Kay R.A. Bacchus-Browne KAY BACCHUS-BROWNE CHAMBERS

Rene M. Baptiste BAPTISTE & CO. LAW FIRM

Odelinda Barbour BAPTISTE & CO. LAW FIRM

Aurin Bennett
AURIN BENNETT ARCHITECTS
Graham Bollers

REGAL CHAMBERS
Mikhail A.X. Charles
BAPTISTE & CO. LAW FIRM

Paula E. David SAUNDERS & HUGGINS Casey Destang GRANT THORNTON

Vilma Diaz de Gonsalves CORPORATE SERVICES INC.

Su Fraser SENTINEL LAW

Michael Gibson
GIBSON CONSTRUCTION LTD.

Stanley Harris ST. VINCENT ELECTRICITY SERVICES LTD.

Isaac Legair DENNINGS

Moulton Mayers
MOULTON MAYERS
ARCHITECTS

Richard Peterkin
GRANT THORNTON

Michael Richards
GLOBALINK LOGISTICS GROUP

Trevor Thompson
TVA CONSULTANT

Arthur F. Williams
WILLIAMS & WILLIAMS

Stephen Williams
WILLIAMS & WILLIAMS

SUDAN

ABU-GHAZALEH INTELLECTUAL PROPERTY (AGIP) TMP AGENTS CO. LTD.

Omer Abdel Ati

Ali Abdelrahman Khalil SHAMI, KHALIL & SIDDIG ADVOCATES

Abnaa Sayed Elobied

ABNAA SAYED ELOBIED—

AGRO EXPORT

Wala Hassan Aboalela EL KARIB & MEDANI ADVOCATES

Mohamed Ibrahim Adam DR. ADAM & ASSOCIATES

Ahmed Eldirdiri SUDANESE COMMERCIAL LAW OFFICE (SCLO)

Afaf Abdalrahim Elgozuli MINISTRY OF AGRICULTURE AND FOREST

Ahmed M. Elhillali AMERICAN SUDANESE CONSULTING INC.

Awadallah Elshaikh

Hatim Elshoush EL BARKAL ENGINEERING COMPANY

Amr Hamad Omar FMIRATES ISLAMIC BANK

Intisar Ibrahim

Ahmed Mahdi MAHMOUD ELSHEIKH OMER & ASSOCIATES ADVOCATES

Amin Mekki Medani EL KARIB & MEDANI ADVOCATES

Abdein Mohamed

Somia Mohamed

DARKA FOR TRADING &

SERVICES CO. LTD.

Tariq Mubarak EL KARIB & MEDANI ADVOCATES

Abdulhakim Omar SDV LOGISTICS Nafisa Omer OMER ABDELATI LAW FIRM

Mohamed Alaaeldin Osman DARKA FOR TRADING & SERVICES CO. LTD.

Enas Salih SHAMI, KHALIL & SIDDIG ADVOCATES

Wafa Shami SHAMI, KHALIL & SIDDIG ADVOCATES

Husameldin Taha SUDANESE COMMERCIAL LAW OFFICE (SCLO)

Marwa Taha SHAMI, KHALIL & SIDDIG ADVOCATES

Abdel Gadir Warsama Ghalib Dr. ABDEL GADIR WARSAMA GHALIB & ASSOCIATES LEGAL FIRM

Tag Eldin Yamani Sadig MONTAG TRADING & ENGINEERING CO. LTD.

Mohamed Zain
KAYAN CONSUITANCY

SURINAME

AURORA ARCHITECTS

NOTARIAAT BLOM

Robert Bottse HBN LAW

Anneke Chin-A-Lin

Norman Doorson
MANAGEMENT INSTITUTE GLIS

Marcel K. Eyndhoven N.V. ENERGIEBEDRIJVEN SURINAME

Rachelle Jong-Along-Asan HAKRINBANK NV

Siegfried Kenswil KPMG

Hans Limapo LIM A. PO LAW FIRM

Satish Mahes HAKRINBANK NV

Henk Naarendorp
CHAMBER OF COMMERCE
& INDUSTRY

Joanne Pancham
CHAMBER OF COMMERCE
& INDUSTRY

Marcel Persad
BELASUR SERVICES

Edwards Redjosentone N.V. ENERGIEBEDRIJVEN SURINAME

Adiel Sakoer
NV EKLIPZE LOGISTICS

Prija Soechitram CHAMBER OF COMMERCE & INDUSTRY

Albert D. Soedamah LAWFIRM SOEDAMAH & ASSOCIATES

Joanne Tanoesemito VSH SHIPPING

Jane Peggy Tjon COSTER ADVOCATEN

Maureen Tjon Jaw Chong

Silvano Tjong-Ahin
MANAGEMENT INSTITUTE GLIS

Carol-Ann Tjon-Pian-Gi LAWYER AND SWORN TRANSLATOR Milton van Brussel

Nailah Van Dijk LAW FIRM VAN DIJK-SILOS

Jennifer van Dijk-Silos LAW FIRM VAN DIJK-SILOS

Baboelal Widjindra CHAMBER OF COMMERCE & INDUSTRY

Andy Wong N.V. ENERGIEBEDRIJVEN SURINAME

Anthony Wong GENERAL CONTRACTORS ASSOCIATION OF SURINAME

SWEDEN

STOCKHOLM CITY HALL

Charles Andersson HAMILTON

Therese Andersson ÖHRLINGS PRICEWATERHOUSECOOPERS

Alexandra Berglin WHITE & CASE

Mats Berter MAQS LAW FIRM

Alexander Broch
ÖRESUNDS REDOVISNING AB

Laura Carlson STOCKHOLM UNIVERSITY, DEPARTMENT OF LAW

Åke Dahlqvist

Lars Hartzell ELMZELL ADVOKATBYRÅ AB, MEMBER OF IUS LABORIS

Elisabeth Heide ASHURST ADVOKATBYRÅ AB

Erik Hygrell WISTRAND ADVOKATBYRÅ

Kim Jokinen ÖHRLINGS PRICEWATERHOUSECOOPERS

Jarle Kjelingtveit

Rikard Lindahl ADVOKATFIRMAN VINGE KB, MEMBER OF LEX MUNDI

Dennis Lindén LANTMÄTERIET

Thomas Lindqvist
HAMMARSKIÖLD & CO.

Sofia Lysén ELMZELL ADVOKATBYRÅ AB, MEMBER OF IUS LABORIS

Christoffer Monell MANNHEIMER SWARTLING ADVOKATBYRÅ

Farzad Niroumand
BAKER MCKENZIE

Karl-Arne Olsson
WESSLAU SODERQVIST

ADVOKATBYRA
Fredrik Osvald
HAMMARSKIÖLD & CO.

Jesper Schönbeck ADVOKATFIRMAN VINGE KB, MEMBER OF LEX MUNDI

Mikael Söderman ADVOKATFIRMAN BASTLING & PARTNERS Heléne Thorgren BOLAGSVERKET—SWEDISH COMPANIES REGISTRATION OFFICE (SCRO)

Jesper Tiberg ADVOKATFIRMAN LINDAHL

Albert Wållgren ADVOKATFIRMAN VINGE KB, MEMBER OF LEX MUNDI

MEMBER OF LEX MUNDI Magnus Wennerhorn WHITE & CASE

Camilla Westerlund

ALPHAGLOBE LOGISTICS

SWITZERLAND

DIAZ REUS & TARG LLP

Christine Bassanello PWC SWITZERLAND Marc Bernheim STAIGER ATTORNEYS-

AT-LAW LTD.

Ralf Brink

ABACUS SHIPPING

Lukas Bühlmann PWC SWITZERLAND

Martin Burkhardt LENZ & STAEHELIN

Massimo Calderan ALTENBURGER LTD. LEGAL + TAX

Ivo Cathry FRORIEP LEGAL AG

Geonata Dolotte AZ ELEKTRO AG

Stefan Eberhard
OBERSON ABELS SA

Suzanne Eckert
WENGER PLATTNER

Jana Essebier VISCHER AG

Stefan Fahrländer FAHRLÄNDER PARTNER AG / FPRE

Robert Furter PESTALOZZI, MEMBER OF LEX MUNDI

Gaudenz Geiger STAIGER ATTORNEYS-AT-LAW LTD.

Riccardo Geiser ALTENBURGER LTD. LEGAL + TAX

Matthias Giger CEVA LOGISTICS

Thomas H. Henle IL INDUSTRIE-LEASING LTD.

Nicolas Herzog NIEDERMANN RECHTSANWÄLTE

Jakob Hoehn
PESTALOZZI, MEMBER
OF LEX MUNDI

Patrick Hünerwadel

LENZ & STAEHELIN
Sara lanni-Mullins

VISCHER AG David Jenny VISCHER AG

L. Mattias Johnson FRORIEP LEGAL AG

Cyrill Kaeser LENZ & STAEHELIN

Michael Kramer PESTALOZZI, MEMBER OF LEX MUNDI Valerie Meyer Bahar NIEDERER KRAFT FREY AG

Kaisa Miller

Konrad Moor BÜRGI NÄGELI LAWYERS

Marco Mühlemann

Clarissa Muschner

Daniela Reinhardt PWC SWITZERLAND

Roman Rinderknecht

LY Ueli Schindler

AECOM/URS

Daniel Schmitz

PWC SWITZERI AND

Corinne Studer
HANDELSREGISTERAMT
DES KANTONS ZURICH

Patrick Weber EKZ ELEKTRIZITÄTSWERKE DES KANTONS ZÜRICH

Marc Zimmermann

SYRIAN ARAB REPUBLIC

Joy AbiKhalil PWC LEBANON

Alaa Ahmad SYRIAN STRATEGIC THINK TANK RESEARCH CENTER

Mouazza Al Ashhab AUDITING CONSULTING ACCOUNTING CENTER

Layla Alsamman

Jamil Ammar RUTGERS LAW SCHOOL

Ghada Armali SARKIS & ASSOCIATES

Nada Elsayed PWC LEBANON

Anas Ghazi MEETHAK—LAWYERS & CONSULTANTS

Mamon Katbeh CENTRAL BANK OF SYRIA

Hussein Khaddour SYRIAN LEGAL BUREAU

Guevara Mihoub HEKMIEH GROUP

Alaa Nizam ALAA NIZAM LAW FIRM

Gabriel Oussi OUSSI LAW FIRM

Ramez Raslan COMMERCE & ENGINEERING CONSULTANTS

Mohammad Samoury

Fadi Sarkis SARKIS & ASSOCIATES Arem Taweel

EBRAHEEM TAWEEL
LAW OFFICE

Ebraheem Taweel

EBRAHEEM TAWEEL LAW OFFICE

Ginny Chang PAMIR LAW GROUP Jersey Chang
PRICEWATERHOUSECOOPERS
LEGAL

Kuo-Ming Chang JOINT CREDIT INFORMATION CENTER

Patricia Chang
PRICEWATERHOUSECOOPERS
LEGAL

Victor Chang LCS & PARTNERS

Cherry Chen TSAR & TSAI LAW FIRM, MEMBER OF LEX MUNDI

Chih-yu Chen
NATIONAL DEVELOPMENT
COUNCIL REGULATORY
REFORM CENTER

Christine Chen
WINKLER PARTNERS

Daniel Chen
WINKLER PARTNERS

Edgar Y. Chen TSAR & TSAI LAW FIRM, MEMBER OF LEX MUNDI

Hui-Ling Chen
MINISTRY OF LABOR

Jean Chen NATIONAL DEVELOPMENT COUNCIL REGULATORY REFORM CENTER

Lan Chun Chen NATIONAL DEVELOPMENT COUNCIL REGULATORY REFORM CENTER

Nicholas V. Chen PAMIR LAW GROUP

Yo-Yi Chen FORMOSA TRANSNATIONAL

Chun-Yih Cheng
FORMOSA TRANSNATIONAL

Hsin-Hsin Cheng
WINKLER PARTNERS

Lin Chih-Hsien NATIONAL DEVELOPMENT COUNCIL REGULATORY REFORM CENTER

Dennis Chou
VIA JUSTICE LAW OFFICES

Li-Li Chou PWC TAIWAN

Philip T. C. Fei
FEI & CHENG ASSOCIATES

Mark Harty LCS & PARTNERS Ken-Chih Hsieh

ECONOMIC AFFAIRS
Sophia Hsieh
TSAR & TSAI LAW FIRM,

MEMBER OF LEX MUNDI Chiayu Hsu TAIPOWER

MINISTRY OF

Chin-Yun Hsu
SECURITIES AND FUTURES
BUREAU, FINANCIAL
SUPERVISORY COMMISSION

Sylvia Hsu PRICEWATERHOUSECOOPERS LEGAL

Alina Huang JUDICIAL YUAN Ariel Huang LCS & PARTNERS

Jamie Huang HUANG & PARTNERS Margaret Huang LCS & PARTNERS

Charles Hwang YANGMING PARTNERS

Yan-Shuen Jen NATIONAL DEVELOPMENT COUNCIL REGULATORY REFORM CENTER

Lin lim TOPTECH FLECTRICAL **CONSULTANT**

Gloria Juan YANGMING PARTNERS

Avis Kuo TBBC LTD.

En-Fong Lan PRIMORDIAL LAW FIRM

Grace Lan YANGMING PARTNERS

Jenny Lee PAMIR LAW GROUP

Hans Li TBBC LTD. John Li

ICS & PARTNERS Justin Liang

BAKER MCKENZIE Angela Lin

LEXCEL PARTNERS Chin-Hung Lin CUSTOMS ADMINISTRATION

OF TAIWAN

REXMED INDUSTRIES CO. LTD. Jeffrey Lin JOINT CREDIT

INFORMATION CENTER Kien Lin JOINT CREDIT INFORMATION CENTER

Liang Chia Lin TEIKOKU HEAVY INDUSTRIES

Ming-Yen Lin DEEP & FAR,

ATTORNEYS-AT-LAW Nelson J. Lin HUANG & PARTNERS

Rich Lin ICS & PARTNERS

Sheau Chyng Lin PRIMORDÍAL LAW FIRM

Veronica Lin **EIGER**

Julia Liu **BOLLORÉ LOGISTICS** TAIWAN LTD.

Stacy Lo

LEXCEL PARTNERS

Wei-Chen Lo FINANCIAI SUPERVISORY COMMISSION. BANKING BUREAU

Judy Lu LEE AND LI, ATTORNEYS-AT-LAW

Su-Chen Lu NATIONAL PROPERTY **ADMINISTRATION**

Wan-Chu Lu MINISTRY OF INTERIOR

Mark Ohlson YANGMING PARTNERS

Lawrence S. Ong PRICEWATERHOUSECOOPERS LEGAL

Patrick Pai-Chiang Chu LEE AND LI, ATTORNEYS-AT-LAW

Yu-san Huang Peihsuan Sung TAIWAN STOCK EXCHANGE CORPORATION

Jin-Fang Pun CHEN, SHYUU & PUN Lloyd Roberts

FIGER Ching-Ping Shao

COLLEGE OF LAW, NATIONAL TAIWAN LINIVERSITY

Yen-Fun Shih VIA JUSTICE LAW OFFICES

Melody Tai TBBC LTD. Hsiang-Wei Tang

MINISTRY OF LABOR Scarlett Tang

TSAR & TSAI LAW FIRM, MEMBER OF LEX MUNDI

Ming Teng YANGMING PARTNERS

Bee Leay Teo BAKER MCKENZIE

David Tien LEE AND LI ATTORNEYS-AT-LAW

David Tsai LEXCEL PARTNERS

Eric Tsai PRICEWATERHOUSECOOPERS I FGAI

Lu-Fa Tsai DEEP & FAR. ATTORNEYS-AT-LAW

Huan-Kai Tseng PWC TAIWAN Vivian W. Chen

PWC TAIWAN Antoine Wang

TBBC LTD. Evangeline Wang BAKER MCKENZIE

Fran Wang
YANGMING PARTNERS

Richard Watanabe PWC TAIWAN

Yen-yi Wu WINKLER PARTNERS

Yu-Lian Xie NATIONAL DEVELOPMENT COUNCIL REGULATORY REFORM CENTER

Alex Yeh LCS & PARTNERS

TAJIKISTAN

CUSTOMS SERVICE UNDER THE GOVERNMENT OF THE REPUBLIC OF TAJIKISTAN

Timur Abdulaev LEGAL CONSULTING GROUP

Bakhtivor Abdulloev ABM TRANS SERVICE LLC

Manuchehr Abdusamadzoda CIBT—CREDIT INFORMATION BUREAU IN TAJIKISTAN

Zarrina Adham CJSC MDO HUMO

Zulfiva Akchurina GRATA INTERNATIONAL

Ilhom Amirhonov ABM TRANS SERVICE LLC Dzhamshed Asrorov CISC MDO HUMO

Gulanor Atobek DELOITTE & TOUCHE LLC

Dzhamshed Buzurukov ISFARAFOOD LLC

Petar Chakarov HEALY CONSULTANTS **GROUP PLC**

Firuza Chorshanbieva CENTIL LAW FIRM

Daler Dusmatov ISFARAFOOD LLC

Akhror Edgarov CJSC MDŎ HUMO

Manvel Harutyunyan GRANT THORNTON LLP

Gulnoz Hisamutdinova CENTRE OF PLANT PROTECTION OF TAJIK ACADEMY OF AGRICUTURAL SCIENCE OF REPUBLIC OF TAJIKISTAN

Ashraf Sharifovich Ikromov ARCHIDEYA CONSULTING LLC

Elena Kaeva PWC KAZAKHSTAN

Shahbozi Kamoliyon NATIONAL BANK OF TAJIKISTAN

Assel Khamzina PWC KAZAKHSTAN Alisher Khoshimov CENTIL LAW FIRM

Valeriy Kim ASSOCIATION OF BANKS OF TAJIKISTAN

Khurshed Mirziyoev TAX COMMITTÉE UNDER GOVERNMENT OF THE REPUBLIC OF TAJIKISTAN

Kamoliddin Mukhamedov GRATA INTERNATIONAL

Rustam Nazrisho NAZRISHO & MIRZOEV LAW FIRM LLC

Temirlan Nildibayev PWC KAZAKHSTAN

Bahodur Nurov GRATA INTERNATIONAL

Anjelika Pazdnyakova GRANT THORNTON LLP

Faizali Rajabov ASSOCIATION OF CONSTRUCTORS OF TAJIKISTAN

Firdavs S. Mirzoev NAZRISHO & MIRZOEV LAW FIRM LLC

Aisanat Safarbek GRATA INTERNATIONAL

Nadir Saidovich SAID LTD.

Iskandar Salimov MDO DASTRAS

Emin Sanginzoda MINISTRY OF LABOR, MIGRATION AND EMPLOYMENT OF POPULATION

Kanat Seidaliev GRATA INTERNATIONAL

Marina Shamilova LEGAL CONSULTING GROUP

Takdir Sharifov TAKDIR SHARIFOV PRIVATE PRACTITIONER

Rezvon Sharipov BARKI TOJIK

Abdujabbor Shirinov NATIONAL BANK OF TAJIKISTAN

Sherzod Sodatkadamov NAZRISHO & MIRZOEV LAW FIRM LLC

Shukhrat Temirov UNODC TAJIKISTAN

Aliya Utegaliyeva PWC KAZAKHSTAN

Ahror Yadgarov CJSC MDŎ HUMO

TANZANIA

ILALA MUNICIPAL COUNCIL

Alovs Bahebe ALOYS & ASSOCIATES

Valery Djamby BOLLORÉ AFRICA LOGISTICS

Lvdia Dominic

Luka Elingaya EAST AFRICAN LAW CHAMBERS

Esther April Erners CRR AFRICA I FGAI

Bosco R. Gadi BUSINESS REGISTRATIONS AND LICENSING AGENCY (BRELA)

Asma Hilal CRR AFRICA I FGAI

Lincoln P. Irungu DL SHIPPING COMPANY LTD.

Anitha Ishengoma TANESCO LTD.

Sophia D. Issa ATZ LAW CHAMBERS

Sujata Jaffer NÉXIA SJ TANZANIA

Johnson Jasson JOHNSON JASSON & ASSOCIATES ADVOCATES

Haika-Belinda John Macha VEMMA CONSULT ATTORNEYS

Edward John Urio TANZANIA FREIGHT FORWARDERS ASSOCIATION Evarist Kameja

MKONO & CO. ADVOCATES Njerii Kanyama ENSAFRICA TANZANIA

ATTORNEYS

Frank Kanyusi BUSINESS REGISTRATIONS AND LICENSING AGENCY (BRELA)

Denis Leka MKONO & CO. ADVOCATES

Adam Lovett NORTON ROSE FULBRIGHT

Stanley Mabiti ABENŔY & COMPANY ADVOCATES

Nkanwa Magina RANK OF TANZANIA

Siri A Malai MAI AI FREIGHT FORWARDERS LTD.

Sunil Maru SUMAR VARMA ASSOCIATES

Umaiva Masoli BANK OF TANZANIA

Lydia Massawe NMM ATTORNEYS

Loveluck Meena VEMMA CONSULT ATTORNEYS

Andrew Mkapa BUSINESS REGISTRATIONS AND LICENSING AGENCY (RRFLA)

Nimrod Mkono MKONO & CO. ADVOCATES

Deogratius Mmasy PWČ KENYA

Freddy Moshy TANZÁNIA RÉVENUE ALITHORITY

Mirumbe Mseti PWC TANZANIA Ayoub Mtafya

NEXLAW ADVOCATES Jonathan Mugila FB ATTORNEYS

Irene Mwanyika ABENRY & COMPANY **ADVOCATES**

Angel Mwesiga ARENRY & COMPANY ADVOCATES

Deogratias Myamani BANK OF TANZANIA

Stella Ndikimi EAST AFRICAN LAW CHAMBERS

Raymond Ngatuni ENSAFRICA TANZANIA ATTORNEYS

Alex Thomas Nguluma FNSAFRICA TANZANIA ATTORNEYS

Shamiza Ratansi ATZ LAW CHAMBERS

Charles R.B. Rwechungura CRB AFRICA LEGAL

Patrick Sanga VEMMA CONSULT ATTORNEYS Jacqueline Silaa

ATZ LAW CHAMBERS Eve Hawa Sinare

REX CONSULTING LIMITED Ambassador Mwanaidi Sinare Maajar ENSAFRICA TANZANIA

ATTORNEYS Miriam Sudi PWC TANZANIA

David Tarimo

PWC TANZANIA Mark Tindamanyire
EAST AFRICAN LAW CHAMBERS

Camilla Yusuf CRB AFRICA LEGAL

THAII AND

CUSTOMS STANDARD PROCEDURE AND VAI UATION DIVISION

EASTERN TECHNICAL ENGINEERING PUBLIC CO. LTD.

MESI ENGINEERING CO. LTD. METROPOLITAN

ELECTRICITY AUTHORITY MINISTRY OF FINANCE

TVL GLOBAL LOGISTICS Panida Agkavikai BANGKOK GLOBAL LAW

OFFICES LIMITED Chavapol Akkaravoranun BAKER MCKENZIE

Somsak Anakkasela PWC THAILAND

Salinthip Anpattanakul SILK LEGAL COMPANY LTD.

Puangrat Anusanti

Janist Aphornratana TMF THAILAND LIMITED

Jongruk Areewong BANGKOK GLOBAL LAW OFFICES LIMITED

Parena Arsiranant BANGKOK GLOBAL LAW OFFICES LIMITED

Amara Bhuwanawat SIAM PREMIER INTERNATIONAL LAW OFFICE LIMITED

Jayavadh Bunnag INTERNATIONAL LEGAL COUNSELLORS THAILAND LIMITED (ILCT)

Koravee Buranayoughkul JUSLAWS & CONSULT

Thanakorn Busarasopitkul PWC THAILAND

Guillaume Busschaert COMIN THAI ENGINEERING SOLUTIONS CO. LTD.

Brendan Carroll BAKER MCKENZIE

Nopadol Chaipunya BANGKOK METROPOLITAN ADMINISTRATION

Panuwat Chaistaporn NORTON ROSE FULBRIGHT (THAILAND) LIMITED

Panotporn Chalodhorn OFFICE OF THE JUDICIARY

Aye Chananan PANU & PARTNERS

Albert T. Chandler CHANDLER MHM LIMITED

Isorn Chandrawong PROFESSIONAL ADVISORY & LAW LIMITED

Udomphan Chantana DEPARTMENT OF LANDS

Monvasa Charoenkhan LS HORIZON LIMITED

Phadet Charoensivakon NATIONAL CREDIT BUREAU CO. LTD.

Damrong Charoenying BANGKOK METROPOLITAN ADMINISTRATION

Chulaphan Chettha HUGHES KRUPICA CONSULTING CO. LTD.

Cheewin Chiangkan BAKER MCKENZIE

Chinnavat Chinsangaram
WEERAWONG, CHINNAVAT
& PARTNERS LTD

Weerawong Chittmittrapap WEERAWONG, CHINNAVAT & PARTNERS LTD.

Sukhontha Cholchawalit INTERNATIONAL LEGAL COUNSELLORS THAILAND LIMITED (ILCT)

Sutinee Chongkriengkrai BANGKOK GLOBAL LAW OFFICES LIMITED

Bhuvadol Chongsathiratham LS HORIZON LIMITED

Suphakorn Chueabunchai CHANDLER MHM LIMITED

Suwanna Chuerboonchai SECURITIES AND EXCHANGE COMMISSION

Nuttita Chungsawat ANTARES ADVISORY LTD.

Samruay Daengduang DEPARTMENT OF BUSINESS DEVELOPMENT, MINISTRY OF COMMERCE

Monnira Danwiwat BANGKOK GLOBAL LAW OFFICES LIMITED

Thanathat Ghonkaew COMIN THAI ENGINEERING SOLUTIONS CO. LTD.

Odel Gimena SIAM LEGAL

Thirapa Glinsukon PWC THAILAND

Suradech Hongsa DFDL (THAILAND) LIMITED

Chalermpol Intarasing TILLEKE & GIBBINS

Monthcai Itisurasing LEED AP

Khwan Jarupaiboon BANGKOK GLOBAL LAW OFFICES LIMITED

Pawee Jongrungrueang CHANDLER MHM LIMITED

Kanok Jullamon THE SUPREME COURT OF THAILAND

Suthatip Jullamon THE SUPREME COURT OF THAILAND

Wallaya Kaewrungruang SIAM COMMERCIAL BANK PCL

Nuttinee Kaewsa-ard NATIONAL CREDIT BUREAU CO. LTD.

Piti Kerdpu THANATHIP & PARTNERS COUNSELLORS LIMITED

Bernard Kersting SILK LEGAL COMPANY LTD.

Prapaipan Khantayaporn PROVINCIAL ELECTRICITY AUTHORITY

Jonathan Khaw TILLEKE & GIBBINS

Somboon Kitiyansub NORTON ROSE FULBRIGHT (THAILAND) LIMITED

Amnart Kongsakda BANGKOK GLOBAL LAW OFFICES LIMITED

Yanaphat Kongyen SIAM PREMIER INTERNATIONAL LAW OFFICE LIMITED

Supajit Koosittiphon RAJAH & TANN

Punjaporn Kosolkitiwong DEJ-UDOM & ASSOCIATES

Thanadech Kotchasap SOUTHEAST ASIA TECHNOLOGY CO. LTD.

Dej-Udom Krairit DEJ-UDOM & ASSOCIATES

Alan Laichareonsup TILLEKE & GIBBINS

Phannarat La-Ongmanee TMF THAILAND LIMITED

Chanida Leelanuntakul BAKER MCKENZIE William Lehane SIAM PREMIER INTERNATIONAL LAW OFFICE LIMITED

Woraphong Leksakulchai HUGHES KRUPICA CONSULTING CO. LTD.

Sakchai Limsiripothong
WEERAWONG, CHINNAVAT
& PARTNERS LTD.

Kittirut Kevin Luecha CBSC LAW OFFICES

Arunee Mahathorn THANATHIP & PARTNERS COUNSELLORS LIMITED

Florian Maier ANTARES ADVISORY LTD.

Douglas D. Mancill

Ploy Maneepaksin THANATHIP & PARTNERS COUNSELLORS LIMITED

Thanissorn Masuchand BAKER MCKENZIE

Rudeewan Mikhanorn *EY*

Christian Moser

Anuwat Ngamprasertkul

Permrak Nitviboon BANGKOK GLOBAL LAW OFFICES LIMITED

Warintorn Ongart BANGKOK GLOBAL LAW OFFICES LIMITED

Surapol Opasatien NATIONAL CREDIT BUREAU CO. LTD.

Wynn Pakdeejit BAKER MCKENZIE

Pinij Panaviwat C.K. & P. ELECTRIC CO. LTD.

Krit Panyawongkhanti THANATHIP & PARTNERS COUNSELLORS LIMITED

Krit Pasit THAI ELECTRICAL AND MECHANICAL CONTRACTORS ASSOCIATION

Panu Patani PANU & PARTNERS

Athiwuth Phanprechakij
CHANDLER MHM LIMITED

Nutthakar Phongphunpunya BANGKOK GLOBAL LAW OFFICES LIMITED

Suriyan Phoousaha PEL ENGINEERING CO. LTD.

Chanidapa Pichidgarncar THAI ELECTRICAL AND MECHANICAL CONTRACTORS ASSOCIATION

Pakinee Pipatpoka NATIONAL CREDIT BUREAU CO. LTD.

Viroj Piyawattanametha BAKER MCKENZIE

Kiratika Poonsombudlert CHANDLER MHM LIMITED

Ruengrit Pooprasert BLUMENTHAL RICHTER & SUMET

Meng Porntanasawat SIAM LEGAL Prai Pralardnetr

DEPARTMENT OF BUSINESS

DEVELOPMENT, MINISTRY

OF COMMERCE

Predee Pravichpaibul WEERAWONG, CHINNAVAT & PARTNERS LTD.

Simon Z. Rajan DFDL (THAILAND) LIMITED

Apisit Sean Rangpetch CBSC LAW OFFICES

Rangsima Rattana LEGAL EXECUTION DEPARTMENT

Vunnipa Ruamrangsri PWC THAILAND

Sarawut Ruamsamak PANU & PARTNERS

Chaiwat Rungsipanodorn BANGKOK METROPOLITAN ADMINISTRATION

Supanut Sam Saenewong Na Ayudtaya CBSC LAW OFFICES

Jedsarit Sahussarungsi WEERAWONG, CHINNAVAT & PARTNERS LTD.

Sawat Sangkavisit SIAM PREMIER INTERNATIONAL LAW OFFICE LIMITED

Rukchart Sanguanchart SOUTHEAST ASIA TECHNOLOGY CO., ITD.

Natcha Saowapaklimkul NORTON ROSE FULBRIGHT (THAILAND) LIMITED

Maythawee Sarathai

Peangnate Sathiensopon CHANDLER MHM LIMITED

Ubolmas Sathiensopon CHANDLER MHM LIMITED Peangnate Sawatdipong

CHANDLER MHM LIMITED

Anong Seehapan

INTERNATIONAL LEGAL
COUNSELLORS THAILAND
LIMITED (ILCT)
Thosaporn Sirisumphand

OFFICE OF THE PUBLIC SECTOR DEVELOPMENT COMMISSION

Panya Sittisakonsin BAKER MCKENZIE

Chawaluck Sivayathorn Araneta THANATHIP & PARTNERS COUNSELLORS LIMITED

Pralakorn Siwawej WEERAWONG, CHINNAVAT & PARTNERS LTD.

Ratanavadee Somboon LEGAL EXECUTION DEPARTMENT

Kowit Somwaiya LAWPLUS LTD.

Korakot Somwong SIAM LEGAL

Kaittipat Sonchareon BANGKOK METROPOLITAN ADMINISTRATION

Nuttakorn Sorakun ORBIS LEGAL ADVISORY LTD.

Chatchawarl Charles Sornsurarsdr CBSC LAW OFFICES Audray Souche DFDL (THAILAND) LIMITED

Kert Stavorn SIAM LEGAL

Natasha Stewart MSNA LTD.

Korapat Sukhummek PWC THAILAND

Atchara Suknaibaiboon TMF THAILAND LIMITED

Picharn Sukparangsee BANGKOK GLOBAL LAW OFFICES LIMITED

Kesara Summacarava MAYER BROWN JSM

Sunpasiri Sunpa-a-sa LS HORIZON LIMITED

Apinan Suntharanan
SIAM COMMERCIAL BANK PCL

Pattamakan Suparp TMF THAILAND LIMITED

Tanatis Suraborworn

BANGKOK METROPOLITAN

ADMINISTRATION

Ruenvadee Suwanmongkol LEGAL EXECUTION DEPARTMENT

Naddaporn Suwanvajukkasikij LAWPLUS LTD.

Hunt Talmage CHANDLER MHM LIMITED

Watsamon Bena Tan-Eng CBSC LAW OFFICES

Thitima Tangprasert

Suthatip Tasanachaikul
OFFICE OF THE JUDICIARY

Paralee Techajongjintana BAKER MCKENZIE

Witchaphon Techasawatwit WEERAWONG, CHINNAVAT & PARTNERS LTD.

Ornanong Tesabamroong S.J. INTERNATIONAL LEGAL CONSULTING AND ADVISORY CO. LTD.

Noppramart Thammateeradaycho SIAM PREMIER INTERNATIONAL LAW OFFICE LIMITED

Siriporn Thamwongsin

SERVICES

Polpawis Thanasanchai INSPECTRUM ENGINEERING

Wichayaporn Thangjittiporn

Norarat Theeranukoon BANGKOK GLOBAL LAW OFFICES LIMITED

Atitaya Thongboon LEGAL EXECUTION DEPARTMENT

Nantika Tipayamontri INTERNATIONAL LEGAL COUNSELLORS THAILAND LIMITED (ILCT)

Kris Tontipiromya
SECURITIES AND EXCHANGE
COMMISSION

Danai Triamchanchuchai ORBIS LEGAL ADVISORY LTD.

Kitipong Urapeepatanapong

Supawadee Vajasit RAJAH & TANN Surasak Vajasit RAJAH & TANN

Nitchaya Vaneesorn THANATHIP & PARTNERS COUNSELLORS LIMITED

Kanokkorn Viriyasutum CHANDLER MHM LIMITED

Anthony Visate Loh DELOITTE

Pobploy Wattanakrai THANATHIP & PARTNERS COUNSELLORS LIMITED

Somboon Weerawutiwong PWC THAILAND

Danai Wilaipornsawai SOUTHEAST ASIA TECHNOLOGY CO. LTD.

Soraya Wongbencharat BANGKOK GLOBAL LAW OFFICES LIMITED

Auradee P. Wongsaroj CHANDLER MHM LIMITED

Warathorn Wongsawangsiri WEERAWONG, CHINNAVAT & PARTNERS LTD.

Somchai Yungkarn CHANDLER MHM LIMITED

Yada Yuwataepakorn BAKFR MCKENZIF

TIMOR-I ESTE

Nur Aini Djafar Alkatiri BANCO CENTRAL DE TIMOR-LESTE

Rui Amendoeira VDA—VIEIRA DE ALMEIDA & ASSOCIADOS

Tereza André MIRANDA & ASSOCIADOS

José Borges Guerra MIRANDA & ASSOCIADOS

Paula Caldeira Dutschmann MIRANDA & ASSOCIADOS

Duarte Carneiro CRA TIMOR

João Cortez Vaz VDA—VIEIRA DE ALMEIDA & ASSOCIADOS

Marina Costa Cabral

VDA—VIEIRA DE ALMEIDA

& ASSOCIADOS

Joana Custóias MIRANDA & ASSOCIADOS

Octaviana Da S. A. Maxanches BANCO CENTRAL DE TIMOR-LESTE

Pascoela M. R. da Silva BANCO CENTRAL DE TIMOR-LESTE

Francisco de Deus Maia BANCO CENTRAL DE TIMOR-LESTE

Tony Duarte

Anthony Frazier

João Galamba de Oliveira ABREU AND C&C ADVOGADOS

Adi Ghanie PWC INDONESIA

Renato Guerra de Almeida MIRANDA & ASSOCIADOS

Ashish Gupta NATIONAL INSURANCE TIMOR-LESTE SA (NITL) João Leite
MIRANDA & ASSOCIADOS

Andre Lopez
ANL TIMOR, UNIPESSOAL LDA

Isabel Mira CRA TIMOR

Paulo Oliveira CRA TIMOR

Elisa Pereira

ABREU AND C&C ADVOGADOS

Octavio Pereira MINISTRY OF INFRASTRUCTURE

Vega Ramadhan PWC INDONESIA

Rui Botica Santos CRA TIMOR

Gaurav Sareen DELOITTE

Ricardo Silva MIRANDA & ASSOCIADOS

Pedro Sousa Uva MIRANDA & ASSOCIADOS

Erik Stokes RMS ENGINEERING AND CONSTRUCTION

Tim Robert Watson PWC INDONESIA

TOGO

BCEAO

BRASCO

CREDITINFO VOLO

Abbas Aboulaye AUTORITÉ DE RÉGLEMENTATION DU SECTEUR DE L'ELECTRICITÉ (ARSE)

Jean-Marie Adenka CABINET ADENKA

DES RECETTES

Djifa Emefa Adjale Suku SCP DOGBEAVOU & ASSOCIES

Kossi Mawuse Adjedomole MARTIAL AKAKPO ET ASSOCIÉS

Komi Adjivon Kowuvi SOCIÉTÉ TOGOLAISE DES EAUX

Ahmed Esso-Wavana Adoyi

OFFICE TOGOLAIS

Koudzo Mawuéna Agbemaple AUTORITÉ DE RÉGLEMENTATION DU SECTEUR DE L'ELECTRICITÉ (ARSE)

Kokou Gadémon Agbessi CABINET LUCREATIF

Koffi Delalom Ahiakpor OFFICE TOGOLAIS DES RECETTES

Martial Akakpo MARTIAL AKAKPO ET ASSOCIÉS

Nicolas Kossi Akidjetan ORDRE NATIONAL DES ARCHITECTES DU TOGO (ONAT)

Yves Yaovi Akoue ETINSEL

Kossi Adotê Akpagana SCP DOGBEAVOU & ASSOCIES

Richard Kowovi A. Akpoto-Kougblenou STUDIO ALPHA A.I.C.

Kafui Amekoudi MARTIAL AKAKPO ET ASSOCIÉS Eklu Patrick Amendah ORDRE NATIONAL DES ARCHITECTES DU TOGO (ONAT)

Coffi Alexis Aquereburu AQUEREBURU AND PARTNERS, SOCIÉTÉ D'AVOCATS JURIDIOUE ET FISCAL

Cécile Assogbavi ETUDE NOTARIALE ASSOGBAVI

Kossi Ayate TRIBUNAL DE LOME

Antoine Ayivi LIGUE DES GENIES

Emmanuel Aziatroga GMC GROUPE MANU ET COMPAGNIE

Sandrine Badjili MARTIAL AKAKPO ET ASSOCIÉS

Komi Bali OFFICE TOGOLAIS DES RECETTES

Ibrahima Beye PRÉSIDENCE DE LA RÉPUBLIQUE DU TOGO

Assiom Kossi Bokodjin CABINET D'AVOCATS ME TOBLE GAGNON

Cedric Chalvon Demersay SEGUCE TOGO

Essenouwa Degla COMPAGNIE ENERGIE ELECTRIQUE DU TOGO (CEET)

Kofimessa Devotsou CABINET D'AVOCAT

Kokou Djegnon MINISTÈRE DE L'URBANISME ET DE L'HABITAT

Sédjro Koffi Dogbeavou SCP DOGBEAVOU & ASSOCIES

Essiame Koko Dzoka LAWYER

Aklesso Louis-Edson Edeou VERSUS ARCHITECTURE

Bassimsouwé Edjam-Etchaki DIRECTION DES SERVICES TECHNIQUE DE LA MAIRIE

Ayaovi Gbedevi Egloh OFFICE TOGOLAIS DES RECETTES

Désiré K. Ekpe DAS-TOGO

Koffi Mawunyo Equagoo CABINET D'AVOCATS MAÎTRE MENSAH-ATTOH, KOFFI SYLVAIN

Bérenger Ette PWC CÔTE D'IVOIRE

Akaakpo Evariste AKASIL

Perrin Gamatho

MARTIAL AKAKPO ET ASSOCIÉS

Ayélé Annie Gbadoe Deckon AQUEREBURU AND PARTNERS, SOCIÉTÉ D'AVOCATS JURIDIQUE ET FISCAL

Mèmèssilé Dominque Gnazo CABINET DE NOTAIRE GNAZO

Atchroe Leonard Johnson SCP AQUEREBURU & PARTNERS

Sandra Ablamba Johnson PRÉSIDENCE DE LA RÉPUBLIQUE DU TOGO

Molgah Kadjaka-Abougnima CABINET DE NOTAIRE KADJAKA-ABOUGNIMA Amatékoé Kangni MARTIAL AKAKPO ET ASSOCIÉS

Komivi Kassegne COMPAGNIE ENERGIE ELECTRIQUE DU TOGO (CEET)

Laurent Kodjo KPMG TOGO

Joseph Kodzo Sipoto MARTIAL AKAKPO ET ASSOCIÉS

Alessou Koffi GOLDEN SEED

Folydze Kofi Zobinu BOSWELL CONSULTING GROUP

Bleounou Komlan CABINET D'AVOCAT

Hokaméto Kpenou AUTORITÉ DE RÉGLEMENTATION DU SECTEUR DE L'ELECTRICITÉ (ARSE)

Essoham Komlan Labari OFFICE TOGOLAIS DES RECETTES

Rufisco Lawson-Banku PRÉSIDENCE DE LA RÉPUBLIQUE DU TOGO

Koffi Sylvain Mensah Attoh CABINET MAÎTRE MENSAH-ATTOH

Colette Migan CABINET MAÎTRE MENSAH-ATTOH

Laname Nayante

Dissadama Ouro-Bodi OFFICE TOGOLAIS DES RECETTES

Julien Oyessola MAERSK TOGO

Olivier Pedanou CABINET LUCREATIF

Sandra Andrianina Rakotomalala JOHN W. FFOOKS & CO.

Lazare Sossoukpe SCP DOGBEAVOU & ASSOCIES

Vigninou Sossoukpe SCP DOGBEAVOU & ASSOCIES

Olivier Sronvi PRÉSIDENCE DE LA RÉPUBLIQUE DU TOGO

Labri Tagba OFFICE TOGOLAIS DES RECETTES

Mouhamed Tchassona Traore ETUDE ME MOUHAMED TCHASSONA TRAORE

Gagnon Yawo Toble CABINET D'AVOCATS ME TOBLE GAGNON

Fafavi Tossah Adom SCP DOGBEAVOU & ASSOCIES

Komi Tsakadi CABINET DE ME TSAKADI

Senyo Komla Wozufia COMELEC ÉLECTRICITÉ Apotevi Zekpa COMPAGNIE ENERGIE

ELECTRIQUE DU TOGO (CEET)

Komla Edem Zotchi

MARTIAL AKAKPO ET ASSOCIÉS

TONGA

Rosamond Bing LANDS, SURVEY AND NATURAL RESOURCES MINISTRY Edgar Cocker MINISTRY OF COMMERCE, TOURISM AND LABOUR

Delores Elliott

Pipiena Faupula MINISTRY OF REVENUE AND CUSTOMS

Anthony Frazier

Lopeti Heimuli MINISTRY OF INFRASTRUCTURE

Taaniela Kula MINISTRY OF LANDS, SURVEY, NATURAL RESOURCES & FNVIRONMENT

Fisilau Leone MINISTRY OF INFRASTRUCTURE

James Lutui

Samisoni Masila TONGA DEVELOPMENT BANK

Cadriana Mataele OCEANTRANZ TONGA LTD.

Seini Movete TONGA DEVELOPMENT BANK

Soni Satai TONGA POWER LTD.

Dana Stephenson
STEPHENSON ASSOCIATES

Ralph Stephenson STEPHENSON ASSOCIATES

Tuipulotu Taufoou DATELINE TRANS-AM SHIPPING

Alisi Numia Taumoepeau

Fine Tohi

DATELINE TRANS-AM SHIPPING

Lesina Tonga LESINA TONGA LAW FIRM

Pesalili Tuiano MINISTRY OF INFRASTRUCTURE

Lavinia Tu'itahi Hermans

Christine M. 'Uta'atu
UTA'ATU & ASSOCIATES

Fotu Veikune MINISTRY OF INFRASTRUCTURE

TRINIDAD AND TOBAGO

REGULATED INDUSTRIES

Ashmead Ali ASHMEAD ALI & CO.

Linda M. Besson CARIBBEAN EMPLOYERS CONFEDERATION

Brittany Brathwaite CARIBBEAN EMPLOYERS CONFEDERATION

Stein Carrington

GSAL DESIGNS LTD.

Luis Dini
HSMDT LTD.

Rosanne Dopson

J.D. SELLIER & CO.

Thomas Escalante
TRANSUNION

Hadyn-John Gadsby J.D. SELLIER & CO.

Jeffrey Herrera FITZWILLIAM STONE FURNESS-SMITH & MORGAN

Tarek Hosein HSMDT LTD. Melissa Inglefield
M. HAMEL-SMITH & CO.
MEMBER OF LEX MUNDI

Dexter Lall PREMIER CUSTOMS BROKERAGE

Sunil Lalloo GA FARRELL AND ASSOCIATES

Kevin Maraj PRICEWATERHOUSECOOPERS LIMITED

Imtiaz Mohammed DELTA ELECTRICAL CONTRACTORS LTD.

Nassim Mohammed

David Montgomery HLB MONTGOMERY & CO.

Evelyn Murphy TROPICAL SHIPPING AGENCY UNLIMITED

Sheldon Mycoo SYNOVATIONS LIMITED

Kevin Nurse JOHNSON, CAMACHO & SINGH

Yolander Persaud

Sonji Pierre Chase JOHNSON, CAMACHO & SINGH

Catherine Ramnarine M. HAMEL-SMITH & CO. MEMBER OF LEX MUNDI

Deoraj Ramtahal MINISTRY OF LOCAL GOVERNMENT

Krystal Richardson M. HAMEL-SMITH & CO. MEMBER OF LEX MUNDI

Andre Rudder

J.D. SELLIER & CO.

Alana T.G. Russell ASHMEAD ALI & CO.

Alice Salandy GSAL DESIGNS LTD.

Arun Seenath

Debra Thompson
M. HAMEL-SMITH & CO.
MEMBER OF LEX MUNDI

Tammy Timal-Toonday GRANT THORNTON ORBIT SOLUTIONS LIMITED

Jonathan Walker M. HAMEL-SMITH & CO. MEMBER OF LEX MUNDI

Nikkel Wiltshire M. HAMEL-SMITH & CO. MEMBER OF LEX MUNDI

TUNISIA

Amel Abida
BANQUE CENTRALE DE TUNISIE

Ines Belardi CAF MEMBRE DU RÉSEAU INTERNATIONAL PWC

Adly Bellagha

ADLY BELLAGHA & ASSOCIATES

Henda Ben Achour
ADLY BELLAGHA & ASSOCIATES

Zied Ben Ali SOCIÉTÉ TUNISIENNE D'INDUSTRIE ELECTRIOUF

ET DE LUMIÈRE (STIEL)

Amel Ben Farhat

AGENCE DE PROMOTION

DE L'INDUSTRIE ET DE

L'INNOVATION—APII

Wassim Ben Mahmoud BUREAU WASSEM BEN MAHMOUD

Amel Ben Rahal
BANQUE CENTRALE DE TUNISIE

Anis Ben Said GLOBAL AUDITING & ADVISING

Abdelfetah Benahji FERCHIOU & ASSOCIÉS

Slah-Eddine Bensaid SCET-TUNISIE

Abdessattar Berraies CABINET ZAANOUNI & ASSOCIÉS

Peter Bismuth
TUNISIE ELECTRO TECHNIQUE

Maryem Blidi Ben Karim ABU GHAZALEH INTELLECTUAL PROPERTY

Issameddine Boujemaa SOCIÉTÉ TUNISIENNE DE L'ELECTRICITÉ ET DU GAZ (STEG)

Omar Boukhdir ITO LOGISTIC TUNISIE

Salaheddine Caid Essebsi CAID ESSEBSI & BEN SALEM ASSOCIÉS

Elyes Chafter CHAFTER RAOUADI LAW FIRM

Zine el Abidine Chafter CHAFTER RAOUADI LAW FIRM

Ali Chaouali SOCIÉTÉ TUNISIENNE DE L'ELECRICITÉ ET DU GAZ (STEG)

Anissa Charradi
COMMUNE DE TUNIS

Faouzi Cheikh BANQUE CENTRALE DE TUNISIE

Abdelmalek Dahmani DAHMANI TRANSIT INTERNATIONAL

Mohamed Derbel

Walid I. Dziri
ALL SEAS SHIPPING AGENCY

Mohamed Lotfi El Ajeri EL AJERI LAWYERS EAL

Sarra Elloumi CABINET ZAANOUNI & ASSOCIÉS

Abderrahmen Fendri CAF MEMBRE DU RÉSEAU INTERNATIONAL PWC

Amine Ferchiou FERCHIOU & ASSOCIÉS

Noureddine Ferchiou FERCHIOU & ASSOCIÉS

Rym Ferchiou FERCHIOU & ASSOCIÉS

Amina Fradi CAF MEMBRE DU RÉSEAU INTERNATIONAL PWC

Asma Ghoul OFFICE DE LA TOPOGRAPHIE ET DU CADASTRE

Kamel Gomri COMMUNE DE TUNIS

Imen Guettat CAF MEMBRE DU RÉSEAU INTERNATIONAL PWC Mahmoud Hassen LAWYER

Anis Jabnoun GIDE LOYRETTE NOUEL, MEMBER OF LEX MUNDI

Badis Jedidi MEZIOU KNANI & ASSOCIÉS

Sami Kallel KALLEL & ASSOCIATES

Hatem Louati AGENCE DE PROMOTION DE L'INDUSTRIE ET DE L'INNOVATION—APII

Mabrouk Maalaoui CAF MEMBRE DU RÉSEAU INTERNATIONAL PWC

Samia Mayara ACCELEA ENGINEERING

Sarah Mebazaa *ARCHITECT*

Radhi Meddeb COMETE ENGINEERING

Amel Mrabet
FL AJFRI LAWYERS FAL

Mohamed Taieb Mrabet
BANQUE CENTRALE DE TUNISIE

Sami Mrabet MINISTÈRE DES DOMAINES DE L'ÉTAT

Imen Nouira CONSERVATION FONCIÈRE TUNISIA

Olfa Othmane BANQUE CENTRALE DE TUNISIE

Habiba Raouadi CHAFTER RAOUADI LAW FIRM

Hafedeh Trabelsi CABINET D'ARCHITECTURE HAFEDEH TRABELSI

Wassim Turki AWT AUDIT & CONSEIL

Anis Wahabi AWT AUDIT & CONSEIL

Mohamed Zaanouni CABINET ZAANOUNI & ASSOCIÉS

MINISTRY OF FINANCE

TURKEY

BOĞAZIÇI ELEKTIK DAĞITIM AŞ (BEDAŞ)

ECZACIBAŞI EKOM DIŞ TICARET A.Ş.

ISTANBUL ANADOLU YAKASI ELEKTIRIK DAĞITIM ŞIRKETI Metin Abut

MOROĞLU ARSEVEN Erol Acun

ÖZAK TEKSTIL

Hakan Ağu PENETRA YMM LTD.

Zeynep Ahmetoğlu MOROĞLU ARSEVEN

Tuğcan Akalın BEZEN & PARTNERS

Osman Akkaya *ARNAVUTKOY MUNICIPALITY*

Mey Akkayan HERGUNER BILGEN OZEKE ATTORNEY PARTNERSHIP

Şule Akkuş ERSOY BILGEHAN LAWYERS AND CONSULTANTS Can Yasin Aksoy PAKSOY LAW FIRM

Ertuğrul Aksoy PWC TURKEY

Müjdem Aksoy Çevik CERRAHOĞLU LAW FIRM

Bora Aktürk AKTÜRK AB

Simge Akyüz-Haybat DEVRES LAW OFFICE

Duygu Alkan MAVIOGLU & ALKAN LAW OFFICE (ADMD)

Cansu Alparman MAVIOGLU & ALKAN LAW OFFICE (ADMD)

Ekin Altıntaş PWC TURKEY

Cemal Araalan POSTACIOGLU LAW FIRM

Selin Barlin Aral PAKSOY LAW FIRM

Can Argon WHITE & CASE LLP

Akin Volkan Arikan ARIKAN PARTNERS

Nazli Arikan ARIKAN PARTNERS

Ergun Benan Arseven MOROĞLU ARSEVEN

Eris Arslan KOC HOLDING

Ramiz Arslan MOROĞLU ARSEVEN

Nizameddin Aşa ISTANBUL GENERAL CHAMBER OF ESTATE AGENTS AND TRADESMEN

Erdem Atilla PEKIN & PEKIN

Dilek Aydemir YEDITEPE UNIVERSITY

Aykut Aydin BEZEN & PARTNERS

İlay Aykanat MINISTRY OF CUSTOMS AND TRADE

Elvan Aziz PAKSOY LAW FIRM

Menduh Bagci
GARTNER KG TRANSPORT
Derva Baksi

TARLAN—BAKSI LAW FIRM Aslihan Balci

SOMAY HUKUK BÜROSU Z. İlayda Balkan MAVIOGLU & ALKAN LAW OFFICE (ADMD)

Naz Bandik Hatipoglu ÇAKMAK LAW FIRM

Erdem Basgul ÇAKMAK LAW FIRM

lpek Batum *MOROĞLU ARSEVEN*

Ayça Bayburan MAVIOGLU & ALKAN LAW OFFICE (ADMD)

Volkan Bayram ORGE ELECTRICAL CONTRACTING

Harun Bayramoglu ITKIB ISTANBUL TEXTILE AND APPAREL EXPORTERS' ASSOCIATION Aysuda Meryem Baysal

Serdar Bezen
BEZEN & PARTNERS

Yeşim Bezen BEZEN & PARTNERS

Ayşe Eda Biçer ÇAKMAK LAW FIRM Cansin Bilal

PWC TURKEY Dilara Bilgen PWC TURKEY

Gorkem Bilgin
MEHMET GÜN & PARTNERS

Aysegul Bogrun
ERSOY BILGEHAN LAWYERS
AND CONSULTANTS

Ali Ömer Boğuş

EGEMENOĞLU HUKUK BÜROSU

Seyma Boydak SERAP ZUVIN LAW OFFICES

Yildirim Bozbiyik MINISTRY OF FINANCE

Nevzat Boztaş ISTANBUL REGIONAL COURT

Ali Cem Budak AV. ALI CEM BUDAK

Gülce Budak

PWC TURKEY

Deniz Bulut

VESTA GÜMRÜK

MÜSAVIRLIĞI LTD. ŞTI. Başak Bumin PERA CONSTRUCTION

Berkant Cagal PWC TURKEY

Hakan Çaglar EMAY İNŞAAT TAAHHUT SANAYI VE TICARET A.Ş.

Hasan Cağlayan ABCOO

Timur Cakmak *KPMG* Esin Camlıbel

TURUNÇ LAW OFFICE Nabi Can Acar MOROĞLU ARSEVEN

Ahmet Can Balak
MINISTRY OF CUSTOMS
AND TRADE

Gökhan Çanaçi GENERAL DIRECTORATE OF LAND REGISTRY AND CADASTRE

Uraz Canbolat CERRAHOĞLU LAW FIRM Zeynep Cantimur

CAPITAL MARKETS BOARD OF TURKEY Maria Lianides Çelebi BENER LAW OFFICE,

MEMBER OF IUS LABORIS Ezgi Celik TURKISH INDUSTRY AND BUSINESS ASSOCIATION

Pınar Çelik MGC LEGAL

Serdar Cetin ERK PROJECT ENGINEERING CONSULTING COMPANY LTD.

Hakkı Cihan Türk

Melis Çolakoğlu MAVIOGLU & ALKAN LAW OFFICE (ADMD)

Niyazi Çömez DELOITTE

lsa Coşkun Yavuz Dayıoğlu PWC TURKEY

Sabiha Busra Demir MOROĞLU ARSEVEN

Ebru Demirhan
TABOGLU & DEMIRHAN

Emine Devres
DEVRES LAW OFFICE

Ebru Dicle TURKISH INDUSTRY AND BUSINESS ASSOCIATION

Şule Dilek Çelik CERRAHOĞLU LAW FIRM

Deniz Dinçer Öner PWC TURKEY Derya Doğan

MOROĞLU ARSEVEN
Dilara Duman

DUMAN LAW OFFICE Safa Mustafa Durakoğlu

ÇAKMAK LAW FIRM Hakan Durusel

Egemen Egemenoğlu EGEMENOĞLU HUKUK BÜROSU

Yunus Egemenoğlu EGEMENOĞLU HUKUK BÜROSU

Yasin Ekmen TOBB—THE UNION OF CHAMBERS AND COMMODITY EXCHANGES OF TURKEY

Emre Eldener KITA LOGISTICS

Bilinç Emiroğlu PEKIN & PEKIN

Gülşen Engin ÇAKMAK LAW FIRM

Nilay Enkür TURUNÇ LAW OFFICE

Gökben Erdem Dirican DIRICAN GÖZÜTOK BAĞCI

Emre Ergin Ergani GENERAL DIRECTORATE OF LAND REGISTRY AND CADASTRE

Turgut Erkeskin GENEL TRANSPORT

Mustafa Soner Eroğlu VENTUR CUSTOMS BROKERS I.I.C

Ertug Ersoy

ORGE ELECTRICAL

CONTRACTING

Goktug Ersoy

PAKSOY LAW FIRM
Selin Erten
CAKMAK LAW FIRM

Deniz Zeynep Erverdi MAVIOGLU & ALKAN LAW OFFICE (ADMD)

Naz Esen TURUNÇ LAW OFFICE

Ecem Evin

Merve Evrim MOROĞLU ARSEVEN

Çağdaş Evrim Ergün ERGUN AVUKATLIK BUROSU Gökhan Fikirli CAPITAL GÜMRÜK MÜSAVIRLIĞI LTD. ŞTI

Özgür Can Geçim

Tuba Gedik PWC TURKEY Tuğçe Gödekli

PWC TURKEY

Ali Gözütok

DIRICAN GÖZÜTOK BAĞCI

Serkan Gul HERGUNER BILGEN OZEKE ATTORNEY PARTNERSHIP

Berkay Gül KOLCUOĞLU DEMIRKAN KOÇAKLI ATTORNEYS-AT-LAW

Müge Gül POSTACIOGLU LAW FIRM

Kenan Güler GÜLER DINAMIK GÜMRÜK MÜSAVIRLIĞI AS

Omer Gumusel
PEKIN & BAYAR LAW FIRM

Arzum Gunalcin GÜNALÇIN HUKUK BÜROSU

Nurettin Gündoğmuş

AKTIF INVESTMENT BANK AS

Zeki Gündüz PWC TURKEY

Remzi Orkun Guner MAVIOGLU & ALKAN LAW OFFICE (ADMD)

Mustafa Güneş MGC LEGAL Burcu Güray

MOROĞLU ARSEVEN Ömer Gürbüz

MEHMET GÜN & PARTNERS Ayşegül Gürsoy

CÉRRAHOĞLU LAW FIRM Deniz Güven

DUMAN LAW OFFICE Mustafa Hakan ALTIN EMLAK A.Ş.

Ridvan Haliloglu MUNDOIMEX CUSTOMS BROKERAGE

Deniz Hancer SERAP ZUVIN LAW OFFICES

Remzi Hökelek SARIIBRAHIMOĞLU LAW OFFICE

Nilüfer Hotan MOROĞLU ARSEVEN

Timur Hülagü CENTRAL BANK OF THE REPUBLIC OF TURKEY

Begüm İlçayto SARIIBRAHIMOĞLU LAW OFFICE

Pınar İlter Isı

GÜNALÇIN HUKUK BÜROSU Tolga İpek

HERGUNER BILGEN OZEKE ATTORNEY PARTNERSHIP

Sevi Islamagec MOROĞLU ARSEVEN

Duru Iyem BEZEN & PARTNERS

Abdulkadir Kahraman KPMG

Adnan Kahveci GENERAL DIRECTORATE OF LAND REGISTRY AND CADASTRE Zeynep Kalaycı PAKSOY LAW FIRM

Serdar Kale SERDAR KALE LAW FIRM

Adil Kar *KÜRE İNŞAAT*

Seda Karaman ERGUN AVUKATLIK BUROSU

Özge Kavasoğlu THE BANKS ASSOCIATION OF TURKEY

Firat Baris Kavlak KAVLAK LAW FIRM

Burak Kepkep PAKSOY LAW FIRM

Hasan Kilic

Özlem Kızıl Voyvoda ÇAKMAK LAW FIRM

Melis Öget Koç KOLCUOĞLU DEMIRKAN KOÇAKLI ATTORNEYS-AT-LAW

Serhan Koçaklı KOLCUOĞLU DEMIRKAN KOCAKLI ATTORNEYS-AT-LAW

Korhan Kocali CERRAHOĞLU LAW FIRM

Galya Kohen TABOGLU & DEMIRHAN

Övgü Kopal TURUNÇ LAW OFFICE

Demet Basak Korkmaz ISTANBUL COMMERCIAL COURT OF FIRST INSTANCE

Umut Korkmaz PEKIN & PEKIN

Fatma İpek Küçükkalfa POSTACIOGLU LAW FIRM

Dilek Kursuncu CERRAHOĞLU LAW FIRM

Umit Kurt TIME PROJE YONETIMI A.S.

Aybala Kurtuldu SERAP ZUVIN LAW OFFICES

Mert Kutlar MAVIOGLU & ALKAN LAW OFFICE (ADMD)

Dilara Leventoğlu TABOGLU & DEMIRHAN

Orhan Yavuz Mavioğlu MAVIOGLU & ALKAN LAW OFFICE (ADMD)

Maral Minasyan KOLCUOĞLU DEMIRKAN KOÇAKLI ATTORNEYS-AT-LAW

Ömer Mirze MIRZE-RENCBER

Mayıs Büşra Mollaahmetoğlu KOLCUOĞLU DEMIRKAN KOCAKLI ATTORNEYS-AT-LAW

Busra Nur Ozturk ODAMAN & TASKIN LAW FIRM

Ahmet Arkin Obdan
OBDAN SISTEM GUMRUK
MUSAVIRI IGI I TD.

Zumbul Odaman Taskın ODAMAN & TASKIN LAW FIRM

Pelin Oğuzer MOROĞLU ARSEVEN Sibel Okumusoglu

AKTÜRK AB Mert Oner KPMG Yavuz Oner KPMG

Volkan Oray GÜLER DINAMIK GÜMRÜK MÜŞAVIRLIĞI AŞ

Burcu Osmanoglu OSMANOGLU HUKUK | OSMANOGLU LAW FIRM

Nursen Osmanoglu OSMANOGLU HUKUK | OSMANOGLU LAW FIRM

Yusuf Mansur Özer ERSOY BILGEHAN LAWYERS AND CONSULTANTS

Hande Özgen MGC LEGAL Can Özilhan BEZEN & PARTNERS

Afife Nazlıgül Özkan MAVIOGLU & ALKAN LAW OFFICE (ADMD)

Ufuk Özongun OLAM INTERNATIONAL

Turhan Ozturk Ozturk BT CUSTOMS

Özlem Özyiğit YASED—INTERNATIONAL INVESTORS ASSOCIATION

Ahmed Pekin PEKIN & PEKIN

Ferhat Pekin PEKIN & BAYAR LAW FIRM

ilknur Peksen ERSOY BILGEHAN LAWYERS AND CONSULTANTS

Baris Polat SENGULER & SENGULER

Etem Postacioğllu POSTACIOGLU LAW FIRM

Tolga Poyraz EGEMENOĞLU HUKUK BÜROSU

Erenalp Rençber MIRZE-RENCBER

Enis Sinan Reyhan HERGUNER BILGEN OZEKE ATTORNEY PARTNERSHIP

Çağıl Sahin PWC TURKEY

Eda Sahin ODAMAN & TASKIN LAW FIRM

Gülbin Şahinbeyoğlu CENTRAL BANK OF THE REPUBLIC OF TURKEY

Batuhan Şahmay BENER LAW OFFICE, MEMBER OF IUS LABORIS

Selim Sarıibrahimoğlu
SARIIBRAHIMOĞLU LAW OFFICE

Gülce Saydam Pehlivan PAKSOY LAW FIRM

Uğur Sebzeci BEZEN & PARTNERS Selim S. Seçkin SECKIN LAW FIRM

Ceren Şen WHITE & CASE LLP

Selen Şenocak KOLCUOĞLU DEMIRKAN KOÇAKLI ATTORNEYS-AT-LAW

Kazim Senturk VOESTALPINE HIGH PERFORMANCE METAL A.S.

Nazli Nehir Sertbas KAVLAK LAW FIRM Ömer Kayhan Seyhun CENTRAL BANK OF THE REPUBLIC OF TURKEY

Sinan Şığva GENERAL DIRECTORATE OF LAND REGISTRY AND CADASTRE

Sezil Simsek
PWC TURKEY

Selim Sogutlu DOGUS HOLDING Avse Ülkü Solak

MOROĞLU ARSEVEN Murat Soylu

BEZEN & PARTNERS
Ilke Isin Süer

BEZEN & PARTNERS
Esin Taboğlu

TABOGLU & DEMIRHAN Aysenaz Tahmaz

ÇAKMAK LAW FIRM
Baris Talay

EVOLOG, EVOLUATION LOGISTICS Dilara Tamtürk

MAVIOGLU & ALKAN LAW OFFICE (ADMD) Berk Tanrıdağ MAVIOGLU & ALKAN

LAW OFFICE (ADMD) Eda Tanriverdi TURUNÇ LAW OFFICE

Gokbige Tanyildiz MAVIOGLU & ALKAN LAW OFFICE (ADMD)

Bekir Tarik Yigit GENERAL DIRECTORATE OF LAND REGISTRY AND CADASTRE

Aylin Tarlan Tüzemen
TARLAN—BAKSI LAW FIRM

Mehmet Ali Taskin ODAMAN & TASKIN LAW FIRM

Selen Terzi Özsoylu PAKSOY LAW FIRM

Duygu Tokadam Subaşı TARLAN—BAKSI LAW FIRM

Filiz Toprak

MEHMET GÜN & PARTNERS

Ayşe Şebnem Tufan PWC TURKEY Mert Tuglan

WHITE & CASE LLP
Sadettin Tunas
GENERAL DIRECTORATE
OF LAND REGISTRY

AND CADASTRE Nil Tunaşar TRANSORIENT ULUSLARARASI

TAŞIMACILIK VE TIC. A.Ş. Nurcan Turan TRADE REGISTRY OFFICE AT THE ISTANBUL CHAMBER

OF COMMERCE Yigit Turker

SERAP ZUVIN LAW OFFICES
Mehmet Selcuk Turkoglu
CAPITAL MARKETS
BOARD OF TURKEY

Ibrahim Tutar
PENETRA YMM LTD.

Burcu Tuzcu Ersin MOROĞI U ARSEVEN Kayra Üçer HERGUNER BILGEN ÖZEKE ATTORNEY PARTNERSHIP

Mehmet Uğurlu MINISTRY OF CUSTOMS AND TRADE

Ürün Ülkü MAVIOGLU & ALKAN LAW OFFICE (ADMD)

Leyla Ulucan ERSOY BILGEHAN LAWYERS AND CONSULTANTS

Rumeysa Canan Uluçay SARIIBRAHIMOĞLU LAW OFFICE

Metin Uludağ GENERAL DIRECTORATE OF LAND REGISTRY AND CADASTRE

Merih Unal TRANSORIENT ULUSLARARASI TAŞIMACILIK VE TIC. A.Ş.

ÇAKMAK LAW FIRM Ü. Barış Urhan TÜSİAD

Nihan Uslu

SENGULER & SENGULER

Doğa Usluel ÇAKMAK LAW FIRM

Anil Uysal TALAL ABU-GHAZALEH LEGAL (TAG-LEGAL)

Gülin Uzunlar *ÖZAK TEKSTIL*

Petek Varol MAVIOGLU & ALKAN LAW OFFICE (ADMD)

Fırat Yalçın *PEKIN & PEKIN*

Ayşegül Yalçınmani CERRAHOĞLU LAW FIRM

Hasan Yaşar PEKIN & PEKIN

Cüneyt Yetgin GÜLER DINAMIK GÜMRÜK MÜSAVIRLIĞI AS

Metin Anıl Yiğit MOROĞLU ARSEVEN

A. Çağrı Yıldız MAVIOGLU & ALKAN LAW OFFICE (ADMD)

Uzay Görkem Yıldız MOROĞLU ARSEVEN

Beste Yıldızili TURUNÇ LAW OFFICE

Bilge Yilmaz MAVIOGLU & ALKAN LAW OFFICE (ADMD)

Can Yilmaz SERAP ZUVIN LAW OFFICES

Cagatay Yuce

Abdülkerim Baki Yücel ATTORNEY-AT-LAW

Murat Yulek
PGLOBAL GLOBAL ADVISORY
AND TRAINING SERVICES LTD.

Izzet Zakuto SOMAY HUKUK BÜROSU

Serap Zuvin
SERAP ZUVIN LAW OFFICES

UGANDA

UGANDA REVENUE AUTHORITY

Rose Mary Brenda Aeko UGANDA NATIONAL ROADS AUTHORITY

MaryRose Akii FBW GROUP

Daniel Angualia ANGUALIA, BUSIKU & CO. ADVOCATES

Robert Apenya ENGORU, MUTEBI ADVOCATES

Fred Atuhaire
CAPITAL MARKETS AUTHORITY

Justine Bagyenda BANK OF UGANDA Edward Balaba

EY

Robert Bbosa KYEYUNE ROBERT

Alice Namuli Blazevic KATENDE, SSEMPEBWA & CO. ADVOCATES

Didymus Byenkya GLOBAL 6C STAR LOGISTICS LTD.

Katabazi Gerard VOLCANO COFFEE LIMITED

Marion Kakembo KSK ASSOCIATES

Francis Kamulegeya PWC UGANDA

Ali Kankaka KYAZZE, KANKAKA & CO. ADVOCATES

Doreen Kansiime SEBALU & LULE ADVOCATES

Stephen Kasenge KSK ASSOCIATES

Allan Katangaza BOWMANS (AF MPANGA, ADVOCATES)

Sophie Kayemba Mutebi PWC UGANDA

Lucy Kemigisha

Enoch Kibamu

UGANDA SOCIETY

OF ARCHITECTS

Muzamiru Kibeedi KIBEEDI & CO.

Kenneth Kihembo KSK ASSOCIATES

George Philip Kulubya BOWMANS (AF MPANGA, ADVOCATES)

Arnold Lule

ENGORU, MUTEBI ADVOCATES
Richard Marshall

Alex Mbonye Manzi

Paul Moores FBW GROUP

PWC LIGANDA

John Mugalula MUGALULA & OMALLA ADVOCATES

Patrick Mugalula

KATENDE, SSEMPEBWA

& CO. ADVOCATES

Henry Mugerwa MUTONI CONSTRUCTION (U) LTD.

Naboth Muhairwe AGABA MUHAIRWE & CO. ADVOCATES Cornelius Mukiibi C. MUKIIBI SENTAMU & CO. ADVOCATES

Isaac Mumfumbiro UMEME LIMITED

Mark Mwanje COMPUSCAN CRB LTD.

Victoria Nakaddu SEBALU & LULE ADVOCATES

Eva Nalwanga Gitta KASIRYE BYARUHANGA AND CO.

Marion Nalwanga Kakembo BDO EAST AFRICA

Prosscovia Nambatya UGANDA SECURITIES EXCHANGE LTD.

Jane Nankabirwa FBW GROUP

Diana Nannono KATENDE, SSEMPEBWA & CO. ADVOCATES

Doreen Nawaali MMAKS ADVOCATES

Florence Nsubuga UMEME LIMITED

Kefa Nsubuga *LAWYER*

John Ntende *UMEME LIMITED*

Patricia Ocan UMEME LIMITED

Mercy Odu BOWMANS (AF MPANGA, ADVOCATES)

Charles Owiny Okello BANK OF UGANDA

Alex Rezida NANGWALA, REZIDA & CO. ADVOCATES

Kenneth Rutaremwa KATEERA & KAGUMIRE ADVOCATES

Businge Rwabwogo MUKWANO GROUP

Moses Segawa SEBALU & LULE ADVOCATES

Paul Semanda FBW GROUP

Alan Shonubi SHONUBI, MUSOKE & CO.

Brian Ssemambo COMPUSCAN CRB LTD.

Charles Lwanga Ssemanda BESTIN LIMITED

Ambrose Turyahabwe DHL GLOBAL FORWARDING (U) LTD.

UKRAINE

lgor Agarkov ROKADA GROUP

Mykola Agarkov EGOROV PUGINSKY AFANASIEV & PARTNERS

Mykola Aleksandrov EGOROV PUGINSKY AFANASIEV & PARTNERS

Anna Babych AEQUO

Iryna Bandurko SPENSER & KAUFFMANN

Anastasia Belkina PWC Gleb Bialyi EGOROV PUGINSKY AFANASIEV & PARTNERS

Oleg Boichuk EGOROV PUGINSKY AFANASIEV & PARTNERS

Yulia Bondar HLB UKRAINE

Timur Bondaryev ARZINGER

Alexander I. Borodkin VASIL KISIL & PARTNERS

Pavlo Byelousov AFOUO

Kateryna Chechulina CMS CAMERON MCKENNA LLC

laroslav Cheker *KPMG* Sergii Datsiv

KPMG Ivan Demtso KPMG

Aleksandr Deputat

Anna Derevyanko EUROPEAN BUSINESS ASSOCIATION

Dmytro Donenko ENGARDE ATTORNEYS-AT-LAW Oksana Drozach

Mariana Dudnyk

Igor Dykunskyy DLF ATTORNEYS-AT-LAW

Anna Folvarochna *ASTERS* Andriy Fortunenko

AVELLUM
Leonid Gilevich
ILYASHEV & PARTNERS

Yevgen Goncharenko AEQUO

Yaroslav Guseynov PWC

Ilhar Hakhramanov *AVELLUM* Vitalii Hamalii

PWC
Mykola Heletiy
CMS CAMERON
MCKENNA LLC

Dmytro Honcharenko

Roman Hryshyn-Hryshchuk AEQUO

Viktoriia Hut

Oksana Ilchenko EGOROV PUGINSKY AFANASIEV & PARTNERS

Olga Ivanova ARZINGER

Jon Johannesson IBCH

Oleg Kachmar VASIL KISIL & PARTNERS

Alexey Kalayda
DTEK GRIDS

Tetiana Kanashchuk GLEEDS UKRAINE LLC Oleg Kanikovskyi PROXEN & PARTNERS

Yuriy Karpenko OSNOVA CONSTRUCTION COMPANY

Yuriy Katser KPMG

Sergey Kavurko KIEVENERGO

Pavlo Khodakovsky ARZINGER

Halyna Khomenko *EY*

Vadym A. Kizlenko
ILYASHEV & PARTNERS
Marvana Kolvada

Nataliia Kondrashyna

PWC

ASTERS

Stanislav Koptilin ILYASHEV & PARTNERS Andrey Kosharny FUT GROUP

Kateryna Kotenko

Vladimir Kotenko FY

Alina Kuksenko ASTERS Vitaliy Kulinich

EGOROV PUGINSKY AFANASIEV & PARTNERS Alla Kushnirenko

DENTONS
Tatyana Kuzmenko
AIG I AW FIRM

Oles Kvyat ASTERS Yulia Kyrpa AEQUO

Oleksii Latsko EGOROV PUGINSKY AFANASIEV & PARTNERS

AEQUO

Maksym Libanov
NATIONAL SECURITIES AND
STOCK MARKET COMMISSION

Nickolas Likhachov

SPENSER & KAUFFMANN

Artem Lukyanov

Yevgen Levitskyi

Anastasiya Lytvynenko ALKIRIS LAW FIRM Dmytro Makarenko STATE SERVICE FOR GEODESY,

CARTOGRAPHY AND CADASTER
Maksym Maksymov

VASIL KISIL & PARTNERS Oleh Malskyy ETERNA LAW

Victor Marchan DENTONS Bohdana Marchuk ASTERS

Olexander Martinenko
CMS CAMERON
MCKENNA LLC
Dmytro Melnik

KPMG Larysa Melnychuk ZAMMLER UKRAINE LLC

Sona Mursalova KPMG Ivan Mustanien *EY*

Mariya Natsyna *AIG LAW FIRM*

Yuriy Nechayev AVELLUM

Mykola Negrych GEOS DEVELOPMENT AND CONSTRUCTION

Vyacheslav Nykytenko GLEEDS UKRAINE LLC

Kateryna Oliynyk EGOROV PUGINSKY AFANASIEV & PARTNERS

Liliya Palko *KPMG*

Alesya Pavlynska *ARZINGER*

Serhiy Piontkovsky BAKER MCKENZIE

Sergiy Popov KPMG

Yulia Potsiluiko EGOROV PUGINSKY AFANASIEV & PARTNERS

Vitaliy Pravdyuk KONNOV & SOZANOVSKY

Julia Prikhodko EGOROV PUGINSKY AFANASIEV & PARTNERS

Oleg Ptukh JURIDICHESKIJ SUPERMARKET

Maksym Reshtakov VASIL KISIL & PARTNERS

Roman Riabenko VASIL KISIL & PARTNERS

Alexander Rotov CONFEDERATION OF BUILDERS OF UKRAINE

Vadym Samoilenko ASTERS

Olga Samusieva HLB UKRAINE

Iuliia Savchenko ASTERS

Maryana Sayenko ASTERS

Natalia Selyakova DENTONS

Olga Serbul LAW FIRM IP & C CONSULT LLC

Stepan Shef HLB UKRAINE

Victor Shekera KPMG

Olga Shenk CMS CAMERON MCKENNA LLC

Oleg Shevchuk
PROXEN & PARTNERS

Naida Shykhkerimova *KPMG*

Anton Sintsov EGOROV PUGINSKY AFANASIEV & PARTNERS

Natalia Spiridonova EGOROV PUGINSKY AFANASIEV & PARTNERS

Yulia Spolitak ETERNA LAW

Iryna Stelmakh ZAMMLER UKRAINE LLC

Andriy Stelmashchuk
VASIL KISIL & PARTNERS

Roman Stepanenko EGOROV PUGINSKY AFANASIEV & PARTNERS

Andriy Stetsenko CMS CAMERON MCKENNA LLC

Mykola Stetsenko AVELLUM

Olga Stetsenko CMS CAMERON MCKENNA LLC

Dmitriy Sykaluk DLF ATTORNEYS-AT-LAW

Dmytro Symanov CAI & LENARD

Marharyta Tatarova ETERNA LAW

Anna Tkachenko DENTONS

Stanislav Tolochniy
ZAMMLER UKRAINE LLC

Andriy Tsvyetkov ATTORNEYS' ASSOCIATION GESTORS

Viktoria Tymoshenko *PWC*

Serhii Uvarov AVELLUM

Camiel van der Meij *PWC*

Andriy Valentinovich Vavrish RIVERSIDE DEVELOPMENT LTD.

Slava Vlasov *PWC* Yuliia Volkova

AEQUO Elena Volyanskaya

LCF LAW GROUP

Olexiy Yanov LAW FIRM IP & C CONSULT LLC

Yulia Yashenkova *AIG LAW FIRM*

Aleksandra Yevstafyeva EGOROV PUGINSKY AFANASIEV & PARTNERS

Anna Zorya *ARZINGER*

Kateryna Zviagina

UNITED ARAB EMIRATES

Qurashi Abdulghani DUBAI MUNICIPALITY

Nadia Abdulrazagh NADIA ABDULRAZAGH ADVOCACY & LEGAL CONSULTATIONS

Hakam Abu-Zarour EMIRATES DEVELOPMENT BANK

Sultan Ibrahim Al Akraf DUBAI LAND DEPARTMENT

Ahmad Al Ameri DUBAI COURTS

Faris Al Amoudi WHITE & CASE

Laila Al Asbahi TAMLEEK REAL ESTATE REGISTRATION TRUSTEE

Mahmood Al Bastaki DUBAI TRADE

Obaid Saif Atiq Al Falasi DUBAI ELECTRICITY AND WATER AUTHORITY Ibraheam Al Hosani DUBAI COURTS

Abdullah Al Kaytoob DUBAI COURTS

Yousuf Mohd Al Khazraji DUBAI ELECTRICITY AND WATER AUTHORITY

Tareq Al Marzooqi AL ETIHAD CREDIT BUREAU

Mona Al Mulla DUBAI COURTS

Marwan Sultan Al Sabbagh DUBAI ELECTRICITY AND WATER ALITHORITY

Mohammed Al Suboosi DUBAI COURTS

Maryam Al Suwaidi EMIRATES SECURITIES AND COMMODITIES AUTHORITY

Mohammad Al Suwaidi AL SUWAIDI & COMPANY

Hussam Al Talhuni MINISTRY OF FINANCE

Faizan Asif Ali BLUE ZONE ELECTROMECHANICAL LLC

Muhammad Mohsin Ali ADAM GLOBAL

Amir H. Aljord ABDULLAH ALZAROONI ADVOCATES AND LEGAL CONSULTANTS

Hussain Almatrood AL TAMIMI & COMPANY ADVOCATES & LEGAL CONSULTANTS

Layali AlMulla DUBAI MUNICIPALITY

Taiba Alsafar AL TAMIMI & COMPANY ADVOCATES & LEGAL CONSULTANTS

Hassan Arab AL TAMIMI & COMPANY ADVOCATES & LEGAL CONSULTANTS

Anil Azhikodan Veettil CENTRAL BANK OF THE UNITED ARAB EMIRATES

Elmugtaba Bannaga

Piyush Bhandari INTUIT MANAGEMENT CONSULTANCY

Mazen Boustany BAKER MCKENZIE

Omar Bushahab BUSINESS REGISTRATION IN DEPARTMENT OF ECONOMIC DEVELOPMENT

Maggie Chang PWC UNITED ARAB EMIRATES

Pooja Dabir PWC UNITED ARAB EMIRATES

Lisa Dale
AL TAMIMI & COMPANY
ADVOCATES & LEGAL
CONSULTANTS

Tania De Swart REED SMITH Niaz Ebrahim BRIGHT ELECTRICAL

WORKS LLC

Ghassan El Asmar DUBAI ELECTRICITY AND WATER AUTHORITY Usman Elahi AL ETIHAD CREDIT BUREAU

Rohit Ghai 10 LEAVES LIMITED

Syed Ali Hussnain Gilani AL MEHER CONTRACTING CO. LLC

Jamal Guzlan AL AJMI ENGINEERING CONSULTANTS

Riya Habeeb OHM ELECTROMECHANIC

Nazim Hashim AFRIDI & ANGELL, MEMBER OF LEX MUNDI

Sydene Helwick AL TAMIMI & COMPANY ADVOCATES & LEGAL CONSULTANTS

Mohamed Hilal FAHAD BIN TAMIM ADVOCATES AND LEGAL CONSULTANTS

Ziad Jibril TALAL ABU-GHAZALEH LEGAL (TAG-LEGAL)

Edger Larose Joseph AMPTEC ELECTROMECHANICAL LLC

Sony Joseph INTERTECHS ELECTROMECHANICAL CONTRACTORS LLC

Jonia Kashalaba PWC UNITED ARAB EMIRATES

Mohammad Z. Kawasmi AL TAMIMI & COMPANY ADVOCATES & LEGAL CONSULTANTS

Dean Kern PWC UNITED ARAB EMIRATES

Ashraf Khadir AL TAMIMI & COMPANY ADVOCATES & LEGAL CONSULTANTS

Vipul Kothari KOTHARI AUDITORS & ACCOUNTANTS

Charles Laubach AFRIDI & ANGELL, MEMBER OF LEX MUNDI

Katrina Mackay REED SMITH Rana Madi

DUBAI MUNICIPALITY
Christine Maksoud
BAROUDI & ASSOCIATES

Junaid Malik
AL ETIHAD CREDIT BUREAU

Udayan Mukherjee

Mahmoud Najjar ADNAN SAFFARINI CONSULTANTS

Himadri Pathak INTUIT MANAGEMENT CONSULTANCY

Vijendra Vikram Singh Paul TALAL ABU-GHAZALEH LEGAL (TAG-LEGAL)

Sinoj Philip Nicolas Pieri REED SMITH

Ahmed Qamzi CENTRAL BANK OF THE UNITED ARAB EMIRATES Motaz Qaoud AL KHAWAJA ENGINEERING CONSULTANCY

Samer Qudah AL TAMIMI & COMPANY ADVOCATES & LEGAL CONSULTANTS

Mohamed Younus Rafeeq BINLAHEJ ELECTROMECHANICAL LLC

Yusuf Rafiudeen DUBAI ELECTRICITY AND WATER AUTHORITY

Ashraf M. Rahman *ADAM GLOBAL*

Azizur Rahman CHANCE ELECTROMECHANICAL WORKS LLC

Johnson Rajan INTUIT MANAGEMENT CONSULTANCY

Mehul Rajyaguru AL HILI STAR ELECTROMECHANICAL WORKS LLC

Chatura Randeniya

AFRIDI & ANGELL, MEMBER

Jochem Rossel
PWC UNITED ARAB EMIRATES

Mohammad Safwan AL HASHEMI PLANNERS, ARCHITECTS, ENGINEERS

Said Said DUBAI TRADE

Mohammed Ahmed Saleh
DUBAI MUNICIPALITY

Safiya Samhan

Sulakshana Senanayake AFRIDI & ANGELL, MEMBER OF LEX MUNDI

Osama Shabaan TALAL ABU-GHAZALEH LEGAL (TAG-LEGAL)

Hassan Shakrouf GLOBAL TEAM UAE Advaita Sharma

ADAM GLOBAL
Arvind Sinha
RCS PVT. LTD. BUSINESS

Walid Takrouri AL ETIHAD CREDIT BUREAU

Hamad Thani Mutar DUBAI COURTS Nitin Tirath

ADVISORS GROUP

Arun Udayabhanu BRIGHT ELECTRICAL WORKS LLC

Hannan Uddin CHANCE ELECTROMECHANICAL WORKS II C

Alan Wood

PWC UNITED ARAB EMIRATES

Baher Yousef ENGINEERING CONSULTANTS GROUP (ECG)

UNITED KINGDOM

COMPANIES HOUSE
DIAZ REUS & TARG LLP
EN SUITER & SONS LTD.
HIGGINS CONSTRUCTION

NPS GROUP
THE INSOLVENCY SERVICE
WHITE & CASE LLP

Olivia Anderson MILBANK, TWEED, HADLEY & MCCLOY LLP

Marie Batchelor BIRKETTS LLP

Gautam Bhattacharryya REED SMITH LLP

Moshe Bordon MILBANK, TWEED, HADLEY & MCCLOY LLP

Marlies Braun
WEDLAKE BELL LLP
Hannah Brellisford
MORRISON & FOERSTER LLP

Kerri Bridges REED SMITH LLP

Danny Campbell
PWC UNITED KINGDOM

Brendon Christian BUSINESS LAW BC

Karen Clarke CMS CAMERON MCKENNA LLP

Michael Collard
5 PUMP COURT CHAMBERS

Christopher Collins SHEARMAN & STERLING LLP

James Collinson
DLA PIPER UK LLP

Ashley Damiral
CMS CAMERON MCKENNA LLP

Neelesh Datir ALBIEA

John Dewar MILBANK, TWEED, HADLEY & MCCLOY LLP

Charlotte Doherty
HARBOTTLE & LEWIS

Zaki Ejaz RIGHT LEGAL ADVICE

RIGHT LEGAL ADVICE Paul Fleming

DECHERT LLP

Yvonne Gallagher

HARBOTTLE & LEWIS

Johan Garcia SHERRARDS SOLICITORS

SHERRARDS SOLICITOR
Donald Grav

DARWIN GRAY LLP Rakesh Grubb-Sharma

MORRISON & FOERSTER LLP

OXFORD UNIVERSITY, COMMERCIAL LAW CENTER

Andrew Haywood PENNINGTONS MANCHES LLP

Jerry Healy SHEARMAN & STERLING LLP

Chris Horrocks
DECHERT LLP

Daden Hunt BIRKETTS LLP Richard Isham

WEDLAKE BELL LLP Hannah Jones

SHERRARDS SOLICITORS

Michael Josypenko INSTITUTE OF EXPORT

Robert Keen BRITISH INTERNATIONAL FREIGHT ASSOCIATION Katherine Keenan WEDLAKE BELL LLP

Pascal Lalande HER MAJESTY'S LAND REGISTRY

Sarah Lawson DENTON WILDE SAPTE

Bob Ledsome MINISTRY OF HOUSING, COMMUNITIES AND LOCAL GOVERNMENT

Sarah Leslie SHEPHERD AND WEDDERBURN LLP

Sandra Lou SKADDEN, ARPS, SLATE, MEAGHER & FLOM LLP

Neil Maclean SHEPHERD AND WEDDERBURN LLP

Neil Magrath UK POWER NETWORKS

Christopher Mallon SKADDEN, ARPS, SLATE, MEAGHER & FLOM LLP

Peter Manning SIMMONS & SIMMONS LLP

Paul Marmor SHERRARDS SOLICITORS

Katie Matthews SHEARMAN & STERLING LLP

Mark McGarry SAFFERY CHAMPNESS

Antoinette McManus
PWC UNITED KINGDOM

Monika Mecevic DECHERT LLP

Howard Morris MORRISON & FOERSTER LLP

Phil Moss LUBBOCK FINE—MEMBER OF RUSSELL BEDFORD INTERNATIONAL

Tom Neilson
MILBANK, TWEED, HADLEY
& MCCLOY LLP

Peter Newman
MILBANK, TWEED, HADLEY
& MCCLOY LLP

Kevin Nicholson
PWC UNITED KINGDOM

Felicia Hanson Ofori-Quaah MILBANK, TWEED, HADLEY & MCCLOY LLP

Chidi Onyeche

LATHAM & WATKINS LLP

Elizabeth Ormesher CMS CAMERON MCKENNA LLP

Ivy-Victoria Otradovec SHEARMAN & STERLING LLP

Emma Phillips HER MAJESTY'S LAND REGISTRY

Helena Potts LATHAM & WATKINS LLP

Edward Rarity SHEARMAN & STERLING LLP

Matthew Roberts SHEARMAN & STERLING LLP

Alex Rogan SKADDEN, ARPS, SLATE, MEAGHER & FLOM LLP

Brittany Roger SHEARMAN & STERLING LLP Benedict Sharrock REED SMITH LLP Georgia Shaw WEDLAKE BELL LLP

Richard Simms
PWC UNITED KINGDOM

Michael Steiner DENTON WILDE SAPTE

Philip Stopford SHEARMAN & STERLING LLP

William Summerlin
CMS CAMERON MCKENNA LLP

Aidan Sutton
PWC UNITED KINGDOM

Stuart Swift
MILBANK, TWEED, HADLEY
& MCCLOY LLP

Isabel Vickers
MILBANK, TWEED, HADLEY
& MCCLOY LLP

Sam Whitaker SHEARMAN & STERLING LLP

Alistair White DLA PIPER UK LLP

Geoff Wilkinson WILKINSON CONSTRUCTION CONSULTANTS

David Ziyambi LATHAM & WATKINS LLP

UNITED STATES

DIAZ REUS & TARG LLP

Paula Allegra Stuart Kane Manish Antani BLANK ROME LLP

Bjorn Bjerke SHEARMAN & STERLING LLP

Eve Brackmann STUART KANE

Simon Cassell WHITE & CASE LLP

Steven Clark
CLARK FIRM PLLC
Carlos Cruz

María Amalia Cruz

Melanie L. Cyganowski OTTERBOURG PC

Anne-Karine Dabo WHITE & CASE LLP

Vilas Dhar DHAR LAW, LLP George Dimov GEORGE DIMOV, CPA

Joshua L. Ditelberg SEYFARTH SHAW LLP

Buddy Donohue SHEARMAN & STERLING LLP

Paul Drizner SEYFARTH SHAW LLP

Michael Dyll TEXAS INTERNATIONAL FREIGHT

David Elden PARKER, MILLIKEN, CLARK, O'HARA & SAMUELIAN

Paul Epstein SHEARMAN & STERLING LLP

Julia Fetherston
BOSTON CONSULTING GROUP

Irma Foley ORRICK, HERRINGTON & SUTCLIFFE LLP

William Gould TROYGOULD PC Javier Gutierrez STUART KANE

Michael Guttentag LOYOLA SCHOOL OF LAW, LOS ANGELES

Tony Hadley EXPERIAN

Thomas Halket
Timi Anyon Hallem
MANATT, PHELPS
& PHILLIPS LLP

Sanford Hillsberg TROYGOULD PC

Neil Jacobs
NI JACOBS & ASSOCIATES

Christopher Kelleher SEYFARTH SHAW LLP

Joshua Kochath

COMAGE CONTAINER LINES

John LaBar HENRY, MCCORD, BEAN, MILLER, GABRIEL & LABAR PLLC

Jen Leary CLIFTONLARSONALLEN LLP

Sophie Jihye Lee SHEARMAN & STERLING LLP

Wen-Ching Lin
LAW OFFICES OF
WEN-CHING LIN

Bradford L. Livingston SEYFARTH SHAW LLP

Michael Lobie SEYFARTH SHAW LLP

Jim MacLellan THE PORT OF LOS ANGELES

Jeffrey Makin ARENT FOX LLP Michael Mantell

MANTELL LAW
Eliza McDougall

WHITE & CASE LLP
Dietrick Miller
TROYGOULD PC

Amy Moore CLIFTONLARSONALLEN LLP

Rob Morrison WHITE & CASE LLP

Kelly J. Murray
PWC UNITED STATES

David Newberg COLLIER, HALPERN, NEWBERG, NOLLETTI LLP

Christopher O'Connell PARKER, MILLIKEN, CLARK, O'HARA & SAMUELIAN

Jennifer Oosterbaan SHEARMAN & STERLING LLP

Michael Pettingil SHEARMAN & STERLING LLP

Eric Pezold SNELL & WILMER

Shanen Prout LAW OFFICE OF SHANEN R. PROUT

Karen Quintana YUSEN LOGISTICS AMERICAS

Kenneth Rosen
UNIVERSITY OF ALABAMA
SCHOOL OF LAW
Daron M. Schloster

Daren M. Schlecter
LAW OFFICE OF DAREN
M. SCHLECTER

William Shawn SHAWNCOULSON LLP

Wes Sheldon SHEARMAN & STERLING LLP

Richard L. Stehl OTTERBOURG PC

Joseph Tannous JT CONSTRUCTION Michael Temin

FOX ROTHSCHILD LLP
Frederick Turner
lames I Varellas III

VARELLAS & VARELLAS
Robert Wallace
STUART KANF

Rishi Wijay SHEARMAN & STERLING LLP

Olga Zalomiy LAW OFFICES OF OLGA ZALOMIY PC

Andry Zinsou SHEARMAN & STERLING LLP

URUGUAY

EQUIFAX—CLEARING

JIMÉNEZ DE ARÉCHAGA, VIANA & BRALISE

Ana Inés Alfaro de Hegedus FISCHER & SCHICKENDANTZ

Marta Alvarez ADMINISTRACIÓN NACIONAL DE USINAS Y TRANSMISIÓN ELÉCTRICA (UTE)

Bernardo Amorín

Alfredo Arocena FERRERE ABOGADOS

Gaston Atchugarry
GASTON ATCHUGARRY
AROUITECTURA

Fernando Bado ESTUDIO DR. MEZZERA

Leticia Barrios

Jonás Bergstein BERGSTEIN ABOGADOS

Juan Bonet GUYER & REGULES, MEMBER OF LEX MUNDI

Luis Burastero Servetto
LUIS BURASTERO & ASOC.
Carina Camarano

DIRECCIÓN NACIONAL DE ADUANAS URUGUAY Enrique Canon

DIRECCIÓN NACIONAL DE ADUANAS URUGUAY

Lucia Carbajal POSADAS, POSADAS & VECINO Maria Noel Corchs

TMF GROUP
Victoria Costa
HUGHES & HUGHES

Leonardo Couto

Hernán de la Fuente
ESCRIBANÍA DE LA FUENTE

Fernando De Posadas POSADAS, POSADAS & VECINO

Rosana Díaz SUPERINTENDENCIA DE SERVICIOS FINANCIEROS—BANCO CENTRAL DEL URUGUAY Carolina Diaz De Armas GUYER & REGULES, MEMBER OF LEX MUNDI

Milagros Eiroa

Karen Elorza

GALANTE & MARTINS

Analía Fernández Gonzalez BERGSTEIN ABOGADOS

Javier Fernández Zerbino BADO, KUSTER, ZERBINO & RACHETTI

José Ferrara ANP (ADMINISTRACIÓN NACIONAL DE PUERTOS)

Hector Ferreira
HUGHES & HUGHES

Juan Federico Fischer ANDERSEN GLOBAL

Sergio Franco PWC URUGUAY

Carolina Fuica GUYER & REGULES, MEMBER OF LEX MUNDI

Diego Galante GALANTE & MARTINS

Giorgina Galante

GALANTE & MARTINS

Margarita Garcia ESTUDIO LOZANO LTDA

Alejandra García
FERRERE ABOGADOS

Daniel García PWC URUGUAY

Enrique Garcia Pini ADMINISTRACIÓN NACIONAL DE USINAS Y TRANSMISIÓN ELÉCTRICA (UTE)

Marcelo Garcia Pintos GUYER & REGULES, MEMBER OF LEX MUNDI

Martín Gastañaga MINISTERIO DE GANADERÍA, AGRICULTURA Y PESCA

Rodrigo Goncalvez GUYER & REGULES, MEMBER OF LEX MUNDI

Nelson Alfredo Gonzalez SDV URUGUAY

Pablo Gonzalez TMF GROUP

Tomas Gurmendez POSADAS, POSADAS & VECINO

Andrés Hessdörfer OLIVERA ABOGADOS

Alfredo Inciarte Blanco ESTUDIO INCIARTE

Daniela Jaunarena AMORIN ABOGADOS

Jimena Lanzani GUYER & REGULES, MEMBER OF LEX MUNDI

Santiago Madalena GUYER & REGULES, MEMBER OF LEX MUNDI

Leandro Marques PWC URUGUAY

Ana Claudia Marrero BERGSTEIN ABOGADOS

Enrique Martinez ASOCIACIÓN DE DESPACHANTES DE ADUANA DEL URUGUAY Enrique Martínez Schickendantz ASOCIACIÓN DE DESPACHANTES DE ADUANA DEL URUGUAY

Lucía Matulevicus RUSSELL BEDFORD INTERNATIONAL

Leonardo Melos

Ricardo Mezzera
MEZZERA ABOGADOS

Alejandro Miller Artola GUYER & REGULES, MEMBER OF LEX MUNDI

Federico Moares RUSSELL BEDFORD INTERNATIONAL

Daniel Ignacio Mosco Gómez GUYER & REGULES, MEMBER OF LEX MUNDI

Pablo Mosto ADMINISTRACIÓN NACIONAL DE USINAS Y TRANSMISIÓN ELÉCTRICA (UTE)

María Mercedes Nin BERGSTEIN ABOGADOS

Mateo Noseda GUYER & REGULES, MEMBER OF LEX MUNDI

Lucía Patrón FERRERE ABOGADOS

Alejandro Pena SUPERINTENDENCIA DE SERVICIOS FINANCIEROS—BANCO CENTRAL DEL URUGUAY

Domingo Pereira BERGSTEIN ABOGADOS

Federico Pereira PWC URUGUAY

Mariana Pisón BERGSTEIN ABOGADOS

Walter Planells
FERRERE ABOGADOS

Maria Clara Porro FERRERE ABOGADOS

María Posada SUPERINTENDENCIA DE SERVICIOS FINANCIEROS—BANCO CENTRAL DEL URUGUAY

María Carolina Queraltó ARCIA STORACE FUENTES MEDINA ABOGADOS

María Macarena Rachetti

Cecilia Ricciardi ANDERSEN GLOBAL

Carolina Sarroca ARCIA STORACE FUENTES MEDINA ABOGADOS

Eliana Sartori PWC URUGUAY

Valeria Sasso AGRONEGOCIOS DEL PLATA

Fabiana Steinberg HUGHES & HUGHES

Dolores Storace
ARCIA STORACE FUENTES
MEDINA ABOGADOS

Carolina Techera

Juan Ignacio Troccoli ANDERSEN GLOBAL

Pablo Varela
POSADAS, POSADAS & VECINO

Miguel Vilariño CÁMARA DE INDUSTRIAS DE URUGUAY

Mario Vogel

Virginia Zarauz TMF GROUP

UZBEKISTAN

ADVOKAT-HIMOYA LAW OFFICE

CHAMBER OF COMMERCE AND INDUSTRY OF UZBEKISTAN (CCIU)

UZBEKENERGO

Dilbar Abduganieva CENTRAL BANK OF THE REPUBLIC OF UZBEKISTAN

Ulugbek Abdullaev

Ravshan Adilov CENTIL LAW FIRM

Kirill Afanasyev SCHNEIDER GROUP

Zulfiya Akchurina GRATA INTERNATIONAL

Azizbek Akhmadjonov KOSTA LEGAL

Mels Akhmedov BAS LAW FIRM

Rustam Akramov GRATA INTERNATIONAL

Umid Aripdjanov CENTIL LAW FIRM

Bobir Ziyamitdinovich Artukmetov KPMG

Elvina Asanova GRATA INTERNATIONAL

Arsen Ayrapetyans
ASSOCIATION OF CUSTOMS
BROKERS UZBEKISTAN

Jakhongir Azimov DIPLOMAT LAW FIRM

Olimkhon Azimov INDIGO BARAKA SERVIS

Maxim Dogonkin KOSTA LEGAL Nail Hassanov

KOSTA LEGAL Nadira Irgasheva

Nadira Irgasheva CENTIL LAW FIRM

Javokhir Karimov DENTONS

Dilshad Khabibullaev CENTIL LAW FIRM

Olmoskhon Khamidova GRATA INTERNATIONAL

Rustam Khaytmetov ARTIFEX GROUP

Stanislav Kim DIPLOMAT LAW FIRM

Sergey Mayorov
SIMAY KOM

Tatyana Popovkina GRATA INTERNATIONAL

Manzura Raximova
DENTONS

Mirzaaziz Ruziev GRATA INTERNATIONAL

Muzaffar Salomov CREDIT BUREAU CREDIT INFORMATIONAL-ANALYTICAL CENTRE LLC Sabina Saparova GRATA INTERNATIONAL

Farhad Sattarov

Nizomiddin Shakhabutdinov LEGES ADVOKAT LAW FIRM

Azamatjon Shavkatov GRATA INTERNATIONAL

Victoria Smirnova VICTORY YURCONSALT

Nargiza Turgunova GRATA INTERNATIONAL

Bakhtiyor Yerimbetov BEK BROKER

Nodir Yuldashev GRATA INTERNATIONAL

Shukhrat Yunusov

Dilafruz Yusupova DIPLOMAT LAW FIRM

VANUATU

SIM A CONSTRUCTION AND JOINERY

Loïc Bernier CAILLARD & KADDOUR

Frederic Derousseau

Delores Elliott

Anthony Frazier

Geoffrey Gee GEOFFREY GEE & PARTNERS

David Hudson HUDSON & SUGDEN

Bill Jimmy

VANUATU'S OWN LOGISTICS

Lionel Kaluat

DEPARTMENT OF LABOUR

Chris Kernot FR8 LOGISTICS LTD.

Jonathan Law
LAW PARTNERS

Marc Antoine Morel CABINET AJC, AN INDEPENDENT CORRESPONDENT MEMBER OF DFK INTERNATIONAL

Sandy Mwetu MUNICIPALITY OF PORT VILA

Edward Nalyal

EDWARD NALYAL & PARTNERS

Junior Natu
UTILITIES REGULATORY
AUTHORITY OF VANUATU

Gaetan Junior Pikioune UTILITIES REGULATORY AUTHORITY OF VANUATU

Davidson Seth

UTILITIES REGULATORY

AUTHORITY OF VANUATU

Mark Stafford

BARRETT & PARTNERS

Martin St-Hilaire CABINET AJC, AN INDEPENDENT CORRESPONDENT MEMBER OF DEK INTERNATIONAL

VENEZUELA, RB

Tamara Adrian

ADRIAN & ADRIAN

Yanet Aguiar
DESPACHO DE ABOGADOS
MIEMBROS DE NORTON
ROSE FULBRIGHT SC

Juan Enrique Aigster HOET PELAEZ CASTILLO & DUOUF

Juan Domingo Alfonzo Paradisi TORRES PLAZ & ARAUJO

Servio T. Altuve Jr.
SERVIO T. ALTUVE R.
& ASOCIADOS

Aixa Añez D'EMPAIRE

Biba Arciniegas

Marian Basciani DE SOLA PATE & BROWN, ABOGADOS—CONSULTORES

Andrea Cruz TORRES PLAZ & ARAUJO

Geraldine d'Empaire

Oscar de Lima G

Arturo De Sola Lander DE SOLA PATE & BROWN, ABOGADOS—CONSULTORES

Carlos Domínguez Hernández LEĜA ABOGADOS

Omar Fernandez Russo CFPACEX

Jose Javier Garcia

Maria Geige DESPACHO DE ABOGADOS MIEMBROS DE NORTON ROSE FULBRIGHT SC

Luis Ignacio Gil Palacios PALACIOS, ORTEGA Y ASOCIADOS

Carlos Gouveia ARKI ELÉCTRICA CA

José Gregorio Torrealba LEĜA ABOGADOS

Litsay Guerrero CONAPRI

Alfredo Hurtado HURTADO ESTEBAN Y ASOCIADOS—MEMBER OF RUSSELL BEDFORD INTERNATIONAL

Enrique Itriago RODRIGUEZ & MENDOZA

Daniela Jaimes

DESPACHO DE ABOGADOS

MIEMBROS DE NORTON

ROSE FULBRIGHT SC

Gabriela Longo PALACIOS, ORTEGA Y ASOCIADOS

Ricardo Luna

DATACRÉDITO—EXPERIAN

VENEZUELA

Greta Marazzi ADRIAN & ADRIAN

Rafael Alberto Medina Ulacio

Pedro Mendoza MENDOZA DAVILA TOLEDO

José Manuel Ortega PALACIOS, ORTEGA Y ASOCIADOS

Pedro Pacheco PWC VENEZUELA

Bruno Paredes LOGISTIKA TSM Ruth Paz

Bernardo Pisani RODRIGUEZ & MENDOZA

Domingo Piscitelli TORRES PLAZ & ARAUJO

Alfonso Porras
ALTUM ABOGADOS

Juan Carlos Pró-Rísquez DESPACHO DE ABOGADOS MIEMBROS DE NORTON ROSE FULBRIGHT SC

Luis Mariano Rodriguez

Pedro Saghy
DESPACHO DE ABOGADOS
MIEMBROS DE NORTON
ROSE FUI BRIGHT SC

Eva Marina Santos HOET PELAEZ CASTILLO & DUOUF

Laura Silva Aparicio LEĜA ABOGADOS

Jean Paul Simon TORRES PLAZ & ARAUJO

Franco Stanzione

Elias Tarbay LEĜA ABOGADOS

Lenhy Saraid Torrealba Flores

Oscar Ignacio Torres TRAVIESO EVANS ARRIA RENGEL & PAZ

Andreina Velásquez D'EMPAIRE

Salomon Wahnich

DATACRÉDITO—EXPERIAN

VENEZUELA

VIFTNAM

GRANT THORNTON LLP

Viet Anh Hoang DIMAC LAW FIRM

Tam Bui DIMAC LAW FIRM

Frederick Burke BAKER MCKENZIE

Tran Cong Quoc BIZCONSULT LAW FIRM

Giles Thomas Cooper

Ba Hai Minh Dao HONOR PARTNERSHIP LAW COMPANY LIMITED (HPLAW)

Thi Bich Tram Dao

Thanh Huu Dinh
BEE LOGISTICS CORPORATION

Van Dinh Thi Quynh

Thuy Linh Do RUSSELL BEDFORD KTC ASSURANCE & BUSINESS ADVISORS—MEMBER OF RUSSELL BEDFORD INTERNATIONAL

Dang The Duc INDOCHINE COUNSEL

Thanh Duong
DIMAC LAW FIRM

Tran Quang Huy VILAF LAW FIRM Dai Thang Huynh Anh Tuan Le THE NATIONAL CREDIT INFORMATION CENTRE—THE STATE BANK OF VIETNAM

Nhan Le DUANE MORRIS LLC

Phuong Uyen Le Hoang RUSSIN & VECCHI

Loc Le Thi

Phuoc Le Van HO CHI MINH CITY POWER CORPORATION (EVN HCMC)

Logan Leung
RAJAH & TANN LCT LAWYERS

Tien Ngoc Luu VISION & ASSOCIATES

Christopher Marjoram PWC VIETNAM

Hoang Minh Duc DUANE MORRIS LLC

Lan Nghiem Hoang PWC VIETNAM

Duy Minh Ngo VB I AW

Dang Nguyen MARUBENI VIETNAM COMPANY LIMITED

Hien Nguyen DIMAC LAW FIRM

HK Oanh Nguyen BAKER MCKENZIE

Hoang Kim Oanh Nguyen BAKER MCKENZIE

Huong Nguyen
MAYER BROWN LLP

Khanh Ly Nguyen RUSSELL BEDFORD KTC ASSURANCE & BUSINESS ADVISORS—MEMBER OF RUSSELL BEDFORD INTERNATIONAI

Phong Nguyen GIDE LOYRETTE NOUEL, MEMBER OF LEX MUNDI

Q. Anh Nguyen GROUP COUNSEL

Thanh Hai Nguyen BAKER MCKENZIE

Thi Phuong Lan Nguyen VIETNAM CREDIT INFORMATION JSC (PCB)

Thi Phuong Thao Nguyen VIETNAM CREDIT INFORMATION JSC (PCB)

Thu Ha Nguyen DFDL

Tieu My Nguyen HONOR PARTNERSHIP LAW COMPANY LIMITED (HPLAW)

Tram Nguyen YKVN

Trang Nguyen
THE NATIONAL CREDIT
INFORMATION CENTRE—THE
STATE BANK OF VIETNAM

Tuan Nguyen

Viet Trung Nguyen BAKER MCKENZIE

Dong Huong Nguyen Thi RAJAH & TANN LCT LAWYERS

Dung Pham INDOCHINA LEGAL LAW FIRM Hung Duy Pham RUSSELL BEDFORD KTC ASSURANCE & BUSINESS ADVISORS—MEMBER OF RUSSELL BEDFORD INTERNATIONAL

Huong Pham YKVN

Thanh Huong Pham THE NATIONAL CREDIT INFORMATION CENTRE—THE STATE BANK OF VIETNAM

Thu Trang Pham VISION & ASSOCIATES

Tien Minh Pham INDOCHINE COUNSEL

Anh Vu Phan INDOCHINE COUNSEL

Trung Viet Phan HONOR PARTNERSHIP LAW COMPANY LIMITED (HPLAW)

Viet D. Phan

Le Mai Phuong HO CHI MINH CITY POWER CORPORATION (EVN HCMC)

Phan Nguyen Minh Phuong VN COUNSEL

Dang Anh Quan RUSSIN & VECCHI

Phan Vinh Quang
ASIAN DEVELOPMENT BANK
MEKONG BUSINESS INITIATIVE

Nguyen Que Tam

Van Anh Thai RUSSELL BEDFORD KTC—MEMBER OF RUSSELL BEDFORD INTERNATIONAL

Nguyen Thi Hong Thang VN COUNSEL

Dinh The Phuc ELECTRICITY REGULATORY AUTHORITY OF VIETNAM

Le Thi Diem BIZCONSULT LAW FIRM

Nguyen Thi Thu Ha BIZCONSULT LAW FIRM

Le Thi Thu Phuong DFDL

Tan Heng Thye

Antoine Toussaint
INDOCHINA LEGAL LAW FIRM

Son Tran Duc
RAJAH & TANN LCT LAWYERS

Linh Tran Thi Ngoc LUATVIET—ADVOCATES & SOLICITORS

Tran Yen Uyen CSP LEGAL LLC

Thuy Vy Vo BAKER MCKENZIE

Emerald Minh Ngoc Vu PWC VIFTNAM

Hong Hanh Vu
MAYER BROWN LLP

Thu Hang Vu HONOR PARTNERSHIP LAW COMPANY LIMITED

Que Vu Thi
RAJAH & TANN LCT LAWYERS

Quoc Vuong
GROUP COUNSEL

Son Ha Vuong VISION & ASSOCIATES

Kent Wong

WEST BANK AND GAZA

ΕY

MINISTRY OF FINANCE & PLANNING—CUSTOMS & EXCISES, VAT DIRECTORATE

Basel Abdo
ITTQAN CONSULTING SERVICES

Tareq Al Masri MINISTRY OF NATIONAL ECONOMY

Shadi Al-Haj

Sharhabeel Al-Zaeem
AL-ZAEEM & ASSOCIATES

Haytham L. Al-Zubi AL-ZUBI LAW OFFICE

Moayad Amouri

Muhanad Assaf
ITTOAN CONSULTING SERVICES

Hanna Atrash AFG

Firas Attereh HUSSAM ATTEREH GROUP FOR LEGAL SERVICES

Duaa Aweida ITTQAN CONSULTING SERVICES

Anan Boshnaq E-FREIGHT INTERNATIONAL CO.

Ayman Dahbour TALAL ABU-GHAZALEH LEGAL (TAGLEGAL)

Imad Dayyah TRAINING & MANAGEMENT INSTITUTE (TAMI)

Ashraf Far ITTOAN CONSULTING SERVICES

Ali Faroun
PALESTINIAN MONETARY
ALITHORITY

Lina Ghbeish
PALESTINE CAPITAL
MARKETS AUTHORITY

Amer Habash

Nadeen Haddad THE PALESTINIAN COMPANY FOR OPERATIONAL AND CAPITAL LEASE (PALLEASE)

Yousef Hammodeh PALESTINE AUDITING & ACCOUNTING CO.

Ali Hamoudeh

JERUSALEM DISTRICT

ELECTRICITY COMPANY
(JDECO)

Samir Hulileh
PADICO HOLDINGS

Hiba I. Husseini HUSSEINI & HUSSEINI

Rasem Kamal KAMAL & ASSOCIATES— ATTORNEYS AND COUNSELLORS-AT-LAW

Raja Khwialed
COMPANIES CONTROL

Sireen Lubbadeh
MINISTRY OF NATIONAL
FCONOMY

Dima Saad Mashaqi RAMALLAH MUNICIPALITY Wroud Meliji THE PALESTINIAN COMPANY FOR OPERATIONAL AND CAPITAL LEASE (PALLEASE)

Jamal Milhem TALAL ABU-GHAZALEH LEGAL (TAGLEGAL)

Manal Nassar JERUSALEM DISTRICT ELECTRICITY COMPANY (JDECO)

Mark G. Nesnas
ITTQAN CONSULTING SERVICES

Samer Odeh LAND REGISTRATION

Raed Rajab

Wael Saadi *PWC*

Maysa Sarhan
PALESTINIAN MONETARY
AUTHORITY

Suhaib Sharif SHARP & BEYOND FOR LEGAL AND INVESTMENT CONSULTING SERVICES

Mazin Theeb SHAHD ELECTRICAL ENGINEERING CONSULTANTS

YEMEN, REP.

. Khalid Abdullah SHEIKH MOHAMMED ABDULLAH SONS (EST. 1927)

Tariq Abdullah LAW OFFICES OF SHEIKH TARIQ ABDULLAH

Shafiq Adat LAW OFFICES OF SHEIKH TARIQ ABDULLAH

Ghazi Shaif Al Aghbari AL AGHBARI & PARTNERS LAW FIRM

Khaled Al Wazir KHALED AL WAZIR LAW FIRM

Noura Yahya H. Al-Adhhi CENTRAL BANK OF YEMEN Abdul Gabar A. Al-Adimi ABDUL GABAR A. AL-ADIMI

FOR CONSTRUCTION & TRADE
Yaser Al-Adimi
ABDUL GABAR A. AL-ADIMI

FOR CONSTRUCTION & TRADE
Ramzi Al-Ariqi
GRANT THORNTON YEMEN

Hesham Al-Bawani *KHALED AL WAZIR LAW FIRM*

Khaled Al-Buraihi KHALED AL-BURAIHI FOR ADVOCACY & LEGAL SERVICES

Ahmed Al-Gharasi AL-GHASARI TRADING Mohamed Taha Hamood

Al-Hashimi

MOHAMED TAHA

HAMOOD & CO. Omar Yahay Al-Qatani

CENTRAL BANK OF YEMEN Ameen Al-Rabeei SAWSIA ORGANIZATION

Mahmood Abdulaziz Al-Sharmani LAWYER

Abdulla Farouk Luqman LUQMAN LEGAL ADVOCATES & LEGAL CONSULTANTS Amani Hail CENTRAL BANK OF YEMEN

Ejlal Mofadal CENTRAL BANK OF YEMEN

Laila A. Mohammed AL AGHBARI & PARTNERS LAW FIRM

Khaled Mohammed Salem Ali LUQMAN LEGAL ADVOCATES & LEGAL CONSULTANTS

Nigel Truscott

DAMAC GROUP

ZAMBIA

Azizhusein Adam AD ADAMS & CO.

Salome Banda KPMG

Wilson Banda PATENTS AND COMPANIES REGISTRATION AGENCY (PACRA)

Judy Beene LUSAKA CITY COUNCIL

Lewis K. Bwalya ZESCO LTD.

Anthony Bwembya
PATENTS AND COMPANIES
REGISTRATION
AGENCY (PACRA)

Chisanga Perry Chansongo ZENITH BUSINESS SOLUTIONS

Kazimbe Chenda SIMEZA, SANGWA & ASSOCIATES ADVOCATES

Lilian Chibale KPMG

Bonaventure Chibamba Mutale ELLIS & CO.

Sydney Chipoyae JOHN KAITE LEGAL PRACTITIONERS

Alick Chirwa
SINOK LOGISTICS LTD.

Sydney Chisenga CORPUS LEGAL PRACTITIONERS

Robin Durairajah CHIBESAKUNDA & COMPANY, MEMBER OF DLA PIPER GROUP

Namuyombe Gondwe SWIFT FREIGHT INTERNATIONAL LTD.

Edgar Hamuwele GRANT THORNTON ZAMBIA

Grant Henderson CHIBESAKUNDA & COMPANY, MEMBER OF DLA PIPER GROUP

Jackie Jhala CORPUS LEGAL PRACTITIONERS

Malcolm G.G. Jhala DELOITTE

Chishimba Kachasa CHIBESAKUNDA & COMPANY, MEMBER OF DLA PIPER GROUP

John K. Kaite JOHN KAITE LEGAL PRACTITIONERS

Kelly Kalumba GREEN COLD ARCHITECTS

Thomas Kamunu CREDIT REFERENCE BUREAU AFRICA LIMITED T/A TRANSUNION Sashi Nchito Kateka NCHITO AND NCHITO ADVOCATES

Kasweka Konga CORPUS LEGAL PRACTITIONERS

George Liacopoulos ZDENAKIE COMMODITIES LTD.

Lubinda Linyama ERIC SILWAMBA, JALASI & LINYAMA LEGAL PRACTITIONERS

Mwangala Lubinda SHARPE HOWARD & MWENYE

Fumanikile Lungani CORPUS LEGAL PRACTITIONERS

Christopher Mapani PATENTS AND COMPANIES REGISTRATION AGENCY (PACRA)

Bhekitemba Mbuyisa LUSAKA CITY COUNCIL

Hilary Michelo
ZAMBIA REVENUE AUTHORITY

Jyoti Mistry PWC ZAMBIA

Alick Mponela CORPUS LEGAL PRACTITIONERS

Mukuka Mubanga ZESCO LTD.

Chintu Y. Mulendema CYMA

Muchinda Muma
CORPUS LEGAL PRACTITIONERS

Henry Musonda KIRAN & MUSONDA ASSOCIATES

Lloyd Musonda
PATENTS AND COMPANIES
REGISTRATION
AGENCY (PACRA)

Chanda Musonda-Chiluba AFRICA LEGAL NETWORK (ALN)

Arthi Muthusamy PWC ZAMBIA

Joshua Mwamulima CORPUS LEGAL PRACTITIONERS

Nakayiwa Teddy Mwanza LUSAKA CITY COUNCIL

Kafula Mwiche MADISON FINANCIAL SERVICES PLC

Alice Mwila DELOITTE

Nchima Nchito NCHITO AND NCHITO ADVOCATES

Francis K. Ngomba LUSAKA CITY COUNCIL

Kanti Patel CHRISTOPHER RUSSELL COOK & CO.

Solly Patel
CHRISTOPHER RUSSELL
COOK & CO.

Michael Phiri KPMG

Palmira Pio AFRICA LEGAL NETWORK (ALN)

Joof Pistorius AFGRI CORPORATION LIMITED

Namakuzu Shandavu CORPUS LEGAL PRACTITIONERS

Lindiwe Shawa PWC ZAMBIA Ngosa Simachela NCHITO AND NCHITO ADVOCATES

Chitembo Simwanza ZESCO LTD.

Mildred Stephenson CREDIT REFERENCE BUREAU AFRICA LIMITED T/A TRANSUNION

Jimmy Zulu DELOITTE

Lungisani Zulu

7IMBABWF

FINANCIAL CLEARING BUREAU

Richard Beattie
THE STONE/BEATTIE STUDIO

Moses Bias
MAJESTIC TOBACCO PVT. LTD.

Whitney Bias MAJESTIC TOBACCO PVT. LTD.

Peter Cawood PWC ZIMBABWE

Innocent Chagonda
ATHERSTONE & COOK

Onias Chigavazira HLB ZIMBABWE

Clayton Z. Chikara DHLAKAMA B. ATTORNEYS

Nonhlanhla Chiromo RESERVE BANK OF ZIMBARWE

Ruzayi Chiviri RESERVE BANK OF ZIMBABWE

James Chiwera NSSA

Beloved Dhlakama DHLAKAMA B. ATTORNEYS

Farayi Dyirakumunda EXPERT DECISION SYSTEMS ZIMBABWE

Paul Fraser LOFTY & FRASER

Innocent Ganya ZIMDEF

Takunda Gumbo CHINAWA LAW CHAMBERS

Takura Gumbo ATHERSTONE & COOK

Obert Chaurura Gutu GUTU & CHIKOWERO

Charles Jaure
ZIMBABWE INVESTMENT
AUTHORITY

Stanley Jumbe
MAJESTIC TOBACCO PVT. LTD.

Kudzanai Kapurura GUTU & CHIKOWERO

Charity Machiridza BDO TAX & ADVISORY SERVICES PVT. LTD.

Memory Mafo SCANLEN & HOLDERNESS

Hazvinei Mahachi GUTU & CHIKOWERO

Faro Mahere GILL, GODLONTON & GERRANS

Sarfraz Mahomed
DHLAKAMA B. ATTORNEYS

Chatapiwa Malaba KANTOR AND IMMERMAN

Oleen Maponga nee Singizi EXPERT DECISION SYSTEMS ZIMBABWE R. R. Mariwa
ZIMBABWE ELECTRICITY
TRANSMISSION &
DISTRIBUTION COMPANY

Tsungirirai Marufu-Maune GUTU & CHIKOWERO

David Masaya PWC ZIMBABWE

Chris Masimu
DIVINE FREIGHT FORWARDING
(PRIVATE) LIMITED

Collen Masunda
RESERVE BANK OF ZIMBABWE

Norman Mataruka RESERVE BANK OF ZIMBABWE

Chengelanai Mavil PWC ZIMBABWE Jim McComish

PEARCE MCCOMISH ARCHITECTS Nyasha Mhunduru

EXPERT DECISION
SYSTEMS ZIMBABWE
H.P. Mkushi

SAWYER & MKUSHI

Tatenda Moyo KANTOR & IMMERMAN

Benjamin Mukandi FREIGHT WORLD PVT. LTD.

Haruperi Mumbengegwi MANOKORE ATTORNEYS

Tiri Muringani SPEARTEC

Lina Mushanguri ZIMBABWE STOCK EXCHANGE LIMITED

Eldard Mutasa HIGH COURT ZIMBABWE

Ostern Mutero
SAWYER & MKUSHI
Alec Tafadzwa Muza

MAWERE & SIBANDA LEGAL PRACTITIONERS Christina Muzerengi

GRANT THORNTON ZIMBABWE
Christopher Muzhingi
PWC ZIMBABWE

Sympathy Muzondiwa SAWYER & MKUSHI

Duduzile Ndawana GILL, GODLONTON & GERRANS

Maxwell Ngorima BDO TAX & ADVISORY SERVICES PVT. LTD.

Edwell Ngwenya FREIGHT WORLD PVT. LTD.

Tatenda Nhemachena MAWERE & SIBANDA LEGAL PRACTITIONERS

Farai Nyabereka
MANOKORE ATTORNEYS

Philip Nyakutombwa NYAKUTOMBWA LEGAL COUNSEL

Michael Nyamazana AFRICA CORPORATE ADVISORS

Dorothy Pasipanodya
GILL, GODLONTON & GERRANS

Phillipa M. Phillips PHILLIPS LAW

Nobert Musa Phiri MUVINGI & MUGADZA LEGAL PRACTITIONERS John Ridgewell BCHOD AND PARTNERS

Edward Rigby CASLING, RIGBY, MCMAHON

C.M. Ruzengwe HLB ZIMBABWE

Unity Sakhe KANTOR & IMMERMAN

Sichoni Takoleza ZIMBABWE INVESTMENT AUTHORITY

Murambiwa Tarabuku PEARCE MCCOMISH ARCHITECTS

Doing Business 2019 is the 16th in a series of annual reports investigating the regulations that enhance business activity and those that constrain it. The report provides quantitative indicators covering 11 areas of the business environment in 190 economies. The goal of the *Doing Business* series is to provide objective data for use by governments in designing sound business regulatory policies and to encourage research on the important dimensions of the regulatory environment for firms.

